

Race 7: THE CONSERVATORY@TATTERSALL'S Class 6 Plate - 1050m



25 February 2023 - 15:48

Track Rating: Good 3, Weather: Fine, Rail Position: +3m Entire Course

| Section Field | | | | | | Overall 0:59.42 (0:04.92) | 1000m 0:54.50 (0:10.69) | 800m 0:43.81 (0:10.56) | 600m 0:33.25 (0:11.01) | 400m 0:22.24 (0:10.92) | 200m 0:11.32 (0:11.32) | | Last 600m 0:33.25 | |
|---------------|-----|--------------------|---------|---------------------|--------------------|---------------------------------|-------------------------------|------------------------------|------------------------------|------------------------------|------------------------------|---------|----------------------|---------------------------|
| Rank | TAB | Horse/Jockey | Barrier | Top Speed [km/h] | Fastest Section | | | | | | | Margin | | Distance Travelled [m] |
| 1 | 12 | FETCH | 2 | 69.2 | 0:05.01 | 0:59.42 [1] | 0:54.41 [5] | 0:43.60 [4] | 0:32.95 [5] | 0:22.05 [3] | 0:11.27 [2] | 0:59.42 | 0:32.95 | |
| | | Kyle Wilson-Taylor | | 400m | Overall | (0:05.01) | (0:10.81) | (0:10.65) | (0:10.90) | (0:10.78) | (0:11.27) | | | |
| 2 | 6 | HOLD ON HONEY | 9 | 70.3 | 0:04.92 | 0:59.59 [2] | 0:54.67 [1] | 0:43.94 [2] | 0:33.18 [3] | 0:22.22 [4] | 0:11.32 [3] | 1.01L | 0:33.18 | +8 |
| | | Boris Thornton | | 800m | Overall | (0:04.92) | (0:10.73) | (0:10.76) | (0:10.96) | (0:10.90) | (0:11.32) | | | |
| 3 | 9 | MAJESTIC SHOT | 12 | 70.3 | 0:05.50 | 0:59.76 [3] | 0:54.26 [12] | 0:43.27 [13] | 0:32.68 [13] | 0:21.71 [13] | 0:10.97 [12] | 1.97L | 0:32.68 | +11 |
| | | Andrew Mallyon | | 800m | Overall | (0:05.50) | (0:10.99) | (0:10.59) | (0:10.97) | (0:10.74) | (0:10.97) | | | |
| 4 | 7 | MAXIMUM OUTPUT | 3 | 69.4 | 0:04.94 | 0:59.82 [4] | 0:54.88 [2] | 0:44.07 [3] | 0:33.49 [2] | 0:22.49 [2] | 0:11.52 [4] | 2.35L | 0:33.49 | +7 |
| | | Tiffani Brooker | | 800m | Overall | (0:04.94) | (0:10.81) | (0:10.58) | (0:11.00) | (0:10.97) | (0:11.52) | | | |
| 5 | 5 | PRINCESS BOJACK | 4 | 70.0 | 0:05.08 | 0:59.93 [5] | 0:54.85 [7] | 0:43.79 [8] | 0:33.19 [7] | 0:22.24 [7] | 0:11.39 [5] | 2.99L | 0:33.19 | +8 |
| | | Melea Castle | | 800m | Overall | (0:05.08) | (0:11.06) | (0:10.60) | (0:10.95) | (0:10.85) | (0:11.39) | | | |
| 6 | 8 | SCHILLER BAY | 6 | 69.4 | 0:05.20 | 0:59.99 [6] | 0:54.79 [10] | 0:43.74 [10] | 0:33.12 [9] | 0:22.13 [11] | 0:11.25 [9] | 3.33L | 0:33.12 | +10 |
| | | Mark Du Plessis | | 800m | Overall | (0:05.20) | (0:11.05) | (0:10.62) | (0:10.99) | (0:10.88) | (0:11.25) | | | |
| 7 | 16 | MOTOMISS | 8 | 70.1 | 0:05.40 | 1:00.06 [7] | 0:54.66 [11] | 0:43.69 [11] | 0:33.19 [10] | 0:22.20 [10] | 0:11.41 [7] | 3.75L | 0:33.19 | +11 |
| | | Angela Jones | | 800m | Overall | (0:05.40) | (0:10.97) | (0:10.50) | (0:10.99) | (0:10.79) | (0:11.41) | | | |
| 8 | 13 | PRINCESS LUNAR | 7 | 70.3 | 0:04.98 | 1:00.31 [8] | 0:55.33 [4] | 0:44.70 [1] | 0:34.14 [1] | 0:23.13 [1] | 0:12.21 [1] | 5.21L | 0:34.14 | +0 |
| | | Tegan Harrison | | 1000m | Overall | (0:04.98) | (0:10.63) | (0:10.56) | (0:11.01) | (0:10.92) | (0:12.21) | | | |
| 9 | 11 | STREAKA | 15 | 69.3 | 0:05.17 | 1:00.31 [9] | 0:55.14 [8] | 0:44.06 [9] | 0:33.43 [11] | 0:22.52 [9] | 0:11.60 [8] | 5.25L | 0:33.43 | +10 |
| | | Jim Byrne | | 800m | Overall | (0:05.17) | (0:11.08) | (0:10.63) | (0:10.91) | (0:10.92) | (0:11.60) | | | |
| 10 | 14 | STELLAR MAGIC | 11 | 68.4 | 0:05.53 | 1:00.40 [10] | 0:54.87 [13] | 0:43.96 [12] | 0:33.34 [12] | 0:22.44 [12] | 0:11.57 [13] | 5.76L | 0:33.34 | +3 |
| | | Samantha Collett | | 800m | Overall | (0:05.53) | (0:10.91) | (0:10.62) | (0:10.90) | (0:10.87) | (0:11.57) | | | |

Scratched: Dr Why Not (#1), Classy Jaybee (#3), Boom Spender (#2), Allusionist (#10)

Report Created: Sat 25 February 2023 15:59 GMT+ (Note: Timing is based on position data)

[] Ranking at each section and finish .:-..- No data available at this section

NA No data available

SCN Saddle cloth number

DNF Did not finishDNT Did not track





Race 7: THE CONSERVATORY@TATTERSALL'S Class 6 Plate - 1050m



25 February 2023 - 15:48

Track Rating: Good 3, Weather: Fine, Rail Position: +3m Entire Course

| Section Field | | s | | | | Overall 0:59.42 (0:04.92) | 1000m 0:54.50 (0:10.69) | 800m 0:43.81 (0:10.56) | 600m 0:33.25 (0:11.01) | 400m 0:22.24 (0:10.92) | 200m 0:11.32 (0:11.32) | | Last 600m 0:33.25 | |
|---------------|-----|-----------------|---------|---------------------|--------------------|---------------------------------|-------------------------------|------------------------------|------------------------------|------------------------------|------------------------------|--------|----------------------|---------------------------|
| Rank | TAE | 3 Horse/Jockey | Barrier | Top Speed [km/h] | Fastest Section | | | | | | | Margin | | Distance Travelled [m] |
| 11 | 4 | GEMELON BOLT | 10 | 70.3 | 0:05.06 | 1:00.87 [11] | 0:55.81 [6] | 0:45.02 [5] | 0:34.43 [4] | 0:23.43 [5] | 0:12.33 [6] | 8.53L | 0:34.43 | +9 |
| | | James Orman | | 800m | Overall | (0:05.06) | (0:10.79) | (0:10.59) | (0:11.00) | (0:11.10) | (0:12.33) | | | |
| 12 | 17 | HAMILTON HILL | 5 | 68.9 | 0:04.97 | 1:01.21 [12] | 0:56.24 [3] | 0:45.16 [7] | 0:34.43 [8] | 0:23.45 [8] | 0:12.44 [11] | 10.55L | 0:34.43 | +9 |
| | | Sean Cormack | | 800m | Overall | (0:04.97) | (0:11.08) | (0:10.73) | (0:10.98) | (0:11.01) | (0:12.44) | | | |
| 13 | 15 | HODGSON | 16 | 70.0 | 0:05.18 | 1:01.25 [13] | 0:56.07 [9] | 0:45.21 [6] | 0:34.61 [6] | 0:23.62 [6] | 0:12.51 [9] | 10.79L | 0:34.61 | +11 |
| | | Justin Huxtable | | 1000m | Overall | (0:05.18) | (0:10.86) | (0:10.60) | (0:10.99) | (0:11.11) | (0:12.51) | | | |

Scratched: Dr Why Not (#1), Classy Jaybee (#3), Boom Spender (#2), Allusionist (#10)





Page 2/15



| Horse/Jockey Name | Fetch |
|--------------------------------|-------------------|
| Final Rank | 1 |
| Fastest Section Time (Section) | 0:05.01 (Overall) |
| Top Speed [km/h] (Section) | 69.2 (400m) |
| Race State | Finished |



Race 7: THE CONSERVATORY@TATTERSALL'S Class 6 Plate - 1050m

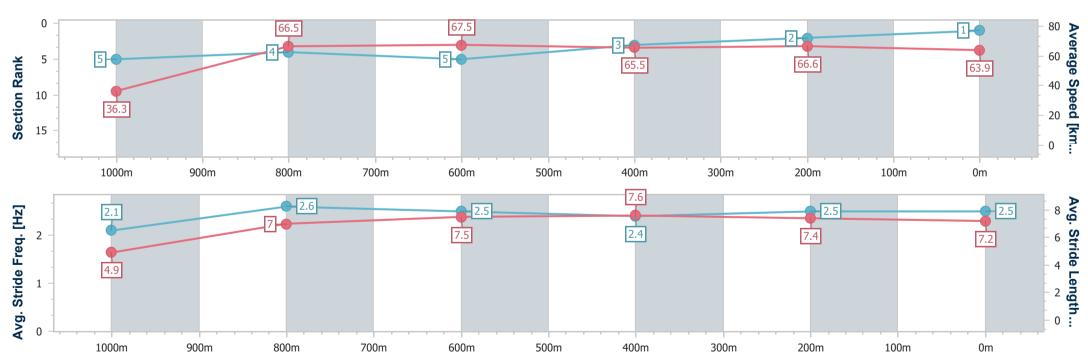


25 February 2023 - 15:48

Track Rating: Good 3, Weather: Fine, Rail Position: +3m Entire Course

BRISBANE RACING CLUB

| Section | Overall | 1000m | 800m | 600m | 400m | 200m |
|------------------------|--------------------------|--------------------------|--------------------------|--------------------------|--------------------------|--------------------------|
| Section Times | 0:59.42 [1] (0:05.01) | 0:54.41 [5] (0:10.81) | 0:43.60 [4] (0:10.65) | 0:32.95 [5] (0:10.90) | 0:22.05 [3] (0:10.78) | 0:11.27 [2] (0:11.27) |
| Average Speed [km/h] | 36.3 | 66.5 | 67.5 | 65.5 | 66.6 | 63.9 |
| Top Speed [km/h] | 59.3 | 68.8 | 68.4 | 67.6 | 69.2 | 66.3 |
| Avg. Dist. to Rail [m] | 0.8 | 0.2 | 0.4 | 1.2 | 1.1 | 0.3 |
| Avg. Stride Freq. [Hz] | 2.1 | 2.6 | 2.5 | 2.4 | 2.5 | 2.5 |
| Avg. Stride Length [m] | 4.9 | 7.0 | 7.5 | 7.6 | 7.4 | 7.2 |



Report Created: Sat 25 February 2023 15:59 GMT+10

[] Ranking at each section and finish

-:--- No data available at this section

NA No data available



Page 3/15



| Horse/Jockey Name | Hold On Honey |
|--------------------------------|-------------------|
| Final Rank | 2 |
| Fastest Section Time (Section) | 0:04.92 (Overall) |
| Top Speed [km/h] (Section) | 70.3 (800m) |
| Race State | Finished |



Race 7: THE CONSERVATORY@TATTERSALL'S Class 6 Plate - 1050m

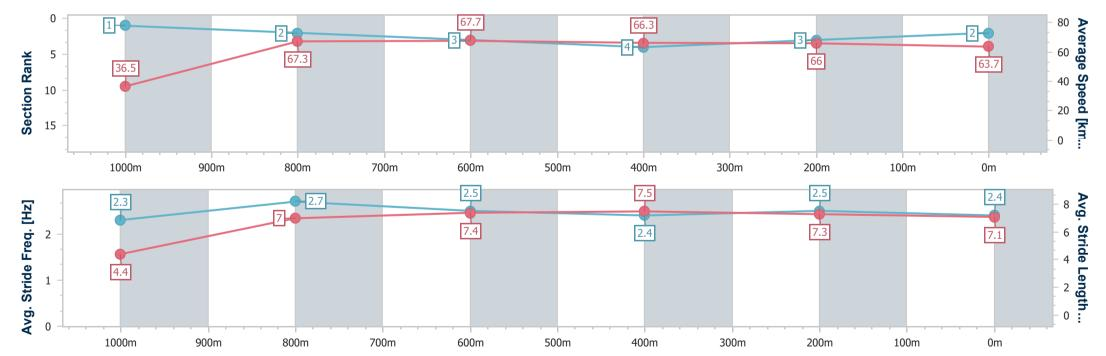


25 February 2023 - 15:48

Track Rating: Good 3, Weather: Fine, Rail Position: +3m Entire Course

BRISBANE RACING CLUB

| Section | Overall | 1000m | 800m | 600m | 400m | 200m | | | |
|------------------------|--------------------------|--------------------------|--------------------------|--------------------------|--------------------------|--------------------------|--|--|--|
| Section Times | 0:59.59 [2] (0:04.92) | 0:54.67 [1] (0:10.73) | 0:43.94 [2] (0:10.76) | 0:33.18 [3] (0:10.96) | 0:22.22 [4] (0:10.90) | 0:11.32 [3] (0:11.32) | | | |
| Average Speed [km/h] | 36.5 | 67.3 | 67.7 | 66.3 | 66.0 | 63.7 | | | |
| Top Speed [km/h] | 59.3 | 70.0 | 70.3 | 67.9 | 66.9 | 65.8 | | | |
| Avg. Dist. to Rail [m] | 7.0 | 3.0 | 2.1 | 1.6 | 1.1 | 2.0 | | | |
| Avg. Stride Freq. [Hz] | 2.3 | 2.7 | 2.5 | 2.4 | 2.5 | 2.4 | | | |
| Avg. Stride Length [m] | 4.4 | 7.0 | 7.4 | 7.5 | 7.3 | 7.1 | | | |



Report Created: Sat 25 February 2023 15:59 GMT+10

[] Ranking at each section and finish

-:--- No data available at this section

NA No data available



Page 4/15



| Horse/Jockey Name | Majestic Shot |
|--------------------------------|-------------------|
| Final Rank | 3 |
| Fastest Section Time (Section) | 0:05.50 (Overall) |
| Top Speed [km/h] (Section) | 70.3 (800m) |
| Race State | Finished |



Race 7: THE CONSERVATORY@TATTERSALL'S Class 6 Plate - 1050m



25 February 2023 - 15:48

Track Rating: Good 3, Weather: Fine, Rail Position: +3m Entire Course

BRISBANE RACING CLUB

| | | | | | | | | | | Oddisc | | | |
|-----------------------------------|--------------------------|---------------------------|---------------------------|---------------------------|---------------------------|---------------------------|--------------|------|------|--------|------|------------|----------------------|
| Section | Overall | 1000m | 800m | 600m | 400m | 200m | | | | | | | |
| Section Times | 0:59.76 [3] (0:05.50) | 0:54.26 [12] (0:10.99) | 0:43.27 [13] (0:10.59) | 0:32.68 [13] (0:10.97) | 0:21.71 [13] (0:10.74) | 0:10.97 [12] (0:10.97) | | | | | | | |
| Average Speed [km/h] | 32.8 | 66.0 | 68.9 | 66.5 | 67.3 | 65.6 | | | | | | | |
| Top Speed [km/h] | 56.6 | 68.9 | 70.3 | 69.4 | 68.7 | 67.8 | | | | | | | |
| Avg. Dist. to Rail [m] | 10.0 | 3.4 | 2.8 | 2.5 | 2.0 | 4.9 | | | | | | | |
| Avg. Stride Freq. [Hz] | 2.0 | 2.7 | 2.7 | 2.6 | 2.6 | 2.6 | | | | | | | |
| vg. Stride Length [m] | 4.5 | 6.8 | 7.0 | 7.2 | 7.2 | 7.0 | | | | | | | |
| 5 - 32.8 10 - 12 15 - 1000m | 900m | 13 | 3 | 700m | 68.9 13 | 500m | 66.5 400m | 300m | 1 20 | 2 | 100m | 65.6 0m | 80 Average Speed [km |
| 2 4.5 | | | 2.7 | | 2.7 | | 7.2 | | | 2.6 | | 7 2.6 | Avg. Stride Length |
| 1000m | 900m | 800 | m 7 | 700m | 600m | 500m | 400m | 300m | 20 |)0m | 100m | 0m | |

Report Created: Sat 25 February 2023 15:59 GMT+10

[] Ranking at each section and finish

-:--- No data available at this section

NA No data available



Page 5/15



| Horse/Jockey Name | Maximum Output |
|--------------------------------|-------------------|
| Final Rank | 4 |
| Fastest Section Time (Section) | 0:04.94 (Overall) |
| Top Speed [km/h] (Section) | 69.4 (800m) |
| Paca Stata | Finished |



Race 7: THE CONSERVATORY@TATTERSALL'S Class 6 Plate - 1050m

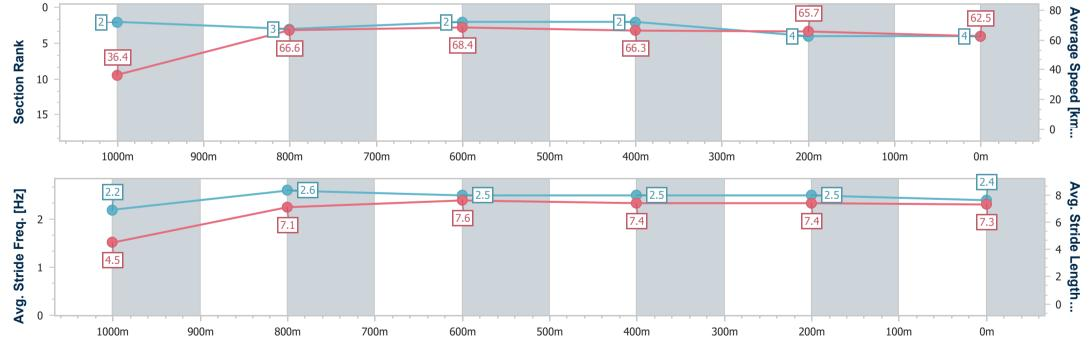


25 February 2023 - 15:48

Track Rating: Good 3, Weather: Fine, Rail Position: +3m Entire Course

BRISBANE RACING CLUB

| Section | Overall | 1000m | 800m | 600m | 400m | 200m | | | |
|------------------------|--------------------------|--------------------------|--------------------------|--------------------------|--------------------------|--------------------------|--|--|--|
| Section Times | 0:59.82 [4] (0:04.94) | 0:54.88 [2] (0:10.81) | 0:44.07 [3] (0:10.58) | 0:33.49 [2] (0:11.00) | 0:22.49 [2] (0:10.97) | 0:11.52 [4] (0:11.52) | | | |
| Average Speed [km/h] | 36.4 | 66.6 | 68.4 | 66.3 | 65.7 | 62.5 | | | |
| Top Speed [km/h] | 58.1 | 69.2 | 69.4 | 69.4 | 67.2 | 67.0 | | | |
| Avg. Dist. to Rail [m] | 1.7 | 0.8 | 0.9 | 2.2 | 1.9 | 2.5 | | | |
| Avg. Stride Freq. [Hz] | 2.2 | 2.6 | 2.5 | 2.5 | 2.5 | 2.4 | | | |
| Avg. Stride Length [m] | 4.5 | 7.1 | 7.6 | 7.4 | 7.4 | 7.3 | | | |



Report Created: Sat 25 February 2023 15:59 GMT+10

[] Ranking at each section and finish

-:--- No data available at this section

NA No data available



Page 6/15



| Horse/Jockey Name | Princess Bojack |
|--------------------------------|-------------------|
| Final Rank | 5 |
| Fastest Section Time (Section) | 0:05.08 (Overall) |
| Top Speed [km/h] (Section) | 70.0 (800m) |
| Pace State | Finished |



Race 7: THE CONSERVATORY@TATTERSALL'S Class 6 Plate - 1050m



25 February 2023 - 15:48

Track Rating: Good 3, Weather: Fine, Rail Position: +3m Entire

BRISBANE RACING CLUB

| | | | | | | | • | uon ruumg. ooo | Course | | | |
|--|--------------------------|--------------------------|--------------------------|--------------------------|--------------------------|--------------------------|--------------|----------------|--------------------|------|------------|-----------------------|
| Section | Overall | 1000m | 800m | 600m | 400m | 200m | | | | | | |
| Section Times | 0:59.93 [5] (0:05.08) | 0:54.85 [7] (0:11.06) | 0:43.79 [8] (0:10.60) | 0:33.19 [7] (0:10.95) | 0:22.24 [7] (0:10.85) | 0:11.39 [5] (0:11.39) | | | | | | |
| Average Speed [km/h] | 35.6 | 65.3 | 68.4 | 66.4 | 66.7 | 63.3 | | | | | | |
| Top Speed [km/h] | 57.0 | 67.6 | 70.0 | 68.1 | 67.9 | 65.7 | | | | | | |
| Avg. Dist. to Rail [m] | 3.1 | 1.5 | 1.5 | 1.6 | 1.8 | 1.7 | | | | | | |
| Avg. Stride Freq. [Hz] | 2.2 | 2.6 | 2.6 | 2.5 | 2.5 | 2.4 | | | | | | |
| Avg. Stride Length [m] | 4.4 | 6.9 | 7.3 | 7.3 | 7.3 | 7.2 | | | | | | |
| 0 - 7 - 7 - 7 - 7 - 7 - 7 - 7 - 7 - 7 - | | 8 | | | 7 | | 7 | | 5 | | 5 | 80 Average Speed [km |
| 2.2 Pride Freq. [Hz] 2 2.2 4.4 4.4 1 1 1 1 1 1 1 1 1 1 1 1 1 1 1 1 | 900m | 6.5 | 2.6 | 700m | 7.3 | 500m | 400m 2.5 7.3 | 300m | 200m 2.5 7.3 | 100m | 0m 2.4 7.2 | Avg. Stride Length 8 |

500m

400m

300m

200m

Report Created: Sat 25 February 2023 15:59 GMT+10

900m

800m

700m

600m

[] Ranking at each section and finish

-:--.- No data available at this section

NA No data available

1000m



0m

100m



| Horse/Jockey Name | Schiller Bay |
|--------------------------------|-------------------|
| Final Rank | 6 |
| Fastest Section Time (Section) | 0:05.20 (Overall) |
| Top Speed [km/h] (Section) | 69.4 (800m) |
| Race State | Finished |



Race 7: THE CONSERVATORY@TATTERSALL'S Class 6 Plate - 1050m



25 February 2023 - 15:48

Track Rating: Good 3, Weather: Fine, Rail Position: +3m Entire Course

BRISBANE RACING CLUB

| | | | | | | | | | 304130 | | | |
|------------------------|--------------------------|---------------------------|---------------------------|--------------------------|---------------------------|--------------------------|------|------|--------|------|-----|-------------------------------------|
| Section | Overall | 1000m | 800m | 600m | 400m | 200m | | | | | | |
| Section Times | 0:59.99 [6] (0:05.20) | 0:54.79 [10] (0:11.05) | 0:43.74 [10] (0:10.62) | 0:33.12 [9] (0:10.99) | 0:22.13 [11] (0:10.88) | 0:11.25 [9] (0:11.25) | ' | | | | | |
| Average Speed [km/h] | 34.6 | 65.6 | 68.5 | 66.4 | 66.3 | 64.1 | | | | | | |
| Top Speed [km/h] | 56.1 | 67.9 | 69.4 | 68.3 | 67.3 | 66.3 | | | | | | |
| Avg. Dist. to Rail [m] | 4.5 | 2.1 | 2.5 | 2.4 | 0.4 | 1.9 | | | | | | |
| Avg. Stride Freq. [Hz] | 1.9 | 2.6 | 2.5 | 2.4 | 2.4 | 2.3 | | | | | | |
| vg. Stride Length [m] | 5.0 | 6.7 | 6.9 | 7.2 | 7.2 | 7.1 | | | | | | |
| 5 - 34.6 10 - 10 | | 10 | | | 9 | | 11 | | 9 | | 6 | - 80 - 60 - 40 - 20 - 0 |
| 1000m | 900m | 800 |)m : | 700m | 600m | 500m | 400m | 300m | 200m | 100m | 0m | |
| 1 - 0 | | 6.7 | 7. | | 6.9 | | 7.2 | | 7.2 | | 7.1 | - 8 - 6 - 4 - 2 |
| 0 1000m | 900m | 800 | m 7 | '00m | 600m | 500m | 400m | 300m | 200m | 100m | 0m | - |

Report Created: Sat 25 February 2023 15:59 GMT+10

[] Ranking at each section and finish

-:--- No data available at this section

NA No data available



Page 8/15



| Horse/Jockey Name | Motomiss |
|--------------------------------|-------------------|
| Final Rank | 7 |
| Fastest Section Time (Section) | 0:05.40 (Overall) |
| Top Speed [km/h] (Section) | 70.1 (800m) |
| Pace State | Finished |



Race 7: THE CONSERVATORY@TATTERSALL'S Class 6 Plate - 1050m



25 February 2023 - 15:48

Track Rating: Good 3, Weather: Fine, Rail Position: +3m Entire Course

BRISBANE RACING CLUB

| | | | | | | | | | C | ourse | | | |
|------------------------|--------------------------|---------------------------|---------------------------|---------------------------|---------------------------|--------------------------|------|------|-------|-------|------|-----|--------------------------|
| Section | Overall | 1000m | 800m | 600m | 400m | 200m | | | | | | | |
| Section Times | 1:00.06 [7] (0:05.40) | 0:54.66 [11] (0:10.97) | 0:43.69 [11] (0:10.50) | 0:33.19 [10] (0:10.99) | 0:22.20 [10] (0:10.79) | 0:11.41 [7] (0:11.41) | | | | | | | |
| Average Speed [km/h] | 33.3 | 65.7 | 69.3 | 67.1 | 67.1 | 63.0 | | | | | | | |
| Top Speed [km/h] | 55.0 | 69.2 | 70.1 | 68.8 | 69.9 | 66.8 | | | | | | | |
| Avg. Dist. to Rail [m] | 5.7 | 1.1 | 2.1 | 4.3 | 2.5 | 1.8 | | | | | | | |
| Avg. Stride Freq. [Hz] | 1.9 | 2.5 | 2.5 | 2.4 | 2.4 | 2.4 | | | | | | | |
| vg. Stride Length [m] | 4.8 | 7.3 | 7.7 | 7.7 | 7.6 | 7.3 | | | | | | | |
| 5 - 33.3 | | 11 | | | 10 | | 67.1 | | 7 | | | 7 | - 80 - 60 6 - 40 - |
| 1000m | 900m | 800 | 2.5 | 700m | 600m | 500m | 400m | 300m | | | 00m | 0m | |
| 2.5 1.5 1 0.5 | | 7 | 13 | | 7.7 | | 7.7 | .4 | 7.6 | 2.4 | | 7.3 | - 8 - 6 - 4 - 2 |
| 1000m | 900m | 80 | 0m | 700m | 600m | 500m | 400m | 300n | n 200 | m 1 | 100m | 0m | |

Report Created: Sat 25 February 2023 15:59 GMT+10

[] Ranking at each section and finish

-:--- No data available at this section

NA No data available



Page 9/15



| Horse/Jockey Name | Princess Lunar |
|--------------------------------|-------------------|
| Final Rank | 8 |
| Fastest Section Time (Section) | 0:04.98 (Overall) |
| Top Speed [km/h] (Section) | 70.3 (1000m) |
| Pace State | Finished |



Race 7: THE CONSERVATORY@TATTERSALL'S Class 6 Plate - 1050m

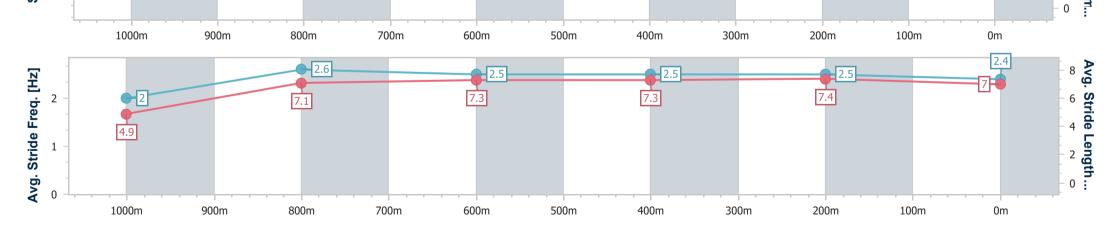


25 February 2023 - 15:48

Track Rating: Good 3, Weather: Fine, Rail Position: +3m Entire

BRISBANE RACING CLUB

| i tuos | Otato | | imonoa | | | | Course |
|------------------------|--------------------------|--------------------------|--------------------------|--------------------------|--------------------------|--------------------------|--|
| Section | Overall | 1000m | 800m | 600m | 400m | 200m | |
| Section Times | 1:00.31 [8] (0:04.98) | 0:55.33 [4] (0:10.63) | 0:44.70 [1] (0:10.56) | 0:34.14 [1] (0:11.01) | 0:23.13 [1] (0:10.92) | 0:12.21 [1] (0:12.21) | |
| Average Speed [km/h] | 36.2 | 67.9 | 67.8 | 64.9 | 65.6 | 59.0 | |
| Top Speed [km/h] | 60.3 | 70.3 | 69.0 | 66.9 | 66.8 | 64.3 | |
| Avg. Dist. to Rail [m] | 4.7 | 1.6 | 0.9 | 1.4 | 1.4 | 0.7 | |
| Avg. Stride Freq. [Hz] | 2.0 | 2.6 | 2.5 | 2.5 | 2.5 | 2.4 | |
| Avg. Stride Length [m] | 4.9 | 7.1 | 7.3 | 7.3 | 7.4 | 7.0 | |
| 0 5 10 15 | | 67 | 9 | | 67.8 | | 64.9 65.6 80 Average Speed 60 ge Speed 20 km |



Report Created: Sat 25 February 2023 15:59 GMT+10

[] Ranking at each section and finish

-:--- No data available at this section

NA No data available



Page 10/15



| Horse/Jockey Name | Streaka |
|--------------------------------|-------------------|
| Final Rank | 9 |
| Fastest Section Time (Section) | 0:05.17 (Overall) |
| Top Speed [km/h] (Section) | 69.3 (800m) |
| Race State | Finished |



Race 7: THE CONSERVATORY@TATTERSALL'S Class 6 Plate - 1050m



25 February 2023 - 15:48

Track Rating: Good 3, Weather: Fine, Rail Position: +3m Entire Course

BRISBANE RACING CLUB

| | | | | | | | | | Course | | | |
|-----------------------|--------------------------|--------------------------|--------------------------|---------------------------|--------------------------|--------------------------|------|------|----------|------|-----|-------------------------------------|
| Section | Overall | 1000m | 800m | 600m | 400m | 200m | | | | | | |
| Section Times | 1:00.31 [9] (0:05.17) | 0:55.14 [8] (0:11.08) | 0:44.06 [9] (0:10.63) | 0:33.43 [11] (0:10.91) | 0:22.52 [9] (0:10.92) | 0:11.60 [8] (0:11.60) | | | <u>'</u> | | | |
| verage Speed [km/h] | 35.1 | 65.4 | 68.4 | 66.7 | 66.3 | 62.1 | | | | | | |
| Top Speed [km/h] | 56.5 | 68.5 | 69.3 | 68.6 | 68.6 | 65.9 | | | | | | |
| vg. Dist. to Rail [m] | 11.0 | 4.3 | 1.9 | 1.8 | 4.3 | 7.2 | | | | | | |
| vg. Stride Freq. [Hz] | 2.1 | 2.7 | 2.7 | 2.6 | 2.6 | 2.5 | | | | | | |
| /g. Stride Length [m] | 4.5 | 6.6 | 7.1 | 7.2 | 7.2 | 6.9 | | | | | | |
| 5 - 10 - 35.1 | | 9 | | | 11 | | 9 | | 8 | | 9 | - 80 - 60 - 40 - 20 - 0 |
| 1000m | 900m | 800 | m | 700m | 600m | 500m | 400m | 300m | 200m | 100m | 0m | |
| 2 - 2.1 2.1 4.5 | | 6.6 | 2.7 | | 7.1 | | 7.2 | | 7.2 | | 6.9 | - 6 |

500m

400m

300m

200m

Report Created: Sat 25 February 2023 15:59 GMT+10

900m

800m

700m

600m

[] Ranking at each section and finish

-:--- No data available at this section

1000m

NA No data available



0m

Page 11/15

100m



| Horse/Jockey Name | Stellar Magic |
|--------------------------------|-------------------|
| Final Rank | 10 |
| Fastest Section Time (Section) | 0:05.53 (Overall) |
| Top Speed [km/h] (Section) | 68.4 (800m) |
| Race State | Finished |



Race 7: THE CONSERVATORY@TATTERSALL'S Class 6 Plate - 1050m



25 February 2023 - 15:48

Track Rating: Good 3, Weather: Fine, Rail Position: +3m Entire Course

BRISBANE RACING CLUB

| | | | | | | | | | 000130 | | | |
|------------------------|---------------------------|---------------------------|---------------------------|---------------------------|---------------------------|---------------------------|------|------|--------|------|------|------------------------------|
| Section | Overall | 1000m | 800m | 600m | 400m | 200m | | | | | | |
| Section Times | 1:00.40 [10] (0:05.53) | 0:54.87 [13] (0:10.91) | 0:43.96 [12] (0:10.62) | 0:33.34 [12] (0:10.90) | 0:22.44 [12] (0:10.87) | 0:11.57 [13] (0:11.57) | | | | | | |
| Average Speed [km/h] | 32.7 | 66.0 | 67.8 | 65.9 | 66.1 | 62.3 | | | | | | |
| Top Speed [km/h] | 56.7 | 68.3 | 68.4 | 67.8 | 67.5 | 66.0 | | | | | | |
| Avg. Dist. to Rail [m] | 7.5 | 0.9 | 0.3 | 0.7 | 0.7 | 2.3 | | | | | | |
| Avg. Stride Freq. [Hz] | 2.0 | 2.6 | 2.5 | 2.5 | 2.5 | 2.5 | | | | | | |
| vg. Stride Length [m] | 4.6 | 7.1 | 7.5 | 7.4 | 7.4 | 7.1 | | | | | | |
| 5 - 32.7 | | 12 | | | 12 | | 65.9 | | 13 | | 62.3 | - 80 - 60 - 40 - 20 |
| 1000m | 900m | 800 |)m | 700m | 600m | 500m | 400m | 300m | 200m | 100m | 0m | |
| 1 - 4.6 | | 7.1 | 2.6 | | 7.5 | | 7.4 | | 7.4 | | 7.1 | - 8 - 6 - 4 - 2 |
| 0 1000m | 900m | 800 | m 7 | 700m | 600m | 500m | 400m | 300m | 200m | 100m | 0m | |

Report Created: Sat 25 February 2023 15:59 GMT+10

[] Ranking at each section and finish

-:--- No data available at this section

NA No data available



Page 12/15



| Horse/Jockey Name | Gemelon Bolt |
|--------------------------------|-------------------|
| Final Rank | 11 |
| Fastest Section Time (Section) | 0:05.06 (Overall) |
| Top Speed [km/h] (Section) | 70.3 (800m) |
| Race State | Finished |



Race 7: THE CONSERVATORY@TATTERSALL'S Class 6 Plate - 1050m

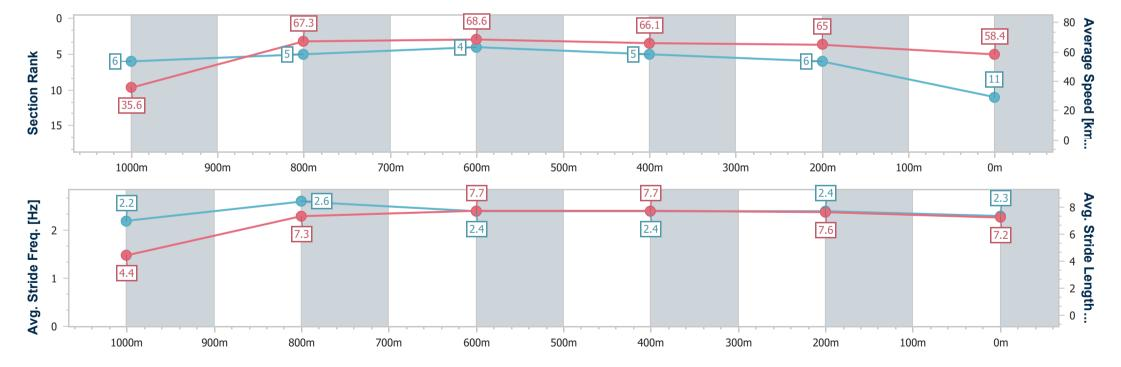


25 February 2023 - 15:48

Track Rating: Good 3, Weather: Fine, Rail Position: +3m Entire Course

BRISBANE RACING CLUB

| Section | Overall | 1000m | 800m | 600m | 400m | 200m |
|------------------------|---------------------------|--------------------------|--------------------------|--------------------------|--------------------------|--------------------------|
| Section Times | 1:00.87 [11] (0:05.06) | 0:55.81 [6] (0:10.79) | 0:45.02 [5] (0:10.59) | 0:34.43 [4] (0:11.00) | 0:23.43 [5] (0:11.10) | 0:12.33 [6] (0:12.33) |
| Average Speed [km/h] | 35.6 | 67.3 | 68.6 | 66.1 | 65.0 | 58.4 |
| Top Speed [km/h] | 59.7 | 69.3 | 70.3 | 68.6 | 66.5 | 62.9 |
| Avg. Dist. to Rail [m] | 8.6 | 4.7 | 1.8 | 1.8 | 1.6 | 3.6 |
| Avg. Stride Freq. [Hz] | 2.2 | 2.6 | 2.4 | 2.4 | 2.4 | 2.3 |
| Avg. Stride Length [m] | 4.4 | 7.3 | 7.7 | 7.7 | 7.6 | 7.2 |



Report Created: Sat 25 February 2023 15:59 GMT+10

[] Ranking at each section and finish

-:--- No data available at this section

NA No data available



Page 13/15



| Horse/Jockey Name | Hamilton Hill |
|--------------------------------|-------------------|
| Final Rank | 12 |
| Fastest Section Time (Section) | 0:04.97 (Overall) |
| Top Speed [km/h] (Section) | 68.9 (800m) |
| Race State | Finished |



Race 7: THE CONSERVATORY@TATTERSALL'S Class 6 Plate - 1050m



25 February 2023 - 15:48

Track Rating: Good 3, Weather: Fine, Rail Position: +3m Entire Course

BRISBANE RACING CLUB

| | | | | | | | | | Course | | | |
|------------------------|---------------------------|--------------------------|--------------------------|--------------------------|--------------------------|---------------------------|------|------|--------|------|------|------------------------------|
| Section | Overall | 1000m | 800m | 600m | 400m | 200m | | | | | | |
| Section Times | 1:01.21 [12] (0:04.97) | 0:56.24 [3] (0:11.08) | 0:45.16 [7] (0:10.73) | 0:34.43 [8] (0:10.98) | 0:23.45 [8] (0:11.01) | 0:12.44 [11] (0:12.44) | | | | | | |
| Average Speed [km/h] | 36.1 | 65.3 | 68.0 | 66.4 | 65.5 | 57.8 | | | | | | |
| Top Speed [km/h] | 58.3 | 68.1 | 68.9 | 68.8 | 67.3 | 62.6 | | | | | | |
| Avg. Dist. to Rail [m] | 3.4 | 1.7 | 2.7 | 2.1 | 1.4 | 3.2 | | | | | | |
| vg. Stride Freq. [Hz] | 2.1 | 2.6 | 2.5 | 2.4 | 2.4 | 2.3 | | | | | | |
| vg. Stride Length [m] | 4.8 | 7.0 | 7.4 | 7.6 | 7.5 | 7.1 | | | | | | |
| 0 5 10 15 | | 7 | 3 | | 8 | | 8 | | 65.5 | | 57.8 | - 80 - 60 - 40 - 20 |
| 1000m | 900m | 800 | lm | 700m | 600m | 500m | 400m | 300m | 200m | 100m | 0m | |
| 2 - 2 - 4.8 | | 7 | 2.6 | | 7.4 | | 7.6 | | 7.5 | | 7.1 | - 8 6 - 6 - 4 - 2 6 - 0 |
| 1000m | 900m | 800 | m 7 | 700m | 600m | 500m | 400m | 300m | 200m | 100m | 0m | - |

Report Created: Sat 25 February 2023 15:59 GMT+10

[] Ranking at each section and finish

-:--- No data available at this section

NA No data available



Page 14/15



| Horse/Jockey Name | Hodgson |
|--------------------------------|-------------------|
| Final Rank | 13 |
| Fastest Section Time (Section) | 0:05.18 (Overall) |
| Top Speed [km/h] (Section) | 70.0 (1000m) |
| Page State | Finished |



Race 7: THE CONSERVATORY@TATTERSALL'S Class 6 Plate - 1050m

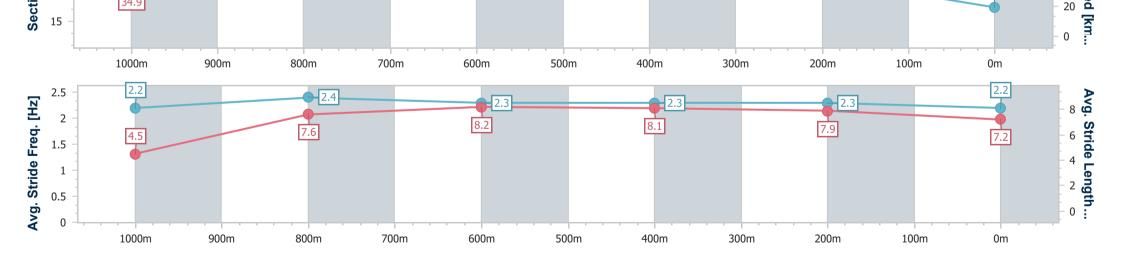


25 February 2023 - 15:48

Track Rating: Good 3, Weather: Fine, Rail Position: +3m Entire

BRISBANE RACING CLUB

| | | | | | | | Course |
|------------------------|---------------------------|--------------------------|--------------------------|--------------------------|--------------------------|--------------------------|--------------------------------------|
| Section | Overall | 1000m | 800m | 600m | 400m | 200m | |
| Section Times | 1:01.25 [13] (0:05.18) | 0:56.07 [9] (0:10.86) | 0:45.21 [6] (0:10.60) | 0:34.61 [6] (0:10.99) | 0:23.62 [6] (0:11.11) | 0:12.51 [9] (0:12.51) | |
| Average Speed [km/h] | 34.9 | 67.0 | 68.7 | 66.1 | 65.2 | 57.6 | |
| Top Speed [km/h] | 59.3 | 70.0 | 69.6 | 68.4 | 66.4 | 62.8 | |
| Avg. Dist. to Rail [m] | 12.7 | 6.2 | 2.3 | 1.9 | 2.9 | 4.8 | |
| Avg. Stride Freq. [Hz] | 2.2 | 2.4 | 2.3 | 2.3 | 2.3 | 2.2 | |
| Avg. Stride Length [m] | 4.5 | 7.6 | 8.2 | 8.1 | 7.9 | 7.2 | |
| 0 - Sank 10 - 34.9 | | 6 | 7 | | 68.7 | | 66.1 65.2 57.6 60 2 40 2 |



Report Created: Sat 25 February 2023 15:59 GMT+10

[] Ranking at each section and finish

-:--- No data available at this section

NA No data available



Page 15/15