

# **Mackay QLD Professional**

# Race 6: R & T PUMPS OPEN Handicap - 1300m

19 October 2023 - 15:22



Track Rating: Good 3, Weather: Overcast, Rail Position: True

Section Field		S				Overall 1:15.73 (0:07.78)	1200m 1:07.95 (0:11.08)	1000m 0:56.87 (0:11.03)	800m 0:45.84 (0:11.12)	600m 0:34.72 (0:11.42)	400m 0:23.30 (0:11.44)	Last 600m 0:34.72	
Rank	TAB	B Horse/Jockey	Barrier	Top Speed [km/h]	Fastest Section								Distance Travelled [m]
1	1	BRAD	7	66.1	0:07.88	1:15.73 [1]	1:07.85 [2]	0:56.68 [3]	0:45.52 [3]	0:34.28 [2]	0:23.03 [2]	0:34.28	
		Ashley Butler		1200m	Overall	(0:07.88)	(0:11.17)	(0:11.16)	(0:11.24)	(0:11.25)	(0:11.25)		
2	5	COURTESY BUS	3	67.3	0:08.02	1:15.76 [2]	1:07.74 [4]	0:56.90 [1]	0:45.87 [1]	0:34.75 [1]	0:23.33 [1]	0:34.75	-2
		Olivia Webb		1200m	Overall	(0:08.02)	(0:10.84)	(0:11.03)	(0:11.12)	(0:11.42)	(0:11.44)		
3	4	READY FOR MAGIC	9	66.0	0:07.89	1:15.84 [3]	1:07.95 [3]	0:56.72 [4]	0:45.55 [4]	0:34.30 [4]	0:22.97 [4]	0:34.30	+4
		McKenzie Apel		1200m	Overall	(0:07.89)	(0:11.23)	(0:11.17)	(0:11.25)	(0:11.33)	(0:11.23)		
4	3	FAMILY STAR	2	66.6	0:08.04	1:16.12 [4]	1:08.08 [5]	0:56.67 [7]	0:45.46 [7]	0:34.14 [7]	0:23.02 [7]	0:34.14	+4
		Dale Evans		400m	Overall	(0:08.04)	(0:11.41)	(0:11.21)	(0:11.32)	(0:11.12)	(0:11.15)		
5	6	GOLDEN ATHENA	6	66.5	0:08.15	1:16.29 [5]	1:08.14 [8]	0:56.68 [8]	0:45.50 [8]	0:34.19 [8]	0:22.89 [8]	0:34.19	+7
		Tahlia Fenlon		400m	Overall	(0:08.15)	(0:11.46)	(0:11.18)	(0:11.31)	(0:11.30)	(0:11.07)		
6	9	GRAND DE LAGO	10	66.6	0:07.78	1:16.34 [6]	1:08.56 [1]	0:57.47 [2]	0:46.15 [2]	0:34.88 [3]	0:23.62 [3]	0:34.88	+5
		Natalea Summers		1200m	Overall	(0:07.78)	(0:11.09)	(0:11.32)	(0:11.27)	(0:11.26)	(0:11.35)		
7	2	JETSKI	1	65.1	0:08.05	1:16.36 [7]	1:08.31 [6]	0:57.07 [5]	0:45.94 [5]	0:34.65 [5]	0:23.40 [6]	0:34.65	+2
		Justin Stanley		1000m	Overall	(0:08.05)	(0:11.24)	(0:11.13)	(0:11.29)	(0:11.25)	(0:11.26)		
8	8	GRANT'S PATCH	4	67.3	0:08.08	1:16.67 [8]	1:08.59 [7]	0:57.34 [6]	0:46.11 [6]	0:34.77 [6]	0:23.74 [5]	0:34.77	+9
		Raul Silvera Olivera		400m	Overall	(0:08.08)	(0:11.25)	(0:11.23)	(0:11.34)	(0:11.03)	(0:11.33)		

Scratched: Rock 'n' Sol (#10), Savvy Sovereign (#7)

Report Created: Thu 19 October 2023 15:54 GMT+ (Note: Timing is based on position data)

[] Ranking at each section and finish
-:---- No data available at this section

NA

No data available at this se No data available SCN Saddle cloth number
DNF Did not finish
DNT Did not track





# **Mackay QLD Professional**

## Race 6: R & T PUMPS OPEN Handicap - 1300m

19 October 2023 - 15:22



Track Rating: Good 3, Weather: Overcast, Rail Position: True

 
 Section
 200m
 Last 600m

 Field Times
 0:11.86 (0:11.86)
 0:34.72

Rank	TAB	Horse/Jockey	Barrier	Top Speed [km/h]	Fastest Section		Margin		Distance Travelled [m]
1	1	BRAD	7	66.1	0:07.88	0:11.78 [2]	1:15.73	0:34.28	
		Ashley Butler		1200m	Overall	(0:11.78)			
2	5	COURTESY BUS	3	67.3	0:08.02	0:11.89 [1]	0.2L	0:34.75	-2
		Olivia Webb		1200m	Overall	(0:11.89)			
3	4	READY FOR MAGIC	9	66.0	0:07.89	0:11.74 [4]	0.6L	0:34.30	+4
		McKenzie Apel		1200m	Overall	(0:11.74)			
4	3	FAMILY STAR	2	66.6	0:08.04	0:11.87 [6]	2.1L	0:34.14	+4
		Dale Evans		400m	Overall	(0:11.87)			
5	6	GOLDEN ATHENA	6	66.5	0:08.15	0:11.82 [8]	3.1L	0:34.19	+7
		Tahlia Fenlon		400m	Overall	(0:11.82)			
6	9	GRAND DE LAGO	10	66.6	0:07.78	0:12.27 [3]	3.3L	0:34.88	+5
		Natalea Summers		1200m	Overall	(0:12.27)			
7	2	JETSKI	1	65.1	0:08.05	0:12.14 [5]	3.4L	0:34.65	+2
		Justin Stanley		1000m	Overall	(0:12.14)			
8	8	GRANT'S PATCH	4	67.3	0:08.08	0:12.41 [7]	5.2L	0:34.77	+9
		Raul Silvera Olivera		400m	Overall	(0:12.41)			

Scratched: Rock 'n' Sol (#10), Savvy Sovereign (#7)

Report Created: Thu 19 October 2023 15:54 GMT+ (Note: Timing is based on position data)

[] Ranking at each section and finish .:-..- No data available at this section

NA

No data available at this section. No data available

SCN Saddle cloth number
DNF Did not finish
DNT Did not track





# Horse/Jockey Name Final Rank 1 Fastest Section Time (Section) Top Speed [km/h] (Section) Race State Brad 0:07.88 (Overall) 66.1 (1200m) Finished



## Mackay QLD Professional

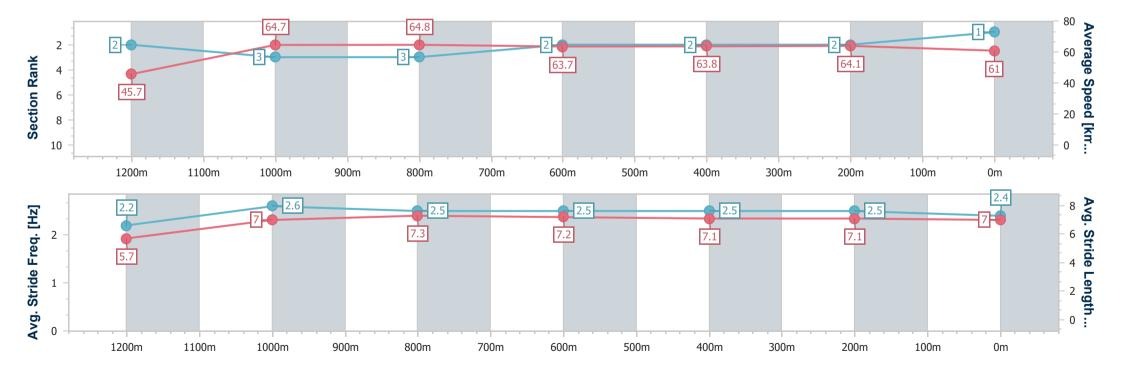
### Race 6: R & T PUMPS OPEN Handicap - 1300m



19 October 2023 - 15:22

Track Rating: Good 3, Weather: Overcast, Rail Position: True

Section	Overall	1200m	1000m	800m	600m	400m	200m
Section Times	1:15.73 [1] (0:07.88)	1:07.85 [2] (0:11.17)	0:56.68 [3] (0:11.16)	0:45.52 [3] (0:11.24)	0:34.28 [2] (0:11.25)	0:23.03 [2] (0:11.25)	0:11.78 [2] (0:11.78)
Average Speed [km/h]	45.7	64.7	64.8	63.7	63.8	64.1	61.0
Top Speed [km/h]	61.7	66.1	65.8	64.6	64.5	64.7	64.2
Avg. Dist. to Rail [m]	13.1	3.2	0.5	0.5	0.7	1.4	3.3
Avg. Stride Freq. [Hz]	2.2	2.6	2.5	2.5	2.5	2.5	2.4
Avg. Stride Length [m]	5.7	7.0	7.3	7.2	7.1	7.1	7.0



Report Created: Thu 19 October 2023 15:54 GMT+10

[] Ranking at each section and finish

-:--- No data available at this section

NA No data available





# Horse/Jockey Name Courtesy Bus Final Rank 2 Fastest Section Time (Section) Top Speed [km/h] (Section) Race State Courtesy Bus 67.3 (1200m) Finished



## Mackay QLD Professional

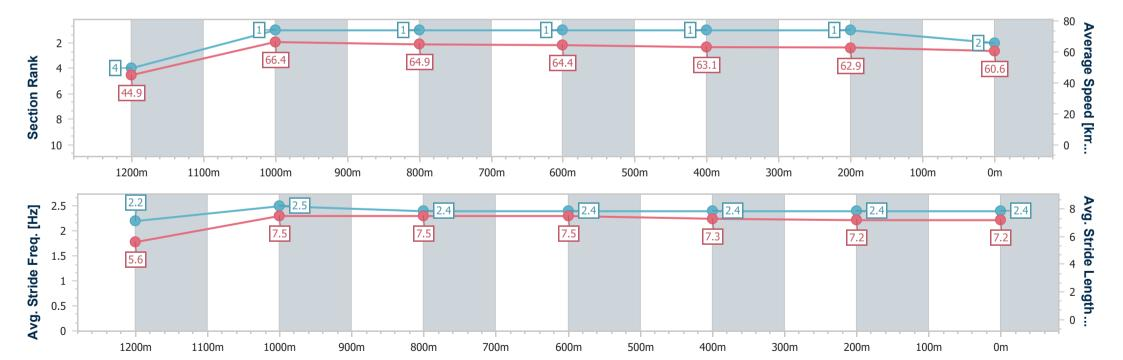
### Race 6: R & T PUMPS OPEN Handicap - 1300m



19 October 2023 - 15:22

Track Rating: Good 3, Weather: Overcast, Rail Position: True

Section	Overall	1200m	1000m	800m	600m	400m	200m
Section Times	1:15.76 [2] (0:08.02)	1:07.74 [4] (0:10.84)	0:56.90 [1] (0:11.03)	0:45.87 [1] (0:11.12)	0:34.75 [1] (0:11.42)	0:23.33 [1] (0:11.44)	0:11.89 [1] (0:11.89)
Average Speed [km/h]	44.9	66.4	64.9	64.4	63.1	62.9	60.6
Top Speed [km/h]	64.0	67.3	65.7	65.2	64.7	63.7	63.3
Avg. Dist. to Rail [m]	8.5	1.5	1.5	1.7	1.0	2.1	2.1
Avg. Stride Freq. [Hz]	2.2	2.5	2.4	2.4	2.4	2.4	2.4
Avg. Stride Length [m]	5.6	7.5	7.5	7.5	7.3	7.2	7.2



Report Created: Thu 19 October 2023 15:54 GMT+10

[] Ranking at each section and finish

-:--- No data available at this section

NA No data available



Page 4/10



# Horse/Jockey Name Ready For Magic Final Rank 3 Fastest Section Time (Section) 0:07.89 (Overall) Top Speed [km/h] (Section) 66.0 (1200m) Race State Finished



## Mackay QLD Professional

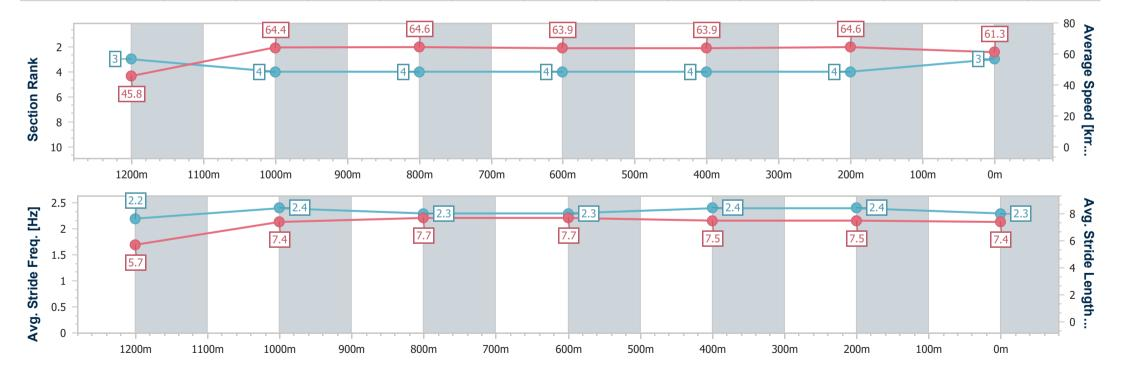
### Race 6: R & T PUMPS OPEN Handicap - 1300m



19 October 2023 - 15:22

Track Rating: Good 3, Weather: Overcast, Rail Position: True

Section	Overall	1200m	1000m	800m	600m	400m	200m
Section Times	1:15.84 [3] (0:07.89)	1:07.95 [3] (0:11.23)	0:56.72 [4] (0:11.17)	0:45.55 [4] (0:11.25)	0:34.30 [4] (0:11.33)	0:22.97 [4] (0:11.23)	0:11.74 [4] (0:11.74)
Average Speed [km/h]	45.8	64.4	64.6	63.9	63.9	64.6	61.3
Top Speed [km/h]	61.3	66.0	65.4	65.6	65.1	65.8	65.1
Avg. Dist. to Rail [m]	12.4	3.0	0.8	0.3	1.2	4.1	6.9
Avg. Stride Freq. [Hz]	2.2	2.4	2.3	2.3	2.4	2.4	2.3
Avg. Stride Length [m]	5.7	7.4	7.7	7.7	7.5	7.5	7.4



Report Created: Thu 19 October 2023 15:54 GMT+10

[] Ranking at each section and finish

-:--- No data available at this section

NA No data available





# Horse/Jockey Name Family Star Final Rank 4 Fastest Section Time (Section) 0:08.04 (Overall) Top Speed [km/h] (Section) 66.6 (400m) Race State Finished



# Mackay QLD Professional

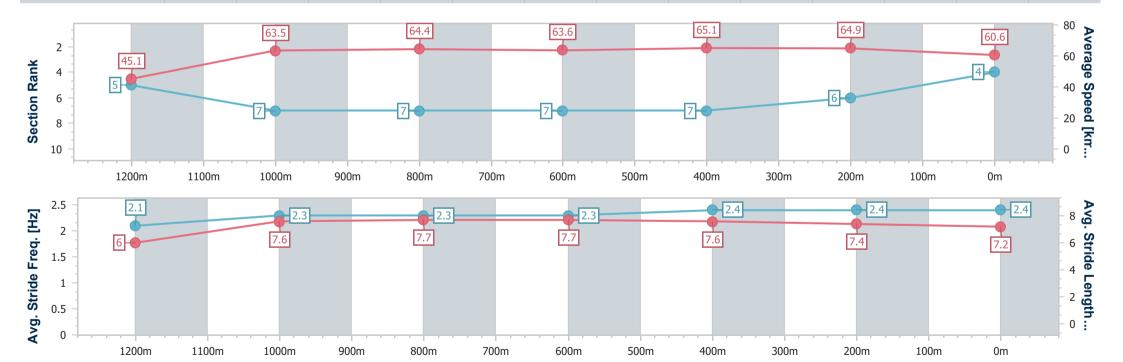
### Race 6: R & T PUMPS OPEN Handicap - 1300m



19 October 2023 - 15:22

Track Rating: Good 3, Weather: Overcast, Rail Position: True

Section	Overall	1200m	1000m	800m	600m	400m	200m
Section Times	1:16.12 [4] (0:08.04)	1:08.08 [5] (0:11.41)	0:56.67 [7] (0:11.21)	0:45.46 [7] (0:11.32)	0:34.14 [7] (0:11.12)	0:23.02 [7] (0:11.15)	0:11.87 [6] (0:11.87)
Average Speed [km/h]	45.1	63.5	64.4	63.6	65.1	64.9	60.6
Top Speed [km/h]	59.9	64.5	64.8	64.7	65.7	66.6	64.9
Avg. Dist. to Rail [m]	9.0	2.5	1.3	0.9	0.5	4.6	7.3
Avg. Stride Freq. [Hz]	2.1	2.3	2.3	2.3	2.4	2.4	2.4
Avg. Stride Length [m]	6.0	7.6	7.7	7.7	7.6	7.4	7.2



Report Created: Thu 19 October 2023 15:54 GMT+10

[] Ranking at each section and finish

-:--- No data available at this section

NA No data available



Page 6/10



# Horse/Jockey Name Final Rank 5 Fastest Section Time (Section) Top Speed [km/h] (Section) Race State Golden Athena 5 6:0.00 (Overall) 6:0.5 (400m) Finished



## Mackay QLD Professional

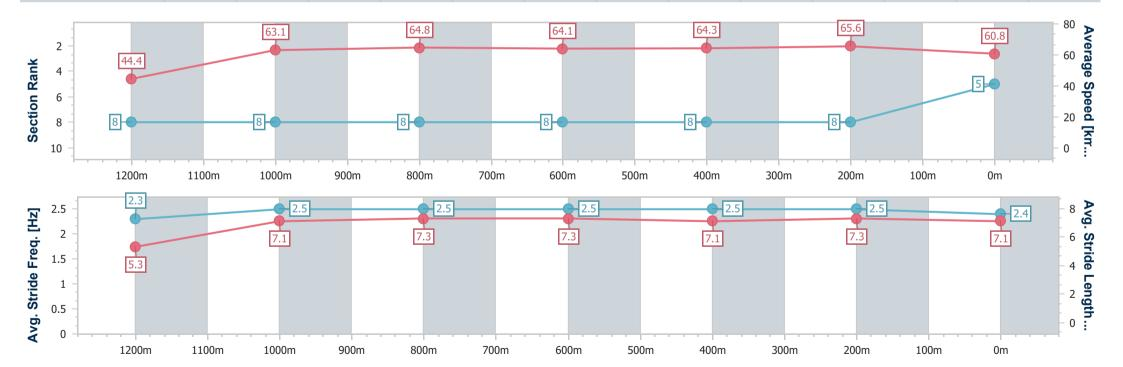
### Race 6: R & T PUMPS OPEN Handicap - 1300m



19 October 2023 - 15:22

Track Rating: Good 3, Weather: Overcast, Rail Position: True

Section	Overall	1200m	1000m	800m	600m	400m	200m
Section Times	1:16.29 [5] (0:08.15)	1:08.14 [8] (0:11.46)	0:56.68 [8] (0:11.18)	0:45.50 [8] (0:11.31)	0:34.19 [8] (0:11.30)	0:22.89 [8] (0:11.07)	0:11.82 [8] (0:11.82)
Average Speed [km/h]	44.4	63.1	64.8	64.1	64.3	65.6	60.8
Top Speed [km/h]	58.0	65.3	66.0	64.8	66.0	66.5	64.1
Avg. Dist. to Rail [m]	12.2	3.8	2.3	1.5	1.6	3.0	1.6
Avg. Stride Freq. [Hz]	2.3	2.5	2.5	2.5	2.5	2.5	2.4
Avg. Stride Length [m]	5.3	7.1	7.3	7.3	7.1	7.3	7.1



Report Created: Thu 19 October 2023 15:54 GMT+10

[] Ranking at each section and finish

-:--- No data available at this section

NA No data available





# Horse/Jockey Name Grand de Lago Final Rank 6 Fastest Section Time (Section) 0:07.78 (Overall) Top Speed [km/h] (Section) 66.6 (1200m) Race State Finished



## Mackay QLD Professional

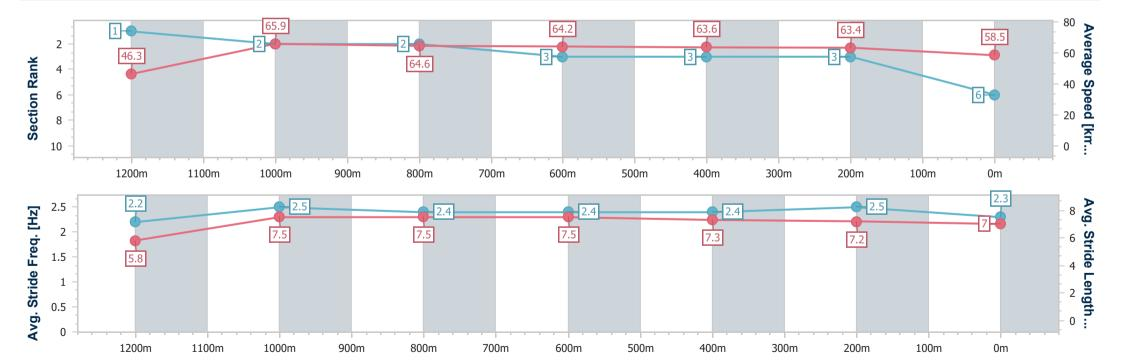
### Race 6: R & T PUMPS OPEN Handicap - 1300m



19 October 2023 - 15:22

Track Rating: Good 3, Weather: Overcast, Rail Position: True

Section	Overall	1200m	1000m	800m	600m	400m	200m	
Section Times	1:16.34 [6] (0:07.78)	1:08.56 [1] (0:11.09)	0:57.47 [2] (0:11.32)	0:46.15 [2] (0:11.27)	0:34.88 [3] (0:11.26)	0:23.62 [3] (0:11.35)	0:12.27 [3] (0:12.27)	
Average Speed [km/h]	46.3	65.9	64.6	64.2	63.6	63.4	58.5	
Top Speed [km/h]	63.3	66.6	66.5	65.4	64.6	64.0	61.6	
Avg. Dist. to Rail [m]	18.0	8.5	4.4	2.6	0.7	0.7	0.6	
Avg. Stride Freq. [Hz]	2.2	2.5	2.4	2.4	2.4	2.5	2.3	
Avg. Stride Length [m]	5.8	7.5	7.5	7.5	7.3	7.2	7.0	



Report Created: Thu 19 October 2023 15:54 GMT+10

[] Ranking at each section and finish

-:--- No data available at this section

NA No data available



Page 8/10



# Horse/Jockey Name Final Rank 7 Fastest Section Time (Section) Top Speed [km/h] (Section) Race State Jetski 7 6:0:08.05 (Overall) 65.1 (1000m) Finished



## Mackay QLD Professional

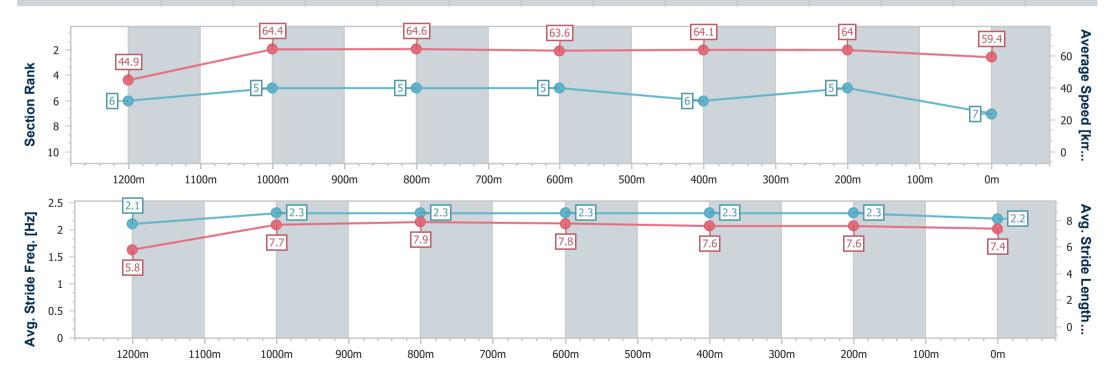
### Race 6: R & T PUMPS OPEN Handicap - 1300m



19 October 2023 - 15:22

Track Rating: Good 3, Weather: Overcast, Rail Position: True

Section	Overall	1200m	1000m	800m	600m	400m	200m	
Section Times	1:16.36 [7] (0:08.05)	1:08.31 [6] (0:11.24)	0:57.07 [5] (0:11.13)	0:45.94 [5] (0:11.29)	0:34.65 [5] (0:11.25)	0:23.40 [6] (0:11.26)	0:12.14 [5] (0:12.14)	
Average Speed [km/h]	44.9	64.4	64.6	63.6	64.1	64.0	59.4	
Top Speed [km/h]	61.6	65.0	65.1	64.5	64.7	64.9	62.8	
Avg. Dist. to Rail [m]	8.4	1.9	0.6	0.5	0.5	2.3	3.9	
Avg. Stride Freq. [Hz]	2.1	2.3	2.3	2.3	2.3	2.3	2.2	
Avg. Stride Length [m]	5.8	7.7	7.9	7.8	7.6	7.6	7.4	



Report Created: Thu 19 October 2023 15:54 GMT+10

[] Ranking at each section and finish

-:--- No data available at this section

NA No data available



Page 9/10



# Horse/Jockey Name Grant's Patch Final Rank 8 Fastest Section Time (Section) 0:08.08 (Overall) Top Speed [km/h] (Section) 67.3 (400m) Race State Finished



## Mackay QLD Professional

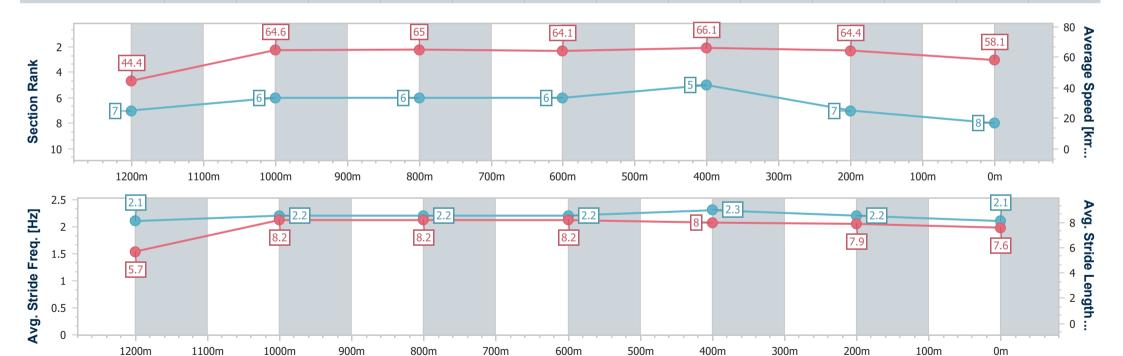
### Race 6: R & T PUMPS OPEN Handicap - 1300m



19 October 2023 - 15:22

Track Rating: Good 3, Weather: Overcast, Rail Position: True

Section	Overall	1200m	1000m	800m	600m	400m	200m
Section Times	1:16.67 [8] (0:08.08)	1:08.59 [7] (0:11.25)	0:57.34 [6] (0:11.23)	0:46.11 [6] (0:11.34)	0:34.77 [6] (0:11.03)	0:23.74 [5] (0:11.33)	0:12.41 [7] (0:12.41)
Average Speed [km/h]	44.4	64.6	65.0	64.1	66.1	64.4	58.1
Top Speed [km/h]	61.0	66.9	65.6	65.6	67.2	67.3	62.5
Avg. Dist. to Rail [m]	10.5	4.3	4.6	3.2	2.1	7.8	11.0
Avg. Stride Freq. [Hz]	2.1	2.2	2.2	2.2	2.3	2.2	2.1
Avg. Stride Length [m]	5.7	8.2	8.2	8.2	8.0	7.9	7.6



Report Created: Thu 19 October 2023 15:54 GMT+10

[] Ranking at each section and finish

-:--- No data available at this section

NA No data available



Page 10/10