

Toowoomba QLD Professional

Race 7: SELECTED SEEDS Class 3 Handicap - 1000m

05 November 2022 - 21:04



Track Rating: Good 4, Weather: , Rail Position: True Entire Course.

Section Field						Overall 0:59.70 (0:13.70)	800m 0:46.00 (0:11.02)	600m 0:34.98 (0:11.02)	400m 0:23.96 (0:11.89)	200m 0:12.07 (0:12.07)	Last 600m 0:34.98	
Rank	TAB	Horse/Jockey	Barrier	Top Speed [km/h]	Fastest Section							Distance Travelled [m]
1	6	BEACH LAP Georgina Cartwright	4	67.0 Overall	0:10.97 800m	0:59.70 [1] (0:14.21)	0:45.49 [3] (0:10.97)	0:34.52 [3] (0:10.97)	0:23.55 [4] (0:11.87)	0:11.68 [3] (0:11.68)	0:34.52	
2	3	I AM READY Gary Geran	2	66.5 Overall	0:11.02 800m	0:59.96 [2] (0:13.70)	0:46.26 [1] (0:11.02)	0:35.24 [1] (0:11.02)	0:24.22 [1] (0:11.89)	0:12.33 [1] (0:12.33)	0:35.24	-4
3	4	DEECE SCENT KISS Michael Murphy	3	66.5 600m	0:10.97 600m	1:00.14 [3] (0:13.84)	0:46.30 [2] (0:11.13)	0:35.17 [2] (0:10.97)	0:24.20 [2] (0:11.83)	0:12.37 [2] (0:12.37)	0:35.17	-2
4	1	DOLLOP Stephanie Lacy	1	66.9 800m	0:10.71 800m	1:00.31 [4] (0:14.61)	0:45.70 [4] (0:10.71)	0:34.99 [4] (0:10.99)	0:24.00 [3] (0:11.93)	0:12.07 [4] (0:12.07)	0:34.99	-8
5	5	SHOCK AND AWE Wanderson D'Avila	6	66.0 800m	0:10.95 800m	1:00.46 [5] (0:14.61)	0:45.85 [5] (0:10.95)	0:34.90 [5] (0:11.10)	0:23.80 [5] (0:11.54)	0:12.26 [5] (0:12.26)	0:34.90	-8

Scratched: Dublin De Quo (#2)



Ranking at each section and finish

Report Created: Sat 5 November 2022 21:35 GMT+ (Note: Timing is based on position data)

SCN Saddle cloth number



Page 1/6

No data available



Horse/Jockey Name Final Rank 1 Fastest Section Time (Section) Top Speed [km/h] (Section) Race State Beach Lap 0:10.97 (800m) 67.0 (Overall) Finished



Toowoomba QLD Professional

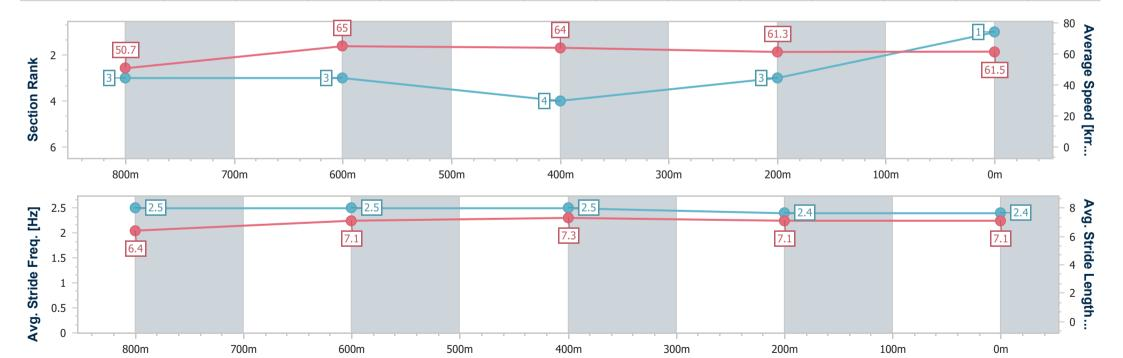
Race 7: SELECTED SEEDS Class 3 Handicap - 1000m



05 November 2022 - 21:04

Track Rating: Good 4, Weather: , Rail Position: True Entire Course.

Section	Overall	800m	600m	400m	200m
Section Times	0:59.70 [1] (0:14.21)	0:45.49 [3] (0:10.97)	0:34.52 [3] (0:10.97)	0:23.55 [4] (0:11.87)	0:11.68 [3] (0:11.68)
Average Speed [km/h]	50.7	65.0	64.0	61.3	61.5
Top Speed [km/h]	67.0	67.0	65.2	63.9	62.8
Avg. Dist. to Rail [m]	2.6	2.7	5.0	4.2	5.5
Avg. Stride Freq. [Hz]	2.5	2.5	2.5	2.4	2.4
Avg. Stride Length [m]	6.4	7.1	7.3	7.1	7.1



Report Created: Sat 5 November 2022 21:35 GMT+10

[] Ranking at each section and finish

-:--- No data available at this section

NA No data available





Horse/Jockey Name I Am Ready Final Rank 2 Fastest Section Time (Section) Top Speed [km/h] (Section) Race State I Am Ready 0:11.02 (800m) Finished



Toowoomba QLD Professional

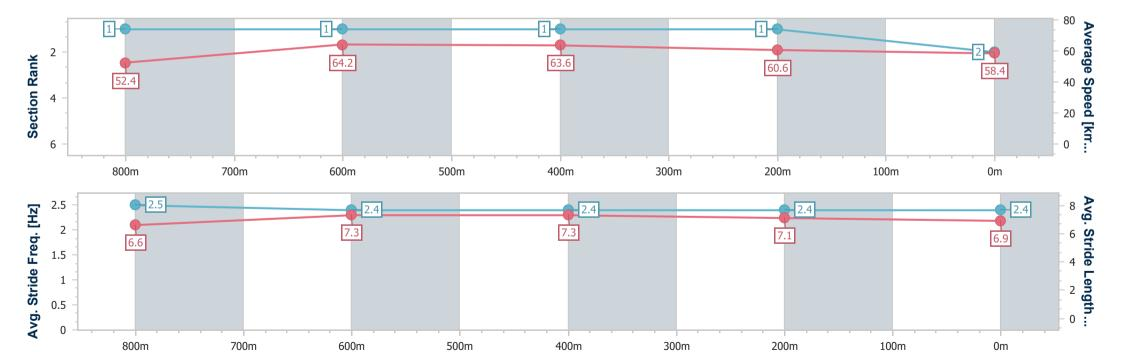
Race 7: SELECTED SEEDS Class 3 Handicap - 1000m



05 November 2022 - 21:04

Track Rating: Good 4, Weather: , Rail Position: True Entire Course.

Section	Overall	800m	600m	400m	200m
Section Times	0:59.96 [2] (0:13.70)	0:46.26 [1] (0:11.02)	0:35.24 [1] (0:11.02)	0:24.22 [1] (0:11.89)	0:12.33 [1] (0:12.33)
Average Speed [km/h]	52.4	64.2	63.6	60.6	58.4
Top Speed [km/h]	66.5	65.5	65.3	63.1	61.1
Avg. Dist. to Rail [m]	2.6	4.7	5.4	3.4	3.6
Avg. Stride Freq. [Hz]	2.5	2.4	2.4	2.4	2.4
Avg. Stride Length [m]	6.6	7.3	7.3	7.1	6.9



Report Created: Sat 5 November 2022 21:35 GMT+10

[] Ranking at each section and finish

-:--- No data available at this section

NA No data available



Page 3/6



Horse/Jockey Name Deece Scent Kiss Final Rank 3 Fastest Section Time (Section) Top Speed [km/h] (Section) Race State Deece Scent Kiss 0:10.97 (600m) Finished



Toowoomba QLD Professional

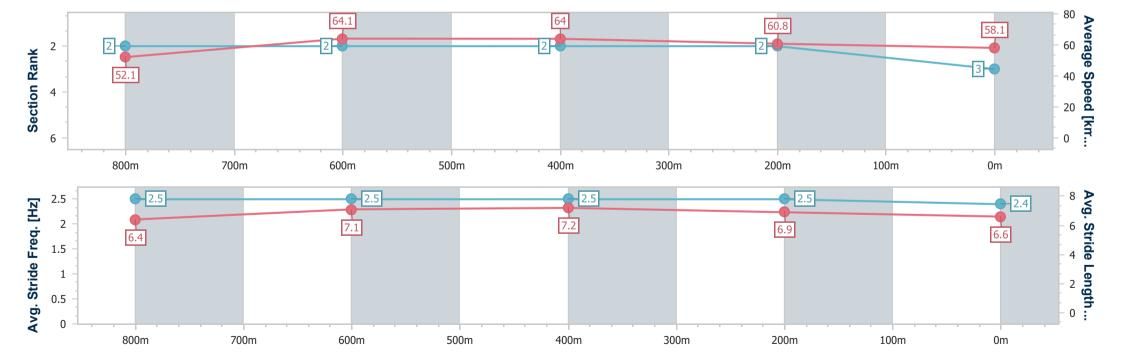
Race 7: SELECTED SEEDS Class 3 Handicap - 1000m



05 November 2022 - 21:04

Track Rating: Good 4, Weather: , Rail Position: True Entire Course.

Section	Overall	800m	600m	400m	200m
Section Times	1:00.14 [3] (0:13.84)	0:46.30 [2] (0:11.13)	0:35.17 [2] (0:10.97)	0:24.20 [2] (0:11.83)	0:12.37 [2] (0:12.37)
Average Speed [km/h]	52.1	64.1	64.0	60.8	58.1
Top Speed [km/h]	66.4	66.4	66.5	66.3	59.8
Avg. Dist. to Rail [m]	2.6	2.8	4.6	3.6	6.4
Avg. Stride Freq. [Hz]	2.5	2.5	2.5	2.5	2.4
Avg. Stride Length [m]	6.4	7.1	7.2	6.9	6.6



Report Created: Sat 5 November 2022 21:35 GMT+10

[] Ranking at each section and finish

-:--- No data available at this section

NA No data available



Page 4/6



Horse/Jockey Name Final Rank Fastest Section Time (Section) Top Speed [km/h] (Section) Race State Dollop 4 0:10.71 (800m) 66.9 (800m) Finished



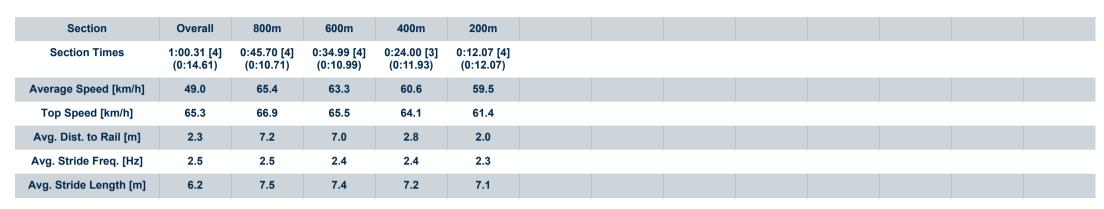
Toowoomba QLD Professional

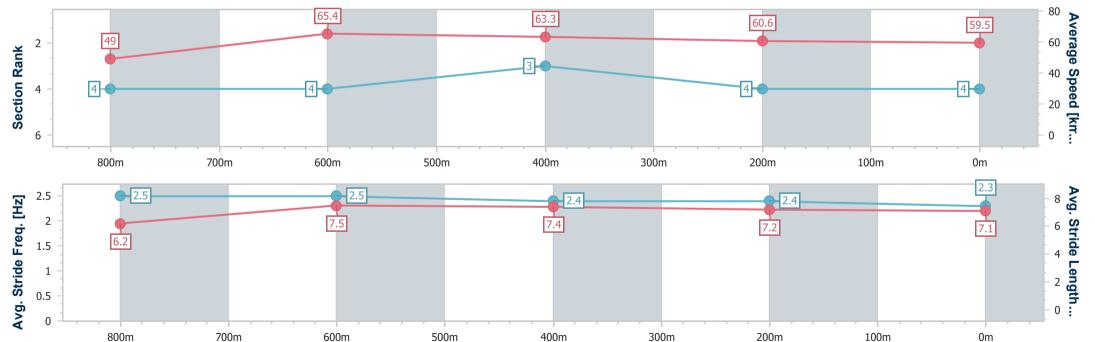
Race 7: SELECTED SEEDS Class 3 Handicap - 1000m



05 November 2022 - 21:04

Track Rating: Good 4, Weather: , Rail Position: True Entire Course.





Report Created: Sat 5 November 2022 21:35 GMT+10

[] Ranking at each section and finish

-:--- No data available at this section

NA No data available



Page 5/6



Horse/Jockey Name Final Rank 5 Fastest Section Time (Section) Top Speed [km/h] (Section) Race State Shock And Awe 5 66.0 (800m) Finished



Toowoomba QLD Professional

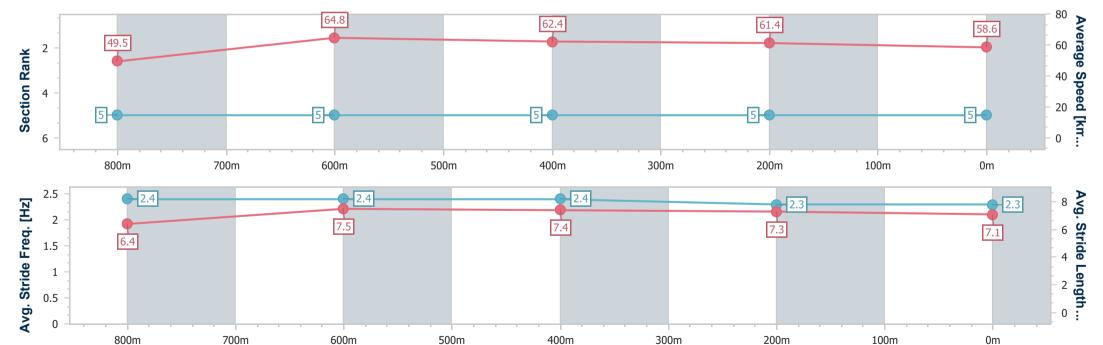
Race 7: SELECTED SEEDS Class 3 Handicap - 1000m



05 November 2022 - 21:04

Track Rating: Good 4, Weather: , Rail Position: True Entire Course.

o		000		400	000
Section	Overall	800m	600m	400m	200m
Section Times	1:00.46 [5] (0:14.61)	0:45.85 [5] (0:10.95)	0:34.90 [5] (0:11.10)	0:23.80 [5] (0:11.54)	0:12.26 [5] (0:12.26)
Average Speed [km/h]	49.5	64.8	62.4	61.4	58.6
Top Speed [km/h]	65.4	66.0	65.8	64.4	61.0
Avg. Dist. to Rail [m]	4.4	4.7	7.2	3.6	0.9
Avg. Stride Freq. [Hz]	2.4	2.4	2.4	2.3	2.3
Avg. Stride Length [m]	6.4	7.5	7.4	7.3	7.1



Report Created: Sat 5 November 2022 21:35 GMT+10

[] Ranking at each section and finish

-:--- No data available at this section

NA No data available



Page 6/6