

Race 8: CASTAWAYS POCKET WATERFRONT LAND BY PELICAN WATERS QTIS Three-Year-Old BENCHMARK 65 Handicap - 1000m

SCT SUNSHINE COAST TURF CLUB

11 November 2022 - 20:38

Track Rating: Soft 5, Weather: Scattered Clouds, Rail Position: +8m Entire Course

Secti Field	on Times	3				Overall 0:58.36 (0:12.76)	800m 0:45.60 (0:10.52)	600m 0:35.08 (0:11.09)	400m 0:23.99 (0:11.61)	200m 0:12.38 (0:12.38)		Last 600m 0:35.08	
Rank	TAE	B Horse/Jockey	Barrier	Top Speed [km/h]	Fastest Section						Margin	Distan Travelled	
1	7	CRAIGLEA LA VIE	2	72.5	0:10.36	0:58.36 [1]	0:45.44 [2]	0:35.08 [1]	0:23.88 [3]	0:12.38 [1]	0:58.36	0:35.08	
		Hannah Richardson		800m	800m	(0:12.92)	(0:10.36)	(0:11.20)	(0:11.50)	(0:12.38)			
2	2	MR ENCORE	5	70.6	0:10.40	0:58.54 [2]	0:45.42 [4]	0:35.02 [4]	0:23.83 [4]	0:12.52 [2]	0.18L	0:35.02 -3	
		Melea Castle		800m	800m	(0:13.12)	(0:10.40)	(0:11.19)	(0:11.31)	(0:12.52)			
3	6	DEB'S ELLIE	6	71.7	0:10.54	0:59.22 [3]	0:46.46 [1]	0:35.92 [3]	0:24.81 [2]	0:13.18 [3]	0.86L	0:35.92 -2	
		Isabella Rabjones		Overall	800m	(0:12.76)	(0:10.54)	(0:11.11)	(0:11.63)	(0:13.18)			
4	5	ZOUMETEOR	1	72.2	0:10.38	0:59.73 [4]	0:46.81 [3]	0:36.43 [2]	0:25.36 [1]	0:13.41 [4]	1.37L	0:36.43 -6	
		James Orman		800m	800m	(0:12.92)	(0:10.38)	(0:11.07)	(0:11.95)	(0:13.41)			

Scratched: Tequila Dancer (#1), Whistling Spirit (#3), Saweetie (#4)

Report Created: Fri 11 November 2022 20:51 GMT (Note: Timing is based on position data)

[] Ranking at each section and finish:---- No data available at this sectionNo data available

SCN Saddle cloth number
DNF Did not finish
DNT Did not track





Horse/Jockey Name	Craiglea La Vie
Final Rank	1
Fastest Section Time (Section)	0:10.36 (800m)
Top Speed [km/h] (Section)	72.5 (800m)
Race State	Finished



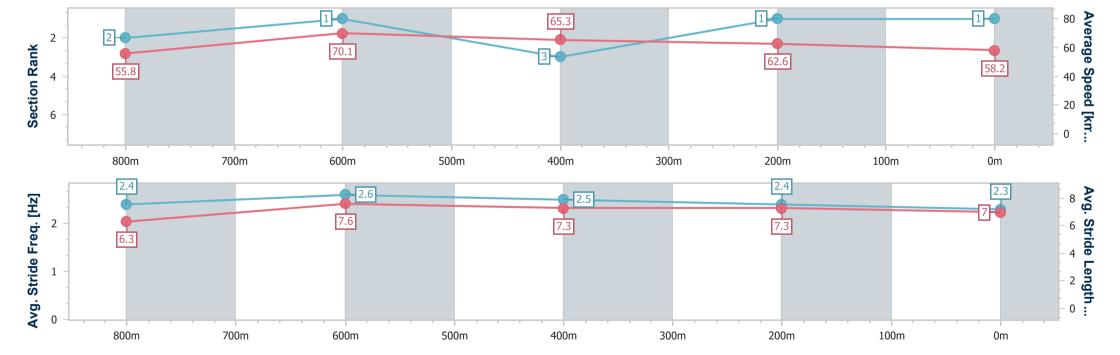
Race 8: CASTAWAYS POCKET WATERFRONT LAND BY PELICAN WATERS QTIS Three-Year-Old BENCHMARK 65 Handicap - 1000m



11 November 2022 - 20:38

Track Rating: Soft 5, Weather: Scattered Clouds, Rail Position: +8m Entire Course

Section	Overall	800m	600m	400m	200m
Section Times	0:58.36 [1] (0:12.92)	0:45.44 [2] (0:10.36)	0:35.08 [1] (0:11.20)	0:23.88 [3] (0:11.50)	0:12.38 [1] (0:12.38)
Average Speed [km/h]	55.8	70.1	65.3	62.6	58.2
Top Speed [km/h]	71.6	72.5	66.7	65.0	61.5
Avg. Dist. to Rail [m]	2.6	1.9	2.6	4.2	6.6
Avg. Stride Freq. [Hz]	2.4	2.6	2.5	2.4	2.3
Avg. Stride Length [m]	6.3	7.6	7.3	7.3	7.0



Report Created: Fri 11 November 2022 20:51 GMT+10

[] Ranking at each section and finish

-:--- No data available at this section

NA No data available





Horse/Jockey Name	Mr Encore
Final Rank	2
Fastest Section Time (Section)	0:10.40 (800m)
Top Speed [km/h] (Section)	70.6 (800m)
Paca State	Finished



Race 8: CASTAWAYS POCKET WATERFRONT LAND BY PELICAN WATERS QTIS Three-Year-Old BENCHMARK 65 Handicap - 1000m



11 November 2022 - 20:38

Track Rating: Soft 5, Weather: Scattered Clouds, Rail Position: +8m Entire Course

Section	Overall	800m	600m	400m	200m						
Section Times	0:58.54 [2] (0:13.12)	0:45.42 [4] (0:10.40)	0:35.02 [4] (0:11.19)	0:23.83 [4] (0:11.31)	0:12.52 [2] (0:12.52)						
Average Speed [km/h]	54.9	69.5	64.5	63.8	57.5						
Top Speed [km/h]	69.2	70.6	69.7	65.0	61.0						
Avg. Dist. to Rail [m]	3.8	1.5	0.7	5.1	6.3						
Avg. Stride Freq. [Hz]	2.5	2.6	2.5	2.5	2.4						
Avg. Stride Length [m]	6.0	7.4	7.1	7.2	6.8						
4 - 4			4			4		63.8		57.5	- 80 - 60 - 40 - 20 - 0
800m 2.5	700	Om	600m	50	0m	400m 2.5 7.1	300m	200m 2.5 7.2	100m	0m 2.4 6.8	- 8 6 - 4 - 2 6 - 0

400m

300m

200m

Report Created: Fri 11 November 2022 20:51 GMT+10

700m

600m

500m

[] Ranking at each section and finish

-:--- No data available at this section

800m

NA No data available



0m

100m



Horse/Jockey Name	Deb's Ellie
Final Rank	3
Fastest Section Time (Section)	0:10.54 (800m)
Top Speed [km/h] (Section)	71.7 (Overall)
Race State	Finished



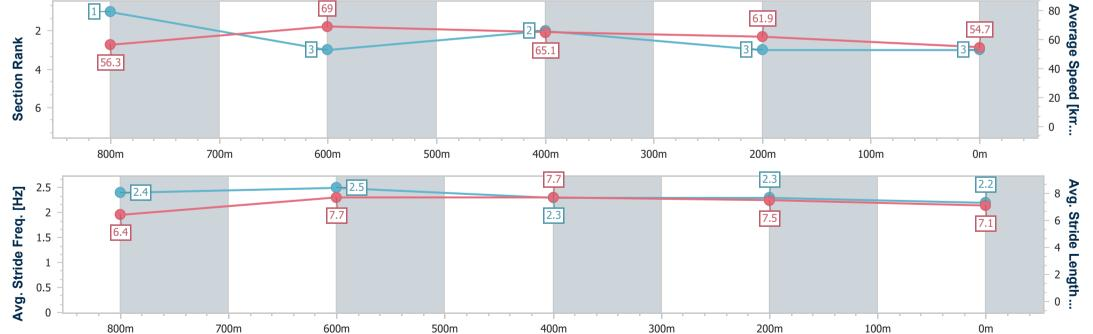
Race 8: CASTAWAYS POCKET WATERFRONT LAND BY PELICAN WATERS QTIS Three-Year-Old BENCHMARK 65 Handicap - 1000m



11 November 2022 - 20:38

Track Rating: Soft 5, Weather: Scattered Clouds, Rail Position: +8m Entire Course

(0:12.76) (0:10.54) (0:11.11) (0:11.63) (0:13.18) rage Speed [km/h] 56.3 69.0 65.1 61.9 54.7 op Speed [km/h] 71.7 71.7 67.4 63.9 59.6 g. Dist. to Rail [m] 5.0 2.9 0.8 1.9 2.3	Section	Overall	800m	600m	400m	200m			
op Speed [km/h] 71.7 71.7 67.4 63.9 59.6 g. Dist. to Rail [m] 5.0 2.9 0.8 1.9 2.3	Section Times								
g. Dist. to Rail [m] 5.0 2.9 0.8 1.9 2.3	Average Speed [km/h]	56.3	69.0	65.1	61.9	54.7			
	Top Speed [km/h]	71.7	71.7	67.4	63.9	59.6			
g. Stride Freq. [Hz] 2.4 2.5 2.3 2.3 2.2	Avg. Dist. to Rail [m]	5.0	2.9	0.8	1.9	2.3			
	Avg. Stride Freq. [Hz]	2.4	2.5	2.3	2.3	2.2			
. Stride Length [m] 6.4 7.7 7.7 7.5 7.1	Avg. Stride Length [m]	6.4	7.7	7.7	7.5	7.1			



Report Created: Fri 11 November 2022 20:51 GMT+10

[] Ranking at each section and finish

-:--- No data available at this section

NA No data available



Page 4/5



Horse/Jockey Name	Zoumeteor
Final Rank	4
Fastest Section Time (Section)	0:10.38 (800m)
Top Speed [km/h] (Section)	72.2 (800m)
Pace State	Finished



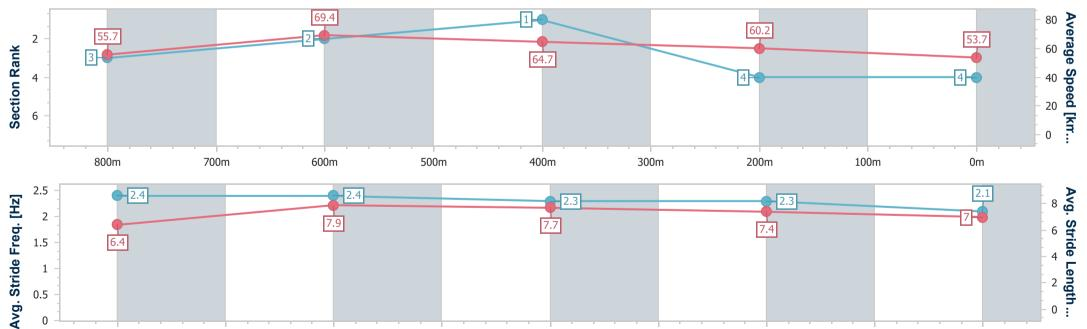
Race 8: CASTAWAYS POCKET WATERFRONT LAND BY PELICAN WATERS QTIS Three-Year-Old BENCHMARK 65 Handicap - 1000m



11 November 2022 - 20:38

Track Rating: Soft 5, Weather: Scattered Clouds, Rail Position: +8m
Entire Course

Section	Overall	800m	600m	400m	200m
Section Times	0:59.73 [4] (0:12.92)	0:46.81 [3] (0:10.38)	0:36.43 [2] (0:11.07)	0:25.36 [1] (0:11.95)	0:13.41 [4] (0:13.41)
Average Speed [km/h]	55.7	69.4	64.7	60.2	53.7
Top Speed [km/h]	72.0	72.2	67.2	62.9	56.9
Avg. Dist. to Rail [m]	1.4	0.5	0.9	0.5	0.4
Avg. Stride Freq. [Hz]	2.4	2.4	2.3	2.3	2.1
Avg. Stride Length [m]	6.4	7.9	7.7	7.4	7.0



400m

300m

200m

500m

600m

Report Created: Fri 11 November 2022 20:51 GMT+10

700m

[] Ranking at each section and finish

-:--- No data available at this section

800m

NA No data available



0m

Page 5/5

100m