

Race 1: GOLD COAST TITANS QTIS Two-Year-Old Maiden Plate - 900m



19 November 2022 - 12:19

Track Rating: Good 4, Weather: , Rail Position: +3.5m 1800m-350m (Cutaway); True in Home straight

Section Field		5				Overall 0:51.91 (0:08.01)	800m 0:43.90 (0:10.42)	600m 0:33.48 (0:10.91)	400m 0:22.57 (0:11.11)	200m 0:11.46 (0:11.46)		Last 600m 0:33.48	
Rank	TAE	3 Horse/Jockey	Barrier	Top Speed [km/h]	Fastest Section						Margin		Distance Travelled [m]
1	5	TORQUE I TEE	3	70.8	0:08.04	0:51.91 [1]	0:43.87 [2]	0:33.48 [1]	0:22.57 [2]	0:11.46 [1]	0:51.91	0:33.48	
		Justin Huxtable		800m	Overall	(0:08.04)	(0:10.39)	(0:10.91)	(0:11.11)	(0:11.46)			
2	7	ELOHEH	8	70.2	0:08.30	0:52.41 [2]	0:44.11 [6]	0:33.44 [5]	0:22.69 [5]	0:11.57 [4]	2.8L	0:33.44	+0
		Anthony Allen		800m	Overall	(0:08.30)	(0:10.67)	(0:10.75)	(0:11.12)	(0:11.57)			
3	9	MIXED SPICE	2	69.0	0:08.10	0:52.54 [3]	0:44.44 [4]	0:33.73 [4]	0:22.99 [3]	0:11.79 [3]	3.6L	0:33.73	+1
		Jason Taylor		600m	Overall	(0:08.10)	(0:10.71)	(0:10.74)	(0:11.20)	(0:11.79)			
4	2	MISHANI FLASH	9	71.3	0:08.45	0:52.66 [4]	0:44.21 [8]	0:33.80 [6]	0:23.08 [6]	0:11.75 [7]	4.1L	0:33.80	+5
		Georgina Cartwright		Overall	Overall	(0:08.45)	(0:10.41)	(0:10.72)	(0:11.33)	(0:11.75)			
5	8	MISHANI AMBITIOUS	7	69.0	0:08.26	0:52.69 [5]	0:44.43 [5]	0:33.58 [7]	0:22.84 [7]	0:11.61 [6]	4.3L	0:33.58	+0
		Jackson Murphy		600m	Overall	(0:08.26)	(0:10.85)	(0:10.74)	(0:11.23)	(0:11.61)			
6	3	MISHANI TYCOON	1	70.1	0:08.01	0:52.79 [6]	0:44.78 [1]	0:34.27 [2]	0:23.44 [1]	0:12.04 [2]	4.8L	0:34.27	-4
		Jag Guthmann-Chester		800m	Overall	(0:08.01)	(0:10.51)	(0:10.83)	(0:11.40)	(0:12.04)			
7	6	DETROIT GIRL	4	68.9	0:08.08	0:52.80 [7]	0:44.72 [3]	0:34.11 [3]	0:23.22 [4]	0:11.96 [5]	4.9L	0:34.11	+3
		Robbie Fradd		800m	Overall	(0:08.08)	(0:10.61)	(0:10.89)	(0:11.26)	(0:11.96)			
8	1	MISHANI EAGLE	6	67.7	0:08.37	0:52.98 [8]	0:44.61 [7]	0:33.76 [8]	0:22.92 [8]	0:11.69 [8]	5.9L	0:33.76	+0
		Luke Dittman		600m	Overall	(0:08.37)	(0:10.85)	(0:10.84)	(0:11.23)	(0:11.69)			

Scratched: Show Me Mercy (#4)

NA

Report Created: Sat 19 November 2022 17:02 GMT (Note: Timing is based on position data)

[] Ranking at each section and finish .:-..- No data available at this section

No data available at this section. No data available

SCN Saddle cloth number
DNF Did not finish
DNT Did not track





Horse/Jockey Name	Torque I Tee
Final Rank	1
Fastest Section Time (Section)	0:08.04 (Overall)
Top Speed [km/h] (Section)	70.8 (800m)
Race State	Finished



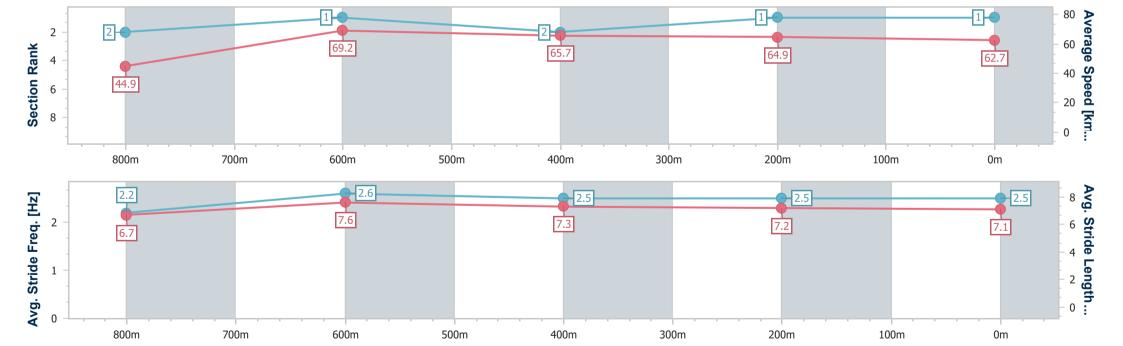
Race 1: GOLD COAST TITANS QTIS Two-Year-Old Maiden Plate AQUIS PARK - 900m



19 November 2022 - 12:19

Track Rating: Good 4, Weather: , Rail Position: +3.5m 1800m-350m (Cutaway); True in Home straight

Section	Overall	800m	600m	400m	200m
Section Times	0:51.91 [1] (0:08.04)	0:43.87 [2] (0:10.39)	0:33.48 [1] (0:10.91)	0:22.57 [2] (0:11.11)	0:11.46 [1] (0:11.46)
Average Speed [km/h]	44.9	69.2	65.7	64.9	62.7
Top Speed [km/h]	67.4	70.8	67.5	66.9	65.0
Avg. Dist. to Rail [m]	5.1	1.6	0.6	1.1	5.0
Avg. Stride Freq. [Hz]	2.2	2.6	2.5	2.5	2.5
Avg. Stride Length [m]	6.7	7.6	7.3	7.2	7.1



Report Created: Sat 19 November 2022 17:02 GMT+10

[] Ranking at each section and finish

No data available at this section -:----

No data available NA





Horse/Jockey Name	Eloheh
Final Rank	2
Fastest Section Time (Section)	0:08.30 (Overall)
Top Speed [km/h] (Section)	70.2 (800m)
Paca Stata	Finished



Race 1: GOLD COAST TITANS QTIS Two-Year-Old Maiden Plate AQUIS PARK
- 900m



19 November 2022 - 12:19

Track Rating: Good 4, Weather: , Rail Position: +3.5m 1800m-350m

								(Cutaway)	; True in Home stra	aight	
Section	Overall	800m	600m	400m	200m						
Section Times	0:52.41 [2] (0:08.30)	0:44.11 [6] (0:10.67)	0:33.44 [5] (0:10.75)	0:22.69 [5] (0:11.12)	0:11.57 [4] (0:11.57)						
Average Speed [km/h]	43.3	67.6	66.6	64.8	62.2						
Top Speed [km/h]	63.0	70.2	69.7	66.4	66.2		·				
Avg. Dist. to Rail [m]	9.7	3.6	0.8	0.7	2.8						
Avg. Stride Freq. [Hz]	2.1	2.5	2.4	2.3	2.3		'	·		·	
Avg. Stride Length [m]	6.8	7.7	7.7	7.7	7.5						
Section Rank 4 - 4 - 4 - 4 - 4 - 4 - 4 - 4 - 4 - 4 -			5			5		4		62.7	80 Average Speed [km
800m	700	0m	600m	500	0m	400m	300m	200m	100m	om	
2.5 2.1 2 2.1 2 2 2 2 2 2 2 2 2			7.7			7.7		2.3		2. 7.	8 %

400m

300m

200m

Report Created: Sat 19 November 2022 17:02 GMT+10

700m

600m

500m

Ranking at each section and finish []

No data available at this section -:----

800m

No data available NA



0m



Horse/Jockey Name	Mixed Spice
Final Rank	3
Fastest Section Time (Section)	0:08.10 (Overall)
Top Speed [km/h] (Section)	69.0 (600m)
Race State	Finished



Race 1: GOLD COAST TITANS QTIS Two-Year-Old Maiden Plate AQUIS PARK - 900m



19 November 2022 - 12:19

Track Rating: Good 4, Weather: , Rail Position: +3.5m 1800m-350m (Cutaway); True in Home straight

								(Cutaway), True III Home su	aigiit		
Section	Overall	800m	600m	400m	200m							
Section Times	0:52.54 [3] (0:08.10)	0:44.44 [4] (0:10.71)	0:33.73 [4] (0:10.74)	0:22.99 [3] (0:11.20)	0:11.79 [3] (0:11.79)							
Average Speed [km/h]	44.4	67.4	66.8	64.4	61.0							
Top Speed [km/h]	65.1	69.0	69.0	66.1	63.0							
Avg. Dist. to Rail [m]	5.3	2.1	0.4	0.5	4.6							
Avg. Stride Freq. [Hz]	2.2	2.6	2.6	2.5	2.5		'	·				
Avg. Stride Length [m]	6.5	7.3	7.2	7.1	6.8							
2 - 4 - 4 - 4 - 4 - 4 - 4 - 4 - 4 - 4 -			4			3		3		3		80 Average Speed [km
800m	700	0m	600m	500	0m	400m	300m	200m	100n	n	0m	
2.2			7.3			7.2		7.1			2.5	8 8 6 4 Length

400m

300m

200m

Report Created: Sat 19 November 2022 17:02 GMT+10

700m

600m

500m

[] Ranking at each section and finish

No data available at this section -:----

800m

No data available NA



0m

Page 4/9



Horse/Jockey Name	Mishani Flash
Final Rank	4
Fastest Section Time (Section)	0:08.45 (Overall)
Top Speed [km/h] (Section)	71.3 (Overall)
Race State	Finished



Race 1: GOLD COAST TITANS QTIS Two-Year-Old Maiden Plate AQUIS PARK
- 900m



19 November 2022 - 12:19

Track Rating: Good 4, Weather: , Rail Position: +3.5m 1800m-350m (Cutaway): True in Home straight

			·						(Cutaway);	True in Home s	traight		
Section	Overall	800m	600m	400m	200m								
Section Times	0:52.66 [4] (0:08.45)	0:44.21 [8] (0:10.41)	0:33.80 [6] (0:10.72)	0:23.08 [6] (0:11.33)	0:11.75 [7] (0:11.75)								
Average Speed [km/h]	43.5	69.2	67.5	63.9	61.2								
Top Speed [km/h]	71.3	71.1	69.0	66.3	63.9								
Avg. Dist. to Rail [m]	9.3	3.7	1.0	2.5	5.4								
Avg. Stride Freq. [Hz]	2.0	2.6	2.5	2.5	2.5								
Avg. Stride Length [m]	6.7	7.5	7.4	7.0	6.9								
2 - 43.5 6 - 8 - 8 - 800m	700	0m	600m	500	7000	67.5 6	30	000	7 200m	100	les.	4	- 60 GC - 40 GC - 20 EC - 0
6.7	701	UIII	7.5 7.5	501	JIII	7.4	30	UIII	2.5	100		0m 2.5	- 6 G

400m

300m

200m

Report Created: Sat 19 November 2022 17:02 GMT+10

700m

600m

500m

[] Ranking at each section and finish

No data available at this section -:----

800m

No data available NA



0m



Horse/Jockey Name	Mishani Ambitious
Final Rank	5
Fastest Section Time (Section)	0:08.26 (Overall)
Top Speed [km/h] (Section)	69.0 (600m)
Race State	Finished



Race 1: GOLD COAST TITANS QTIS Two-Year-Old Maiden Plate AQUIS PARK - 900m



19 November 2022 - 12:19

Track Rating: Good 4, Weather: , Rail Position: +3.5m 1800m-350m (Cutaway); True in Home straight

								(Gataway), mas	rioino otraigni		
Section	Overall	800m	600m	400m	200m						
Section Times	0:52.69 [5] (0:08.26)	0:44.43 [5] (0:10.85)	0:33.58 [7] (0:10.74)	0:22.84 [7] (0:11.23)	0:11.61 [6] (0:11.61)						
Average Speed [km/h]	43.7	66.3	66.7	64.0	62.1						
Top Speed [km/h]	62.8	68.6	69.0	65.5	65.0						
Avg. Dist. to Rail [m]	8.4	2.5	0.7	2.1	0.8						
Avg. Stride Freq. [Hz]	2.0	2.4	2.4	2.4	2.4						
Avg. Stride Length [m]	6.9	7.7	7.6	7.4	7.3						
2 - 43.7 4 - 5 8 -			7			7		6		5	- 80 Average opeed [KIT]
800m	70	0m	600m	500)m	400m	300m	200m	100m	0m	
2.5 - 6.9 2 1.5 - 2 0.5 - 0.5 -			7.7]		7.6		7.4		7.3	8 9 6 tride Length

400m

300m

200m

Report Created: Sat 19 November 2022 17:02 GMT+10

700m

600m

500m

[] Ranking at each section and finish

No data available at this section -:----

800m

No data available NA



0m

Page 6/9



Horse/Jockey Name	Mishani Tycoon
Final Rank	6
Fastest Section Time (Section)	0:08.01 (Overall)
Top Speed [km/h] (Section)	70.1 (800m)
Race State	Finished



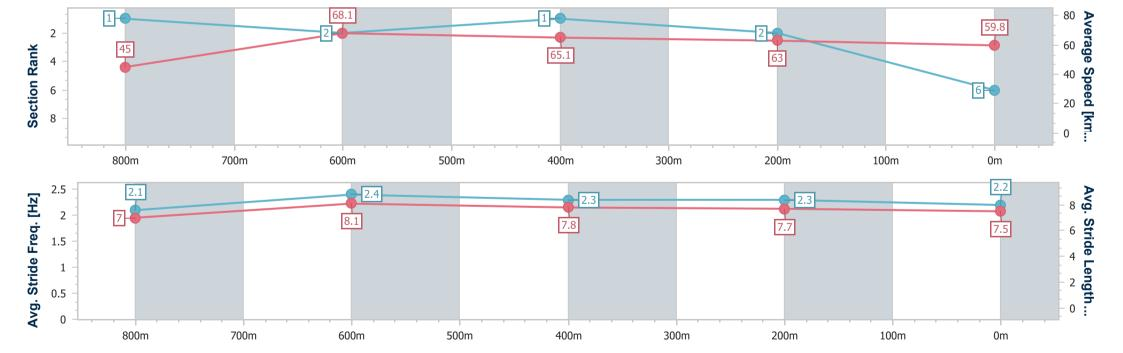
Race 1: GOLD COAST TITANS QTIS Two-Year-Old Maiden Plate AQUIS PARK - 900m



19 November 2022 - 12:19

Track Rating: Good 4, Weather: , Rail Position: +3.5m 1800m-350m (Cutaway); True in Home straight

Se	ection	Overall	800m	600m	400m	200m
Secti	ion Times	0:52.79 [6] (0:08.01)	0:44.78 [1] (0:10.51)	0:34.27 [2] (0:10.83)	0:23.44 [1] (0:11.40)	0:12.04 [2] (0:12.04)
Average	Speed [km/h]	45.0	68.1	65.1	63.0	59.8
Top Sp	peed [km/h]	64.3	70.1	67.5	63.9	62.5
Avg. Dis	st. to Rail [m]	3.7	2.1	3.4	2.7	1.3
Avg. Stri	ide Freq. [Hz]	2.1	2.4	2.3	2.3	2.2
Avg. Stric	de Length [m]	7.0	8.1	7.8	7.7	7.5



Report Created: Sat 19 November 2022 17:02 GMT+10

[] Ranking at each section and finish

No data available at this section -0----

No data available NA



Page 7/9



Horse/Jockey Name	Detroit Girl
Final Rank	7
Fastest Section Time (Section)	0:08.08 (Overall)
Top Speed [km/h] (Section)	68.9 (800m)
Pace State	Finished



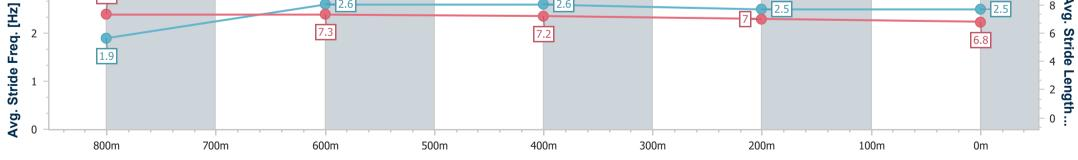
Race 1: GOLD COAST TITANS QTIS Two-Year-Old Maiden Plate AQUIS PARK
- 900m



19 November 2022 - 12:19

Track Rating: Good 4, Weather: , Rail Position: +3.5m 1800m-350m

			7					Truon rau	(Cutaway)	; True in Home	straight		
Section	Overall	800m	600m	400m	200m								
Section Times	0:52.80 [7] (0:08.08)	0:44.72 [3] (0:10.61)	0:34.11 [3] (0:10.89)	0:23.22 [4] (0:11.26)	0:11.96 [5] (0:11.96)								
verage Speed [km/h]	44.6	68.0	66.4	64.1	60.2								
Top Speed [km/h]	65.6	68.9	67.8	65.6	62.7								
vg. Dist. to Rail [m]	6.9	3.4	1.0	1.9	5.4								
vg. Stride Freq. [Hz]	1.9	2.6	2.6	2.5	2.5								
g. Stride Length [m]	7.3	7.3	7.2	7.0	6.8								
2 - 4 - 6 - 44.6			3			4			5			7	- 6 - 6 - 2
800m	70	0m	600m	50	0m	400m	30	0m	200m	1	00m	0m	
7.3			2.6			2.6			2.5			2.5	
									7 7 2.3			2.5	



Report Created: Sat 19 November 2022 17:02 GMT+10

Ranking at each section and finish []

No data available at this section -:----

No data available NA





Horse/Jockey Name	Mishani Eagle						
Final Rank	8						
Fastest Section Time (Section)	0:08.37 (Overall)						
Top Speed [km/h] (Section)	67.7 (600m)						
Race State	Finished						



Race 1: GOLD COAST TITANS QTIS Two-Year-Old Maiden Plate AQUIS PARK - 900m



19 November 2022 - 12:19

Track Rating: Good 4, Weather: , Rail Position: +3.5m 1800m-350m (Cutaway); True in Home straight

									()	,			
Section	Overall	800m	600m	400m	200m								
Section Times	0:52.98 [8] (0:08.37)	0:44.61 [7] (0:10.85)	0:33.76 [8] (0:10.84)	0:22.92 [8] (0:11.23)	0:11.69 [8] (0:11.69)								
Average Speed [km/h]	43.1	66.2	66.4	64.1	61.5								
Top Speed [km/h]	64.3	67.3	67.7	65.8	64.3								
Avg. Dist. to Rail [m]	6.6	1.5	0.3	0.8	5.4								
vg. Stride Freq. [Hz]	2.0	2.4	2.3	2.3	2.3								
vg. Stride Length [m]	6.9	7.8	7.9	7.7	7.6								
2 - 4 - 43.1			66.2			8			64.1			61.5	80 Average Speed [km
800m 2.5 1.5 1.5 0.5	700	Om .	600m	500	Om	400m 2.3 7.9	300	m	200m		00m	0m 2.3	8 6 4 2 0

400m

300m

200m

Report Created: Sat 19 November 2022 17:02 GMT+10

700m

600m

500m

[] Ranking at each section and finish

No data available at this section -:----

800m

No data available NA



0m