

Aquis Park Gold Coast QLD Professional Race 6: ABC QUALITY PRODUCTS & SERVICES Fillies and Mares Class 3 Plate - 1100m 03 December 2022 - 15:29



Track Rating: Good 4, Weather: Overcast, Rail Position: +2m 950-350m C/way

Section Field		5			Overall 1:03.42 (0:08.18)	1000m 0:55.24 (0:10.97)	800m 0:44.27 (0:10.91)	600m 0:33.36 (0:10.99)	400m 0:22.37 (0:10.91)	200m 0:11.46 (0:11.46)		Last 600m 0:33.36	
Rank	TAE	B Horse/Jockey	Top Speed [km/h]	Fastest Section							Margin		Distance Travelled [m]
1	8	TAPIS MAGIQUE	68.6	0:08.44	1:03.42 [1]	0:54.98 [4]	0:43.98 [3]	0:32.94 [4]	0:22.04 [3]	0:11.29 [2]	1:03.42	0:32.94	
		Georgina Cartwright	1000m	Overall	(0:08.44)	(0:11.00)	(0:11.04)	(0:10.90)	(0:10.75)	(0:11.29)			
2	1	AIN'T SHE LOVELY	68.8	0:08.18	1:03.50 [2]	0:55.32 [1]	0:44.25 [2]	0:33.23 [2]	0:22.25 [2]	0:11.54 [1]	0.4L	0:33.23	+3
		Lani Allen	400m	Overall	(0:08.18)	(0:11.07)	(0:11.02)	(0:10.98)	(0:10.71)	(0:11.54)			
3	6	PARADISE ISLAND	67.8	0:08.63	1:03.80 [3]	0:55.17 [5]	0:43.92 [6]	0:32.98 [6]	0:22.12 [6]	0:11.25 [6]	1.9L	0:32.98	-4
		Ryan Wiggins	400m	Overall	(0:08.63)	(0:11.25)	(0:10.94)	(0:10.86)	(0:10.87)	(0:11.25)			
4	3	GEE BEE ESS	67.7	0:08.69	1:03.89 [4]	0:55.20 [6]	0:44.08 [5]	0:33.18 [5]	0:22.27 [5]	0:11.49 [4]	2.4L	0:33.18	+0
		Craig Robertson	400m	Overall	(0:08.69)	(0:11.12)	(0:10.90)	(0:10.91)	(0:10.78)	(0:11.49)			
5	9	RUSSIAN QUEEN	67.3	0:08.35	1:04.03 [5]	0:55.68 [3]	0:44.55 [4]	0:33.61 [3]	0:22.62 [4]	0:11.62 [4]	3.2L	0:33.61	-2
		Jag Guthmann-Chester	1000m	Overall	(0:08.35)	(0:11.13)	(0:10.94)	(0:10.99)	(0:11.00)	(0:11.62)			
6	4	IN THE BLINK	68.2	0:08.89	1:04.64 [6]	0:55.75 [8]	0:44.55 [7]	0:33.54 [7]	0:22.61 [7]	0:11.71 [7]	6.7L	0:33.54	-3
		Robbie Fradd	400m	Overall	(0:08.89)	(0:11.20)	(0:11.01)	(0:10.93)	(0:10.90)	(0:11.71)			
7	12	HEDONIE	67.8	0:08.25	1:04.68 [7]	0:56.43 [2]	0:45.53 [1]	0:34.62 [1]	0:23.63 [1]	0:12.39 [3]	6.9L	0:34.62	-3
		Karl Zechner	600m	Overall	(0:08.25)	(0:10.90)	(0:10.91)	(0:10.99)	(0:11.24)	(0:12.39)			
8	10	MISHANI ESPRIT	66.7	0:08.76	1:05.71 [8]	0:56.95 [7]	0:45.52 [8]	0:34.34 [8]	0:22.78 [8]	0:11.43 [8]	12.9L	0:34.34	-4
		Corey Bayliss	800m	Overall	(0:08.76)	(0:11.43)	(0:11.18)	(0:11.56)	(0:11.35)	(0:11.43)			

Scratched: Lady Shanghai (#5), Sumnamilla (#7), Single Dizire (#2), Real Tidy (#11)

Report Created: Sat 3 December 2022 15:42 GMT+ (Note: Timing is based on position data)

- [] Ranking at each section and finish
- -:--- No data available at this section

NA No data available

SCN Saddle cloth number

DNF Did not finish

DNT Did not track



Page 1/9

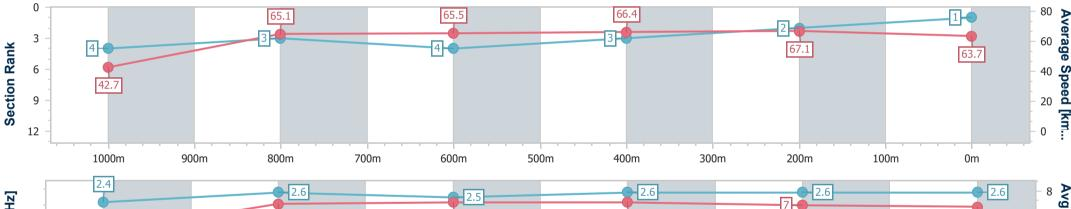
Tapis Magique
1
0:08.44 (Overall)
68.6 (1000m)
Finished

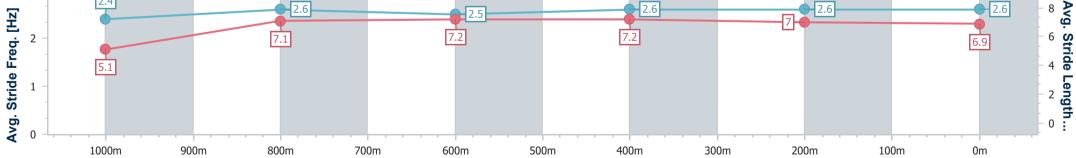
Race 6: ABC QUALITY PRODUCTS & SERVICES Fillies and Mares Class 3 Plate - 1100m 03 December 2022 - 15:29



Track Rating: Good 4, Weather: Overcast, Rail Position: +2m 950-350m C/way

Section	Overall	1000m	800m	600m	400m	200m				
Section Times	1:03.42 [1] (0:08.44)	0:54.98 [4] (0:11.00)	0:43.98 [3] (0:11.04)	0:32.94 [4] (0:10.90)	0:22.04 [3] (0:10.75)	0:11.29 [2] (0:11.29)				
Average Speed [km/h]	42.7	65.1	65.5	66.4	67.1	63.7				
Top Speed [km/h]	61.5	68.6	66.9	68.3	68.5	67.3				
Avg. Dist. to Rail [m]	2.4	1.0	1.6	1.0	4.1	6.5				
Avg. Stride Freq. [Hz]	2.4	2.6	2.5	2.6	2.6	2.6				
Avg. Stride Length [m]	5.1	7.1	7.2	7.2	7.0	6.9				





Report Created: Sat 3 December 2022 15:42 GMT+10

[] Ranking at each section and finish

-:--- No data available at this section

NA No data available



Page 2/9

Horse/Jockey Name	Ain't She Lovely
Final Rank	2
Fastest Section Time (Section)	0:08.18 (Overall)
Top Speed [km/h] (Section)	68.8 (400m)
Race State	Finished

Race 6: ABC QUALITY PRODUCTS & SERVICES Fillies and Mares Class 3 Plate - 1100m 03 December 2022 - 15:29



Page 3/9

TRIPLESDATA

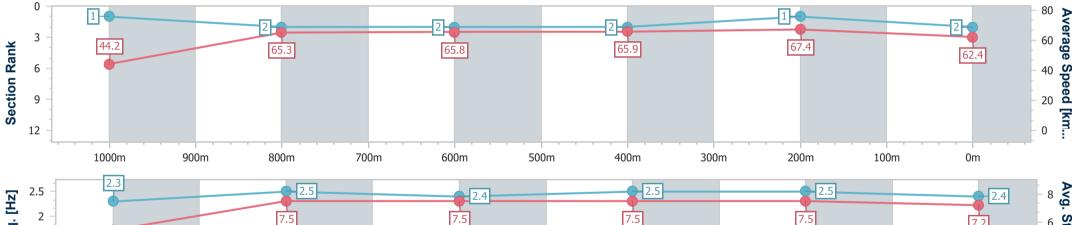
Track Rating: Good 4, Weather: Overcast, Rail Position: +2m 950-350m C/way

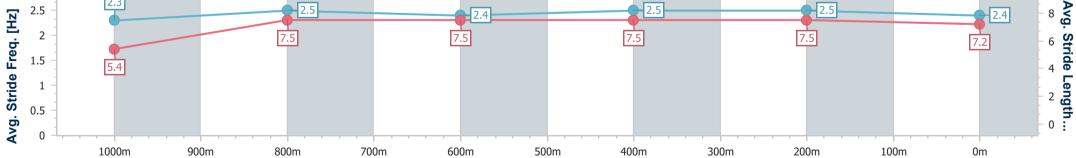
data processed by

(1)

Section	Overall	1000m	800m	600m	400m	200m				
Section Times	1:03.50 [2] (0:08.18)	0:55.32 [1] (0:11.07)	0:44.25 [2] (0:11.02)	0:33.23 [2] (0:10.98)	0:22.25 [2] (0:10.71)	0:11.54 [1] (0:11.54)				
Average Speed [km/h]	44.2	65.3	65.8	65.9	67.4	62.4				
Top Speed [km/h]	63.2	66.5	67.3	67.6	68.8	66.0				
Avg. Dist. to Rail [m]	7.1	0.7	1.6	1.4	3.9	6.8				
Avg. Stride Freq. [Hz]	2.3	2.5	2.4	2.5	2.5	2.4				
Avg. Stride Length [m]	5.4	7.5	7.5	7.5	7.5	7.2				

RACING





Report Created: Sat 3 December 2022 15:42 GMT+10

[] Ranking at each section and finish

-:--- No data available at this section

NA No data available

E

Т

Paradise Island
3
0:08.63 (Overall)
67.8 (400m)
Finished

Aquis Park Gold Coast QLD Professional

Race 6: ABC QUALITY PRODUCTS & SERVICES Fillies and Mares Class 3 Plate - 1100m 03 December 2022 - 15:29



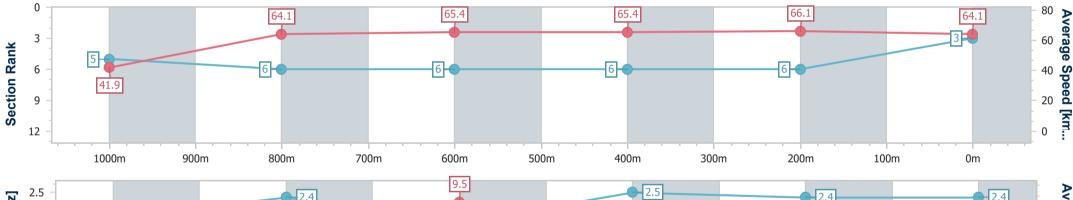
Page 4/9

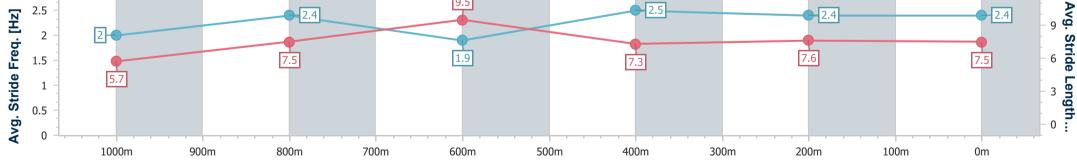
TRIPLESDATA

data processed by

Track Rating: Good 4, Weather: Overcast, Rail Position: +2m 950-350m C/way

Section	Overall	1000m	800m	600m	400m	200m			
Section Times	1:03.80 [3] (0:08.63)	0:55.17 [5] (0:11.25)	0:43.92 [6] (0:10.94)	0:32.98 [6] (0:10.86)	0:22.12 [6] (0:10.87)	0:11.25 [6] (0:11.25)			
Average Speed [km/h]	41.9	64.1	65.4	65.4	66.1	64.1			
Top Speed [km/h]	61.9	66.9	66.5	67.1	67.8	66.3			
Avg. Dist. to Rail [m]	5.4	0.4	1.1	2.6	2.8	5.9			
Avg. Stride Freq. [Hz]	2.0	2.4	1.9	2.5	2.4	2.4			
Avg. Stride Length [m]	5.7	7.5	9.5	7.3	7.6	7.5			





Report Created: Sat 3 December 2022 15:42 GMT+10

[] Ranking at each section and finish

-:--- No data available at this section

NA No data available

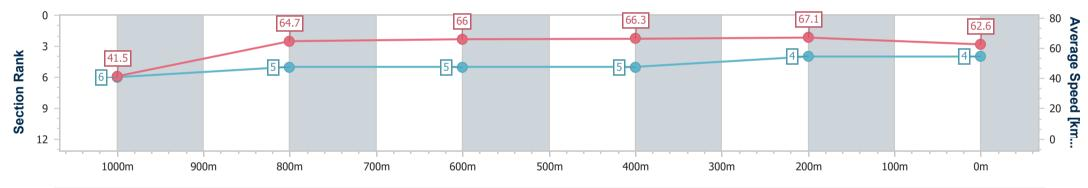
Horse/Jockey Name	Gee Bee Ess
Final Rank	4
Fastest Section Time (Section)	0:08.69 (Overall)
Top Speed [km/h] (Section)	67.7 (400m)
Race State	Finished

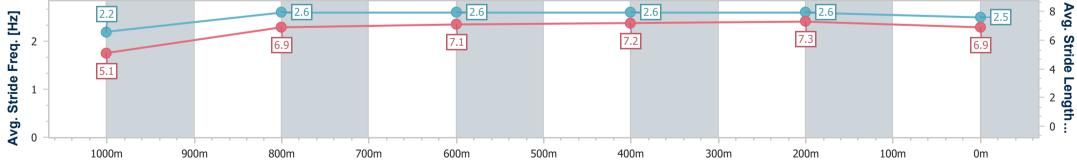
Race 6: ABC QUALITY PRODUCTS & SERVICES Fillies and Mares Class 3 Plate - 1100m 03 December 2022 - 15:29



Track Rating: Good 4, Weather: Overcast, Rail Position: +2m 950-350m C/way

Section	Overall	1000m	800m	600m	400m	200m				
Section Times	1:03.89 [4] (0:08.69)	0:55.20 [6] (0:11.12)	0:44.08 [5] (0:10.90)	0:33.18 [5] (0:10.91)	0:22.27 [5] (0:10.78)	0:11.49 [4] (0:11.49)				
Average Speed [km/h]	41.5	64.7	66.0	66.3	67.1	62.6				
Top Speed [km/h]	60.9	66.7	66.7	67.5	67.7	67.2				
Avg. Dist. to Rail [m]	5.6	0.6	0.5	0.8	5.0	8.6				
Avg. Stride Freq. [Hz]	2.2	2.6	2.6	2.6	2.6	2.5				
Avg. Stride Length [m]	5.1	6.9	7.1	7.2	7.3	6.9				





Report Created: Sat 3 December 2022 15:42 GMT+10

[] Ranking at each section and finish

-:--- No data available at this section

NA No data available



Page 5/9

Russian Queen
5
0:08.35 (Overall)
67.3 (1000m)
Finished

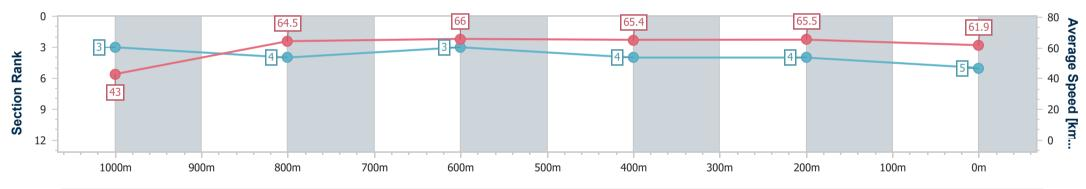
Race 6: ABC QUALITY PRODUCTS & SERVICES Fillies and Mares Class 3 Plate - 1100m 03 December 2022 - 15:29

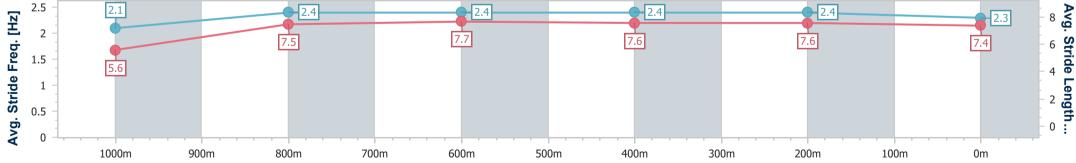


Track Rating: Good 4, Weather: Overcast, Rail Position: +2m 950-350m C/way

Section	Overall	1000m	800m	600m	400m	200m				
Section Times	1:04.03 [5] (0:08.35)	0:55.68 [3] (0:11.13)	0:44.55 [4] (0:10.94)	0:33.61 [3] (0:10.99)	0:22.62 [4] (0:11.00)	0:11.62 [4] (0:11.62)				
Average Speed [km/h]	43.0	64.5	66.0	65.4	65.5	61.9				
Top Speed [km/h]	61.2	67.3	67.2	66.7	66.4	65.8				
Avg. Dist. to Rail [m]	1.5	0.8	1.0	0.3	2.4	5.5				
Avg. Stride Freq. [Hz]	2.1	2.4	2.4	2.4	2.4	2.3				
Avg. Stride Length [m]	5.6	7.5	7.7	7.6	7.6	7.4				

RACING





Report Created: Sat 3 December 2022 15:42 GMT+10

[] Ranking at each section and finish

-:--- No data available at this section

NA No data available



Page 6/9

Horse/Jockey Name	In The Blink
Final Rank	6
Fastest Section Time (Section)	0:08.89 (Overall)
Top Speed [km/h] (Section)	68.2 (400m)
Race State	Finished

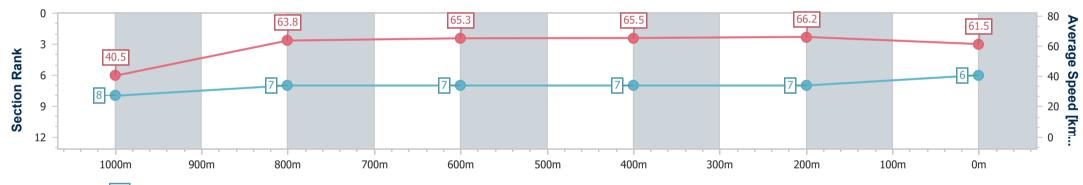
Aquis Park Gold Coast QLD Professional

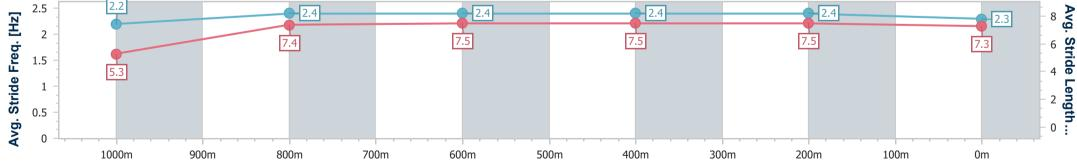
Race 6: ABC QUALITY PRODUCTS & SERVICES Fillies and Mares Class 3 Plate - 1100m 03 December 2022 - 15:29



Track Rating: Good 4, Weather: Overcast, Rail Position: +2m 950-350m C/way

Section	Overall	1000m	800m	600m	400m	200m				
Section Times	1:04.64 [6] (0:08.89)	0:55.75 [8] (0:11.20)	0:44.55 [7] (0:11.01)	0:33.54 [7] (0:10.93)	0:22.61 [7] (0:10.90)	0:11.71 [7] (0:11.71)				
Average Speed [km/h]	40.5	63.8	65.3	65.5	66.2	61.5				
Top Speed [km/h]	60.3	68.0	67.7	67.5	68.2	65.3				
Avg. Dist. to Rail [m]	3.8	1.5	0.3	0.7	3.7	5.3				
Avg. Stride Freq. [Hz]	2.2	2.4	2.4	2.4	2.4	2.3				
Avg. Stride Length [m]	5.3	7.4	7.5	7.5	7.5	7.3				





Report Created: Sat 3 December 2022 15:42 GMT+10

[] Ranking at each section and finish

No data available at this section (-1) =

No data available NA



Page 7/9



Horse/Jockey Name	Hedonie
Final Rank	7
Fastest Section Time (Section)	0:08.25 (Overall)
Top Speed [km/h] (Section)	67.8 (600m)
Race State	Finished

Race 6: ABC QUALITY PRODUCTS & SERVICES Fillies and Mares Class 3 Plate - 1100m 03 December 2022 - 15:29

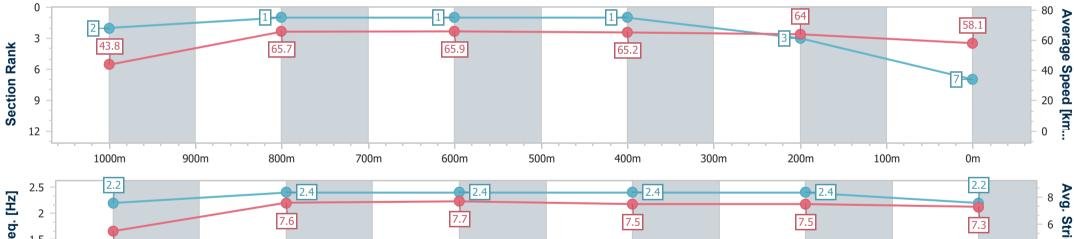


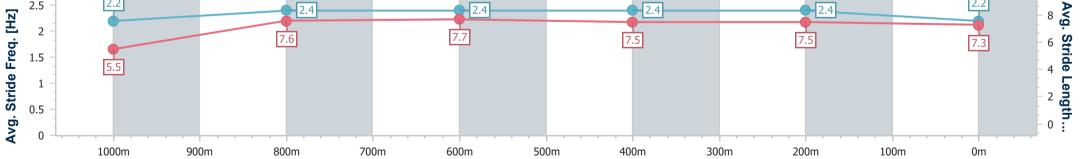
Page 8/9

data processed by

Track Rating: Good 4, Weather: Overcast, Rail Position: +2m 950-350m C/way

Section	Overall	1000m	800m	600m	400m	200m				
Section Times	1:04.68 [7] (0:08.25)	0:56.43 [2] (0:10.90)	0:45.53 [1] (0:10.91)	0:34.62 [1] (0:10.99)	0:23.63 [1] (0:11.24)	0:12.39 [3] (0:12.39)				
Average Speed [km/h]	43.8	65.7	65.9	65.2	64.0	58.1				
Top Speed [km/h]	64.4	67.1	67.5	67.8	66.8	61.9				
Avg. Dist. to Rail [m]	3.6	1.0	0.4	0.9	1.6	2.5				
Avg. Stride Freq. [Hz]	2.2	2.4	2.4	2.4	2.4	2.2				
Avg. Stride Length [m]	5.5	7.6	7.7	7.5	7.5	7.3				





Report Created: Sat 3 December 2022 15:42 GMT+10

[] Ranking at each section and finish

-:--- No data available at this section

NA No data available

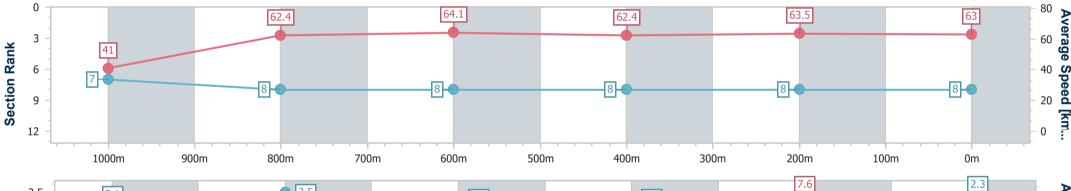
Mishani Esprit
8
0:08.76 (Overall)
66.7 (800m)
Finished

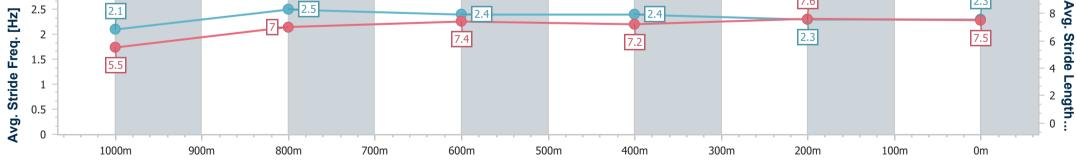
Race 6: ABC QUALITY PRODUCTS & SERVICES Fillies and Mares Class 3 Plate - 1100m 03 December 2022 - 15:29



Track Rating: Good 4, Weather: Overcast, Rail Position: +2m 950-350m C/way

Section	Overall	1000m	800m	600m	400m	200m				
Section Times	1:05.71 [8] (0:08.76)	0:56.95 [7] (0:11.43)	0:45.52 [8] (0:11.18)	0:34.34 [8] (0:11.56)	0:22.78 [8] (0:11.35)	0:11.43 [8] (0:11.43)				
Average Speed [km/h]	41.0	62.4	64.1	62.4	63.5	63.0				
Top Speed [km/h]	61.8	65.2	66.7	64.9	64.7	65.3				
Avg. Dist. to Rail [m]	1.8	2.0	0.9	0.4	2.4	5.8				
Avg. Stride Freq. [Hz]	2.1	2.5	2.4	2.4	2.3	2.3				
Avg. Stride Length [m]	5.5	7.0	7.4	7.2	7.6	7.5				





Report Created: Sat 3 December 2022 15:42 GMT+10

[] Ranking at each section and finish

-:--- No data available at this section

NA No data available



Page 9/9