

Toowoomba QLD Professional Race 7: CARPET ONE TOOWOOMBA QTIS Three-Year-Old BENCHMARK 62 Handicap - 1100m 03 December 2022 - 20:47



#### Track Rating: Good 3, Weather: Fine, Rail Position: \*3m Entire Course

Section Field		5				Overall 1:06.96 (0:08.88)	1000m 0:58.08 (0:11.64)	800m 0:46.44 (0:11.79)	600m 0:34.65 (0:11.94)	400m 0:22.71 (0:11.28)	200m 0:11.43 (0:11.43)	Last 600m 0:34.65	
Rank	TAE	B Horse/Jockey	Barrier	Top Speed [km/h]	Fastest Section								Distance Travelled [m]
1	2	END ASSEMBLY	4	65.9	0:08.95	1:06.96 [1]	0:58.01 [2]	0:46.36 [2]	0:34.53 [2]	0:22.71 [1]	0:11.43 [1]	0:34.53	
		Nick Keal		400m	Overall	(0:08.95)	(0:11.65)	(0:11.83)	(0:11.82)	(0:11.28)	(0:11.43)		
2	4	WOWIT'S WILLYWONKA	6	63.2	0:09.10	1:07.79 [2]	0:58.69 [3]	0:46.95 [3]	0:35.18 [3]	0:23.30 [4]	0:11.72 [3]	0:35.18	-4
		Montanna Savva		400m	Overall	(0:09.10)	(0:11.74)	(0:11.77)	(0:11.88)	(0:11.58)	(0:11.72)		
3	1	HUBBUB	2	62.8	0:08.88	1:07.86 [3]	0:58.98 [1]	0:47.34 [1]	0:35.55 [1]	0:23.54 [2]	0:11.87 [2]	0:35.55	-2
		Jake Molloy		1000m	Overall	(0:08.88)	(0:11.64)	(0:11.79)	(0:12.01)	(0:11.67)	(0:11.87)		
4	5	DEB'S ELLIE	7	63.9	0:09.26	1:09.30 [4]	1:00.04 [4]	0:48.41 [4]	0:36.63 [4]	0:24.88 [3]	0:12.76 [4]	0:36.63	+0
		Nathan Evans		1000m	Overall	(0:09.26)	(0:11.63)	(0:11.78)	(0:11.75)	(0:12.12)	(0:12.76)		

Scratched: Tequila Dancer (#3), Dreamer's Gift (#6), Ashmolean (#7), Hero's Trinket (#8)

Report Created: Sat 3 December 2022 21:08 GMT+ (Note: Timing is based on position data)

- [] Ranking at each section and finish
- -:--- No data available at this section

NA No data available

SCN Saddle cloth number DNF Did not finish

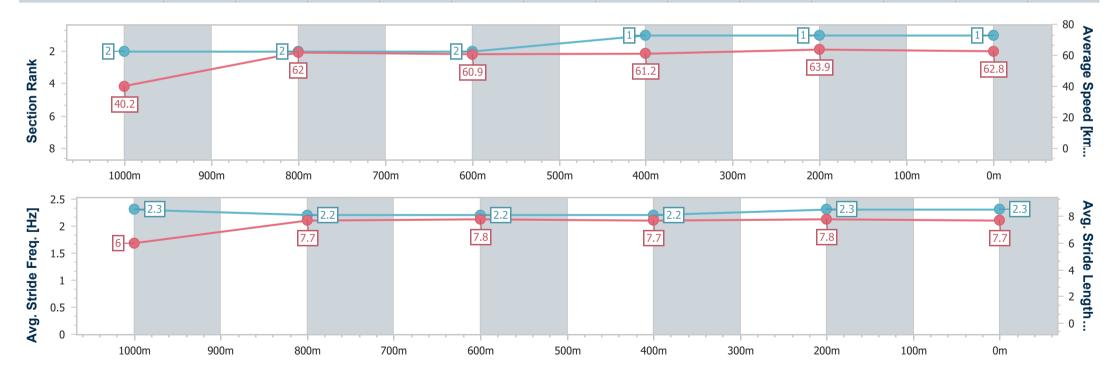
**DNT** Did not track



Page 1/5

Horse/Jockey Name	End Assembly			
Final Rank	1		Toowoomba QLD Professional	
Fastest Section Time (Section)	0:08.95 (Overall)	U	Race 7: CARPET ONE TOOWOOMBA QTIS Three-Year-Old BENCHMARK 62 Handicap - 1100m	CP
Top Speed [km/h] (Section)	65.9 (400m)		03 December 2022 - 20:47	
Race State	Finished		Track Rating: Good 3, Weather: Fine, Rail Position: *3m Entire	
			Course	

Section	Overall	1000m	800m	600m	400m	200m				
Section Times	1:06.96 [1] (0:08.95)	0:58.01 [2] (0:11.65)	0:46.36 [2] (0:11.83)	0:34.53 [2] (0:11.82)	0:22.71 [1] (0:11.28)	0:11.43 [1] (0:11.43)				
Average Speed [km/h]	40.2	62.0	60.9	61.2	63.9	62.8				
Top Speed [km/h]	61.3	63.0	62.2	62.5	65.9	64.2				
Avg. Dist. to Rail [m]	2.3	1.0	0.3	1.0	0.5	0.6				
Avg. Stride Freq. [Hz]	2.3	2.2	2.2	2.2	2.3	2.3				
Avg. Stride Length [m]	6.0	7.7	7.8	7.7	7.8	7.7				



Page 2/5

data processed by

# Report Created: Sat 3 December 2022 21:08 GMT+10

[] Ranking at each section and finish

-:--.- No data available at this section

Horse/Jockey Name	Wowit's Willywonka
Final Rank	2
Fastest Section Time (Section)	0:09.10 (Overall)
Top Speed [km/h] (Section)	63.2 (400m)
Race State	Finished



#### Toowoomba QLD Professional

Race 7: CARPET ONE TOOWOOMBA QTIS Three-Year-Old BENCHMARK 62 Handicap - 1100m 03 December 2022 - 20:47



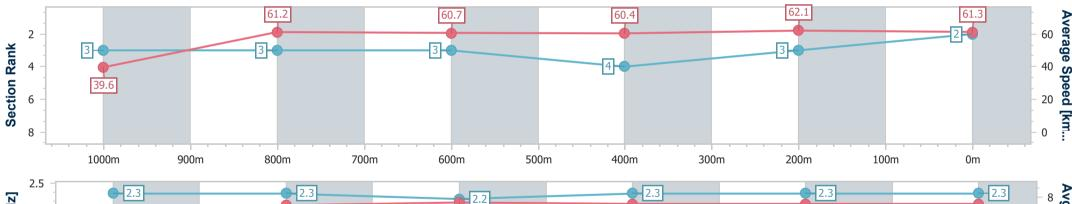
Page 3/5

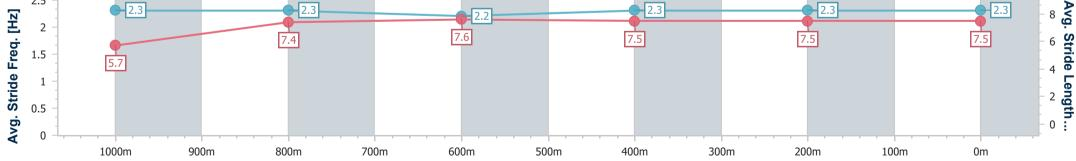
TRIPLESDATA

Track Rating: Good 3, Weather: Fine, Rail Position: \*3m Entire Course

data processed by

Section	Overall	1000m	800m	600m	400m	200m			
Section Times	1:07.79 [2] (0:09.10)	0:58.69 [3] (0:11.74)	0:46.95 [3] (0:11.77)	0:35.18 [3] (0:11.88)	0:23.30 [4] (0:11.58)	0:11.72 [3] (0:11.72)			
Average Speed [km/h]	39.6	61.2	60.7	60.4	62.1	61.3			
Top Speed [km/h]	58.9	62.8	61.9	61.9	63.2	62.1			
Avg. Dist. to Rail [m]	2.3	0.7	1.6	0.8	1.1	2.8			
Avg. Stride Freq. [Hz]	2.3	2.3	2.2	2.3	2.3	2.3			
Avg. Stride Length [m]	5.7	7.4	7.6	7.5	7.5	7.5			





# Report Created: Sat 3 December 2022 21:08 GMT+10

[] Ranking at each section and finish

-:--- No data available at this section

Horse/Jockey Name	Hubbub
Final Rank	3
Fastest Section Time (Section)	0:08.88 (Overall)
Top Speed [km/h] (Section)	62.8 (1000m)
Race State	Finished



# Toowoomba QLD Professional

Race 7: CARPET ONE TOOWOOMBA QTIS Three-Year-Old BENCHMARK 62 Handicap - 1100m 03 December 2022 - 20:47

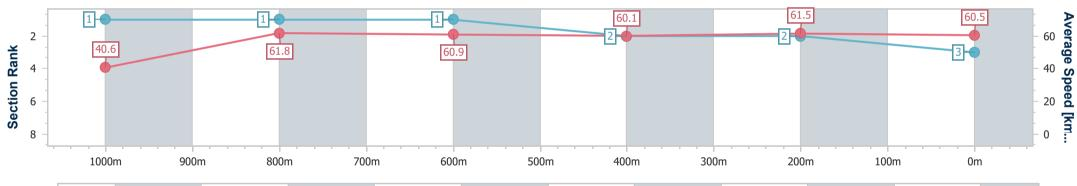


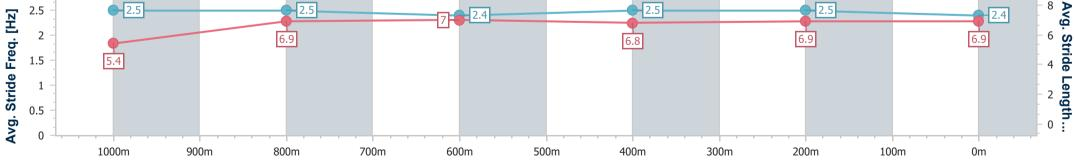
Page 4/5

Track Rating: Good 3, Weather: Fine, Rail Position: \*3m Entire Course

data processed by

Section	Overall	1000m	800m	600m	400m	200m				
Section Times	1:07.86 [3] (0:08.88)	0:58.98 [1] (0:11.64)	0:47.34 [1] (0:11.79)	0:35.55 [1] (0:12.01)	0:23.54 [2] (0:11.67)	0:11.87 [2] (0:11.87)				
Average Speed [km/h]	40.6	61.8	60.9	60.1	61.5	60.5				
Top Speed [km/h]	60.3	62.8	61.6	61.0	62.5	62.1				
Avg. Dist. to Rail [m]	0.7	0.3	0.5	0.6	0.7	1.2				
Avg. Stride Freq. [Hz]	2.5	2.5	2.4	2.5	2.5	2.4				
Avg. Stride Length [m]	5.4	6.9	7.0	6.8	6.9	6.9				





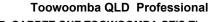
# Report Created: Sat 3 December 2022 21:08 GMT+10

[] Ranking at each section and finish

-:--- No data available at this section

Hors
Final
Faste
Тор \$
Race

Horse/Jockey Name	Deb's Ellie
Final Rank	4
Fastest Section Time (Section)	0:09.26 (Overall)
Гор Speed [km/h] (Section)	63.9 (1000m)
Race State	Finished



Race 7: CARPET ONE TOOWOOMBA QTIS Three-Year-Old BENCHMARK 62 Handicap - 1100m 03 December 2022 - 20:47



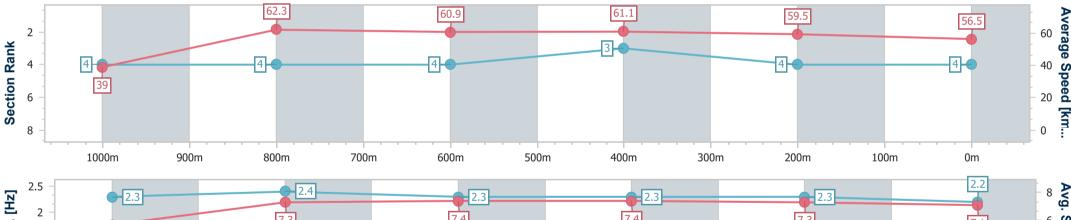
Page 5/5

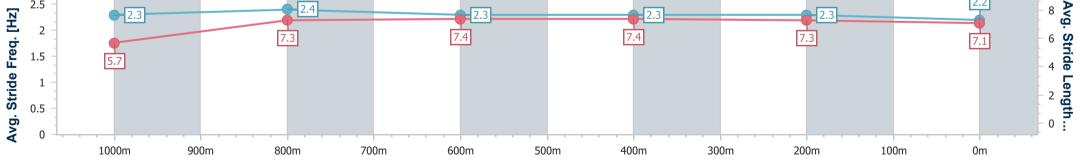
data processed by

Track Rating: Good 3, Weather: Fine, Rail Position: \*3m Entire Course

Section	Overall	1000m	800m	600m	400m	200m				
Section Times	1:09.30 [4] (0:09.26)	1:00.04 [4] (0:11.63)	0:48.41 [4] (0:11.78)	0:36.63 [4] (0:11.75)	0:24.88 [3] (0:12.12)	0:12.76 [4] (0:12.76)				
Average Speed [km/h]	39.0	62.3	60.9	61.1	59.5	56.5				
Top Speed [km/h]	61.1	63.9	61.8	62.2	61.7	57.8				
Avg. Dist. to Rail [m]	5.3	2.5	0.9	0.7	0.8	0.5				
Avg. Stride Freq. [Hz]	2.3	2.4	2.3	2.3	2.3	2.2				
Avg. Stride Length [m]	5.7	7.3	7.4	7.4	7.3	7.1				

RACING





# Report Created: Sat 3 December 2022 21:08 GMT+10

[] Ranking at each section and finish

-:--- No data available at this section