

Race 5: LINDSAY STREET MEDICAL GROUP Maiden Plate - 1000m





Track Rating: Good 3, Weather: Fine , Rail Position: +5m Entire Course

| Section Field | | 5 | | | | Overall 1:00.13 (0:13.88) | 800m 0:46.25 (0:10.89) | 600m 0:35.36 (0:11.69) | 400m 0:23.67 (0:11.84) | 200m 0:11.83 (0:11.83) | Last 600m 0:35.36 | |
|------------------|-----|---------------------|---------|---------------------|--------------------|---------------------------------|------------------------------|------------------------------|------------------------------|------------------------------|----------------------|---------------------------|
| Rank | TAB | B Horse/Jockey | Barrier | Top Speed [km/h] | Fastest Section | | | | | | | Distance Travelled [m] |
| 1 | 4 | BRINGONTHEBUBBLES | 12 | 67.3 | 0:11.29 | 1:00.13 [1] | 0:46.02 [4] | 0:34.73 [5] | 0:23.17 [4] | 0:11.74 [2] | 0:34.73 | |
| | | Georgina Cartwright | | Overall | 800m | (0:14.11) | (0:11.29) | (0:11.56) | (0:11.43) | (0:11.74) | | |
| 2 | 13 | CYCLONE GUS | 3 | 67.2 | 0:10.94 | 1:00.48 [2] | 0:46.60 [1] | 0:35.66 [1] | 0:23.90 [2] | 0:12.18 [1] | 0:35.66 | -5 |
| | | Montanna Savva | | 800m | 800m | (0:13.88) | (0:10.94) | (0:11.76) | (0:11.72) | (0:12.18) | | |
| 3 | 2 | SEENUSCOMING | 8 | 66.8 | 0:11.15 | 1:00.56 [3] | 0:46.09 [8] | 0:34.94 [7] | 0:23.40 [6] | 0:11.93 [4] | 0:34.94 | -1 |
| | | Isabella Rabjones | | 800m | 800m | (0:14.47) | (0:11.15) | (0:11.54) | (0:11.47) | (0:11.93) | | |
| 4 | 14 | MISS DE BOOM | 6 | 65.5 | 0:11.39 | 1:01.23 [4] | 0:46.93 [6] | 0:35.54 [8] | 0:23.86 [8] | 0:12.24 [6] | 0:35.54 | -5 |
| | | Nathan Fazackerley | | Overall | 800m | (0:14.30) | (0:11.39) | (0:11.68) | (0:11.62) | (0:12.24) | | |
| 5 | 10 | ROMANTIC THOUGHTS | 11 | 65.4 | 0:11.26 | 1:01.45 [5] | 0:46.88 [9] | 0:35.62 [9] | 0:23.93 [10] | 0:12.12 [9] | 0:35.62 | +1 |
| | | Wendy Peel | | 800m | 800m | (0:14.57) | (0:11.26) | (0:11.69) | (0:11.81) | (0:12.12) | | |
| 6 | 5 | DRAGON CLAWS | 2 | 67.4 | 0:10.86 | 1:01.68 [6] | 0:47.77 [2] | 0:36.91 [2] | 0:25.22 [1] | 0:13.21 [3] | 0:36.91 | -9 |
| | | Nicole Vuille | | Overall | 800m | (0:13.91) | (0:10.86) | (0:11.69) | (0:12.01) | (0:13.21) | | |
| 7 | 6 | KISS THE LASS | 10 | 66.4 | 0:11.08 | 1:01.72 [7] | 0:47.70 [3] | 0:36.62 [3] | 0:24.86 [3] | 0:12.81 [5] | 0:36.62 | -4 |
| | | Jake Molloy | | Overall | 800m | (0:14.02) | (0:11.08) | (0:11.76) | (0:12.05) | (0:12.81) | | |
| 8 | 7 | MATALE | 15 | 67.7 | 0:11.18 | 1:01.92 [8] | 0:47.54 [7] | 0:36.36 [6] | 0:24.63 [7] | 0:12.77 [8] | 0:36.36 | -2 |
| | | Stephanie Lacy | | Overall | 800m | (0:14.38) | (0:11.18) | (0:11.73) | (0:11.86) | (0:12.77) | | |
| 9 | 1 | GUS THE BUS | 9 | 66.4 | 0:11.26 | 1:01.95 [9] | 0:47.81 [5] | 0:36.55 [4] | 0:24.90 [5] | 0:12.86 [7] | 0:36.55 | -5 |
| | | Corey Bayliss | | 800m | 800m | (0:14.14) | (0:11.26) | (0:11.65) | (0:12.04) | (0:12.86) | | |
| 10 | 8 | PINK HOUSES | 7 | 64.8 | 0:11.35 | 1:02.03 [10] | 0:47.33 [10] | 0:35.98 [10] | 0:24.40 [9] | 0:12.54 [10] | 0:35.98 | -6 |
| | | Noriyuki Nishio | | 600m | 800m | (0:14.70) | (0:11.35) | (0:11.58) | (0:11.86) | (0:12.54) | | |

Scratched: Cheers Mate (#11), Powerocc (#12), Nicover (#15), Sizzlelover (#17), Where's Tekay Now (#3), Everlasting Stars (#9), Loud Attraction (#16)

Report Created: Sat 10 December 2022 20:31 GMT (Note: Timing is based on position data)

[] Ranking at each section and finish .:-..- No data available at this section

NA No data available

SCN Saddle cloth number
DNF Did not finish
DNT Did not track





| Horse/Jockey Name | Bringonthebubbles |
|--------------------------------|-------------------|
| Final Rank | 1 |
| Fastest Section Time (Section) | 0:11.29 (800m) |
| Top Speed [km/h] (Section) | 67.3 (Overall) |
| Race State | Finished |



Race 5: LINDSAY STREET MEDICAL GROUP Maiden Plate - 1000m



10 December 2022 - 19:53

Track Rating: Good 3, Weather: Fine , Rail Position: +5m Entire Course

| Section | Overall | 800m | 600m | 400m | 200m | | | | | | | |
|---|--------------------------|--------------------------|--------------------------|--------------------------|--------------------------|-----------|----|-----|------|------|------------|---|
| Section Times | 1:00.13 [1] (0:14.11) | 0:46.02 [4] (0:11.29) | 0:34.73 [5] (0:11.56) | 0:23.17 [4] (0:11.43) | 0:11.74 [2] (0:11.74) | | | | | | | |
| Average Speed [km/h] | 51.8 | 64.6 | 63.3 | 63.5 | 61.2 | | | | | | | |
| Top Speed [km/h] | 67.3 | 67.2 | 65.3 | 64.7 | 63.1 | | | | | | | |
| Avg. Dist. to Rail [m] | 5.4 | 3.4 | 3.1 | 2.6 | 1.5 | | | | | | | |
| Avg. Stride Freq. [Hz] | 2.3 | 2.4 | 2.4 | 2.4 | 2.4 | | | | | | | |
| Avg. Stride Length [m] | 6.2 | 7.5 | 7.4 | 7.4 | 7.1 | | | | | | | |
| Section Rank 10 10 15 15 1.8 15 1.8 15 15 1.8 15 15 15 15 15 15 15 15 15 15 15 15 15 | 70 | 00m | 600m | 50 | 100m | 63.3 4 | 30 | 00m | 200m | 100m | 61.2 Om | - 40 open 20 20 21 21 21 21 21 21 |
| 2.5 - 2.3 - |] | | 7.5 | | | 7.4 | | | 7.4 | | 7.1 | 8 6 4 Length. |

400m

300m

200m

Report Created: Sat 10 December 2022 20:31 GMT+10

700m

600m

500m

[] Ranking at each section and finish

-:--- No data available at this section

800m

NA No data available



0m

Page 2/11



| Horse/Jockey Name | Cyclone Gus |
|--------------------------------|----------------|
| Final Rank | 2 |
| Fastest Section Time (Section) | 0:10.94 (800m) |
| Top Speed [km/h] (Section) | 67.2 (800m) |
| Race State | Finished |



Race 5: LINDSAY STREET MEDICAL GROUP Maiden Plate - 1000m



10 December 2022 - 19:53

Track Rating: Good 3, Weather: Fine , Rail Position: +5m Entire Course

| Section Section Times | Overall 1:00.48 [2] (0:13.88) | 800m 0:46.60 [1] (0:10.94) | 600m 0:35.66 [1] (0:11.76) | 400m 0:23.90 [2] (0:11.72) | 200m 0:12.18 [1] (0:12.18) | | | | | | |
|---|-------------------------------------|----------------------------------|----------------------------------|----------------------------------|----------------------------------|------|------|------|------|------|-------------------|
| Average Speed [km/h] | 51.9 | 66.1 | 62.1 | 62.1 | 58.9 | | | | | | |
| Top Speed [km/h] | 65.8 | 67.2 | 64.2 | 63.3 | 61.8 | | | | | | |
| Avg. Dist. to Rail [m] | 0.5 | 1.8 | 2.7 | 2.8 | 2.3 | | | | | | |
| Avg. Stride Freq. [Hz] | 2.4 | 2.5 | 2.4 | 2.4 | 2.4 | | | | | | |
| Avg. Stride Length [m] | 6.0 | 7.2 | 7.2 | 7.2 | 6.9 | | | | | | |
| 8 Section Rank 10 10 10 15 1.9 15 1.9 | | | 66.1 | | | 62.1 | | 62.1 | | 58.9 | Average Speed [km |
| 800m | 70 | 00m | 600m | 50 | 00m | 400m | 300m | 200m | 100m | 0m | |
| 2.5 - 2.4 - 2.4 - 2.5 - 2.4 - 2.5 - 2.4 - 2.5 - 2.4 - 2.5 - 2.4 - 2.5 - 2.4 - 2.5 - | | | 7.2 | | | 7.2 | | 7.2 | | 6.9 | 8 6 4 2 0 |

400m

300m

200m

Report Created: Sat 10 December 2022 20:31 GMT+10

700m

600m

500m

[] Ranking at each section and finish

-:--- No data available at this section

800m

NA No data available



0m

Page 3/11



| Horse/Jockey Name | Seenuscoming |
|--------------------------------|----------------|
| Final Rank | 3 |
| Fastest Section Time (Section) | 0:11.15 (800m) |
| Top Speed [km/h] (Section) | 66.8 (800m) |
| Race State | Finished |



Race 5: LINDSAY STREET MEDICAL GROUP Maiden Plate - 1000m



10 December 2022 - 19:53

Track Rating: Good 3, Weather: Fine , Rail Position: +5m Entire Course

| Section Section Times | Overall 1:00.56 [3] | 800m 0:46.09 [8] | 600m 0:34.94 [7] | 400m 0:23.40 [6] | 200m 0:11.93 [4] | | | | | | | |
|---|------------------------|---------------------|---------------------|---------------------|---------------------|------|------|---|------|------|------|----------------------|
| Occion Times | (0:14.47) | (0:11.15) | (0:11.54) | (0:11.47) | (0:11.93) | | | | | | | |
| Average Speed [km/h] | 50.0 | 65.0 | 63.8 | 63.8 | 60.1 | | | | | | | |
| Top Speed [km/h] | 65.1 | 66.8 | 65.8 | 64.9 | 63.2 | | | | | | | |
| Avg. Dist. to Rail [m] | 2.0 | 2.8 | 4.4 | 3.8 | 4.0 | | | | | | | |
| Avg. Stride Freq. [Hz] | 2.3 | 2.6 | 2.5 | 2.6 | 2.5 | | | | | | | |
| Avg. Stride Length [m] | 6.0 | 6.9 | 6.9 | 6.8 | 6.7 | | | | | | | |
| Section Rank 10 10 15 15 15 15 15 15 15 15 15 15 15 15 15 | | | 7 | | | 6 | | | 63.8 | | 60.1 | 80 Average Speed [km |
| 800m | 70 | 00m | 600m | 50 | 00m | 400m | 300r | n | 200m | 100m | 0m | |
| Avg. Stride Freq. [Hz] | | | 6.9 | | | 6.9 | | | 6.8 | | 6.7 | Avg. Stride Length |

400m

300m

200m

Report Created: Sat 10 December 2022 20:31 GMT+10

700m

600m

500m

[] Ranking at each section and finish

-:--- No data available at this section

800m

NA No data available



0m

Page 4/11



| Horse/Jockey Name | Miss De Boom |
|--------------------------------|----------------|
| Final Rank | 4 |
| Fastest Section Time (Section) | 0:11.39 (800m) |
| Top Speed [km/h] (Section) | 65.5 (Overall) |
| Race State | Finished |



Race 5: LINDSAY STREET MEDICAL GROUP Maiden Plate - 1000m



10 December 2022 - 19:53

Track Rating: Good 3, Weather: Fine , Rail Position: +5m Entire Course

| Section | Overall | 800m | 600m | 400m | 200m | | | | | | | | |
|---|--------------------------|--------------------------|--------------------------|--------------------------|--------------------------|------|-----|---|------|------|---|------|-------------------|
| Section Times | 1:01.23 [4] (0:14.30) | 0:46.93 [6] (0:11.39) | 0:35.54 [8] (0:11.68) | 0:23.86 [8] (0:11.62) | 0:12.24 [6] (0:12.24) | | | | | | | | |
| Average Speed [km/h] | 50.2 | 63.5 | 62.7 | 62.5 | 58.6 | | | | | | | | |
| Top Speed [km/h] | 65.5 | 64.4 | 63.9 | 63.9 | 62.1 | | | | | | | | |
| Avg. Dist. to Rail [m] | 1.2 | 2.1 | 3.1 | 2.7 | 2.3 | | | | | | | | |
| Avg. Stride Freq. [Hz] | 2.3 | 2.3 | 2.3 | 2.3 | 2.2 | | | | | | | | |
| Avg. Stride Length [m] | 6.2 | 7.5 | 7.6 | 7.6 | 7.5 | | | | | | | | |
| 0 - Section Rank | | | 8 | | | 8 | | | 6 | | | 58.6 | Average Speed [km |
| 800m | 70 | 00m | 600m | 50 | 00m | 400m | 300 | m | 200m | 100r | n | 0m | |
| 2.5 2.3 | | | 7.5 | | | 7.6 | | | 7.6 | | | 7.5 | 8 6 4 Length |

400m

300m

200m

Report Created: Sat 10 December 2022 20:31 GMT+10

700m

600m

500m

[] Ranking at each section and finish

-:--- No data available at this section

800m

NA No data available



0m



| Horse/Jockey Name | Romantic Thoughts |
|--------------------------------|-------------------|
| Final Rank | 5 |
| Fastest Section Time (Section) | 0:11.26 (800m) |
| Top Speed [km/h] (Section) | 65.4 (800m) |
| Race State | Finished |



300m

200m

Toowoomba QLD Professional

Race 5: LINDSAY STREET MEDICAL GROUP Maiden Plate - 1000m



10 December 2022 - 19:53

Track Rating: Good 3, Weather: Fine , Rail Position: +5m Entire Course

| Section Section Times | Overall 1:01.45 [5] | 800m 0:46.88 [9] | 600m 0:35.62 [9] | 400m 0:23.93 [10] | 200m 0:12.12 [9] | | | | | | |
|---|------------------------|---------------------|---------------------|----------------------|---------------------|------|------|------|------|------|-------------------|
| | (0:14.57) | (0:11.26) | (0:11.69) | (0:11.81) | (0:12.12) | | | | | | |
| Average Speed [km/h] | 49.6 | 64.6 | 63.2 | 62.0 | 59.3 | | | | | | |
| Top Speed [km/h] | 64.3 | 65.4 | 64.5 | 62.5 | 61.1 | | | | | | |
| Avg. Dist. to Rail [m] | 2.6 | 3.2 | 4.8 | 5.5 | 6.2 | | | | | | |
| Avg. Stride Freq. [Hz] | 2.3 | 2.4 | 2.5 | 2.5 | 2.4 | | | | | | |
| Avg. Stride Length [m] | 5.9 | 7.3 | 7.1 | 7.0 | 6.8 | | | | | | |
| 0 49.6 5 10 10 15 15 15 15 15 15 15 15 15 15 15 15 15 | | | 9 | | | 10 | | 9 | | 59.3 | Average Speed [km |
| 800m | 70 | 00m | 600m | 50 | 00m | 400m | 300m | 200m | 100m | 0m | |
| 2.5 2.3 2.3 2.3 2.3 2.3 2.3 2.3 2.3 2.3 2.3 | | | 7.3 | | | 7.1 | | 7 | | 6.8 | 8 6 4 2 0 |

400m

500m

600m

Report Created: Sat 10 December 2022 20:31 GMT+10

700m

[] Ranking at each section and finish

-:--- No data available at this section

800m

NA No data available



0m



Horse/Jockey Name Dragon Claws Final Rank 6 Fastest Section Time (Section) 0:10.86 (800m) Top Speed [km/h] (Section) 67.4 (Overall) Race State Finished



Toowoomba QLD Professional

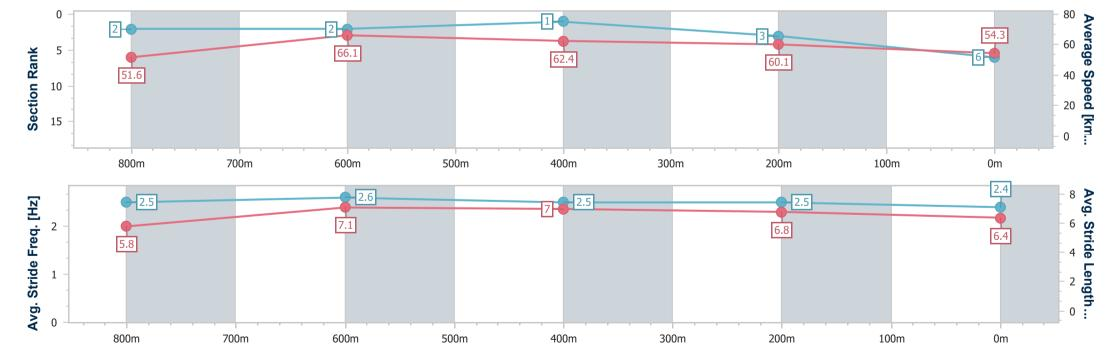
Race 5: LINDSAY STREET MEDICAL GROUP Maiden Plate - 1000m



10 December 2022 - 19:53

Track Rating: Good 3, Weather: Fine , Rail Position: +5m Entire Course

| Section | Overall | 800m | 600m | 400m | 200m |
|------------------------|--------------------------|--------------------------|--------------------------|--------------------------|--------------------------|
| Section Times | 1:01.68 [6] (0:13.91) | 0:47.77 [2] (0:10.86) | 0:36.91 [2] (0:11.69) | 0:25.22 [1] (0:12.01) | 0:13.21 [3] (0:13.21) |
| Average Speed [km/h] | 51.6 | 66.1 | 62.4 | 60.1 | 54.3 |
| Top Speed [km/h] | 67.4 | 67.3 | 65.1 | 61.7 | 56.8 |
| Avg. Dist. to Rail [m] | 1.2 | 0.8 | 2.1 | 0.8 | 1.4 |
| Avg. Stride Freq. [Hz] | 2.5 | 2.6 | 2.5 | 2.5 | 2.4 |
| Avg. Stride Length [m] | 5.8 | 7.1 | 7.0 | 6.8 | 6.4 |



Report Created: Sat 10 December 2022 20:31 GMT+10

[] Ranking at each section and finish

-:--- No data available at this section

NA No data available



Page 7/11



| Horse/Jockey Name | Kiss The Lass |
|--------------------------------|----------------|
| Final Rank | 7 |
| Fastest Section Time (Section) | 0:11.08 (800m) |
| Top Speed [km/h] (Section) | 66.4 (Overall) |
| Race State | Finished |



Race 5: LINDSAY STREET MEDICAL GROUP Maiden Plate - 1000m



10 December 2022 - 19:53

Track Rating: Good 3, Weather: Fine , Rail Position: +5m Entire Course

| Section Section Times | Overall 1:01.72 [7] (0:14.02) | 800m 0:47.70 [3] (0:11.08) | 600m 0:36.62 [3] (0:11.76) | 400m 0:24.86 [3] (0:12.05) | 200m 0:12.81 [5] (0:12.81) | | | | | | |
|---|-------------------------------------|----------------------------------|----------------------------------|----------------------------------|----------------------------------|------|------|-------|------|-----|--------------------------------------|
| verage Speed [km/h] | 51.6 | 65.3 | 62.1 | 60.2 | 56.0 | | | | | | |
| Top Speed [km/h] | 66.4 | 66.3 | 64.5 | 62.1 | 59.5 | | | | | | |
| vg. Dist. to Rail [m] | 2.4 | 2.1 | 2.7 | 2.1 | 1.7 | | | | | | |
| vg. Stride Freq. [Hz] | 2.5 | 2.5 | 2.4 | 2.4 | 2.3 | | | | | | |
| /g. Stride Length [m] | 5.9 | 7.1 | 7.1 | 7.0 | 6.8 | | | | | | |
| 5 - 51.6 | | | 3 | | | 62.1 | | 5 | | 7 | - (|
| 800m | 70 | 00m | 600m | 50 | 00m | 400m | 300m | 200m | 100m | 0m | |
| 2.5 - 2 | | | 7.1 | | | 7.1 | | 7 2.4 | | 2.3 | - - - - - - - - |

400m

300m

200m

Report Created: Sat 10 December 2022 20:31 GMT+10

700m

600m

500m

[] Ranking at each section and finish

-:--- No data available at this section

800m

NA No data available



0m

Page 8/11



| Horse/Jockey Name | Matale |
|--------------------------------|----------------|
| Final Rank | 8 |
| Fastest Section Time (Section) | 0:11.18 (800m) |
| Top Speed [km/h] (Section) | 67.7 (Overall) |
| Race State | Finished |



Race 5: LINDSAY STREET MEDICAL GROUP Maiden Plate - 1000m



10 December 2022 - 19:53

Track Rating: Good 3, Weather: Fine , Rail Position: +5m Entire Course

| Section | ection on Times Speed [km/h] eed [km/h] | Overall 1:01.92 [8] (0:14.38) 50.2 67.7 | 800m 0:47.54 [7] (0:11.18) 64.6 66.6 | 600m 0:36.36 [6] (0:11.73) 63.0 64.3 | 400m 0:24.63 [7] (0:11.86) 61.4 63.2 | 200m 0:12.77 [8] (0:12.77) 56.3 59.6 | | | | | | |
|---|---|---|--|--|--|--|--------------|------|----------------|------|------------|----------------------|
| Avg. Dist | t. to Rail [m] | 2.6 | 2.0 | 4.4 | 3.9 | 3.7 | | | | | | |
| | de Freq. [Hz] le Length [m] | 2.4 5.9 | 2.5 7.2 | 2.4 7.2 | 2.4 7.2 | 2.3 6.8 | | | | | | |
| Section Rank 10 - 11 - 12 - 13 - 14 - 15 - 15 - 15 - 15 - 15 - 15 - 15 | 7 | | | 64.6 | | | 7 | | 61.4 | | 56.3 | 80 Average Speed [km |
| Avg. Stride Freq. [Hz] 2.5 1.5 0.5 0.5 | 800m | | 00m | 600m | | 00m | 400m 2.4 7.2 | 300m | 200m 2.4 7.2 | 100m | 0m 2.3 6.8 | 8 6 4 2 0 0 |

400m

300m

200m

Report Created: Sat 10 December 2022 20:31 GMT+10

700m

600m

500m

[] Ranking at each section and finish

-:--- No data available at this section

800m

NA No data available



0m

Page 9/11



| Horse/Jockey Name | Gus The Bus |
|--------------------------------|----------------|
| Final Rank | 9 |
| Fastest Section Time (Section) | 0:11.26 (800m) |
| Top Speed [km/h] (Section) | 66.4 (800m) |
| Race State | Finished |



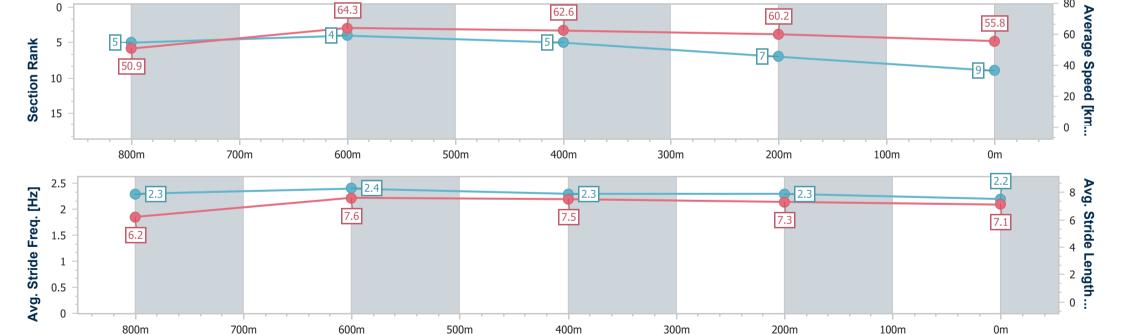
Race 5: LINDSAY STREET MEDICAL GROUP Maiden Plate - 1000m



10 December 2022 - 19:53

Track Rating: Good 3, Weather: Fine , Rail Position: +5m Entire Course

| Section | Overall | 800m | 600m | 400m | 200m |
|------------------------|--------------------------|--------------------------|--------------------------|--------------------------|--------------------------|
| Section Times | 1:01.95 [9] (0:14.14) | 0:47.81 [5] (0:11.26) | 0:36.55 [4] (0:11.65) | 0:24.90 [5] (0:12.04) | 0:12.86 [7] (0:12.86) |
| Average Speed [km/h] | 50.9 | 64.3 | 62.6 | 60.2 | 55.8 |
| Top Speed [km/h] | 65.2 | 66.4 | 64.4 | 62.8 | 60.8 |
| Avg. Dist. to Rail [m] | 1.3 | 2.2 | 2.4 | 1.8 | 1.2 |
| Avg. Stride Freq. [Hz] | 2.3 | 2.4 | 2.3 | 2.3 | 2.2 |
| Avg. Stride Length [m] | 6.2 | 7.6 | 7.5 | 7.3 | 7.1 |



Report Created: Sat 10 December 2022 20:31 GMT+10

[] Ranking at each section and finish

-:--- No data available at this section

NA No data available



Page 10/11



| Horse/Jockey Name | Pink Houses |
|--------------------------------|----------------|
| Final Rank | 10 |
| Fastest Section Time (Section) | 0:11.35 (800m) |
| Top Speed [km/h] (Section) | 64.8 (600m) |
| Race State | Finished |



300m

200m

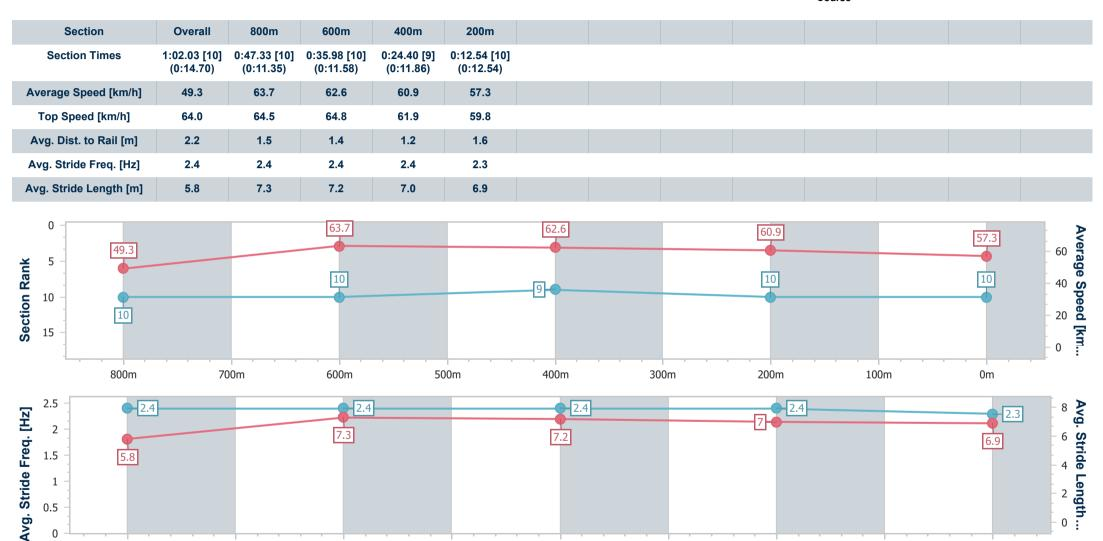
Toowoomba QLD Professional

Race 5: LINDSAY STREET MEDICAL GROUP Maiden Plate - 1000m



10 December 2022 - 19:53

Track Rating: Good 3, Weather: Fine , Rail Position: +5m Entire Course



400m

500m

Report Created: Sat 10 December 2022 20:31 GMT+10

700m

600m

[] Ranking at each section and finish

-:--- No data available at this section

800m

NA No data available



0m