

Aquis Park Gold Coast QLD Professional

Race 2: APM CONSTRUCTION SOLUTIONS Maiden Plate - 1100m



17 December 2022 - 12:54

Track Rating: Soft 5, Weather: Fine, Rail Position: +3.5m 1800m-350m; +3.5m Cutaway 350m; True Straight

Section Field		5				Overall 1:04.43 (0:08.52)	1000m 0:55.91 (0:10.93)	800m 0:44.98 (0:11.01)	600m 0:33.97 (0:10.86)	400m 0:23.11 (0:11.30)	200m 0:11.81 (0:11.81)		Last 600m 0:33.97	
Rank	TAB	3 Horse/Jockey	Barrier	Top Speed [km/h]	Fastest Section							Margin		Distance Travelled [m]
1	1	BULLET FORCE	2	68.0	0:08.56	1:04.43 [1]	0:55.87 [2]	0:44.98 [1]	0:33.97 [1]	0:23.11 [1]	0:11.81 [1]	1:04.43	0:33.97	
		Danny Peisley		1000m	Overall	(0:08.56)	(0:10.89)	(0:11.01)	(0:10.86)	(0:11.30)	(0:11.81)			
2	8	EVERLASTING STARS	6	67.6	0:08.68	1:04.60 [2]	0:55.92 [3]	0:44.74 [3]	0:33.76 [3]	0:22.70 [3]	0:11.66 [3]	1L	0:33.76	+4
		Tiffani Brooker		400m	Overall	(0:08.68)	(0:11.18)	(0:10.98)	(0:11.06)	(0:11.04)	(0:11.66)			
3	2	SPILL THE SECRET	3	66.3	0:08.91	1:04.86 [3]	0:55.95 [6]	0:44.66 [6]	0:33.64 [6]	0:22.57 [6]	0:11.51 [4]	2.5L	0:33.64	+4
		Jag Guthmann-Chester		400m	Overall	(0:08.91)	(0:11.29)	(0:11.02)	(0:11.07)	(0:11.06)	(0:11.51)			
4	7	BRIGHT TIARA	7	67.7	0:08.52	1:04.96 [4]	0:56.44 [1]	0:45.35 [2]	0:34.31 [2]	0:23.32 [2]	0:12.12 [2]	3L	0:34.31	+10
		Robbie Fradd		600m	Overall	(0:08.52)	(0:11.09)	(0:11.04)	(0:10.99)	(0:11.20)	(0:12.12)			
5	5	MISSION TO WIN	9	67.7	0:09.21	1:05.22 [5]	0:56.01 [7]	0:44.88 [7]	0:33.82 [8]	0:22.92 [7]	0:11.84 [5]	4.5L	0:33.82	+10
		Lani Allen		600m	Overall	(0:09.21)	(0:11.13)	(0:11.06)	(0:10.90)	(0:11.08)	(0:11.84)			
6	9	AUNTY HAZEL	1	66.8	0:08.86	1:05.95 [6]	0:57.09 [5]	0:45.83 [5]	0:34.79 [5]	0:23.70 [5]	0:12.35 [6]	8.8L	0:34.79	+0
		Micheal Hellyer		1000m	Overall	(0:08.86)	(0:11.26)	(0:11.04)	(0:11.09)	(0:11.35)	(0:12.35)			
7	6	FEE	4	67.0	0:08.78	1:06.50 [7]	0:57.72 [4]	0:46.50 [4]	0:35.52 [4]	0:24.26 [4]	0:12.54 [7]	11.8L	0:35.52	+11
		Andrew Spinks		1000m	Overall	(0:08.78)	(0:11.22)	(0:10.98)	(0:11.26)	(0:11.72)	(0:12.54)			
8	4	MAGURO	5	67.7	0:09.33	1:06.59 [8]	0:57.26 [8]	0:46.23 [8]	0:35.25 [7]	0:24.08 [8]	0:12.49 [8]	12.3L	0:35.25	+4
		Georgina Cartwright		1000m	Overall	(0:09.33)	(0:11.03)	(0:10.98)	(0:11.17)	(0:11.59)	(0:12.49)			

Scratched: Desert Mist (#3)

NA

Report Created: Sat 17 December 2022 13:19 GMT (Note: Timing is based on position data)

[] Ranking at each section and finish .:-..- No data available at this section

No data available at this section.

No data available

SCN Saddle cloth number
DNF Did not finish
DNT Did not track





Horse/Jockey Name Final Rank Fastest Section Time (Section) Top Speed [km/h] (Section) Race State Bullet Force 0:08.56 (Overall) 68.0 (1000m) Finished



Aquis Park Gold Coast QLD Professional

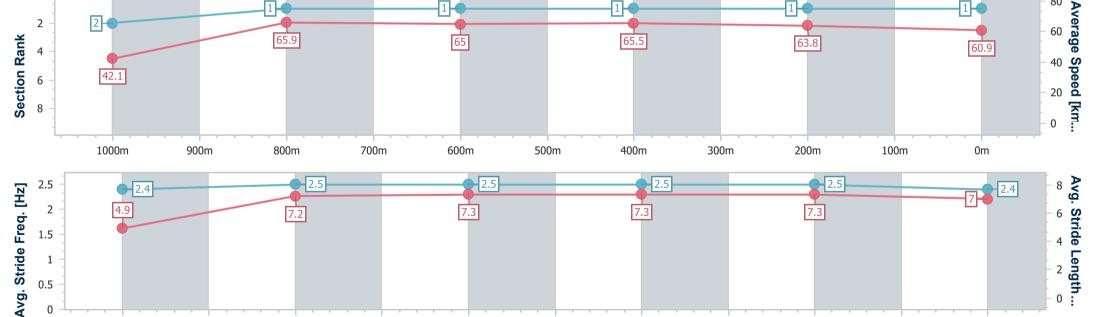
Race 2: APM CONSTRUCTION SOLUTIONS Maiden Plate - 1100m



17 December 2022 - 12:54

Track Rating: Soft 5, Weather: Fine, Rail Position: +3.5m 1800m-350m; +3.5m Cutaway 350m; True Straight

Section	Overall	1000m	800m	600m	400m	200m				
Section Times	1:04.43 [1] (0:08.56)	0:55.87 [2] (0:10.89)	0:44.98 [1] (0:11.01)	0:33.97 [1] (0:10.86)	0:23.11 [1] (0:11.30)	0:11.81 [1] (0:11.81)				
Average Speed [km/h]	42.1	65.9	65.0	65.5	63.8	60.9				
Top Speed [km/h]	63.3	68.0	66.0	66.4	64.8	63.8				
Avg. Dist. to Rail [m]	5.1	0.7	1.8	2.0	4.6	10.3				
Avg. Stride Freq. [Hz]	2.4	2.5	2.5	2.5	2.5	2.4				
Avg. Stride Length [m]	4.9	7.2	7.3	7.3	7.3	7.0				



500m

400m

300m

200m

Report Created: Sat 17 December 2022 13:19 GMT+10

900m

800m

700m

600m

[] Ranking at each section and finish

-:--- No data available at this section

1000m

NA No data available



0m

100m



Horse/Jockey Name Everlasting Stars Final Rank 2 Fastest Section Time (Section) 0:08.68 (Overall) Top Speed [km/h] (Section) 67.6 (400m) Race State Finished



Aquis Park Gold Coast QLD Professional

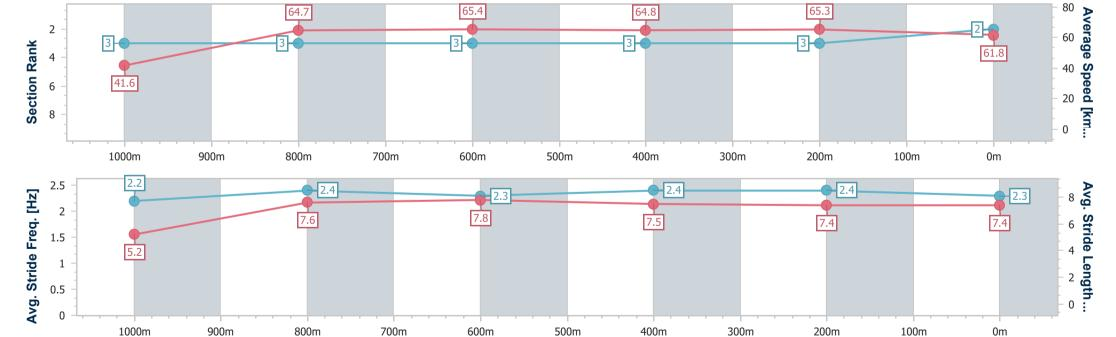
Race 2: APM CONSTRUCTION SOLUTIONS Maiden Plate - 1100m



17 December 2022 - 12:54

Track Rating: Soft 5, Weather: Fine, Rail Position: +3.5m 1800m-350m; +3.5m Cutaway 350m; True Straight

Section	Overall	1000m	800m	600m	400m	200m
Section Times	1:04.60 [2] (0:08.68)	0:55.92 [3] (0:11.18)	0:44.74 [3] (0:10.98)	0:33.76 [3] (0:11.06)	0:22.70 [3] (0:11.04)	0:11.66 [3] (0:11.66)
Average Speed [km/h]	41.6	64.7	65.4	64.8	65.3	61.8
Top Speed [km/h]	64.4	66.0	66.7	67.4	67.6	64.2
Avg. Dist. to Rail [m]	7.2	0.7	0.2	1.0	4.7	9.6
Avg. Stride Freq. [Hz]	2.2	2.4	2.3	2.4	2.4	2.3
Avg. Stride Length [m]	5.2	7.6	7.8	7.5	7.4	7.4



Report Created: Sat 17 December 2022 13:19 GMT+10

[] Ranking at each section and finish

-:--- No data available at this section

NA No data available





Horse/Jockey Name	Spill The Secret
Final Rank	3
Fastest Section Time (Section)	0:08.91 (Overall)
Top Speed [km/h] (Section)	66.3 (400m)
Race State	Finished



Aquis Park Gold Coast QLD Professional

Race 2: APM CONSTRUCTION SOLUTIONS Maiden Plate - 1100m



17 December 2022 - 12:54

Track Rating: Soft 5, Weather: Fine, Rail Position: +3.5m 1800m-350m; +3.5m Cutaway 350m; True Straight

								,	,	3		
Section	Overall	1000m	800m	600m	400m	200m						
Section Times	1:04.86 [3] (0:08.91)	0:55.95 [6] (0:11.29)	0:44.66 [6] (0:11.02)	0:33.64 [6] (0:11.07)	0:22.57 [6] (0:11.06)	0:11.51 [4] (0:11.51)		·				
verage Speed [km/h]	40.5	63.8	65.1	65.0	65.3	62.5						
Top Speed [km/h]	61.3	65.5	65.9	65.8	66.3	65.1						
Avg. Dist. to Rail [m]	4.6	0.4	0.5	0.6	5.4	7.8						
vg. Stride Freq. [Hz]	2.1	2.3	2.3	2.3	2.4	2.3						
vg. Stride Length [m]	5.3	7.9	8.0	7.8	7.7	7.5						
4 - 40.5 6 - 6 - 8 - 1000m		6			6		6		4		3	- 60 - 40 - 20 - 0
	900m	800	m 7	700m	600m	500m	400m	300m	200m	100m	0m	

500m

400m

300m

200m

Report Created: Sat 17 December 2022 13:19 GMT+10

900m

800m

700m

600m

[] Ranking at each section and finish

-:--- No data available at this section

1000m

NA No data available



0m

100m



Horse/Jockey Name Final Rank Fastest Section Time (Section) Top Speed [km/h] (Section) Race State Bright Tiara 4 0:08.52 (Overall) 67.7 (600m) Finished



Aquis Park Gold Coast QLD Professional

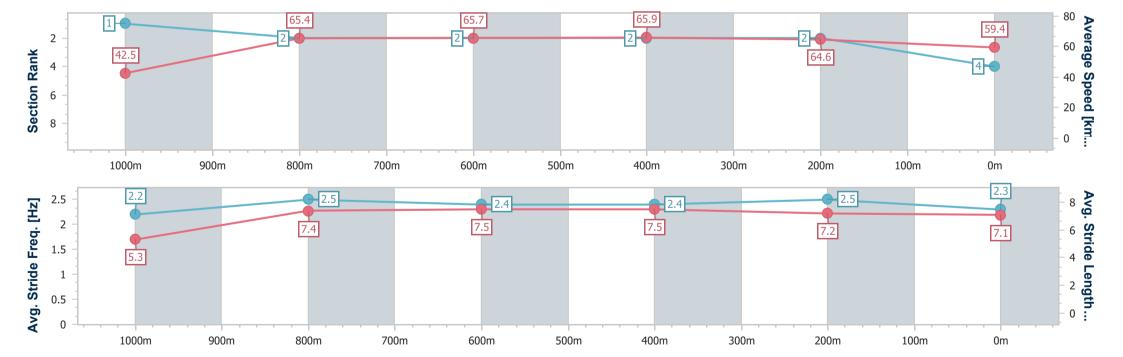
Race 2: APM CONSTRUCTION SOLUTIONS Maiden Plate - 1100m



17 December 2022 - 12:54

Track Rating: Soft 5, Weather: Fine, Rail Position: +3.5m 1800m-350m; +3.5m Cutaway 350m; True Straight

Section	Overall	1000m	800m	600m	400m	200m				
Section Times	1:04.96 [4] (0:08.52)	0:56.44 [1] (0:11.09)	0:45.35 [2] (0:11.04)	0:34.31 [2] (0:10.99)	0:23.32 [2] (0:11.20)	0:12.12 [2] (0:12.12)				
Average Speed [km/h]	42.5	65.4	65.7	65.9	64.6	59.4				
Top Speed [km/h]	65.0	66.5	66.4	67.7	65.7	63.3				
Avg. Dist. to Rail [m]	8.2	1.5	2.0	1.2	7.8	11.9				
Avg. Stride Freq. [Hz]	2.2	2.5	2.4	2.4	2.5	2.3				
Avg. Stride Length [m]	5.3	7.4	7.5	7.5	7.2	7.1				



Report Created: Sat 17 December 2022 13:19 GMT+10

[] Ranking at each section and finish

-:--- No data available at this section

NA No data available



Page 5/9



Horse/Jockey Name	Mission To Win
Final Rank	5
Fastest Section Time (Section)	0:09.21 (Overall)
Top Speed [km/h] (Section)	67.7 (600m)
Race State	Finished



Aquis Park Gold Coast QLD Professional

Race 2: APM CONSTRUCTION SOLUTIONS Maiden Plate - 1100m



17 December 2022 - 12:54

Track Rating: Soft 5, Weather: Fine, Rail Position: +3.5m 1800m-350m; +3.5m Cutaway 350m; True Straight

								,		,		
Section	Overall	1000m	800m	600m	400m	200m						
Section Times	1:05.22 [5] (0:09.21)	0:56.01 [7] (0:11.13)	0:44.88 [7] (0:11.06)	0:33.82 [8] (0:10.90)	0:22.92 [7] (0:11.08)	0:11.84 [5] (0:11.84)			'			
Average Speed [km/h]	39.1	65.2	65.5	66.9	65.3	60.9						
Top Speed [km/h]	62.6	66.3	66.3	67.7	67.1	64.4				'		
Avg. Dist. to Rail [m]	7.9	1.2	1.7	2.3	7.7	13.3						
Avg. Stride Freq. [Hz]	2.2	2.4	2.3	2.3	2.3	2.3						
vg. Stride Length [m]	4.9	7.7	7.8	7.9	7.7	7.5						
39.1 6 - 8 - 1000m	900m	7	m 7	700m	600m	500m	7 400m	300m	200m	100m	5 0m	- 60 - 40 - 20 - 0
2.5 2.2 1.5 1	300111		2.4		2.3	300111	7.9	300111	2.3	100111	2.3	- 8 - 6 - 4 - 2

500m

400m

300m

200m

Report Created: Sat 17 December 2022 13:19 GMT+10

900m

800m

700m

600m

[] Ranking at each section and finish

-:--- No data available at this section

1000m

NA No data available



0m

100m

Page 6/9



Horse/Jockey Name Aunty Hazel Final Rank 6 Fastest Section Time (Section) Top Speed [km/h] (Section) Race State Aunty Hazel 6 6 6 (Overall) Finished



Aquis Park Gold Coast QLD Professional

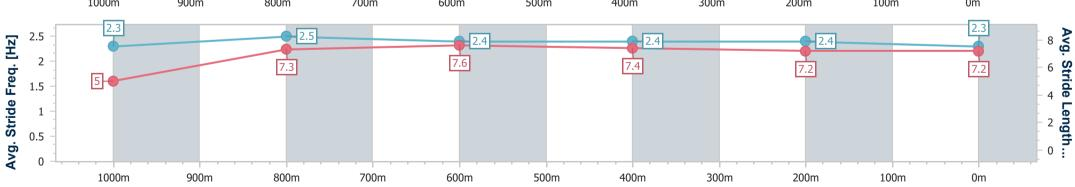
Race 2: APM CONSTRUCTION SOLUTIONS Maiden Plate - 1100m



17 December 2022 - 12:54

Track Rating: Soft 5, Weather: Fine, Rail Position: +3.5m 1800m-350m: +3.5m Cutaway 350m: True Straight

Section Overall 1000m 800m 600m 400m 200m Section Times 1:05.95 [6] (0:08.86) (0:11.26) (0:11.04) (0:11.04) (0:11.09) (0:11.35) (0:11.35) (0:12.35 [6] (0:12.35) 0:23.70 [5] (0:12.35 [6] (0:12.35) (0:12.35) Average Speed [km/h] 40.7 64.0 64.9 63.9 63.9 63.3 58.3 Top Speed [km/h] 61.6 66.8 66.7 65.9 64.4 61.8 Avg. Dist. to Rail [m] 4.5 0.6 1.5 2.6 2.6 4.8 Avg. Stride Freq. [Hz] 2.3 2.5 2.4 2.4 2.4 2.3 Avg. Stride Length [m] 5.0 7.3 7.6 7.4 7.2 7.2	n; True Straight	Cutaway 350m; True Straight								
(0:08.86) (0:11.26) (0:11.04) (0:11.09) (0:11.35) (0:12.35) Average Speed [km/h]				200m	400m	600m	800m	1000m	Overall	Section
Top Speed [km/h] 61.6 66.8 66.7 65.9 64.4 61.8 Avg. Dist. to Rail [m] 4.5 0.6 1.5 2.6 2.6 4.8 Avg. Stride Freq. [Hz] 2.3 2.5 2.4 2.4 2.4 2.3 Avg. Stride Length [m] 5.0 7.3 7.6 7.4 7.2 7.2										Section Times
Avg. Dist. to Rail [m] 4.5 0.6 1.5 2.6 2.6 4.8 vg. Stride Freq. [Hz] 2.3 2.5 2.4 2.4 2.4 2.3 vg. Stride Length [m] 5.0 7.3 7.6 7.4 7.2 7.2				58.3	63.3	63.9	64.9	64.0	40.7	verage Speed [km/h]
vg. Stride Freq. [Hz] 2.3 2.5 2.4 2.4 2.4 2.3 vg. Stride Length [m] 5.0 7.3 7.6 7.4 7.2 7.2				61.8	64.4	65.9	66.7	66.8	61.6	Top Speed [km/h]
rg. Stride Length [m] 5.0 7.3 7.6 7.4 7.2 7.2				4.8	2.6	2.6	1.5	0.6	4.5	vg. Dist. to Rail [m]
2 - 4 - 6 - 5 - 5 - 5 - 6 - 8 - 6 - 8 - 6 - 6 - 8 - 6 - 6 - 6				2.3	2.4	2.4	2.4	2.5	2.3	vg. Stride Freq. [Hz]
2 - 4 - 40.7 - 5 - 5 - 5 - 5 - 6 - 8 - 8				7.2	7.2	7.4	7.6	7.3	5.0	/g. Stride Length [m]
	58.3 6 4 2									
1000m 900m 800m 700m 600m 500m 400m 300m 200m	100m 0m	200m 100m	400m 300	500m	600m	00m	n 7	800r	900m	1000m



Report Created: Sat 17 December 2022 13:19 GMT+10

[] Ranking at each section and finish

-:--- No data available at this section

NA No data available





Horse/Jockey Name Fee Final Rank 7 Fastest Section Time (Section) 0:08.78 (Overall) Top Speed [km/h] (Section) 67.0 (1000m) Race State Finished



Aquis Park Gold Coast QLD Professional

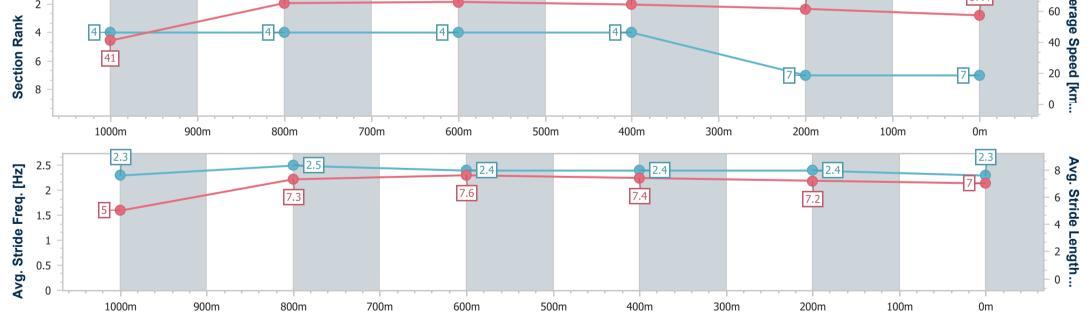
Race 2: APM CONSTRUCTION SOLUTIONS Maiden Plate - 1100m



17 December 2022 - 12:54

Track Rating: Soft 5, Weather: Fine, Rail Position: +3.5m 1800m-350m; +3.5m Cutaway 350m; True Straight

									ataway ocom,	g		
Section	Overall	1000m	800m	600m	400m	200m						
Section Times	1:06.50 [7] (0:08.78)	0:57.72 [4] (0:11.22)	0:46.50 [4] (0:10.98)	0:35.52 [4] (0:11.26)	0:24.26 [4] (0:11.72)	0:12.54 [7] (0:12.54)						
Average Speed [km/h]	41.0	65.3	66.1	64.4	61.6	57.4						
Top Speed [km/h]	62.1	67.0	66.7	65.4	62.7	60.2						
Avg. Dist. to Rail [m]	6.4	3.1	2.0	1.3	5.9	7.9						
Avg. Stride Freq. [Hz]	2.3	2.5	2.4	2.4	2.4	2.3						
Avg. Stride Length [m]	5.0	7.3	7.6	7.4	7.2	7.0						
			_									90
2 -		65.3	3		66.1		64.4	[61.6		57.4	80



Report Created: Sat 17 December 2022 13:19 GMT+10

[] Ranking at each section and finish

-:--- No data available at this section

NA No data available



Page 8/9



Horse/Jockey Name	Maguro
Final Rank	8
Fastest Section Time (Section)	0:09.33 (Overall)
Top Speed [km/h] (Section)	67.7 (1000m)
Race State	Finished



Aguis Park Gold Coast QLD Professional

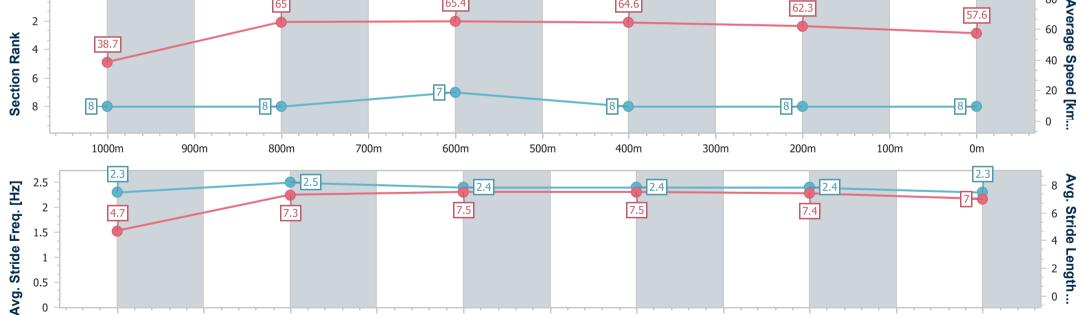
Race 2: APM CONSTRUCTION SOLUTIONS Maiden Plate -1100m



17 December 2022 - 12:54

Track Rating: Soft 5, Weather: Fine, Rail Position: +3.5m 1800m-350m; +3.5m Cutaway 350m; True Straight

Section	Overall	1000m	800m	600m	400m	200m					
Section Times	1:06.59 [8] (0:09.33)	0:57.26 [8] (0:11.03)	0:46.23 [8] (0:10.98)	0:35.25 [7] (0:11.17)	0:24.08 [8] (0:11.59)	0:12.49 [8] (0:12.49)					
Average Speed [km/h]	38.7	65.0	65.4	64.6	62.3	57.6					
Top Speed [km/h]	63.3	67.7	67.7	66.9	65.0	60.5					
Avg. Dist. to Rail [m]	5.6	0.5	0.5	0.4	5.5	6.3					
Avg. Stride Freq. [Hz]	2.3	2.5	2.4	2.4	2.4	2.3					
Avg. Stride Length [m]	4.7	7.3	7.5	7.5	7.4	7.0					
		65			65.4		64.6		62.3	En c	80 >



500m

400m

300m

200m

Report Created: Sat 17 December 2022 13:19 GMT+10

900m

800m

700m

600m

Ranking at each section and finish []

No data available at this section -0----

1000m

No data available NA

0



0m

Page 9/9

100m