

Race 5: GREAT NORTHERN BENCHMARK 70 Handicap - 1100m

14 January 2023 - 15:06



Track Rating: Good 4, Weather: Overcast, Rail Position: +5m Entire Course

Sectio Field		5				Overall 1:03.28 (0:08.35)	1000m 0:54.93 (0:10.56)	800m 0:44.37 (0:10.64)	600m 0:33.73 (0:10.83)	400m 0:22.90 (0:11.02)	200m 0:11.88 (0:11.88)		Last 600m 0:33.73	
Rank	TAE	B Horse/Jockey	Barrier	Top Speed [km/h]	Fastest Section							Margin		Distance Travelled [m]
1	4	THE BILLIONAIRE	3	71.3	0:08.81	1:03.28 [1]	0:54.47 [6]	0:44.31 [2]	0:33.70 [2]	0:22.90 [1]	0:11.88 [1]	1:03.28	0:33.70	
		Paul Hammersley		Overall	Overall	(0:08.81)	(0:10.16)	(0:10.61)	(0:10.80)	(0:11.02)	(0:11.88)			
2	9	NORTHULDRA	10	69.1	0:08.87	1:03.55 [2]	0:54.68 [7]	0:43.97 [7]	0:33.25 [8]	0:22.41 [7]	0:11.60 [4]	1.5L	0:33.25	+5
		Ryan Wiggins		1000m	Overall	(0:08.87)	(0:10.71)	(0:10.72)	(0:10.84)	(0:10.81)	(0:11.60)			
3	3	BEAU IDEAL	4	68.6	0:08.95	1:03.59 [3]	0:54.64 [8]	0:43.99 [8]	0:33.47 [6]	0:22.67 [5]	0:11.59 [5]	1.7L	0:33.47	+4
		Georgina Cartwright		800m	Overall	(0:08.95)	(0:10.65)	(0:10.52)	(0:10.80)	(0:11.08)	(0:11.59)			
4	2	KUDU	1	69.2	0:08.50	1:03.64 [4]	0:55.14 [3]	0:44.62 [3]	0:33.93 [3]	0:23.08 [3]	0:11.79 [3]	1.9L	0:33.93	+0
		Jake Molloy		1000m	Overall	(0:08.50)	(0:10.52)	(0:10.69)	(0:10.85)	(0:11.29)	(0:11.79)			
5	7	CHARGED	7	69.1	0:08.77	1:03.65 [5]	0:54.88 [5]	0:44.11 [6]	0:33.44 [7]	0:22.45 [8]	0:11.42 [7]	2L	0:33.44	+3
		Angela Jones		800m	Overall	(0:08.77)	(0:10.77)	(0:10.67)	(0:10.99)	(0:11.03)	(0:11.42)			
6	10	ROSE BY DESIGN	11	69.4	0:08.47	1:03.76 [6]	0:55.29 [2]	0:44.69 [4]	0:33.81 [4]	0:22.88 [4]	0:11.72 [6]	2.5L	0:33.81	+4
		Corey Bayliss		1000m	Overall	(0:08.47)	(0:10.60)	(0:10.88)	(0:10.93)	(0:11.16)	(0:11.72)			
7	5	ORSETTO	5	68.6	0:08.63	1:04.09 [7]	0:55.46 [4]	0:44.87 [5]	0:34.09 [5]	0:23.02 [6]	0:11.83 [8]	4.3L	0:34.09	+3
		Yvette Lewis		1000m	Overall	(0:08.63)	(0:10.59)	(0:10.78)	(0:11.07)	(0:11.19)	(0:11.83)			
8	1	VICI	6	69.7	0:08.35	1:04.10 [8]	0:55.75 [1]	0:45.19 [1]	0:34.55 [1]	0:23.64 [2]	0:12.28 [2]	4.4L	0:34.55	+3
		Jackson Murphy		1000m	Overall	(0:08.35)	(0:10.56)	(0:10.64)	(0:10.91)	(0:11.36)	(0:12.28)			

Scratched: Dark Horse (#6), Deepour (#8), Top Bird (#11)

Report Created: Sat 14 January 2023 15:33 GMT+1 (Note: Timing is based on position data)

- [] Ranking at each section and finish
- -:--- No data available at this section

NA No data available

SCNSaddle cloth numberDNFDid not finish

DNT Did not track



Page 1/9

	Horse/Jockey Name	The Billionaire	
	Final Rank	1	0
	Fastest Section Time (Section)	0:08.81 (Overall)	
	Top Speed [km/h] (Section)	71.3 (Overall)	QUEENSLAND
	Race State	Finished	

Race 5: GREAT NORTHERN BENCHMARK 70 Handicap -1100m

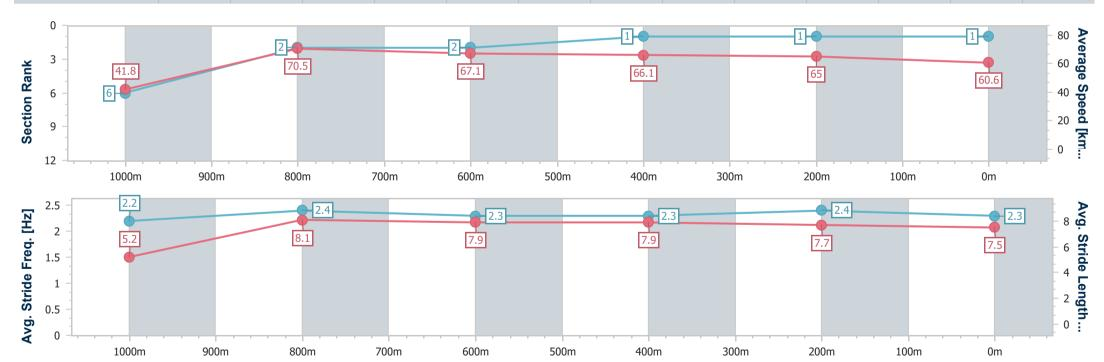


Page 2/9

data processed by

14 January 2023 - 15:06 Track Rating: Good 4, Weather: Overcast, Rail Position: +5m Entire Course

Section	Overall	1000m	800m	600m	400m	200m				
Section Times	1:03.28 [1] (0:08.81)	0:54.47 [6] (0:10.16)	0:44.31 [2] (0:10.61)	0:33.70 [2] (0:10.80)	0:22.90 [1] (0:11.02)	0:11.88 [1] (0:11.88)				
Average Speed [km/h]	41.8	70.5	67.1	66.1	65.0	60.6				
Top Speed [km/h]	71.3	70.9	68.9	66.9	65.8	64.1				
Avg. Dist. to Rail [m]	4.3	2.4	2.7	2.1	1.6	0.7				
Avg. Stride Freq. [Hz]	2.2	2.4	2.3	2.3	2.4	2.3				
Avg. Stride Length [m]	5.2	8.1	7.9	7.9	7.7	7.5				



Report Created: Sat 14 January 2023 15:33 GMT+10

[] Ranking at each section and finish

-:--- No data available at this section

NA No data available

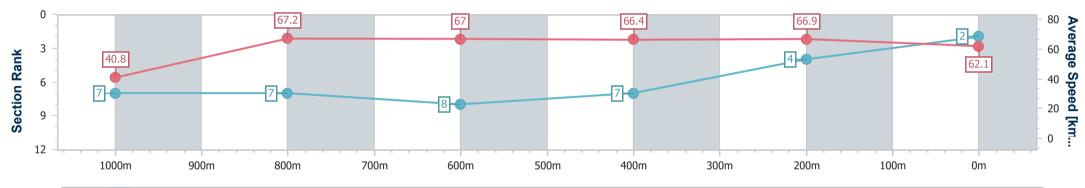
Horse/Jockey Name	Northuldra
Final Rank	2
Fastest Section Time (Section)	0:08.87 (Overall)
Top Speed [km/h] (Section)	69.1 (1000m)
Race State	Finished

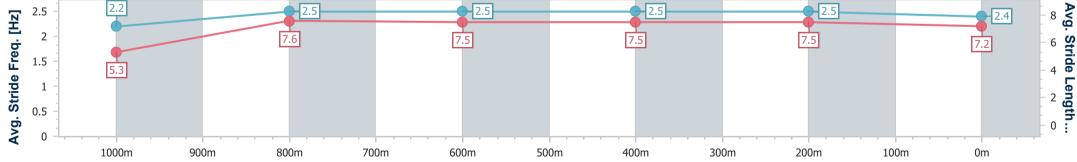
Race 5: GREAT NORTHERN BENCHMARK 70 Handicap -1100m



14 January 2023 - 15:06 Track Rating: Good 4, Weather: Overcast, Rail Position: +5m Entire Course

Section	Overall	1000m	800m	600m	400m	200m				
Section Times	1:03.55 [2] (0:08.87)	0:54.68 [7] (0:10.71)	0:43.97 [7] (0:10.72)	0:33.25 [8] (0:10.84)	0:22.41 [7] (0:10.81)	0:11.60 [4] (0:11.60)				
Average Speed [km/h]	40.8	67.2	67.0	66.4	66.9	62.1				
Top Speed [km/h]	63.5	69.1	67.9	67.3	67.8	65.7				
Avg. Dist. to Rail [m]	6.1	1.0	0.8	0.3	1.8	6.7				
Avg. Stride Freq. [Hz]	2.2	2.5	2.5	2.5	2.5	2.4				
Avg. Stride Length [m]	5.3	7.6	7.5	7.5	7.5	7.2				





Report Created: Sat 14 January 2023 15:33 GMT+10

- [] Ranking at each section and finish
- -:--- No data available at this section
- **NA** No data available



Page 3/9

Horse/Jockey Name	Beau Ideal
Final Rank	3
Fastest Section Time (Section)	0:08.95 (Overall)
Top Speed [km/h] (Section)	68.6 (800m)
Race State	Finished

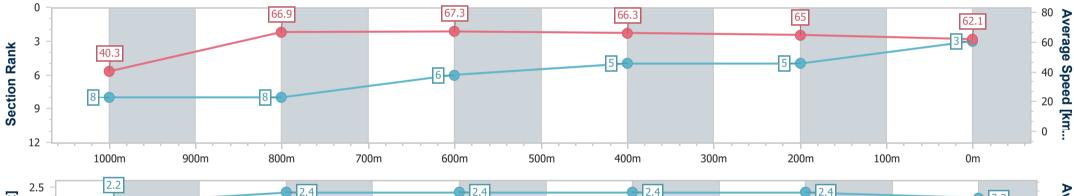
Ipswich QLD Professional

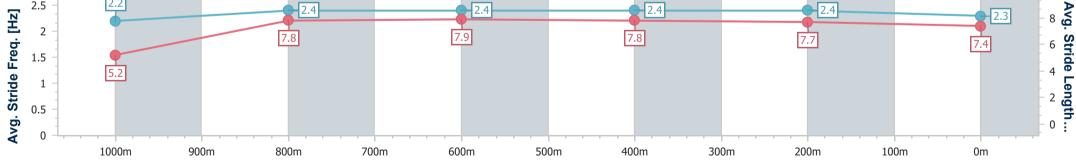
Race 5: GREAT NORTHERN BENCHMARK 70 Handicap -1100m



14 January 2023 - 15:06 Track Rating: Good 4, Weather: Overcast, Rail Position: +5m Entire Course

Section	Overall	1000m	800m	600m	400m	200m				
Section Times	1:03.59 [3] (0:08.95)	0:54.64 [8] (0:10.65)	0:43.99 [8] (0:10.52)	0:33.47 [6] (0:10.80)	0:22.67 [5] (0:11.08)	0:11.59 [5] (0:11.59)				
Average Speed [km/h]	40.3	66.9	67.3	66.3	65.0	62.1				
Top Speed [km/h]	63.5	68.5	68.6	67.9	66.8	64.9				
Avg. Dist. to Rail [m]	1.0	4.9	3.8	1.6	1.5	6.0				
Avg. Stride Freq. [Hz]	2.2	2.4	2.4	2.4	2.4	2.3				
Avg. Stride Length [m]	5.2	7.8	7.9	7.8	7.7	7.4				





Report Created: Sat 14 January 2023 15:33 GMT+10

Ranking at each section and finish 11

No data available at this section (-1) =

No data available NA



Page 4/9

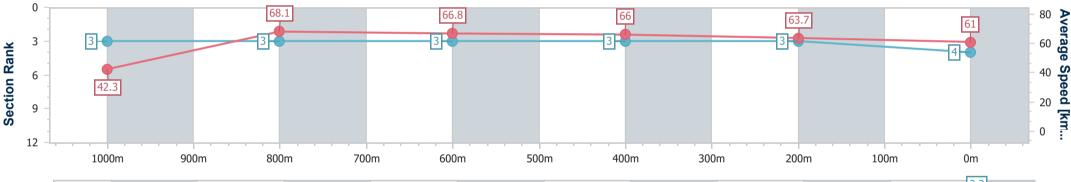
Horse/Jockey Name	Kudu
Final Rank	4
Fastest Section Time (Section)	0:08.50 (Overall)
Top Speed [km/h] (Section)	69.2 (1000m)
Race State	Finished

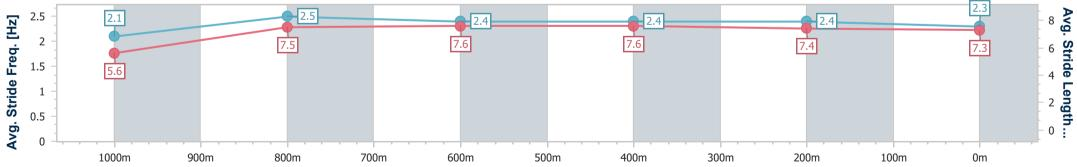
Race 5: GREAT NORTHERN BENCHMARK 70 Handicap -1100m



14 January 2023 - 15:06 Track Rating: Good 4, Weather: Overcast, Rail Position: +5m Entire Course

Section	Overall	1000m	800m	600m	400m	200m				
Section Times	1:03.64 [4] (0:08.50)	0:55.14 [3] (0:10.52)	0:44.62 [3] (0:10.69)	0:33.93 [3] (0:10.85)	0:23.08 [3] (0:11.29)	0:11.79 [3] (0:11.79)				
Average Speed [km/h]	42.3	68.1	66.8	66.0	63.7	61.0				
Top Speed [km/h]	65.7	69.2	68.7	67.1	64.4	63.4				
Avg. Dist. to Rail [m]	0.8	2.2	1.7	1.2	0.4	2.9				
Avg. Stride Freq. [Hz]	2.1	2.5	2.4	2.4	2.4	2.3				
Avg. Stride Length [m]	5.6	7.5	7.6	7.6	7.4	7.3				





Report Created: Sat 14 January 2023 15:33 GMT+10

- [] Ranking at each section and finish
- -:--- No data available at this section
- NA No data available



Page 5/9

Horse/Jockey Name	Charged
Final Rank	5
Fastest Section Time (Section)	0:08.77 (Overall)
Top Speed [km/h] (Section)	69.1 (800m)
Race State	Finished

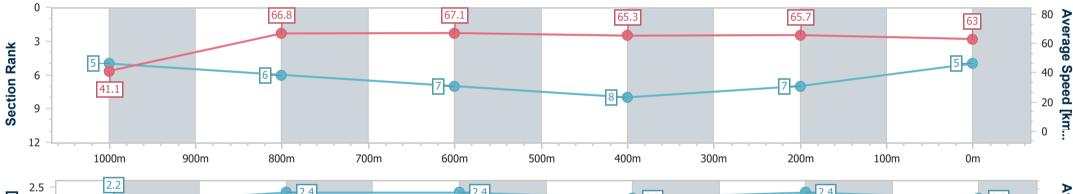
Race 5: GREAT NORTHERN BENCHMARK 70 Handicap -1100m

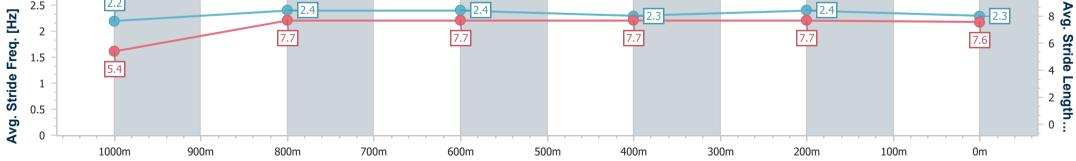


14 January 2023 - 15:06 Track Rating: Good 4, Weather: Overcast, Rail Position: +5m Entire Course

Section	Overall	1000m	800m	600m	400m	200m				
Section Times	1:03.65 [5] (0:08.77)	0:54.88 [5] (0:10.77)	0:44.11 [6] (0:10.67)	0:33.44 [7] (0:10.99)	0:22.45 [8] (0:11.03)	0:11.42 [7] (0:11.42)				
Average Speed [km/h]	41.1	66.8	67.1	65.3	65.7	63.0				
Top Speed [km/h]	62.0	67.9	69.1	66.2	66.5	65.1				
Avg. Dist. to Rail [m]	5.6	1.0	1.6	0.6	2.2	7.1				
Avg. Stride Freq. [Hz]	2.2	2.4	2.4	2.3	2.4	2.3				
Avg. Stride Length [m]	5.4	7.7	7.7	7.7	7.7	7.6				

RACING





Report Created: Sat 14 January 2023 15:33 GMT+10

[] Ranking at each section and finish

-:--- No data available at this section

NA No data available



Page 6/9

E

Т

Horse/Jockey Name	Rose By Design
Final Rank	6
Fastest Section Time (Section)	0:08.47 (Overall)
Top Speed [km/h] (Section)	69.4 (1000m)
Race State	Finished

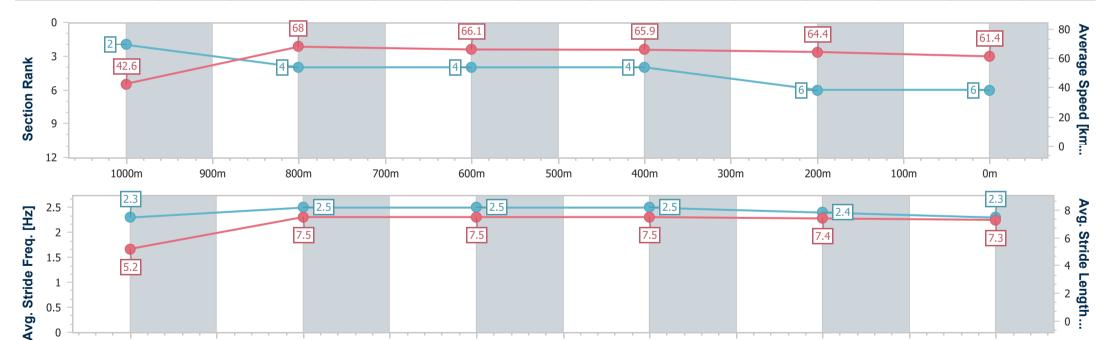
Ipswich QLD Professional

Race 5: GREAT NORTHERN BENCHMARK 70 Handicap -1100m



14 January 2023 - 15:06 Track Rating: Good 4, Weather: Overcast, Rail Position: +5m Entire Course

Section	Overall	1000m	800m	600m	400m	200m			
Section Times	1:03.76 [6] (0:08.47)	0:55.29 [2] (0:10.60)	0:44.69 [4] (0:10.88)	0:33.81 [4] (0:10.93)	0:22.88 [4] (0:11.16)	0:11.72 [6] (0:11.72)			
Average Speed [km/h]	42.6	68.0	66.1	65.9	64.4	61.4			
Top Speed [km/h]	65.2	69.4	67.1	67.0	65.8	64.4			
Avg. Dist. to Rail [m]	7.0	0.9	0.2	0.2	0.9	4.5			
Avg. Stride Freq. [Hz]	2.3	2.5	2.5	2.5	2.4	2.3			
Avg. Stride Length [m]	5.2	7.5	7.5	7.5	7.4	7.3			



500m

400m

300m

200m

100m

data processed by

0m

Page 7/9

Report Created: Sat 14 January 2023 15:33 GMT+10

900m

800m

700m

600m

Ranking at each section and finish 11

1000m

No data available at this section (-1) =

No data available NA

0

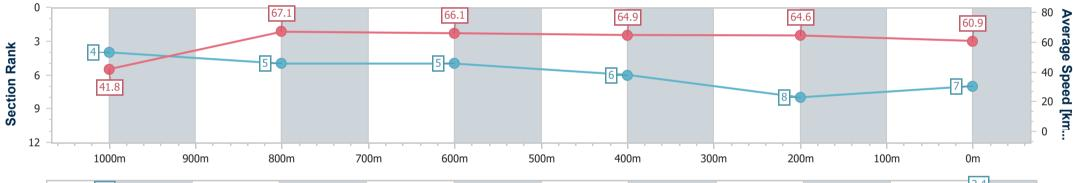
Horse/Jockey Name	Orsetto
Final Rank	7
Fastest Section Time (Section)	0:08.63 (Overall)
Top Speed [km/h] (Section)	68.6 (1000m)
Race State	Finished

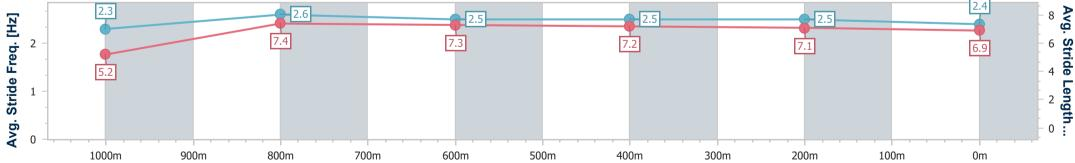
Race 5: GREAT NORTHERN BENCHMARK 70 Handicap -1100m



14 January 2023 - 15:06 Track Rating: Good 4, Weather: Overcast, Rail Position: +5m Entire Course

Section	Overall	1000m	800m	600m	400m	200m				
Section Times	1:04.09 [7] (0:08.63)	0:55.46 [4] (0:10.59)	0:44.87 [5] (0:10.78)	0:34.09 [5] (0:11.07)	0:23.02 [6] (0:11.19)	0:11.83 [8] (0:11.83)				
Average Speed [km/h]	41.8	67.1	66.1	64.9	64.6	60.9				
Top Speed [km/h]	65.2	68.6	68.2	66.6	66.2	63.7				
Avg. Dist. to Rail [m]	2.3	4.9	2.9	0.5	2.1	6.3				
Avg. Stride Freq. [Hz]	2.3	2.6	2.5	2.5	2.5	2.4				
Avg. Stride Length [m]	5.2	7.4	7.3	7.2	7.1	6.9				





Report Created: Sat 14 January 2023 15:33 GMT+10

[] Ranking at each section and finish

-:--- No data available at this section

NA No data available



Page 8/9

Horse/Jockey Name	Vici
Final Rank	8
Fastest Section Time (Section)	0:08.35 (Overall)
Top Speed [km/h] (Section)	69.7 (1000m)
Race State	Finished

Race 5: GREAT NORTHERN BENCHMARK 70 Handicap -1100m



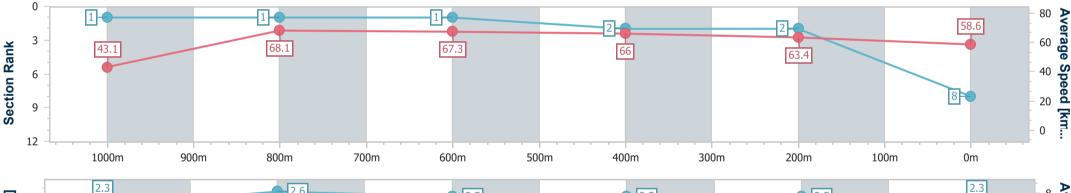
Page 9/9

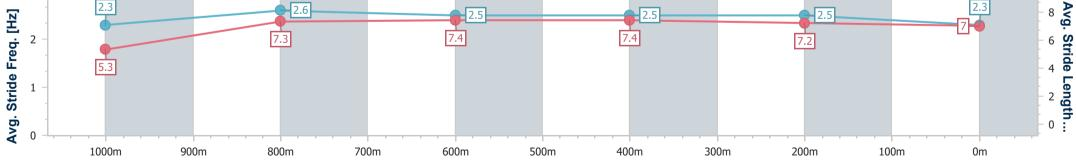
data processed by

14 January 2023 - 15:06 Track Rating: Good 4, Weather: Overcast, Rail Position: +5m Entire Course

	Section	Overall	1000m	800m	600m	400m	200m			
	Section Times	1:04.10 [8] (0:08.35)	0:55.75 [1] (0:10.56)	0:45.19 [1] (0:10.64)	0:34.55 [1] (0:10.91)	0:23.64 [2] (0:11.36)	0:12.28 [2] (0:12.28)			
	Average Speed [km/h]	43.1	68.1	67.3	66.0	63.4	58.6			
	Top Speed [km/h]	64.2	69.7	67.6	67.4	64.9	62.2			
	Avg. Dist. to Rail [m]	4.6	1.3	1.1	0.5	0.7	3.7			
	Avg. Stride Freq. [Hz]	2.3	2.6	2.5	2.5	2.5	2.3			
ŀ	vg. Stride Length [m]	5.3	7.3	7.4	7.4	7.2	7.0			

RACING





Report Created: Sat 14 January 2023 15:33 GMT+10

[] Ranking at each section and finish

-:--- No data available at this section

NA No data available