

## Race 7: THE BARN FAMILY RESTAURANT RATINGS BAND 0 - 60 Handicap - 1690m

14 January 2023 - 16:30



Track Rating: Good 4, Weather: Overcast, Rail Position: +5m Entire Course

Section Field		s				Overall 1:42.97 (0:20.38)	1400m 1:22.59 (0:11.86)	1200m 1:10.73 (0:12.16)	1000m 0:58.57 (0:12.24)	800m 0:46.33 (0:12.04)	600m 0:34.29 (0:11.60)	400m 0:22.69 (0:11.15)	Last 600m 0:34.29	
Rank	TAB	B Horse/Jockey	Barrier	Top Speed [km/h]	Fastest Section									Distance Travelled [m]
1	3	GRINZINGER KNIGHT	13	65.4	0:11.15	1:42.97 [1]	1:22.58 [2]	1:10.58 [2]	0:58.57 [1]	0:46.33 [1]	0:34.29 [1]	0:22.69 [1]	0:34.29	
		Isabella Rabjones		400m	400m	(0:20.39)	(0:12.00)	(0:12.01)	(0:12.24)	(0:12.04)	(0:11.60)	(0:11.15)		
2	2	STORM ATTACK	11	63.5	0:11.47	1:44.00 [2]	1:23.53 [4]	1:11.45 [4]	0:59.16 [4]	0:47.05 [3]	0:35.10 [3]	0:23.39 [3]	0:35.10	+0
		Melea Castle		400m	400m	(0:20.47)	(0:12.08)	(0:12.29)	(0:12.11)	(0:11.95)	(0:11.71)	(0:11.47)		
3	10	JERONIMOS	5	64.3	0:11.48	1:44.01 [3]	1:23.14 [5]	1:11.44 [3]	0:59.21 [3]	0:47.00 [4]	0:34.93 [4]	0:23.17 [4]	0:34.93	+2
		Ryan Wiggins		400m	400m	(0:20.87)	(0:11.70)	(0:12.23)	(0:12.21)	(0:12.07)	(0:11.76)	(0:11.48)		
4	11	POLE VOLTER	6	63.7	0:11.65	1:44.08 [4]	1:23.70 [1]	1:11.84 [1]	0:59.54 [2]	0:47.28 [2]	0:35.26 [2]	0:23.56 [2]	0:35.26	+5
		Sean Cormack		Overall	400m	(0:20.38)	(0:11.86)	(0:12.30)	(0:12.26)	(0:12.02)	(0:11.70)	(0:11.65)		
5	1	NAVAL STRIKE	1	65.7	0:11.31	1:44.36 [5]	1:23.34 [8]	1:11.30 [7]	0:59.28 [6]	0:47.17 [5]	0:35.19 [5]	0:23.31 [5]	0:35.19	+7
		Yvette Lewis		400m	400m	(0:21.02)	(0:12.04)	(0:12.02)	(0:12.11)	(0:11.98)	(0:11.88)	(0:11.31)		
6	7	GLASHABEE	10	64.2	0:11.58	1:44.37 [6]	1:23.04 [9]	1:11.23 [9]	0:59.17 [8]	0:46.91 [8]	0:35.13 [8]	0:23.27 [7]	0:35.13	+7
		Elione Chaves		400m	200m	(0:21.33)	(0:11.81)	(0:12.06)	(0:12.26)	(0:11.78)	(0:11.86)	(0:11.69)		
7	6	SPURIOUS	8	62.8	0:11.61	1:44.49 [7]	1:23.49 [6]	1:11.43 [6]	0:59.38 [7]	0:47.20 [6]	0:35.22 [7]	0:23.37 [6]	0:35.22	+3
		Luke Dittman		200m	400m	(0:21.00)	(0:12.06)	(0:12.05)	(0:12.18)	(0:11.98)	(0:11.85)	(0:11.61)		
8	13	CLEARY ADONIS	3	63.4	0:11.60	1:44.50 [8]	1:23.50 [7]	1:11.39 [8]	0:59.16 [9]	0:46.95 [9]	0:35.15 [9]	0:23.28 [10]	0:35.15	+0
		Micheal Hellyer		400m	400m	(0:21.00)	(0:12.11)	(0:12.23)	(0:12.21)	(0:11.80)	(0:11.87)	(0:11.60)		
9	4	PERNELL	4	63.9	0:11.48	1:44.61 [9]	1:23.22 [10]	1:11.14 [11]	0:59.10 [11]	0:46.68 [11]	0:34.87 [11]	0:23.38 [9]	0:34.87	+5
		Danny Peisley		400m	400m	(0:21.39)	(0:12.08)	(0:12.04)	(0:12.42)	(0:11.81)	(0:11.49)	(0:11.48)		
10	12	FORBIDDEN ONE	9	63.6	0:11.62	1:44.69 [10]	1:23.30 [11]	1:11.40 [10]	0:59.30 [10]	0:47.04 [10]	0:35.21 [10]	0:23.38 [11]	0:35.21	+4
		Angela Jones		200m	200m	(0:21.39)	(0:11.90)	(0:12.10)	(0:12.26)	(0:11.83)	(0:11.83)	(0:11.76)		

Scratched: Magic Mikey (#8), Harbelle (#9)

Report Created: Sat 14 January 2023 17:23 GMT+1 (Note: Timing is based on position data)

[] Ranking at each section and finish .:-..- No data available at this section

NA No data available

SCN Saddle cloth number
DNF Did not finish

DNF Did not finishDNT Did not track



Page 1/16



## Race 7: THE BARN FAMILY RESTAURANT RATINGS BAND 0 - 60 Handicap - 1690m

14 January 2023 - 16:30

Track Rating: Good 4, Weather: Overcast, Rail Position: +5m Entire Course



. . . . .

Section Field		s				Overall 1:42.97 (0:20.38)	1400m 1:22.59 (0:11.86)	1200m 1:10.73 (0:12.16)	1000m 0:58.57 (0:12.24)	800m 0:46.33 (0:12.04)	600m 0:34.29 (0:11.60)	400m 0:22.69 (0:11.15)	Last 600m 0:34.29	
Rank	TAE	B Horse/Jockey	Barrier	Top Speed [km/h]	Fastest Section									Distance Travelled [m]
11	5	TAKUNAI	2	61.2	0:11.85	1:45.15 [11]	1:24.68 [3]	1:12.49 [5]	1:00.19 [5]	0:47.81 [7]	0:35.96 [6]	0:24.01 [8]	0:35.96	+9
		Georgina Cartwright		800m	800m	(0:20.47)	(0:12.19)	(0:12.30)	(0:12.38)	(0:11.85)	(0:11.95)	(0:12.01)		
12	14	SHADIE MILLY	14	62.8	0:11.67	1:45.28 [12]	1:23.60 [12]	1:11.49 [12]	0:59.48 [12]	0:47.24 [12]	0:35.57 [12]	0:23.86 [12]	0:35.57	+8
		Corey Bayliss		600m	800m	(0:21.68)	(0:12.11)	(0:12.01)	(0:12.24)	(0:11.67)	(0:11.71)	(0:11.82)		

Scratched: Magic Mikey (#8), Harbelle (#9)

Report Created: Sat 14 January 2023 17:23 GMT+1 (Note: Timing is based on position data)

[] Ranking at each section and finish:---- No data available at this sectionNo data available

SCN Saddle cloth number
DNF Did not finish
DNT Did not track





## Race 7: THE BARN FAMILY RESTAURANT RATINGS BAND 0 - 60 Handicap - 1690m

14 January 2023 - 16:30



Track Rating: Good 4, Weather: Overcast, Rail Position: +5m Entire Course

Section	200m	Last 600m
Field Times	0:11.54	0:34.29
	(0:11.54)	

Rank	TAB	B Horse/Jockey	Barrier	Top Speed [km/h]	Fastest Section		Margin		Distance Travelled [m]
1	3	GRINZINGER KNIGHT	13	65.4	0:11.15	0:11.54 [1]	1:42.97	0:34.29	
		Isabella Rabjones		400m	400m	(0:11.54)			
2	2	STORM ATTACK	11	63.5	0:11.47	0:11.92 [2]	6L	0:35.10	+0
		Melea Castle		400m	400m	(0:11.92)			
3	10	JERONIMOS	5	64.3	0:11.48	0:11.69 [4]	6.1L	0:34.93	+2
		Ryan Wiggins		400m	400m	(0:11.69)			
4	11	POLE VOLTER	6	63.7	0:11.65	0:11.91 [3]	6.5L	0:35.26	+5
		Sean Cormack		Overall	400m	(0:11.91)			
5	1	NAVAL STRIKE	1	65.7	0:11.31	0:12.00 [5]	8L	0:35.19	+7
		Yvette Lewis		400m	400m	(0:12.00)			
6	7	GLASHABEE	10	64.2	0:11.58	0:11.58 [8]	8.1L	0:35.13	+7
		Elione Chaves		400m	200m	(0:11.58)			
7	6	SPURIOUS	8	62.8	0:11.61	0:11.76 [6]	8.6L	0:35.22	+3
		Luke Dittman		200m	400m	(0:11.76)			
8	13	CLEARY ADONIS	3	63.4	0:11.60	0:11.68 [9]	8.7L	0:35.15	+0
		Micheal Hellyer		400m	400m	(0:11.68)			
9	4	PERNELL	4	63.9	0:11.48	0:11.90 [7]	9.2L	0:34.87	+5
		Danny Peisley		400m	400m	(0:11.90)			
10	12	FORBIDDEN ONE	9	63.6	0:11.62	0:11.62 [10]	9.5L	0:35.21	+4
		Angela Jones		200m	200m	(0:11.62)			

Scratched: Magic Mikey (#8), Harbelle (#9)

NA

Report Created: Sat 14 January 2023 17:23 GMT+1 (Note: Timing is based on position data)

[] Ranking at each section and finish

No data available at this section
No data available

SCN Saddle cloth number
DNF Did not finish
DNT Did not track





## Race 7: THE BARN FAMILY RESTAURANT RATINGS BAND 0 - 60 Handicap - 1690m

14 January 2023 - 16:30



Track Rating: Good 4, Weather: Overcast, Rail Position: +5m Entire Course

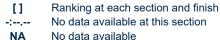
 
 Section
 200m
 Last 600m

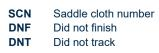
 Field Times
 0:11.54 (0:11.54)
 0:34.29

Rank	TAB	B Horse/Jockey	Barrier	Top Speed [km/h]	Fastest Section	, ,	Margin			Distance Travelled [m]
11	5	TAKUNAI	2	61.2	0:11.85	0:12.00 [11]	12.3L		0:35.96	+9
		Georgina Cartwright		800m	800m	(0:12.00)				
12	14	SHADIE MILLY	14	62.8	0:11.67	0:12.04 [12]	13.1L		0:35.57	+8
		Corey Bayliss		600m	800m	(0:12.04)				

Scratched: Magic Mikey (#8), Harbelle (#9)

Report Created: Sat 14 January 2023 17:23 GMT+1 (Note: Timing is based on position data)









## Horse/Jockey Name Grinzinger Knight Final Rank 1 Fastest Section Time (Section) Top Speed [km/h] (Section) Race State Grinzinger Knight 0:11.15 (400m) Finished



### **Ipswich QLD Professional**

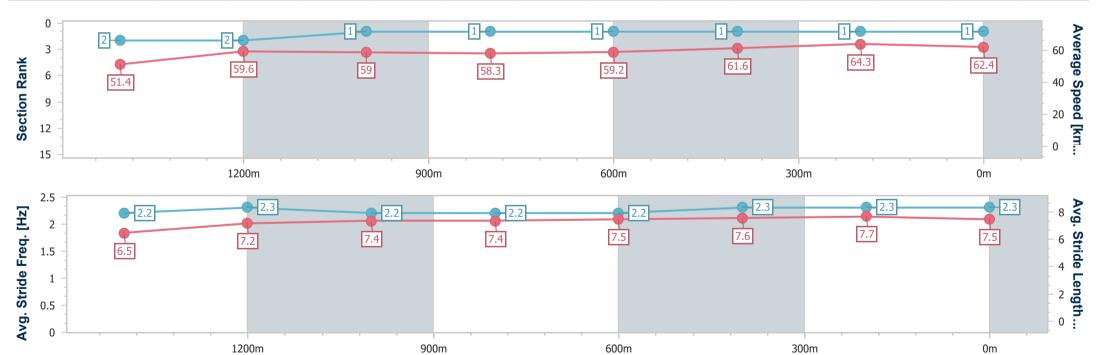
## Race 7: THE BARN FAMILY RESTAURANT RATINGS BAND 0 - 60 Handicap - 1690m



14 January 2023 - 16:30

Track Rating: Good 4, Weather: Overcast, Rail Position: +5m Entire Course

Section	Overall	1400m	1200m	1000m	800m	600m	400m	200m			
Section Times	1:42.97 [1] (0:20.39)	1:22.58 [2] (0:12.00)	1:10.58 [2] (0:12.01)	0:58.57 [1] (0:12.24)	0:46.33 [1] (0:12.04)	0:34.29 [1] (0:11.60)	0:22.69 [1] (0:11.15)	0:11.54 [1] (0:11.54)			
Average Speed [km/h]	51.4	59.6	59.0	58.3	59.2	61.6	64.3	62.4			
Top Speed [km/h]	60.6	62.1	60.9	59.5	59.7	64.5	65.4	64.5			
Avg. Dist. to Rail [m]	5.1	1.1	3.9	4.0	2.4	1.5	0.7	0.5			
Avg. Stride Freq. [Hz]	2.2	2.3	2.2	2.2	2.2	2.3	2.3	2.3			
Avg. Stride Length [m]	6.5	7.2	7.4	7.4	7.5	7.6	7.7	7.5			



Report Created: Sat 14 January 2023 17:23 GMT+10

[] Ranking at each section and finish

-:--- No data available at this section





Horse/Jockey Name	Storm Attack
Final Rank	2
Fastest Section Time (Section)	0:11.47 (400m)
Top Speed [km/h] (Section)	63.5 (400m)
Race State	Finished



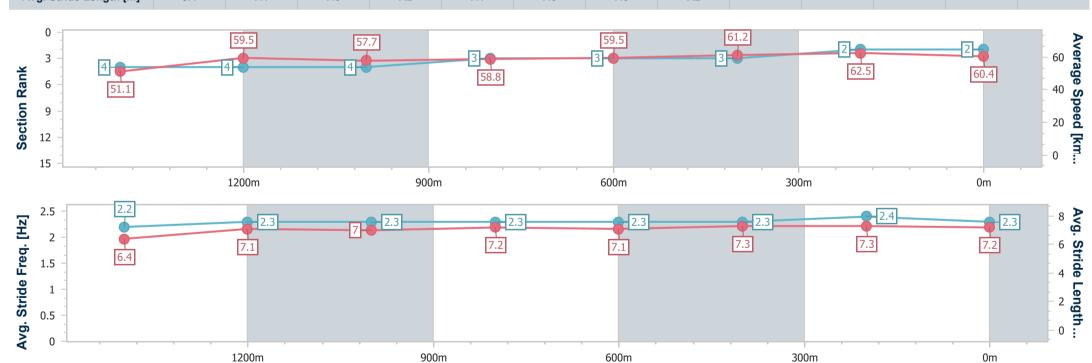
## Race 7: THE BARN FAMILY RESTAURANT RATINGS BAND 0 - 60 Handicap - 1690m



14 January 2023 - 16:30

Track Rating: Good 4, Weather: Overcast, Rail Position: +5m Entire Course

Section	Overall	1400m	1200m	1000m	800m	600m	400m	200m			
Section Times	1:44.00 [2] (0:20.47)	1:23.53 [4] (0:12.08)	1:11.45 [4] (0:12.29)	0:59.16 [4] (0:12.11)	0:47.05 [3] (0:11.95)	0:35.10 [3] (0:11.71)	0:23.39 [3] (0:11.47)	0:11.92 [2] (0:11.92)			
Average Speed [km/h]	51.1	59.5	57.7	58.8	59.5	61.2	62.5	60.4			
Top Speed [km/h]	60.7	60.6	59.8	61.0	61.1	63.0	63.5	62.4			
Avg. Dist. to Rail [m]	5.3	1.0	3.6	4.3	3.1	1.5	0.4	0.2			
Avg. Stride Freq. [Hz]	2.2	2.3	2.3	2.3	2.3	2.3	2.4	2.3			
Avg. Stride Length [m]	6.4	7.1	7.0	7.2	7.1	7.3	7.3	7.2			



Report Created: Sat 14 January 2023 17:23 GMT+10

[] Ranking at each section and finish

-:--- No data available at this section





# Horse/Jockey Name Final Rank Fastest Section Time (Section) Top Speed [km/h] (Section) Race State Jeronimos 0:11.48 (400m) 64.3 (400m) Finished



### **Ipswich QLD Professional**

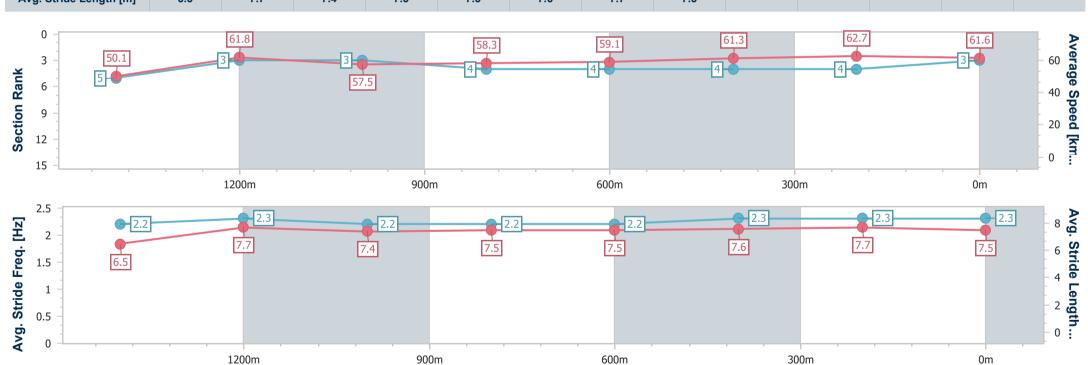
Race 7: THE BARN FAMILY RESTAURANT RATINGS BAND 0 - 60 Handicap - 1690m



14 January 2023 - 16:30

Track Rating: Good 4, Weather: Overcast, Rail Position: +5m Entire Course

Section	Overall	1400m	1200m	1000m	800m	600m	400m	200m			
Section Times	1:44.01 [3] (0:20.87)	1:23.14 [5] (0:11.70)	1:11.44 [3] (0:12.23)	0:59.21 [3] (0:12.21)	0:47.00 [4] (0:12.07)	0:34.93 [4] (0:11.76)	0:23.17 [4] (0:11.48)	0:11.69 [4] (0:11.69)			
Average Speed [km/h]	50.1	61.8	57.5	58.3	59.1	61.3	62.7	61.6			
Top Speed [km/h]	61.4	63.6	59.6	59.8	60.4	62.6	64.3	64.0			
Avg. Dist. to Rail [m]	5.6	2.2	5.2	5.4	2.2	0.3	0.9	2.9			
Avg. Stride Freq. [Hz]	2.2	2.3	2.2	2.2	2.2	2.3	2.3	2.3			
Avg. Stride Length [m]	6.5	7.7	7.4	7.5	7.5	7.6	7.7	7.5			



Report Created: Sat 14 January 2023 17:23 GMT+10

[] Ranking at each section and finish

-:--- No data available at this section





Horse/Jockey Name	Pole Volter
Final Rank	4
Fastest Section Time (Section)	0:11.65 (400m)
Top Speed [km/h] (Section)	63.7 (Overall)
Race State	Finished



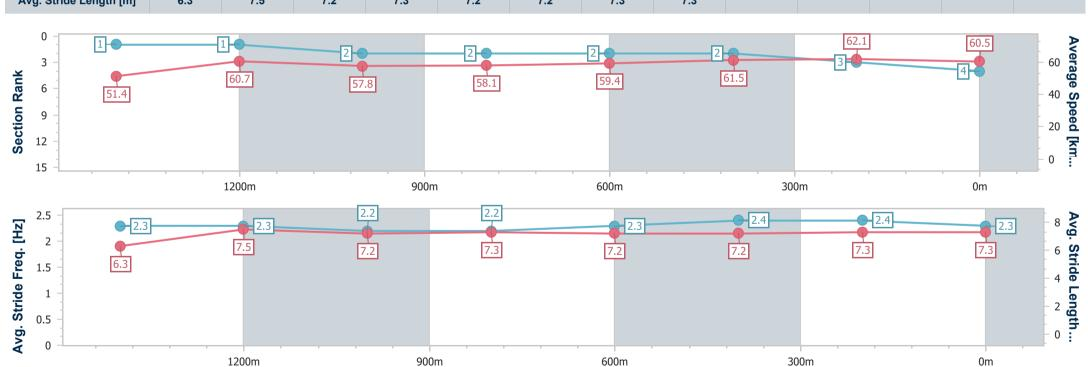
## Race 7: THE BARN FAMILY RESTAURANT RATINGS BAND 0 - 60 Handicap - 1690m



14 January 2023 - 16:30

Track Rating: Good 4, Weather: Overcast, Rail Position: +5m Entire Course

Section	Overall	1400m	1200m	1000m	800m	600m	400m	200m			
Section Times	1:44.08 [4] (0:20.38)	1:23.70 [1] (0:11.86)	1:11.84 [1] (0:12.30)	0:59.54 [2] (0:12.26)	0:47.28 [2] (0:12.02)	0:35.26 [2] (0:11.70)	0:23.56 [2] (0:11.65)	0:11.91 [3] (0:11.91)			
Average Speed [km/h]	51.4	60.7	57.8	58.1	59.4	61.5	62.1	60.5			
Top Speed [km/h]	63.7	62.7	60.6	59.3	60.7	62.3	62.8	62.9			
Avg. Dist. to Rail [m]	4.5	1.4	3.1	4.0	2.3	0.5	2.3	4.0			
Avg. Stride Freq. [Hz]	2.3	2.3	2.2	2.2	2.3	2.4	2.4	2.3			
Avg. Stride Length [m]	6.3	7.5	7.2	7.3	7.2	7.2	7.3	7.3			



Report Created: Sat 14 January 2023 17:23 GMT+10

[] Ranking at each section and finish

-:--- No data available at this section





# Horse/Jockey Name Final Rank Fastest Section Time (Section) Top Speed [km/h] (Section) Race State Naval Strike 5 0:11.31 (400m) Finished



### **Ipswich QLD Professional**

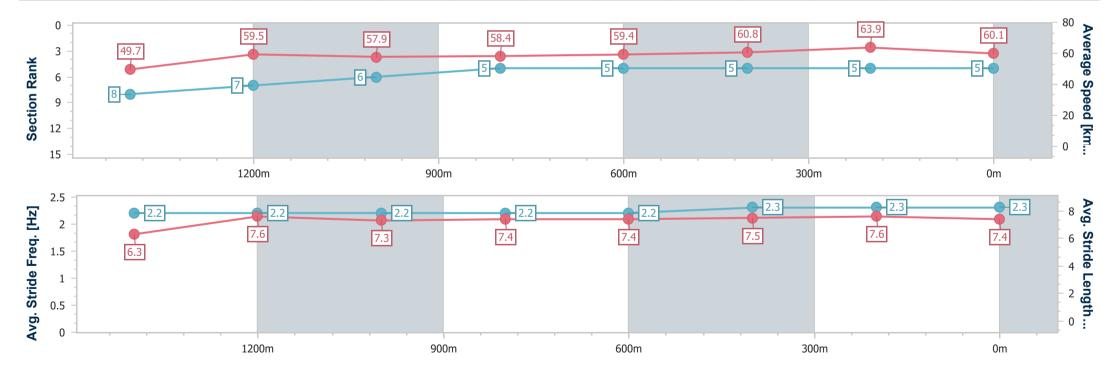
## Race 7: THE BARN FAMILY RESTAURANT RATINGS BAND 0 - 60 Handicap - 1690m



14 January 2023 - 16:30

Track Rating: Good 4, Weather: Overcast, Rail Position: +5m Entire Course

Section	Overall	1400m	1200m	1000m	800m	600m	400m	200m			
Section Times	1:44.36 [5] (0:21.02)	1:23.34 [8] (0:12.04)	1:11.30 [7] (0:12.02)	0:59.28 [6] (0:12.11)	0:47.17 [5] (0:11.98)	0:35.19 [5] (0:11.88)	0:23.31 [5] (0:11.31)	0:12.00 [5] (0:12.00)			
Average Speed [km/h]	49.7	59.5	57.9	58.4	59.4	60.8	63.9	60.1			
Top Speed [km/h]	61.1	60.2	59.3	60.6	60.5	62.7	65.7	64.3			
Avg. Dist. to Rail [m]	3.0	2.4	8.0	7.8	2.9	0.7	1.4	2.7			
Avg. Stride Freq. [Hz]	2.2	2.2	2.2	2.2	2.2	2.3	2.3	2.3			
Avg. Stride Length [m]	6.3	7.6	7.3	7.4	7.4	7.5	7.6	7.4			



Report Created: Sat 14 January 2023 17:23 GMT+10

[] Ranking at each section and finish

-:--- No data available at this section

NA No data available



Page 9/16



Horse/Jockey Name	Glashabee
Final Rank	6
Fastest Section Time (Section)	0:11.58 (200m)
Top Speed [km/h] (Section)	64.2 (400m)
Race State	Finished



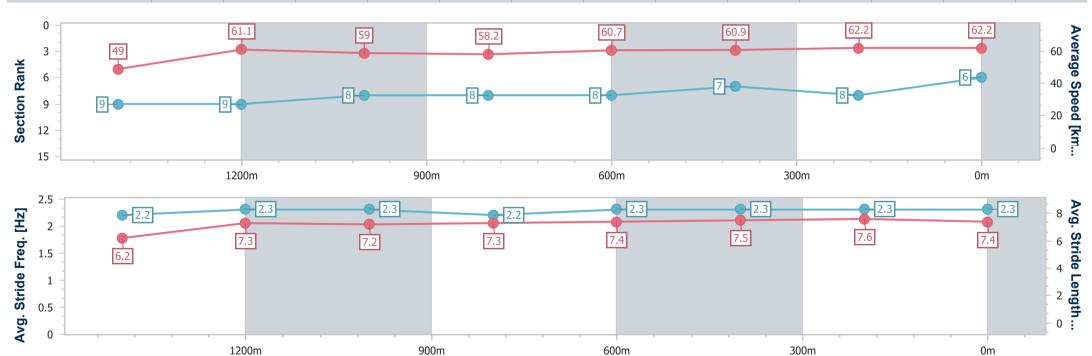
## Race 7: THE BARN FAMILY RESTAURANT RATINGS BAND 0 - 60 Handicap - 1690m



14 January 2023 - 16:30

Track Rating: Good 4, Weather: Overcast, Rail Position: +5m Entire Course

Section	Overall	1400m	1200m	1000m	800m	600m	400m	200m			
Section Times	1:44.37 [6] (0:21.33)	1:23.04 [9] (0:11.81)	1:11.23 [9] (0:12.06)	0:59.17 [8] (0:12.26)	0:46.91 [8] (0:11.78)	0:35.13 [8] (0:11.86)	0:23.27 [7] (0:11.69)	0:11.58 [8] (0:11.58)			
Average Speed [km/h]	49.0	61.1	59.0	58.2	60.7	60.9	62.2	62.2			
Top Speed [km/h]	60.9	61.9	61.1	61.3	61.6	62.2	64.2	64.1			
Avg. Dist. to Rail [m]	5.9	0.9	2.6	3.3	1.7	1.0	3.3	5.9			
Avg. Stride Freq. [Hz]	2.2	2.3	2.3	2.2	2.3	2.3	2.3	2.3			
Avg. Stride Length [m]	6.2	7.3	7.2	7.3	7.4	7.5	7.6	7.4			



Report Created: Sat 14 January 2023 17:23 GMT+10

[] Ranking at each section and finish

-:--- No data available at this section

NA No data available



Page 10/16



# Horse/Jockey Name Final Rank 7 Fastest Section Time (Section) Top Speed [km/h] (Section) Race State Spurious 7 6:11.61 (400m) 62.8 (200m) Finished



### **Ipswich QLD Professional**

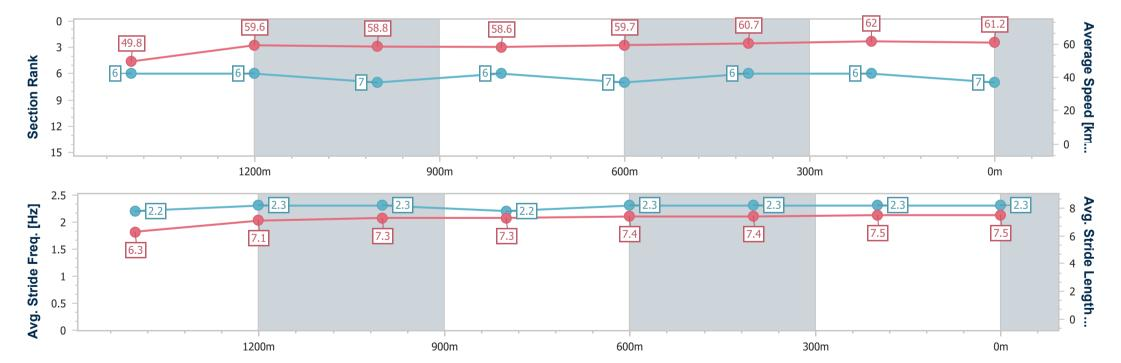
## Race 7: THE BARN FAMILY RESTAURANT RATINGS BAND 0 - 60 Handicap - 1690m



14 January 2023 - 16:30

Track Rating: Good 4, Weather: Overcast, Rail Position: +5m Entire Course

Section	Overall	1400m	1200m	1000m	800m	600m	400m	200m		
Section Times	1:44.49 [7] (0:21.00)	1:23.49 [6] (0:12.06)	1:11.43 [6] (0:12.05)	0:59.38 [7] (0:12.18)	0:47.20 [6] (0:11.98)	0:35.22 [7] (0:11.85)	0:23.37 [6] (0:11.61)	0:11.76 [6] (0:11.76)		
Average Speed [km/h]	49.8	59.6	58.8	58.6	59.7	60.7	62.0	61.2		
Top Speed [km/h]	62.6	60.9	60.6	59.9	61.1	62.1	62.6	62.8		
Avg. Dist. to Rail [m]	4.6	1.1	3.8	4.4	1.4	0.3	1.2	3.3		
Avg. Stride Freq. [Hz]	2.2	2.3	2.3	2.2	2.3	2.3	2.3	2.3		
Avg. Stride Length [m]	6.3	7.1	7.3	7.3	7.4	7.4	7.5	7.5		



Report Created: Sat 14 January 2023 17:23 GMT+10

[] Ranking at each section and finish

-:--- No data available at this section





# Horse/Jockey Name Cleary Adonis Final Rank 8 Fastest Section Time (Section) Top Speed [km/h] (Section) Race State Cleary Adonis 6 63.4 (400m) Finished



### **Ipswich QLD Professional**

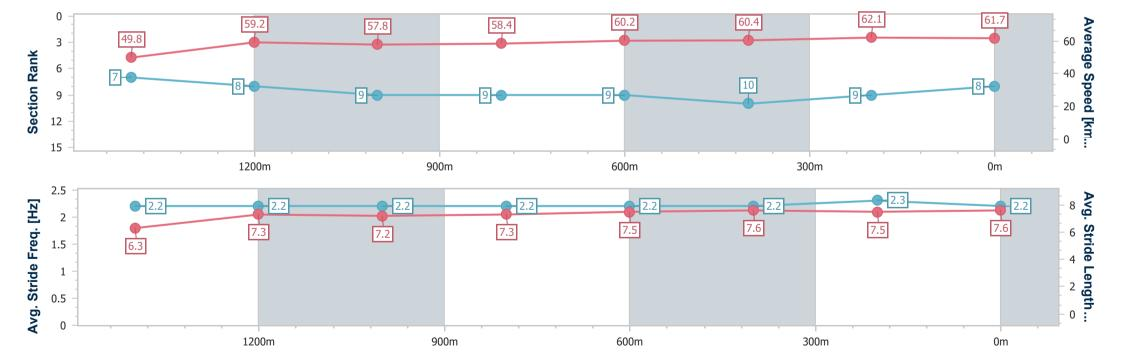
## Race 7: THE BARN FAMILY RESTAURANT RATINGS BAND 0 - 60 Handicap - 1690m



14 January 2023 - 16:30

Track Rating: Good 4, Weather: Overcast, Rail Position: +5m Entire Course

Section	Overall	1400m	1200m	1000m	800m	600m	400m	200m		
Section Times	1:44.50 [8] (0:21.00)	1:23.50 [7] (0:12.11)	1:11.39 [8] (0:12.23)	0:59.16 [9] (0:12.21)	0:46.95 [9] (0:11.80)	0:35.15 [9] (0:11.87)	0:23.28 [10] (0:11.60)	0:11.68 [9] (0:11.68)		
Average Speed [km/h]	49.8	59.2	57.8	58.4	60.2	60.4	62.1	61.7		
Top Speed [km/h]	61.6	60.9	60.0	61.0	61.1	61.4	63.4	63.4		
Avg. Dist. to Rail [m]	2.1	1.2	4.2	4.7	3.1	1.2	0.6	1.4		
Avg. Stride Freq. [Hz]	2.2	2.2	2.2	2.2	2.2	2.2	2.3	2.2		
Avg. Stride Length [m]	6.3	7.3	7.2	7.3	7.5	7.6	7.5	7.6		



Report Created: Sat 14 January 2023 17:23 GMT+10

[] Ranking at each section and finish

-:--- No data available at this section





Horse/Jockey Name	Pernell
Final Rank	9
Fastest Section Time (Section)	0:11.48 (400m)
Top Speed [km/h] (Section)	63.9 (400m)
Pace State	Finished



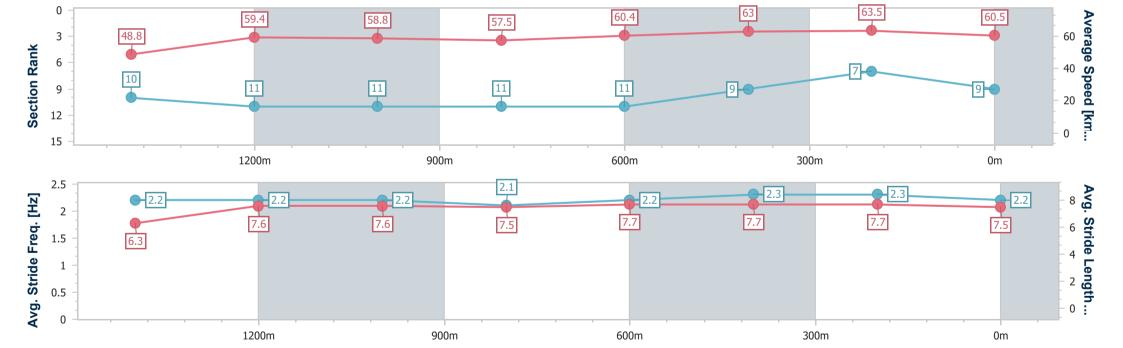
Race 7: THE BARN FAMILY RESTAURANT RATINGS BAND 0 - 60 Handicap - 1690m



14 January 2023 - 16:30

Track Rating: Good 4, Weather: Overcast, Rail Position: +5m Entire Course

Section	Overall	1400m	1200m	1000m	800m	600m	400m	200m		
Section Times	1:44.61 [9] (0:21.39)	1:23.22 [10] (0:12.08)	1:11.14 [11] (0:12.04)	0:59.10 [11] (0:12.42)	0:46.68 [11] (0:11.81)	0:34.87 [11] (0:11.49)	0:23.38 [9] (0:11.48)	0:11.90 [7] (0:11.90)		
Average Speed [km/h]	48.8	59.4	58.8	57.5	60.4	63.0	63.5	60.5		
Top Speed [km/h]	61.1	61.1	60.4	61.3	62.9	63.6	63.9	63.2		
Avg. Dist. to Rail [m]	3.3	1.4	3.9	4.2	2.2	1.3	3.5	5.5		
Avg. Stride Freq. [Hz]	2.2	2.2	2.2	2.1	2.2	2.3	2.3	2.2		
Avg. Stride Length [m]	6.3	7.6	7.6	7.5	7.7	7.7	7.7	7.5		



Report Created: Sat 14 January 2023 17:23 GMT+10

[] Ranking at each section and finish

-:--- No data available at this section





Horse/Jockey Name	Forbidden One
Final Rank	10
Fastest Section Time (Section)	0:11.62 (200m)
Top Speed [km/h] (Section)	63.6 (200m)
Race State	Finished



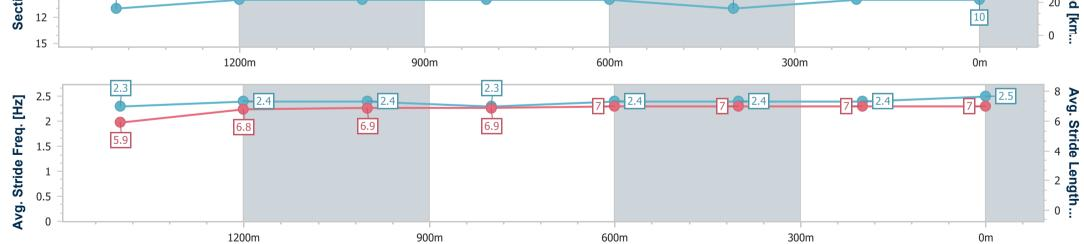
## Race 7: THE BARN FAMILY RESTAURANT RATINGS BAND 0 - 60 Handicap - 1690m



14 January 2023 - 16:30

Track Rating: Good 4, Weather: Overcast, Rail Position: +5m Entire Course

										Course		
Section	Overall	1400m	1200m	1000m	800m	600m	400m	200m				
Section Times	1:44.69 [10] (0:21.39)	1:23.30 [11] (0:11.90)	1:11.40 [10] (0:12.10)	0:59.30 [10] (0:12.26)	0:47.04 [10] (0:11.83)	0:35.21 [10] (0:11.83)	0:23.38 [11] (0:11.76)	0:11.62 [10] (0:11.62)				
verage Speed [km/h]	48.9	60.4	58.8	58.3	60.5	60.7	61.2	62.0				
Top Speed [km/h]	61.9	62.9	61.4	61.1	62.0	62.3	63.4	63.6				
Avg. Dist. to Rail [m]	4.9	1.2	2.9	2.8	1.5	0.3	0.8	2.2				
vg. Stride Freq. [Hz]	2.3	2.4	2.4	2.3	2.4	2.4	2.4	2.5				
vg. Stride Length [m]	5.9	6.8	6.9	6.9	7.0	7.0	7.0	7.0				
0 3 6		60.4		.8	58.3		60.5	[	60.7	61.2	62	- 6
9 -		10	1		10		10		11	10		- 2



Report Created: Sat 14 January 2023 17:23 GMT+10

[] Ranking at each section and finish

-:--- No data available at this section





# Horse/Jockey Name Takunai Final Rank 11 Fastest Section Time (Section) Top Speed [km/h] (Section) Race State Takunai 61.2 (800m) Finished



### **Ipswich QLD Professional**

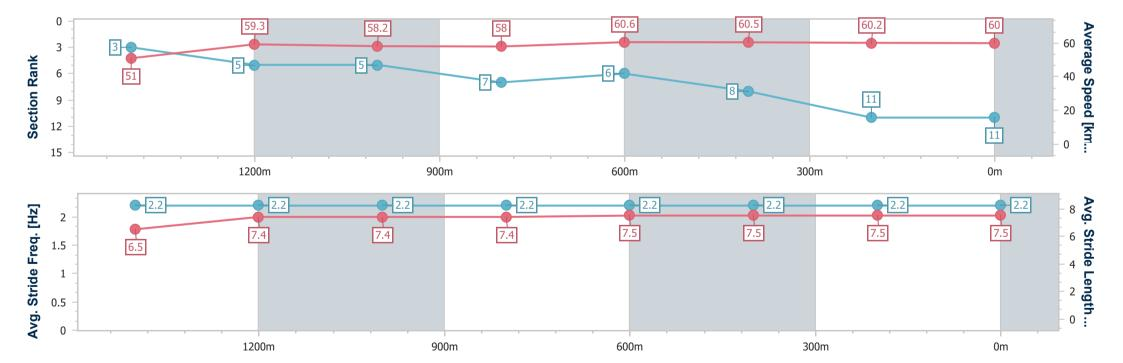
Race 7: THE BARN FAMILY RESTAURANT RATINGS BAND 0 - 60 Handicap - 1690m



14 January 2023 - 16:30

Track Rating: Good 4, Weather: Overcast, Rail Position: +5m Entire Course

Section	Overall	1400m	1200m	1000m	800m	600m	400m	200m			
Section Times	1:45.15 [11] (0:20.47)	1:24.68 [3] (0:12.19)	1:12.49 [5] (0:12.30)	1:00.19 [5] (0:12.38)	0:47.81 [7] (0:11.85)	0:35.96 [6] (0:11.95)	0:24.01 [8] (0:12.01)	0:12.00 [11] (0:12.00)			
Average Speed [km/h]	51.0	59.3	58.2	58.0	60.6	60.5	60.2	60.0			
Top Speed [km/h]	61.1	60.2	59.7	60.0	61.2	61.2	61.1	61.0			
Avg. Dist. to Rail [m]	2.2	0.7	1.3	1.4	0.5	1.0	2.3	5.0			
Avg. Stride Freq. [Hz]	2.2	2.2	2.2	2.2	2.2	2.2	2.2	2.2			
Avg. Stride Length [m]	6.5	7.4	7.4	7.4	7.5	7.5	7.5	7.5			



Report Created: Sat 14 January 2023 17:23 GMT+10

[] Ranking at each section and finish

-:--- No data available at this section

NA No data available



Page 15/16



# Horse/Jockey Name Shadie Milly Final Rank 12 Fastest Section Time (Section) Top Speed [km/h] (Section) Race State Shadie Milly 62.8 (600m) Finished



600m

#### **Ipswich QLD Professional**

Race 7: THE BARN FAMILY RESTAURANT RATINGS BAND 0 - 60 Handicap - 1690m



14 January 2023 - 16:30

300m

Track Rating: Good 4, Weather: Overcast, Rail Position: +5m Entire Course

Section	Overall	1400m	1200m	1000m	800m	600m	400m	200m					
Section Times	1:45.28 [12] (0:21.68)	1:23.60 [12] (0:12.11)	1:11.49 [12] (0:12.01)	0:59.48 [12] (0:12.24)	0:47.24 [12] (0:11.67)	0:35.57 [12] (0:11.71)	0:23.86 [12] (0:11.82)	0:12.04 [12] (0:12.04)					
Average Speed [km/h]	48.2	59.3	59.0	58.6	61.2	62.1	61.6	59.7					
Top Speed [km/h]	60.7	60.9	61.4	61.8	62.4	62.8	62.0	61.7					
Avg. Dist. to Rail [m]	6.6	1.0	3.2	2.7	1.5	2.0	4.0	7.4					
Avg. Stride Freq. [Hz]	2.3	2.4	2.4	2.4	2.4	2.5	2.5	2.5					
Avg. Stride Length [m]	6.0	6.9	6.8	6.9	7.0	7.0	7.0	6.8					
0 3 48.2 48.2 9 12 12 15		12 1200m	1		12		61.2 12 600m		12	12 Om		59.7 12 0m	Average Speed [km
2.5 - 2.3 -		6.9	[6	2.4	6.9	2.4	7 2.4	Z	2.5	7	2.5	2.5	8 6 4 Length

900m

Report Created: Sat 14 January 2023 17:23 GMT+10

1200m

[] Ranking at each section and finish

-:--- No data available at this section

NA No data available



0m