

Race 6: \$1M IT'S LIVE! IN QUEENSLAND MAGIC MILLIONS SNIPPETS -

1200m

19 January 2023 - 16:32



Track Rating: Good 4, Weather: Fine, Rail Position: +1m 950m-350m; True Remainder

| Secti Field | on Time | s | | | | Overall 1:09.27 (0:13.38) | 1000m 0:55.89 (0:10.73) | 800m 0:45.16 (0:10.98) | 600m 0:34.18 (0:11.12) | 400m 0:23.06 (0:11.39) | 200m 0:11.67 (0:11.67) | | Last 600m 0:34.18 | |
|----------------|------------|-------------------|---------|---------------------|--------------------|---------------------------------|-------------------------------|------------------------------|------------------------------|------------------------------|------------------------------|---------|----------------------|---------------------------|
| Rank | C TAI | B Horse/Jockey | Barrier | Top Speed [km/h] | Fastest Section | | | | | | | Margin | | Distance Travelled [m] |
| 1 | 1 | KING OF SPARTA | 12 | 69.2 | 0:10.76 | 1:09.27 [1] | 0:55.34 [7] | 0:44.58 [8] | 0:33.61 [7] | 0:22.44 [7] | 0:11.53 [3] | 1:09.27 | 0:33.61 | |
| | | James McDonald | | 1000m | 1000m | (0:13.93) | (0:10.76) | (0:10.97) | (0:11.17) | (0:10.91) | (0:11.53) | | | |
| 2 | 3 | SHOOTING FOR GOLD | 5 | 68.5 | 0:10.85 | 1:09.56 [2] | 0:55.55 [8] | 0:44.70 [9] | 0:33.74 [9] | 0:22.64 [9] | 0:11.68 [7] | 1.5L | 0:33.74 | +4 |
| | | Mark Zahra | | 1000m | 1000m | (0:14.01) | (0:10.85) | (0:10.96) | (0:11.10) | (0:10.96) | (0:11.68) | | | |
| 3 | 15 | VOWMASTER | 1 | 68.0 | 0:10.65 | 1:09.65 [3] | 0:55.64 [9] | 0:44.99 [6] | 0:34.08 [6] | 0:22.94 [6] | 0:11.79 [8] | 2L | 0:34.08 | -3 |
| | | Brenton Avdulla | | 1000m | 1000m | (0:14.01) | (0:10.65) | (0:10.91) | (0:11.14) | (0:11.15) | (0:11.79) | | | |
| 4 | 8 | BLONDEAU | 11 | 69.1 | 0:10.77 | 1:09.70 [4] | 0:55.32 [10] | 0:44.55 [10] | 0:33.50 [10] | 0:22.63 [10] | 0:11.76 [4] | 2.2L | 0:33.50 | -2 |
| | | James Orman | | 1000m | 1000m | (0:14.38) | (0:10.77) | (0:11.05) | (0:10.87) | (0:10.87) | (0:11.76) | | | |
| 5 | 13 | GOLDSBOROUGH | 4 | 69.8 | 0:10.60 | 1:09.74 [5] | 0:56.07 [4] | 0:45.47 [2] | 0:34.42 [2] | 0:23.28 [2] | 0:12.04 [2] | 2.4L | 0:34.42 | -1 |
| | | Ben Thompson | | 1000m | 1000m | (0:13.67) | (0:10.60) | (0:11.05) | (0:11.14) | (0:11.24) | (0:12.04) | | | |
| 6 | 9 | SNOWZONE | 6 | 66.9 | 0:10.91 | 1:09.75 [6] | 0:56.04 [5] | 0:45.11 [5] | 0:34.20 [5] | 0:23.08 [5] | 0:11.88 [5] | 2.5L | 0:34.20 | -3 |
| | | Tommy Berry | | 1000m | 800m | (0:13.71) | (0:10.93) | (0:10.91) | (0:11.12) | (0:11.20) | (0:11.88) | | | |
| 7 | 2 | HARD EMPIRE | 2 | 68.9 | 0:10.81 | 1:09.77 [7] | 0:55.90 [6] | 0:45.09 [7] | 0:34.07 [8] | 0:22.89 [8] | 0:11.69 [9] | 2.6L | 0:34.07 | +4 |
| | | Rachel King | | 1000m | 1000m | (0:13.87) | (0:10.81) | (0:11.02) | (0:11.18) | (0:11.20) | (0:11.69) | | | |
| 8 | 12 | SPACEBOY | 7 | 69.2 | 0:10.73 | 1:09.77 [8] | 0:56.39 [1] | 0:45.66 [1] | 0:34.68 [1] | 0:23.56 [1] | 0:12.17 [1] | 2.7L | 0:34.68 | -3 |
| | | Jamie Kah | | 1000m | 1000m | (0:13.38) | (0:10.73) | (0:10.98) | (0:11.12) | (0:11.39) | (0:12.17) | | | |
| 9 | 14 | ΜΑΟΤΑΙ | 10 | 69.3 | 0:10.76 | 1:10.08 [9] | 0:56.53 [2] | 0:45.77 [4] | 0:34.78 [4] | 0:23.55 [4] | 0:12.28 [6] | 4.5L | 0:34.78 | -3 |
| | | Andrew Mallyon | | 1000m | 1000m | (0:13.55) | (0:10.76) | (0:10.99) | (0:11.23) | (0:11.27) | (0:12.28) | | | |
| 10 | 7 | AXE | 15 | 70.2 | 0:10.65 | 1:11.12 [10] | 0:57.48 [3] | 0:46.83 [3] | 0:35.83 [3] | 0:24.61 [3] | 0:12.95 [10] | 10.5L | 0:35.83 | +3 |
| | | Tim Clark | | 1000m | 1000m | (0:13.64) | (0:10.65) | (0:11.00) | (0:11.22) | (0:11.66) | (0:12.95) | | | |

Scratched: Scallopini (#4), Holyfield (#5), Ranges (#6), Contemptuous (#10), Petronius (#11)

Report Created: Thu 19 January 2023 16:43 GMT+ (Note: Timing is based on position data)

- [] Ranking at each section and finish
- No data available at this section -0-----

NA No data available SCN Saddle cloth number DNF

Did not finish

DNT Did not track



Page 1/11

| 1 | |
|---|--|
| | |

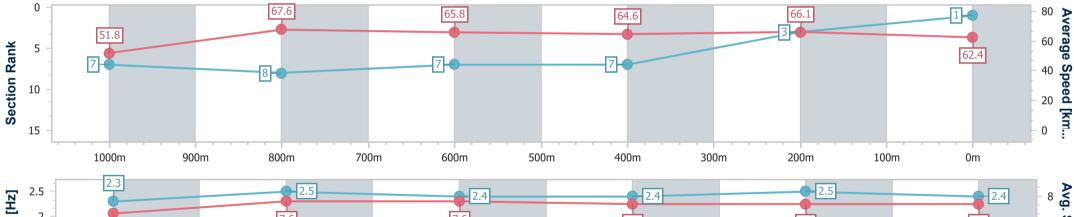
| Horse/Jockey Name | King Of Sparta |
|--------------------------------|-----------------|
| Final Rank | 1 |
| Fastest Section Time (Section) | 0:10.76 (1000m) |
| Top Speed [km/h] (Section) | 69.2 (1000m) |
| Race State | Finished |
| | |

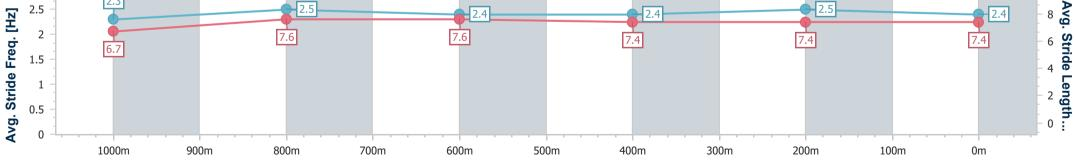
Race 6: \$1M IT'S LIVE! IN QUEENSLAND MAGIC MILLIONS SNIPPETS - 1200m



19 January 2023 - 16:32 Track Rating: Good 4, Weather: Fine, Rail Position: +1m 950m-350m; True Remainder

| Section | Overall | 1000m | 800m | 600m | 400m | 200m | | | |
|------------------------|--------------------------|--------------------------|--------------------------|--------------------------|--------------------------|--------------------------|--|--|--|
| Section Times | 1:09.27 [1] (0:13.93) | 0:55.34 [7] (0:10.76) | 0:44.58 [8] (0:10.97) | 0:33.61 [7] (0:11.17) | 0:22.44 [7] (0:10.91) | 0:11.53 [3] (0:11.53) | | | |
| Average Speed [km/h] | 51.8 | 67.6 | 65.8 | 64.6 | 66.1 | 62.4 | | | |
| Top Speed [km/h] | 67.8 | 69.2 | 67.8 | 66.6 | 68.5 | 66.0 | | | |
| Avg. Dist. to Rail [m] | 8.3 | 2.8 | 0.9 | 0.4 | 3.9 | 6.8 | | | |
| Avg. Stride Freq. [Hz] | 2.3 | 2.5 | 2.4 | 2.4 | 2.5 | 2.4 | | | |
| Avg. Stride Length [m] | 6.7 | 7.6 | 7.6 | 7.4 | 7.4 | 7.4 | | | |





Report Created: Thu 19 January 2023 16:43 GMT+10

[] Ranking at each section and finish

-:--- No data available at this section

NA No data available



Page 2/11

| Horse/Jockey Name | Shooting For Gold |
|--------------------------------|-------------------|
| Final Rank | 2 |
| Fastest Section Time (Section) | 0:10.85 (1000m) |
| Top Speed [km/h] (Section) | 68.5 (1000m) |
| Race State | Finished |

Race 6: \$1M IT'S LIVE! IN QUEENSLAND MAGIC MILLIONS SNIPPETS - 1200m

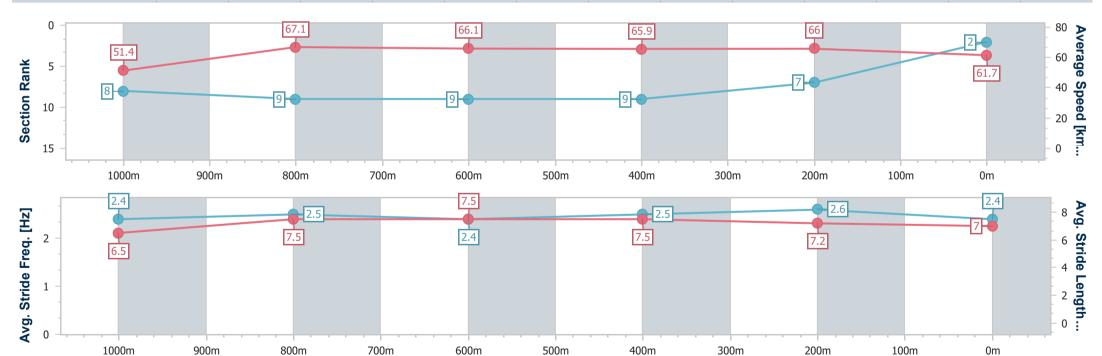


Page 3/11

data processed by

19 January 2023 - 16:32 Track Rating: Good 4, Weather: Fine, Rail Position: +1m 950m-350m; True Remainder

| Section | Overall | 1000m | 800m | 600m | 400m | 200m | | | | |
|------------------------|--------------------------|--------------------------|--------------------------|--------------------------|--------------------------|--------------------------|--|--|--|--|
| Section Times | 1:09.56 [2] (0:14.01) | 0:55.55 [8] (0:10.85) | 0:44.70 [9] (0:10.96) | 0:33.74 [9] (0:11.10) | 0:22.64 [9] (0:10.96) | 0:11.68 [7] (0:11.68) | | | | |
| Average Speed [km/h] | 51.4 | 67.1 | 66.1 | 65.9 | 66.0 | 61.7 | | | | |
| Top Speed [km/h] | 66.1 | 68.5 | 67.0 | 67.0 | 67.5 | 64.1 | | | | |
| Avg. Dist. to Rail [m] | 5.0 | 2.8 | 1.9 | 2.7 | 6.8 | 8.3 | | | | |
| Avg. Stride Freq. [Hz] | 2.4 | 2.5 | 2.4 | 2.5 | 2.6 | 2.4 | | | | |
| Avg. Stride Length [m] | 6.5 | 7.5 | 7.5 | 7.5 | 7.2 | 7.0 | | | | |



Report Created: Thu 19 January 2023 16:43 GMT+10

[] Ranking at each section and finish

-:--- No data available at this section

NA No data available

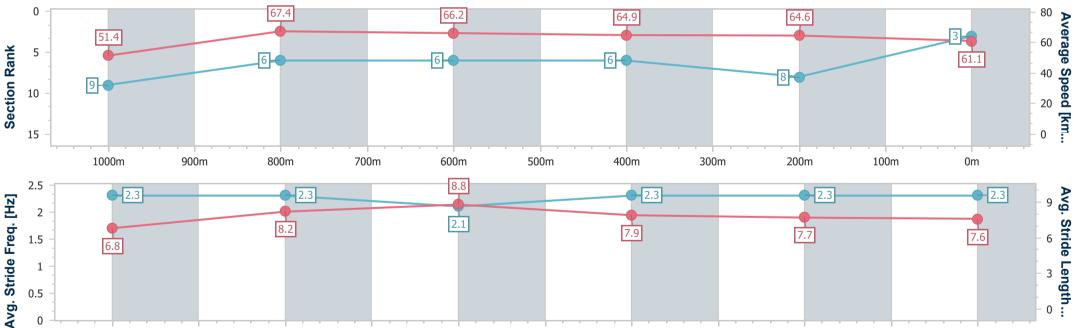


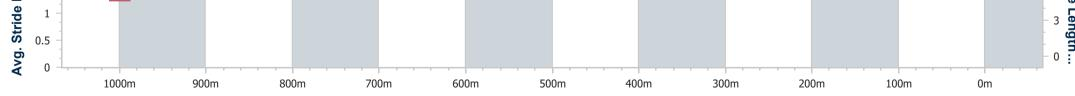
Race 6: \$1M IT'S LIVE! IN QUEENSLAND MAGIC MILLIONS SNIPPETS - 1200m



19 January 2023 - 16:32 Track Rating: Good 4, Weather: Fine, Rail Position: +1m 950m-350m; True Remainder

| Section | Overall | 1000m | 800m | 600m | 400m | 200m | | | | |
|------------------------|--------------------------|--------------------------|--------------------------|--------------------------|--------------------------|--------------------------|--|--|--|--|
| Section Times | 1:09.65 [3] (0:14.01) | 0:55.64 [9] (0:10.65) | 0:44.99 [6] (0:10.91) | 0:34.08 [6] (0:11.14) | 0:22.94 [6] (0:11.15) | 0:11.79 [8] (0:11.79) | | | | |
| Average Speed [km/h] | 51.4 | 67.4 | 66.2 | 64.9 | 64.6 | 61.1 | | | | |
| Top Speed [km/h] | 66.8 | 68.0 | 67.0 | 65.9 | 66.2 | 63.0 | | | | |
| Avg. Dist. to Rail [m] | 1.7 | 0.7 | 0.5 | 0.6 | 1.7 | 2.2 | | | | |
| Avg. Stride Freq. [Hz] | 2.3 | 2.3 | 2.1 | 2.3 | 2.3 | 2.3 | | | | |
| Avg. Stride Length [m] | 6.8 | 8.2 | 8.8 | 7.9 | 7.7 | 7.6 | | | | |





Report Created: Thu 19 January 2023 16:43 GMT+10

- Ranking at each section and finish []
- No data available at this section (-1) =
- No data available NA



Page 4/11

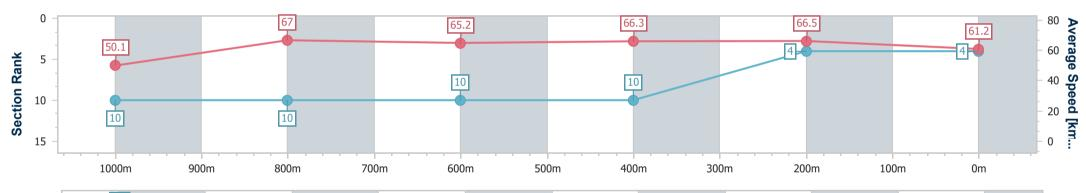
| Blondeau |
|-----------------|
| 4 |
| 0:10.77 (1000m) |
| 69.1 (1000m) |
| Finished |
| |

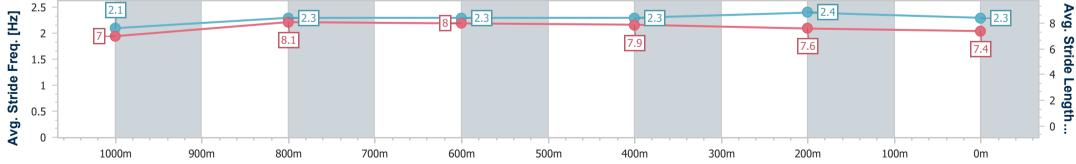
Race 6: \$1M IT'S LIVE! IN QUEENSLAND MAGIC MILLIONS SNIPPETS - 1200m



19 January 2023 - 16:32 Track Rating: Good 4, Weather: Fine, Rail Position: +1m 950m-350m; True Remainder

| Section | Overall | 1000m | 800m | 600m | 400m | 200m | | | | |
|------------------------|--------------------------|---------------------------|---------------------------|---------------------------|---------------------------|--------------------------|--|--|--|--|
| Section Times | 1:09.70 [4] (0:14.38) | 0:55.32 [10] (0:10.77) | 0:44.55 [10] (0:11.05) | 0:33.50 [10] (0:10.87) | 0:22.63 [10] (0:10.87) | 0:11.76 [4] (0:11.76) | | | | |
| Average Speed [km/h] | 50.1 | 67.0 | 65.2 | 66.3 | 66.5 | 61.2 | | | | |
| Top Speed [km/h] | 66.9 | 69.1 | 66.5 | 67.4 | 68.6 | 64.2 | | | | |
| Avg. Dist. to Rail [m] | 7.0 | 1.3 | 0.4 | 0.6 | 5.8 | 9.3 | | | | |
| Avg. Stride Freq. [Hz] | 2.1 | 2.3 | 2.3 | 2.3 | 2.4 | 2.3 | | | | |
| Avg. Stride Length [m] | 7.0 | 8.1 | 8.0 | 7.9 | 7.6 | 7.4 | | | | |





Report Created: Thu 19 January 2023 16:43 GMT+10

[] Ranking at each section and finish

-:--- No data available at this section

NA No data available



Page 5/11

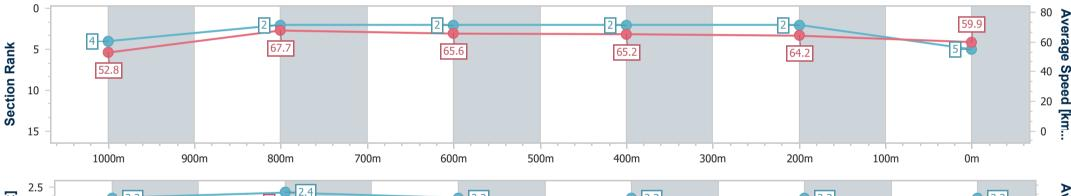
| Horse/Jockey Name | Goldsborough |
|--------------------------------|-----------------|
| Final Rank | 5 |
| Fastest Section Time (Section) | 0:10.60 (1000m) |
| Top Speed [km/h] (Section) | 69.8 (1000m) |
| Race State | Finished |
| | |

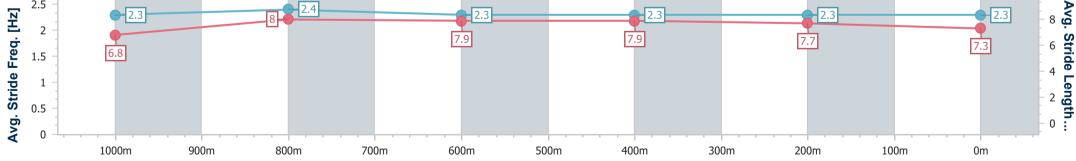
Race 6: \$1M IT'S LIVE! IN QUEENSLAND MAGIC MILLIONS SNIPPETS - 1200m



19 January 2023 - 16:32 Track Rating: Good 4, Weather: Fine, Rail Position: +1m 950m-350m; True Remainder

| Section | Overall | 1000m | 800m | 600m | 400m | 200m | | | |
|------------------------|--------------------------|--------------------------|--------------------------|--------------------------|--------------------------|--------------------------|--|--|--|
| Section Times | 1:09.74 [5] (0:13.67) | 0:56.07 [4] (0:10.60) | 0:45.47 [2] (0:11.05) | 0:34.42 [2] (0:11.14) | 0:23.28 [2] (0:11.24) | 0:12.04 [2] (0:12.04) | | | |
| Average Speed [km/h] | 52.8 | 67.7 | 65.6 | 65.2 | 64.2 | 59.9 | | | |
| Top Speed [km/h] | 67.8 | 69.8 | 66.6 | 66.6 | 65.3 | 61.5 | | | |
| Avg. Dist. to Rail [m] | 3.0 | 0.5 | 1.7 | 1.5 | 2.9 | 4.0 | | | |
| Avg. Stride Freq. [Hz] | 2.3 | 2.4 | 2.3 | 2.3 | 2.3 | 2.3 | | | |
| Avg. Stride Length [m] | 6.8 | 8.0 | 7.9 | 7.9 | 7.7 | 7.3 | | | |





Report Created: Thu 19 January 2023 16:43 GMT+10

- [] Ranking at each section and finish
- -:--- No data available at this section
- NA No data available



Page 6/11

| Horse/Jockey Name | Snowzone |
|--------------------------------|----------------|
| Final Rank | 6 |
| Fastest Section Time (Section) | 0:10.91 (800m) |
| Top Speed [km/h] (Section) | 66.9 (1000m) |
| Race State | Finished |
| | |

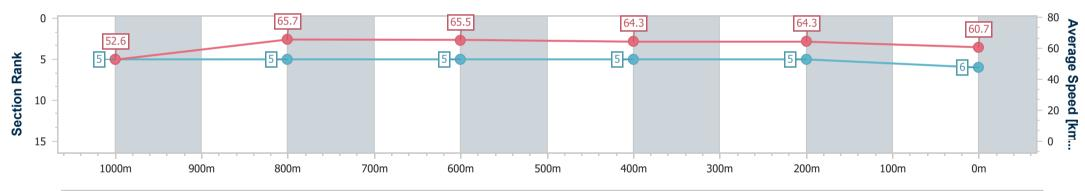
Race 6: \$1M IT'S LIVE! IN QUEENSLAND MAGIC MILLIONS SNIPPETS - 1200m

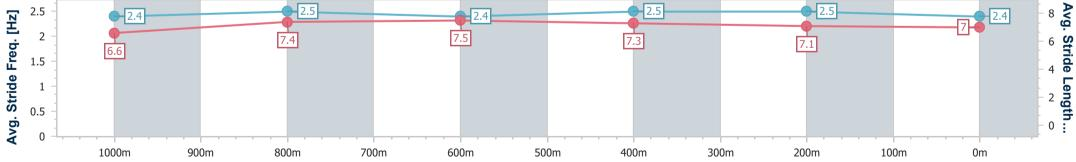


19 January 2023 - 16:32 Track Rating: Good 4, Weather: Fine, Rail Position: +1m 950m-350m; True Remainder

| Section | Overall | 1000m | 800m | 600m | 400m | 200m | | | | |
|------------------------|--------------------------|--------------------------|--------------------------|--------------------------|--------------------------|--------------------------|--|--|--|--|
| Section Times | 1:09.75 [6] (0:13.71) | 0:56.04 [5] (0:10.93) | 0:45.11 [5] (0:10.91) | 0:34.20 [5] (0:11.12) | 0:23.08 [5] (0:11.20) | 0:11.88 [5] (0:11.88) | | | | |
| Average Speed [km/h] | 52.6 | 65.7 | 65.5 | 64.3 | 64.3 | 60.7 | | | | |
| Top Speed [km/h] | 65.5 | 66.9 | 66.9 | 66.0 | 65.8 | 63.5 | | | | |
| Avg. Dist. to Rail [m] | 5.2 | 1.3 | 1.8 | 1.1 | 2.6 | 6.2 | | | | |
| Avg. Stride Freq. [Hz] | 2.4 | 2.5 | 2.4 | 2.5 | 2.5 | 2.4 | | | | |
| Avg. Stride Length [m] | 6.6 | 7.4 | 7.5 | 7.3 | 7.1 | 7.0 | | | | |

RACING





Report Created: Thu 19 January 2023 16:43 GMT+10

[] Ranking at each section and finish

-:--- No data available at this section

NA No data available



Page 7/11

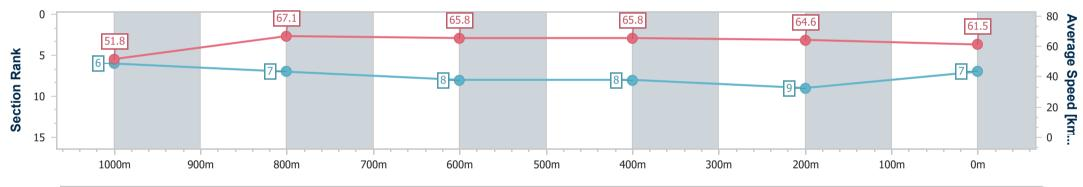
| Horse/Jockey Name | Hard Empire |
|--------------------------------|-----------------|
| Final Rank | 7 |
| Fastest Section Time (Section) | 0:10.81 (1000m) |
| Top Speed [km/h] (Section) | 68.9 (1000m) |
| Race State | Finished |

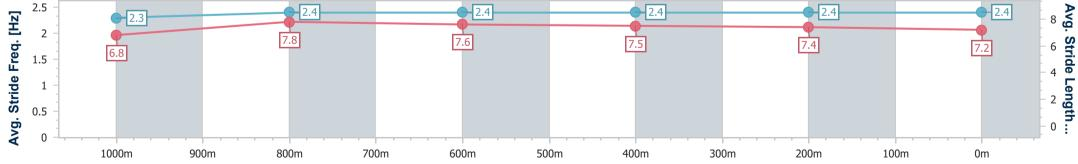
Race 6: \$1M IT'S LIVE! IN QUEENSLAND MAGIC MILLIONS SNIPPETS - 1200m



19 January 2023 - 16:32 Track Rating: Good 4, Weather: Fine, Rail Position: +1m 950m-350m; True Remainder

| Section | Overall | 1000m | 800m | 600m | 400m | 200m | | | | |
|------------------------|--------------------------|--------------------------|--------------------------|--------------------------|--------------------------|--------------------------|--|--|--|--|
| Section Times | 1:09.77 [7] (0:13.87) | 0:55.90 [6] (0:10.81) | 0:45.09 [7] (0:11.02) | 0:34.07 [8] (0:11.18) | 0:22.89 [8] (0:11.20) | 0:11.69 [9] (0:11.69) | | | | |
| Average Speed [km/h] | 51.8 | 67.1 | 65.8 | 65.8 | 64.6 | 61.5 | | | | |
| Top Speed [km/h] | 67.7 | 68.9 | 67.5 | 67.9 | 67.2 | 64.0 | | | | |
| Avg. Dist. to Rail [m] | 3.6 | 1.6 | 2.2 | 3.6 | 6.8 | 8.1 | | | | |
| Avg. Stride Freq. [Hz] | 2.3 | 2.4 | 2.4 | 2.4 | 2.4 | 2.4 | | | | |
| Avg. Stride Length [m] | 6.8 | 7.8 | 7.6 | 7.5 | 7.4 | 7.2 | | | | |





Report Created: Thu 19 January 2023 16:43 GMT+10

[] Ranking at each section and finish

-:--.- No data available at this section

NA No data available



Page 8/11

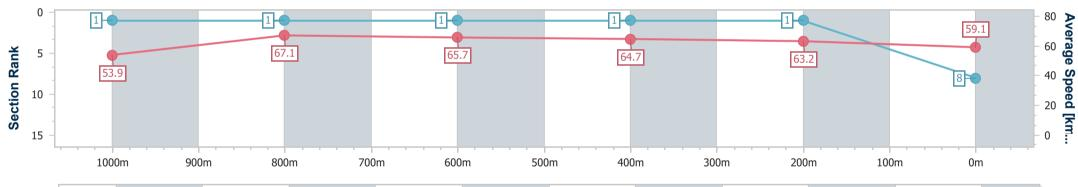
| Horse/Jockey Name | Spaceboy |
|--------------------------------|-----------------|
| Final Rank | 8 |
| Fastest Section Time (Section) | 0:10.73 (1000m) |
| Top Speed [km/h] (Section) | 69.2 (1000m) |
| Race State | Finished |

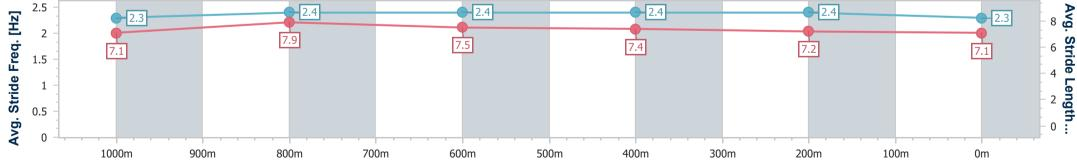
Race 6: \$1M IT'S LIVE! IN QUEENSLAND MAGIC MILLIONS SNIPPETS - 1200m



19 January 2023 - 16:32 Track Rating: Good 4, Weather: Fine, Rail Position: +1m 950m-350m; True Remainder

| Section | Overall | 1000m | 800m | 600m | 400m | 200m | | | |
|------------------------|--------------------------|--------------------------|--------------------------|--------------------------|--------------------------|--------------------------|--|--|--|
| Section Times | 1:09.77 [8] (0:13.38) | 0:56.39 [1] (0:10.73) | 0:45.66 [1] (0:10.98) | 0:34.68 [1] (0:11.12) | 0:23.56 [1] (0:11.39) | 0:12.17 [1] (0:12.17) | | | |
| Average Speed [km/h] | 53.9 | 67.1 | 65.7 | 64.7 | 63.2 | 59.1 | | | |
| Top Speed [km/h] | 68.9 | 69.2 | 68.2 | 66.4 | 65.1 | 62.5 | | | |
| Avg. Dist. to Rail [m] | 6.2 | 1.0 | 0.7 | 0.3 | 1.5 | 3.2 | | | |
| Avg. Stride Freq. [Hz] | 2.3 | 2.4 | 2.4 | 2.4 | 2.4 | 2.3 | | | |
| Avg. Stride Length [m] | 7.1 | 7.9 | 7.5 | 7.4 | 7.2 | 7.1 | | | |





Report Created: Thu 19 January 2023 16:43 GMT+10

[] Ranking at each section and finish

-:--- No data available at this section

NA No data available



Page 9/11

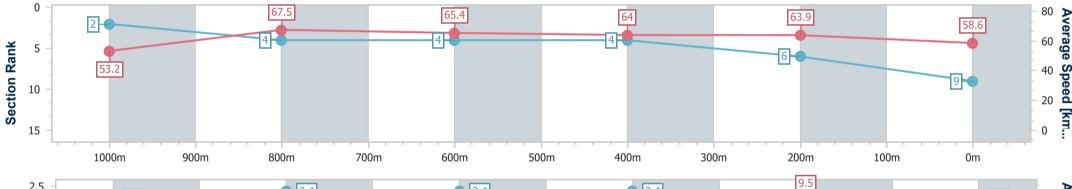
| Horse/Jockey Name | Maotai |
|--------------------------------|-----------------|
| Final Rank | 9 |
| Fastest Section Time (Section) | 0:10.76 (1000m) |
| Top Speed [km/h] (Section) | 69.3 (1000m) |
| Race State | Finished |

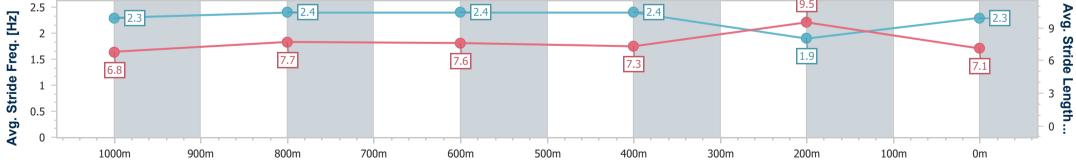
Race 6: \$1M IT'S LIVE! IN QUEENSLAND MAGIC MILLIONS SNIPPETS - 1200m



19 January 2023 - 16:32 Track Rating: Good 4, Weather: Fine, Rail Position: +1m 950m-350m; True Remainder

| Section | Overall | 1000m | 800m | 600m | 400m | 200m | | | | |
|------------------------|--------------------------|--------------------------|--------------------------|--------------------------|--------------------------|--------------------------|--|--|--|--|
| Section Times | 1:10.08 [9] (0:13.55) | 0:56.53 [2] (0:10.76) | 0:45.77 [4] (0:10.99) | 0:34.78 [4] (0:11.23) | 0:23.55 [4] (0:11.27) | 0:12.28 [6] (0:12.28) | | | | |
| Average Speed [km/h] | 53.2 | 67.5 | 65.4 | 64.0 | 63.9 | 58.6 | | | | |
| Top Speed [km/h] | 68.8 | 69.3 | 67.7 | 66.1 | 65.7 | 62.5 | | | | |
| Avg. Dist. to Rail [m] | 8.3 | 2.5 | 0.4 | 0.2 | 1.5 | 4.0 | | | | |
| Avg. Stride Freq. [Hz] | 2.3 | 2.4 | 2.4 | 2.4 | 1.9 | 2.3 | | | | |
| Avg. Stride Length [m] | 6.8 | 7.7 | 7.6 | 7.3 | 9.5 | 7.1 | | | | |





Report Created: Thu 19 January 2023 16:43 GMT+10

[] Ranking at each section and finish

-:--- No data available at this section

NA No data available



Page 10/11

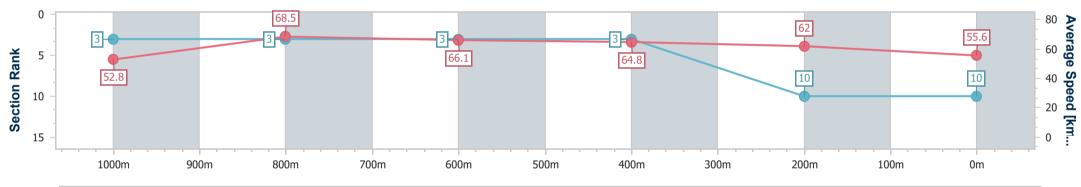
| Horse/Jockey Name | Axe |
|--------------------------------|-----------------|
| Final Rank | 10 |
| Fastest Section Time (Section) | 0:10.65 (1000m) |
| Top Speed [km/h] (Section) | 70.2 (1000m) |
| Race State | Finished |

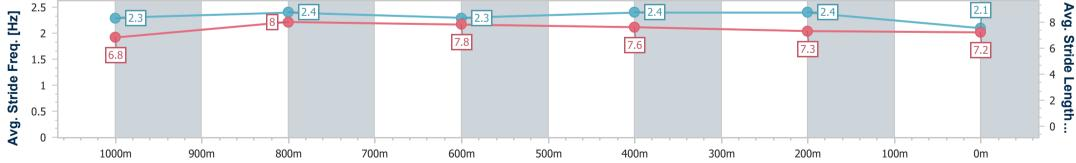
Race 6: \$1M IT'S LIVE! IN QUEENSLAND MAGIC MILLIONS SNIPPETS - 1200m



19 January 2023 - 16:32 Track Rating: Good 4, Weather: Fine, Rail Position: +1m 950m-350m; True Remainder

| Section | Overall | 1000m | 800m | 600m | 400m | 200m | | | | |
|------------------------|---------------------------|--------------------------|--------------------------|--------------------------|--------------------------|---------------------------|--|--|--|--|
| Section Times | 1:11.12 [10] (0:13.64) | 0:57.48 [3] (0:10.65) | 0:46.83 [3] (0:11.00) | 0:35.83 [3] (0:11.22) | 0:24.61 [3] (0:11.66) | 0:12.95 [10] (0:12.95) | | | | |
| Average Speed [km/h] | 52.8 | 68.5 | 66.1 | 64.8 | 62.0 | 55.6 | | | | |
| Top Speed [km/h] | 69.3 | 70.2 | 67.4 | 66.7 | 63.6 | 60.7 | | | | |
| Avg. Dist. to Rail [m] | 10.5 | 3.6 | 2.6 | 1.7 | 4.8 | 6.0 | | | | |
| Avg. Stride Freq. [Hz] | 2.3 | 2.4 | 2.3 | 2.4 | 2.4 | 2.1 | | | | |
| Avg. Stride Length [m] | 6.8 | 8.0 | 7.8 | 7.6 | 7.3 | 7.2 | | | | |





Report Created: Thu 19 January 2023 16:43 GMT+10

[] Ranking at each section and finish

-:--- No data available at this section

NA No data available



Page 11/11