

Race 3: BUTLER MCDERMOTT LAWYERS Maiden Handicap - 1800m

22 January 2023 - 13:55



Track Rating: Good 4, Weather: Fine, Rail Position: +9m Entire Course

Sectio Field		5				Overall 1:52.32 (0:13.82)	1600m 1:38.50 (0:11.68)	1400m 1:26.82 (0:11.75)	1200m 1:15.07 (0:12.85)	1000m 1:02.22 (0:13.63)	800m 0:48.59 (0:12.74)	600m 0:35.85 (0:11.98)	Last 600m 0:35.85	
Rank	TAE	Horse/Jockey	Barrier	Top Speed [km/h]	Fastest Section									Distance Travelled [m]
1	2	ENVIABLE	7	64.7	0:11.59	1:52.32 [1]	1:37.91 [4]	1:26.13 [4]	1:14.54 [3]	1:01.67 [3]	0:48.08 [5]	0:35.40 [5]	0:35.40	
		Ben Thompson		1400m	1400m	(0:14.41)	(0:11.78)	(0:11.59)	(0:12.87)	(0:13.59)	(0:12.68)	(0:11.84)		
2	1	KATDEEL	2	65.6	0:11.53	1:52.44 [2]	1:38.47 [2]	1:26.94 [1]	1:14.95 [2]	1:01.98 [2]	0:48.43 [2]	0:35.78 [2]	0:35.78	-4
		James Orman		1600m	1600m	(0:13.97)	(0:11.53)	(0:11.99)	(0:12.97)	(0:13.55)	(0:12.65)	(0:12.00)		
3	8	O'CALLOGHAN	8	65.6	0:11.71	1:52.64 [3]	1:38.82 [1]	1:27.10 [2]	1:15.39 [1]	1:02.54 [1]	0:48.91 [1]	0:36.17 [1]	0:36.17	+2
		Nikita Beriman		Overall	1400m	(0:13.82)	(0:11.72)	(0:11.71)	(0:12.85)	(0:13.63)	(0:12.74)	(0:11.98)		
4	6	OUTA TAORMINA	9	64.0	0:11.42	1:52.65 [4]	1:37.66 [8]	1:25.92 [6]	1:14.33 [6]	1:01.65 [6]	0:48.17 [7]	0:35.56 [7]	0:35.56	+2
		Micheal Hellyer		1400m	400m	(0:14.99)	(0:11.74)	(0:11.59)	(0:12.68)	(0:13.48)	(0:12.61)	(0:11.80)		
5	4	NGOZI	3	64.4	0:11.76	1:53.46 [5]	1:39.34 [3]	1:27.41 [3]	1:15.65 [4]	1:02.77 [4]	0:49.45 [3]	0:36.74 [3]	0:36.74	+3
		Samantha Collett		1400m	1400m	(0:14.12)	(0:11.93)	(0:11.76)	(0:12.88)	(0:13.32)	(0:12.71)	(0:12.00)		
6	7	A DEVIL'S CHANCE	1	63.2	0:11.66	1:53.57 [6]	1:38.99 [5]	1:27.08 [5]	1:15.42 [5]	1:02.76 [5]	0:49.43 [4]	0:36.69 [4]	0:36.69	-1
		Matthew Powell		1400m	1400m	(0:14.58)	(0:11.91)	(0:11.66)	(0:12.66)	(0:13.33)	(0:12.74)	(0:11.97)		
7	9	SEA KISSED	4	62.3	0:11.78	1:53.75 [7]	1:38.92 [6]	1:27.05 [7]	1:15.27 [7]	1:02.63 [7]	0:49.58 [6]	0:36.96 [6]	0:36.96	+0
		Adin Thompson		1400m	1400m	(0:14.83)	(0:11.87)	(0:11.78)	(0:12.64)	(0:13.05)	(0:12.62)	(0:12.45)		
8	3	MOONLIGHT COWBOY	5	62.3	0:11.88	1:53.85 [8]	1:38.92 [7]	1:26.85 [8]	1:14.97 [8]	1:02.48 [8]	0:49.28 [8]	0:36.64 [8]	0:36.64	+6
		Andrew Spinks		1400m	1400m	(0:14.93)	(0:12.07)	(0:11.88)	(0:12.49)	(0:13.20)	(0:12.64)	(0:12.13)		

Scratched: Newmarket Miss (#5)

Report Created: Sun 22 January 2023 14:13 GMT+ (Note: Timing is based on position data)

- [] Ranking at each section and finish
- -:--- No data available at this section

NA No data available

SCN Saddle cloth number

DNF Did not finish

DNT Did not track



Page 1/10



Race 3: BUTLER MCDERMOTT LAWYERS Maiden Handicap - 1800m

22 January 2023 - 13:55



Track Rating: Good 4, Weather: Fine, Rail Position: +9m Entire Course

Section Field		5				400m 0:23.87 (0:11.71)	200m 0:12.16 (0:12.16)			Last 600m 0:35.85	
Rank	TAE	3 Horse/Jockey	Barrier	Top Speed [km/h]	Fastest Section			Margin			Distance Travelled [m]
1	2	ENVIABLE	7	64.7	0:11.59	0:23.56 [3]	0:11.93 [4]	1:52.32		0:35.40	
		Ben Thompson		1400m	1400m	(0:11.63)	(0:11.93)				
2	1	KATDEEL	2	65.6	0:11.53	0:23.78 [2]	0:12.20 [2]	0.5L		0:35.78	-4
		James Orman		1600m	1600m	(0:11.58)	(0:12.20)				
3	8	O'CALLOGHAN	8	65.6	0:11.71	0:24.19 [1]	0:12.48 [1]	1.5L		0:36.17	+2
		Nikita Beriman		Overall	1400m	(0:11.71)	(0:12.48)				
4	6	OUTA TAORMINA	9	64.0	0:11.42	0:23.76 [6]	0:12.34 [3]	1.6L		0:35.56	+2
		Micheal Hellyer		1400m	400m	(0:11.42)	(0:12.34)				
5	4	NGOZI	3	64.4	0:11.76	0:24.74 [4]	0:12.71 [6]	6.1L		0:36.74	+3
		Samantha Collett		1400m	1400m	(0:12.03)	(0:12.71)				
6	7	A DEVIL'S CHANCE	1	63.2	0:11.66	0:24.72 [5]	0:12.73 [5]	6.6L		0:36.69	-1
		Matthew Powell		1400m	1400m	(0:11.99)	(0:12.73)				
7	9	SEA KISSED	4	62.3	0:11.78	0:24.51 [8]	0:12.62 [8]	7.6L		0:36.96	+0
		Adin Thompson		1400m	1400m	(0:11.89)	(0:12.62)				
8	3	MOONLIGHT COWBOY	5	62.3	0:11.88	0:24.51 [7]	0:12.54 [7]	8.1L		0:36.64	+6
		Andrew Spinks		1400m	1400m	(0:11.97)	(0:12.54)				

Scratched: Newmarket Miss (#5)

Report Created: Sun 22 January 2023 14:13 GMT+ (Note: Timing is based on position data)

- [] Ranking at each section and finish
- -:--- No data available at this section

NA No data available

SCN Saddle cloth number

DNF Did not finish

DNT Did not track



Page 2/10

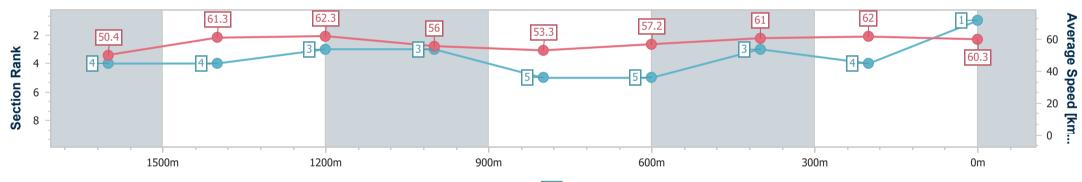
Horse/Jockey Name	Enviable
Final Rank	1
Fastest Section Time (Section)	0:11.59 (1400m)
Top Speed [km/h] (Section)	64.7 (1400m)
Race State	Finished

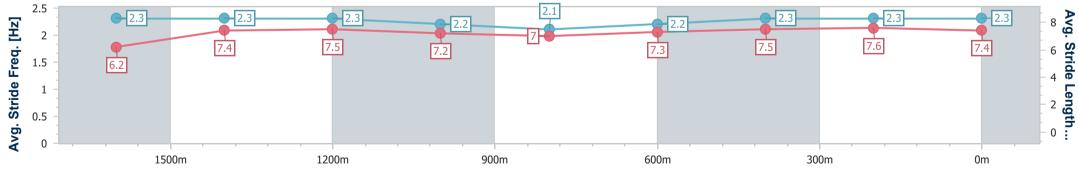
Race 3: BUTLER MCDERMOTT LAWYERS Maiden Handicap - 1800m



22 January 2023 - 13:55 Track Rating: Good 4, Weather: Fine, Rail Position: +9m Entire Course

Section	Overall	1600m	1400m	1200m	1000m	800m	600m	400m	200m		
Section Times	1:52.32 [1] (0:14.41)	1:37.91 [4] (0:11.78)	1:26.13 [4] (0:11.59)	1:14.54 [3] (0:12.87)	1:01.67 [3] (0:13.59)	0:48.08 [5] (0:12.68)	0:35.40 [5] (0:11.84)	0:23.56 [3] (0:11.63)	0:11.93 [4] (0:11.93)		
Average Speed [km/h]	50.4	61.3	62.3	56.0	53.3	57.2	61.0	62.0	60.3		
Top Speed [km/h]	61.0	62.9	64.7	58.2	54.1	60.0	61.6	62.9	61.7		
Avg. Dist. to Rail [m]	4.4	1.3	1.3	1.7	2.2	1.5	0.5	0.8	3.3		
Avg. Stride Freq. [Hz]	2.3	2.3	2.3	2.2	2.1	2.2	2.3	2.3	2.3		
Avg. Stride Length [m]	6.2	7.4	7.5	7.2	7.0	7.3	7.5	7.6	7.4		





Report Created: Sun 22 January 2023 14:13 GMT+10

[] Ranking at each section and finish

-:--- No data available at this section

NA No data available



Page 3/10

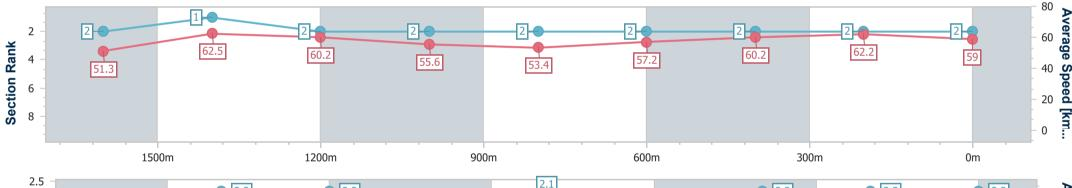
Horse/Jockey Name	Katdeel
Final Rank	2
Fastest Section Time (Section)	0:11.53 (1600m)
Top Speed [km/h] (Section)	65.6 (1600m)
Race State	Finished

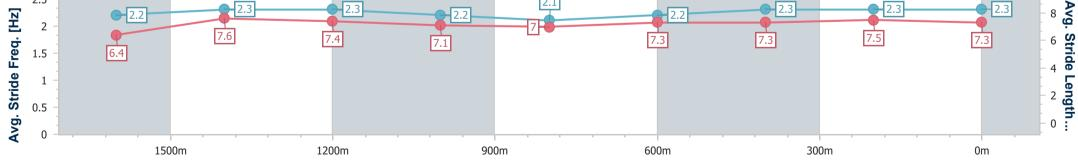
Race 3: BUTLER MCDERMOTT LAWYERS Maiden Handicap - 1800m



22 January 2023 - 13:55 Track Rating: Good 4, Weather: Fine, Rail Position: +9m Entire Course

Section	Overall	1600m	1400m	1200m	1000m	800m	600m	400m	200m		
Section Times	1:52.44 [2] (0:13.97)	1:38.47 [2] (0:11.53)	1:26.94 [1] (0:11.99)	1:14.95 [2] (0:12.97)	1:01.98 [2] (0:13.55)	0:48.43 [2] (0:12.65)	0:35.78 [2] (0:12.00)	0:23.78 [2] (0:11.58)	0:12.20 [2] (0:12.20)		
Average Speed [km/h]	51.3	62.5	60.2	55.6	53.4	57.2	60.2	62.2	59.0		
Top Speed [km/h]	62.2	65.6	64.7	57.1	56.0	61.1	62.2	63.0	61.8		
Avg. Dist. to Rail [m]	0.8	0.5	1.1	2.0	2.0	1.2	0.6	0.6	0.8		
Avg. Stride Freq. [Hz]	2.2	2.3	2.3	2.2	2.1	2.2	2.3	2.3	2.3		
Avg. Stride Length [m]	6.4	7.6	7.4	7.1	7.0	7.3	7.3	7.5	7.3		





Report Created: Sun 22 January 2023 14:13 GMT+10

[] Ranking at each section and finish

-:--- No data available at this section

NA No data available



Page 4/10

Horse/Jockey Name	O'calloghan
Final Rank	3
Fastest Section Time (Section)	0:11.71 (1400m)
Top Speed [km/h] (Section)	65.6 (Overall)
Race State	Finished

1200m



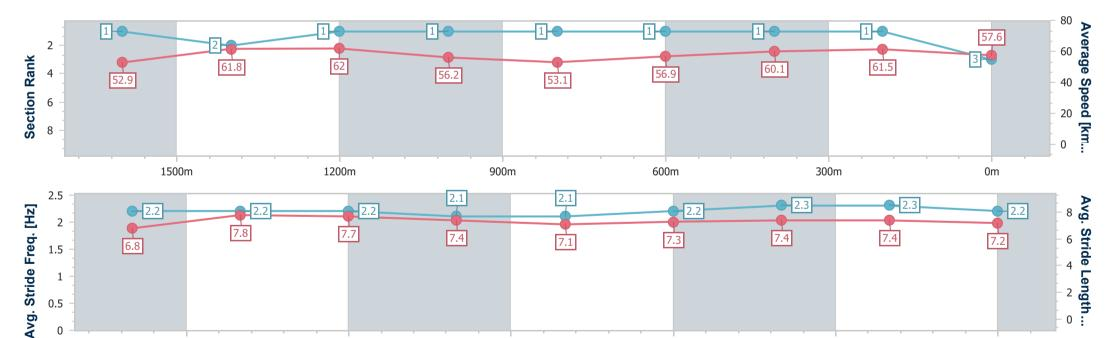
Race 3: BUTLER MCDERMOTT LAWYERS Maiden Handicap - 1800m



22 January 2023 - 13:55 Track Rating: Good 4, Weather: Fine, Rail Position: +9m Entire Course

300m

Section	Overall	1600m	1400m	1200m	1000m	800m	600m	400m	200m		
Section Times	1:52.64 [3] (0:13.82)	1:38.82 [1] (0:11.72)	1:27.10 [2] (0:11.71)	1:15.39 [1] (0:12.85)	1:02.54 [1] (0:13.63)	0:48.91 [1] (0:12.74)	0:36.17 [1] (0:11.98)	0:24.19 [1] (0:11.71)	0:12.48 [1] (0:12.48)		
Average Speed [km/h]	52.9	61.8	62.0	56.2	53.1	56.9	60.1	61.5	57.6		
Top Speed [km/h]	65.6	64.6	64.3	58.9	54.9	59.6	61.2	62.8	60.1		
Avg. Dist. to Rail [m]	6.5	2.9	3.2	2.6	2.2	1.2	0.3	0.8	0.4		
Avg. Stride Freq. [Hz]	2.2	2.2	2.2	2.1	2.1	2.2	2.3	2.3	2.2		
Avg. Stride Length [m]	6.8	7.8	7.7	7.4	7.1	7.3	7.4	7.4	7.2		



600m

900m

Report Created: Sun 22 January 2023 14:13 GMT+10

1500m

[] Ranking at each section and finish

-:--- No data available at this section

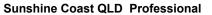
NA No data available



0m

Page 5/10

Horse/Jockey Name	Outa Taormina
Final Rank	4
Fastest Section Time (Section)	0:11.42 (400m)
Top Speed [km/h] (Section)	64.0 (1400m)
Race State	Finished

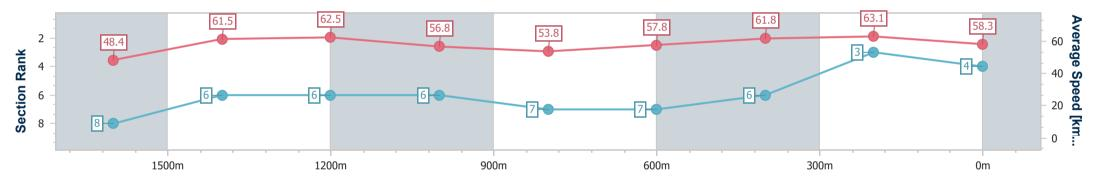


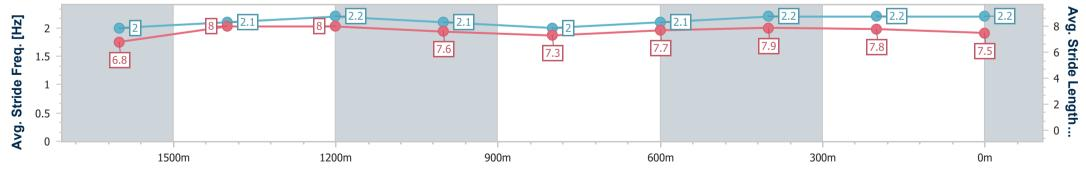
Race 3: BUTLER MCDERMOTT LAWYERS Maiden Handicap - 1800m



22 January 2023 - 13:55 Track Rating: Good 4, Weather: Fine, Rail Position: +9m Entire Course

Section	Overall	1600m	1400m	1200m	1000m	800m	600m	400m	200m		
Section Times	1:52.65 [4] (0:14.99)	1:37.66 [8] (0:11.74)	1:25.92 [6] (0:11.59)	1:14.33 [6] (0:12.68)	1:01.65 [6] (0:13.48)	0:48.17 [7] (0:12.61)	0:35.56 [7] (0:11.80)	0:23.76 [6] (0:11.42)	0:12.34 [3] (0:12.34)		
Average Speed [km/h]	48.4	61.5	62.5	56.8	53.8	57.8	61.8	63.1	58.3		
Top Speed [km/h]	60.3	62.3	64.0	62.2	55.4	60.1	63.4	63.9	61.0		
Avg. Dist. to Rail [m]	5.6	1.4	1.7	2.2	2.3	2.0	2.1	3.3	4.6		
Avg. Stride Freq. [Hz]	2.0	2.1	2.2	2.1	2.0	2.1	2.2	2.2	2.2		
Avg. Stride Length [m]	6.8	8.0	8.0	7.6	7.3	7.7	7.9	7.8	7.5		





Report Created: Sun 22 January 2023 14:13 GMT+10

[] Ranking at each section and finish

-:--- No data available at this section

NA No data available



Page 6/10

Horse/Jockey Name	Ngozi
Final Rank	5
Fastest Section Time (Section)	0:11.76 (1400m)
Top Speed [km/h] (Section)	64.4 (1400m)
Race State	Finished

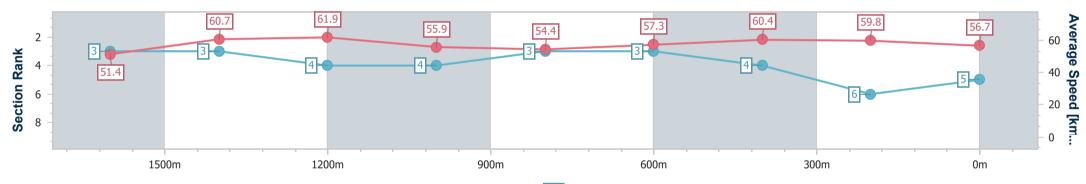
Sunshine Coast QLD Professional

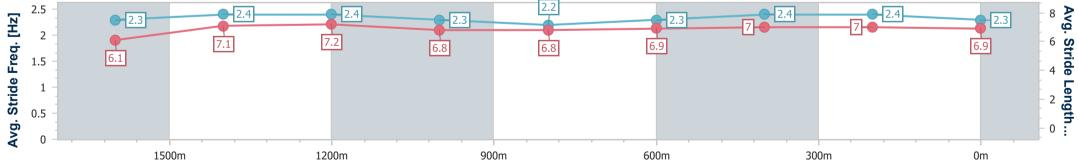
Race 3: BUTLER MCDERMOTT LAWYERS Maiden Handicap -1800m



22 January 2023 - 13:55 Track Rating: Good 4, Weather: Fine, Rail Position: +9m Entire Course

Section	Overall	1600m	1400m	1200m	1000m	800m	600m	400m	200m		
Section Times	1:53.46 [5] (0:14.12)	1:39.34 [3] (0:11.93)	1:27.41 [3] (0:11.76)	1:15.65 [4] (0:12.88)	1:02.77 [4] (0:13.32)	0:49.45 [3] (0:12.71)	0:36.74 [3] (0:12.00)	0:24.74 [4] (0:12.03)	0:12.71 [6] (0:12.71)		
Average Speed [km/h]	51.4	60.7	61.9	55.9	54.4	57.3	60.4	59.8	56.7		
Top Speed [km/h]	63.2	63.9	64.4	57.4	55.6	60.2	61.1	61.3	57.7		
Avg. Dist. to Rail [m]	3.3	2.4	3.5	3.2	2.3	2.0	1.0	0.8	1.4		
Avg. Stride Freq. [Hz]	2.3	2.4	2.4	2.3	2.2	2.3	2.4	2.4	2.3		
Avg. Stride Length [m]	6.1	7.1	7.2	6.8	6.8	6.9	7.0	7.0	6.9		





Report Created: Sun 22 January 2023 14:13 GMT+10

Ranking at each section and finish 11

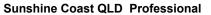
No data available at this section -0----

No data available NA



Page 7/10

Horse/Jockey Name	A Devil's Chance
Final Rank	6
Fastest Section Time (Section)	0:11.66 (1400m)
Top Speed [km/h] (Section)	63.2 (1400m)
Race State	Finished

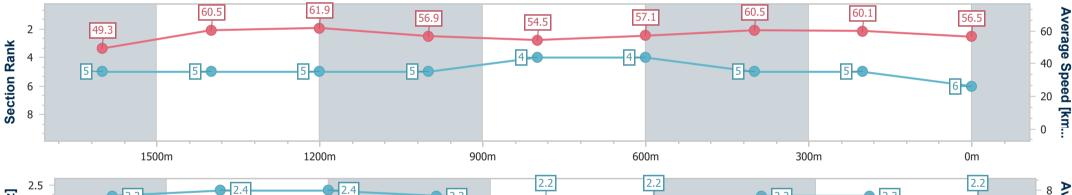


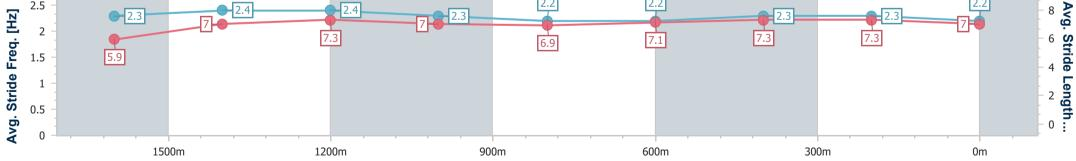
Race 3: BUTLER MCDERMOTT LAWYERS Maiden Handicap -1800m



22 January 2023 - 13:55 Track Rating: Good 4, Weather: Fine, Rail Position: +9m Entire Course

Section	Overall	1600m	1400m	1200m	1000m	800m	600m	400m	200m	
Section Times	1:53.57 [6] (0:14.58)	1:38.99 [5] (0:11.91)	1:27.08 [5] (0:11.66)	1:15.42 [5] (0:12.66)	1:02.76 [5] (0:13.33)	0:49.43 [4] (0:12.74)	0:36.69 [4] (0:11.97)	0:24.72 [5] (0:11.99)	0:12.73 [5] (0:12.73)	
Average Speed [km/h]	49.3	60.5	61.9	56.9	54.5	57.1	60.5	60.1	56.5	
Top Speed [km/h]	60.3	62.5	63.2	61.2	55.9	59.4	61.7	60.5	59.1	
Avg. Dist. to Rail [m]	0.7	0.9	1.4	2.1	3.0	1.8	1.2	2.7	3.1	
Avg. Stride Freq. [Hz]	2.3	2.4	2.4	2.3	2.2	2.2	2.3	2.3	2.2	
Avg. Stride Length [m]	5.9	7.0	7.3	7.0	6.9	7.1	7.3	7.3	7.0	





Report Created: Sun 22 January 2023 14:13 GMT+10

Ranking at each section and finish 11

No data available at this section -0----

No data available NA



Page 8/10

Horse/Jockey Name	Sea Kissed
Final Rank	7
Fastest Section Time (Section)	0:11.78 (1400m)
Top Speed [km/h] (Section)	62.3 (1400m)
Race State	Finished

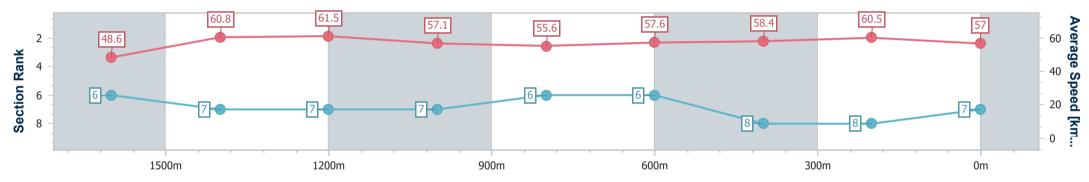
Sunshine Coast QLD Professional

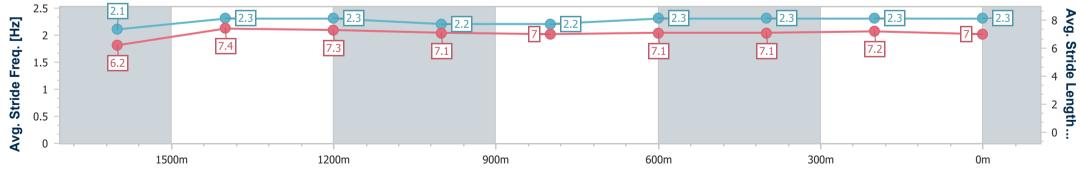
Race 3: BUTLER MCDERMOTT LAWYERS Maiden Handicap -1800m



22 January 2023 - 13:55 Track Rating: Good 4, Weather: Fine, Rail Position: +9m Entire Course

Section	Overall	1600m	1400m	1200m	1000m	800m	600m	400m	200m		
Section Times	1:53.75 [7] (0:14.83)	1:38.92 [6] (0:11.87)	1:27.05 [7] (0:11.78)	1:15.27 [7] (0:12.64)	1:02.63 [7] (0:13.05)	0:49.58 [6] (0:12.62)	0:36.96 [6] (0:12.45)	0:24.51 [8] (0:11.89)	0:12.62 [8] (0:12.62)		
Average Speed [km/h]	48.6	60.8	61.5	57.1	55.6	57.6	58.4	60.5	57.0		
Top Speed [km/h]	60.8	61.3	62.3	61.9	58.2	59.4	60.3	61.9	59.3		
Avg. Dist. to Rail [m]	2.5	1.0	2.1	3.3	3.0	1.6	1.7	2.1	1.3		
Avg. Stride Freq. [Hz]	2.1	2.3	2.3	2.2	2.2	2.3	2.3	2.3	2.3		
Avg. Stride Length [m]	6.2	7.4	7.3	7.1	7.0	7.1	7.1	7.2	7.0		





Report Created: Sun 22 January 2023 14:13 GMT+10

Ranking at each section and finish []

No data available at this section (-1) = (-1) = (-1) = (-1) = (-1) = (-1) = (-1) = (-1) = (-1) = (-1) = (-1) = (-1) = (-1) = (-1) = (-1) = (-1) = (-1) = (-1) = (-1) = (-1) = (-1) = (-1) = (-1) = (-1) = (-1) = (-1) = (-1) = (-1) = (-1) = (-1) = (-1) = (-1) = (-1) = (-1) = (-1) = (-1) = (-1) = (-1) = (-1) = (-1) = (-1) = (-1) = (-1) = (-1) = (-1) = (-1) = (-1) = (-1) = (-1) = (-1) = (-1) = (-1) = (-1) = (-1) = (-1) = (-1) = (-1) = (-1) = (-1) = (-1) = (-1) = (-1) = (-1) = (-1) = (-1) = (-1) = (-1) = (-1) = (-1) = (-1) = (-1) = (-1) = (-1) = (-1) = (-1) = (-1) = (-1) = (-1) = (-1) = (-1) = (-1) = (-1) = (-1) = (-1) = (-1) = (-1) = (-1) = (-1) = (-1) = (-1) = (-1) = (-1) = (-1) = (-1) = (-1) = (-1) = (-1) = (-1) = (-1) = (-1) = (-1) = (-1) = (-1) = (-1) = (-1) = (-1) = (-1) = (-1) = (-1) = (-1) = (-1) = (-1) = (-1) = (-1) = (-1) = (-1) = (-1) = (-1) = (-1) = (-1) = (-1) = (-1) = (-1) = (-1) = (-1) = (-1) = (-1) = (-1) = (-1) = (-1) = (-1) = (-1) = (-1) = (-1) = (-1) = (-1) = (-1) = (-1) = (-1) = (-1) = (-1) = (-1) = (-1) = (-1) = (-1) = (-1) = (-1) = (-1) = (-1) = (-1) = (-1) = (-1) = (-1) = (-1) = (-1) = (-1) = (-1) = (-1) = (-1) = (-1) = (-1) = (-1) = (-1) = (-1) = (-1) = (-1) = (-1) = (-1) = (-1) = (-1) = (-1) = (-1) = (-1) = (-1) = (-1) = (-1) = (-1) = (-1) = (-1) = (-1) = (-1) = (-1) = (-1) = (-1) = (-1) = (-1) = (-1) = (-1) = (-1) = (-1) = (-1) = (-1) = (-1) = (-1) = (-1) = (-1) = (-1) = (-1) = (-1) = (-1) = (-1) = (-1) = (-1) = (-1) = (-1) = (-1) = (-1) = (-1) = (-1) = (-1) = (-1) = (-1) = (-1) = (-1) = (-1) = (-1) = (-1) = (-1) = (-1) = (-1) = (-1) = (-1) = (-1) = (-1) = (-1) = (-1) = (-1) = (-1) = (-1) = (-1) = (-1) = (-1) = (-1) = (-1) = (-1) = (-1) = (-1) = (-1) = (-1) = (-1) = (-1) = (-1) = (-1) = (-1) = (-1) = (-1) = (-1) = (-1) = (-1) = (-1) = (-1) = (-1) = (-1) = (-1) = (-1) = (-1) = (-1) = (-1) = (-1) = (-1) = (-1) = (-1) = (-1) = (-1) = (-1) = (-1) = (-1) = (-1) = (-1) = (-1) = (-1) = (-1) = (-1) = (-1) = (-1) = (-1) = (-1) = (-1) = (-1) = (-1) = (-1) = (-1) = (-1) = (-1) = (-1) = (-1) = (-1) = (-1) = (-1) = (-1) = (-1) = (-1) =

No data available NA



Page 9/10

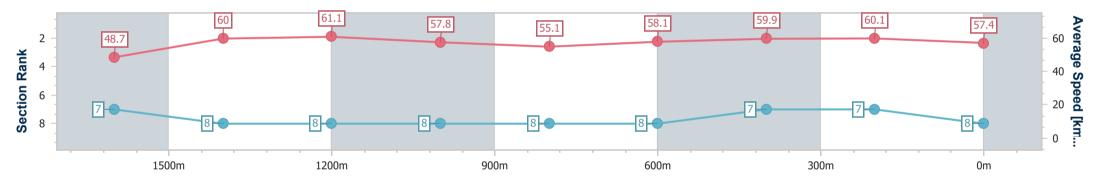
Horse/Jockey Name	Moonlight Cowboy
Final Rank	8
Fastest Section Time (Section)	0:11.88 (1400m)
Top Speed [km/h] (Section)	62.3 (1400m)
Race State	Finished

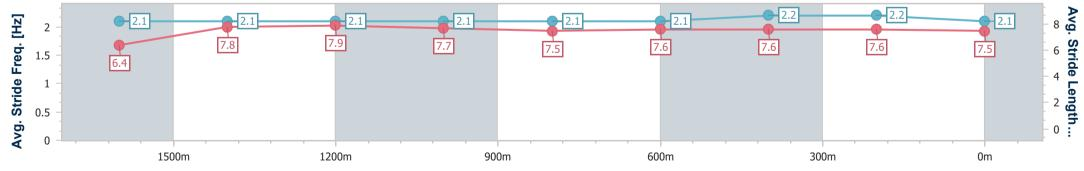
Race 3: BUTLER MCDERMOTT LAWYERS Maiden Handicap - 1800m



22 January 2023 - 13:55 Track Rating: Good 4, Weather: Fine, Rail Position: +9m Entire Course

Section	Overall	1600m	1400m	1200m	1000m	800m	600m	400m	200m		
Section Times	1:53.85 [8] (0:14.93)	1:38.92 [7] (0:12.07)	1:26.85 [8] (0:11.88)	1:14.97 [8] (0:12.49)	1:02.48 [8] (0:13.20)	0:49.28 [8] (0:12.64)	0:36.64 [8] (0:12.13)	0:24.51 [7] (0:11.97)	0:12.54 [7] (0:12.54)		
Average Speed [km/h]	48.7	60.0	61.1	57.8	55.1	58.1	59.9	60.1	57.4		
Top Speed [km/h]	59.7	61.3	62.3	61.7	57.9	59.3	60.8	60.9	59.1		
Avg. Dist. to Rail [m]	4.6	2.6	2.8	2.7	2.9	3.5	1.7	0.5	0.6		
Avg. Stride Freq. [Hz]	2.1	2.1	2.1	2.1	2.1	2.1	2.2	2.2	2.1		
Avg. Stride Length [m]	6.4	7.8	7.9	7.7	7.5	7.6	7.6	7.6	7.5		





Report Created: Sun 22 January 2023 14:13 GMT+10

[] Ranking at each section and finish

-:--- No data available at this section

NA No data available



Page 10/10