

Race 8: BOOK YOUR CORPORATE EVENTS AT IEEC Colts, Geldings & Entires RATINGS BAND 0 - 58 Handicap - 1500m

02 February 2023 - 17:40



Track Rating: Good 4, Weather: fine, Rail Position: True Entire Course

Section Field						Overall 1:30.89 (0:08.22)	1400m 1:22.67 (0:11.31)	1200m 1:11.36 (0:11.61)	1000m 0:59.75 (0:11.98)	800m 0:47.77 (0:11.87)	600m 0:35.90 (0:11.76)	400m 0:24.14 (0:11.90)	Last 600m 0:35.90	
Rank	TAB	Horse/Jockey	Barrier	Top Speed [km/h]	Fastest Section									Distance Travelled [m]
1	6	STORMTROOPER	6	64.8	0:08.22	1:30.89 [1]	1:22.67 [1]	1:11.36 [1]	0:59.75 [1]	0:47.77 [1]	0:35.90 [1]	0:24.14 [1]	0:35.90	
		Sariah Champkin		1400m	Overall	(0:08.22)	(0:11.31)	(0:11.61)	(0:11.98)	(0:11.87)	(0:11.76)	(0:11.90)		
2	1	GAUNTLET	3	65.0	0:08.45	1:30.94 [2]	1:22.49 [4]	1:11.00 [3]	0:59.46 [2]	0:47.41 [2]	0:35.57 [2]	0:23.76 [2]	0:35.57	-3
		James Orman		1200m	Overall	(0:08.45)	(0:11.49)	(0:11.54)	(0:12.05)	(0:11.84)	(0:11.81)	(0:11.76)		
3	13	ART HEIST	12	64.5	0:08.66	1:31.43 [3]	1:22.77 [5]	1:11.10 [6]	0:59.50 [6]	0:47.45 [6]	0:35.59 [6]	0:24.04 [4]	0:35.59	-2
		Craig Robertson		1200m	Overall	(0:08.66)	(0:11.67)	(0:11.60)	(0:12.05)	(0:11.86)	(0:11.55)	(0:11.80)		
4	7	HERECUM DA DRUMS	10	64.6	0:08.84	1:31.52 [4]	1:22.68 [7]	1:11.06 [7]	0:59.43 [7]	0:47.36 [7]	0:35.43 [7]	0:23.81 [7]	0:35.43	+0
		Taylor Marshall		1200m	Overall	(0:08.84)	(0:11.62)	(0:11.63)	(0:12.07)	(0:11.93)	(0:11.62)	(0:11.79)		
5	10	MOUNT PADRAO	4	64.6	0:08.25	1:31.54 [5]	1:23.29 [2]	1:11.65 [4]	1:00.12 [3]	0:48.14 [3]	0:36.37 [3]	0:24.48 [3]	0:36.37	+1
		Micheal Hellyer		1200m	Overall	(0:08.25)	(0:11.64)	(0:11.53)	(0:11.98)	(0:11.77)	(0:11.89)	(0:12.01)		
6	12	BEAT IT	8	64.0	0:08.64	1:32.22 [6]	1:23.58 [6]	1:11.96 [5]	1:00.38 [5]	0:48.35 [5]	0:36.52 [5]	0:24.75 [5]	0:36.52	+0
		Jason Taylor		1400m	Overall	(0:08.64)	(0:11.62)	(0:11.58)	(0:12.03)	(0:11.83)	(0:11.77)	(0:12.28)		
7	2	TEXAS HOLD'EM	2	62.8	0:08.86	1:32.23 [7]	1:23.37 [8]	1:11.46 [9]	0:59.74 [9]	0:47.55 [9]	0:35.73 [9]	0:24.02 [9]	0:35.73	-1
		Tegan Harrison		600m	Overall	(0:08.86)	(0:11.91)	(0:11.72)	(0:12.19)	(0:11.82)	(0:11.71)	(0:11.95)		
8	8	CONISMO	1	63.9	0:08.89	1:32.44 [8]	1:23.55 [9]	1:11.88 [8]	1:00.29 [8]	0:48.14 [8]	0:36.27 [8]	0:24.58 [8]	0:36.27	-1
		Rikki Jamieson		1200m	Overall	(0:08.89)	(0:11.67)	(0:11.59)	(0:12.15)	(0:11.87)	(0:11.69)	(0:12.21)		
9	11	JUDICATOR	9	64.1	0:08.37	1:32.68 [9]	1:24.31 [3]	1:12.89 [2]	1:01.08 [4]	0:48.99 [4]	0:37.04 [4]	0:25.11 [6]	0:37.04	-1
		Karl Zechner		1400m	Overall	(0:08.37)	(0:11.42)	(0:11.81)	(0:12.09)	(0:11.95)	(0:11.93)	(0:12.46)		

Scratched: Thunder Moon (#3), Bulsara (#4), Epauvescent (#5), Edge Of Darkness (#9), Got The Lot (#14)

Report Created: Thu 2 February 2023 18:05 GMT+ (Note: Timing is based on position data)

[] Ranking at each section and finish .:-..- No data available at this section

NA No data available

SCN Saddle cloth number
DNF Did not finish
DNT Did not track





Race 8: BOOK YOUR CORPORATE EVENTS AT IEEC Colts, Geldings & Entires RATINGS BAND 0 - 58 Handicap - 1500m

02 February 2023 - 17:40



Track Rating: Good 4, Weather: fine, Rail Position: True Entire Course

Section	200m	Last 600m
Field Times	0:12.24	0:35.90
	(0:12.24)	

Rank	TAB	B Horse/Jockey	Barrier	Top Speed [km/h]	Fastest Section		Margin		Distance Travelled [m]
1	6	STORMTROOPER	6	64.8	0:08.22	0:12.24 [1]	1:30.89	0:35.90	
		Sariah Champkin		1400m	Overall	(0:12.24)			
2	1	GAUNTLET	3	65.0	0:08.45	0:12.00 [2]	0.2L	0:35.57	-3
		James Orman		1200m	Overall	(0:12.00)			
3	13	ART HEIST	12	64.5	0:08.66	0:12.24 [4]	3L	0:35.59	-2
		Craig Robertson		1200m	Overall	(0:12.24)			
4	7	HERECUM DA DRUMS	10	64.6	0:08.84	0:12.02 [5]	3.4L	0:35.43	+0
		Taylor Marshall		1200m	Overall	(0:12.02)			
5	10	MOUNT PADRAO	4	64.6	0:08.25	0:12.47 [3]	3.6L	0:36.37	+1
		Micheal Hellyer		1200m	Overall	(0:12.47)			
6	12	BEAT IT	8	64.0	0:08.64	0:12.47 [6]	7.4L	0:36.52	+0
		Jason Taylor		1400m	Overall	(0:12.47)			
7	2	TEXAS HOLD'EM	2	62.8	0:08.86	0:12.07 [9]	7.5L	0:35.73	-1
		Tegan Harrison		600m	Overall	(0:12.07)			
8	8	CONISMO	1	63.9	0:08.89	0:12.37 [8]	8.5L	0:36.27	-1
		Rikki Jamieson		1200m	Overall	(0:12.37)			
9	11	JUDICATOR	9	64.1	0:08.37	0:12.65 [7]	9.8L	0:37.04	-1
		Karl Zechner		1400m	Overall	(0:12.65)			

Scratched: Thunder Moon (#3), Bulsara (#4), Epauvescent (#5), Edge Of Darkness (#9), Got The Lot (#14)

Report Created: Thu 2 February 2023 18:05 GMT+ (Note: Timing is based on position data)

[] Ranking at each section and finish .:-..- No data available at this section

No data available at this s

NA

SCN Saddle cloth number
DNF Did not finish
DNT Did not track





Horse/Jockey Name	Stormtrooper
Final Rank	1
Fastest Section Time (Section)	0:08.22 (Overall)
Top Speed [km/h] (Section)	64.8 (1400m)
Race State	Finished

1100m



Ipswich QLD Professional

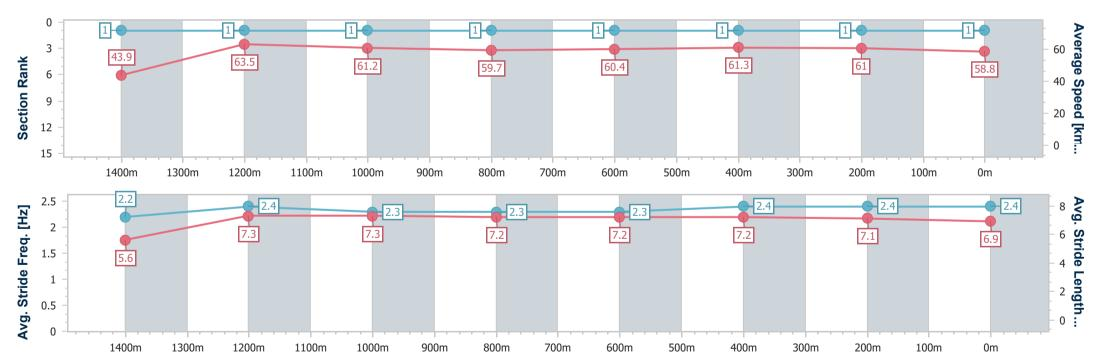
Race 8: BOOK YOUR CORPORATE EVENTS AT IEEC Colts, Geldings & Entires RATINGS BAND 0 - 58 Handicap - 1500m



02 February 2023 - 17:40

Track Rating: Good 4, Weather: fine, Rail Position: True Entire Course

Section	Overall	1400m	1200m	1000m	800m	600m	400m	200m			
Section Times	1:30.89 [1] (0:08.22)	1:22.67 [1] (0:11.31)	1:11.36 [1] (0:11.61)	0:59.75 [1] (0:11.98)	0:47.77 [1] (0:11.87)	0:35.90 [1] (0:11.76)	0:24.14 [1] (0:11.90)	0:12.24 [1] (0:12.24)			
Average Speed [km/h]	43.9	63.5	61.2	59.7	60.4	61.3	61.0	58.8			
Top Speed [km/h]	62.0	64.8	62.3	60.3	60.7	61.8	61.7	60.5			
Avg. Dist. to Rail [m]	4.1	1.2	2.8	2.7	1.2	0.5	2.2	2.4			
Avg. Stride Freq. [Hz]	2.2	2.4	2.3	2.3	2.3	2.4	2.4	2.4			
Avg. Stride Length [m]	5.6	7.3	7.3	7.2	7.2	7.2	7.1	6.9			



700m

800m

Report Created: Thu 2 February 2023 18:05 GMT+10

[] Ranking at each section and finish

No data available at this section -0----

NA No data available



0m



Horse/Jockey Name	Gauntlet
Final Rank	2
Fastest Section Time (Section)	0:08.45 (Overall)
Top Speed [km/h] (Section)	65.0 (1200m)
Race State	Finished



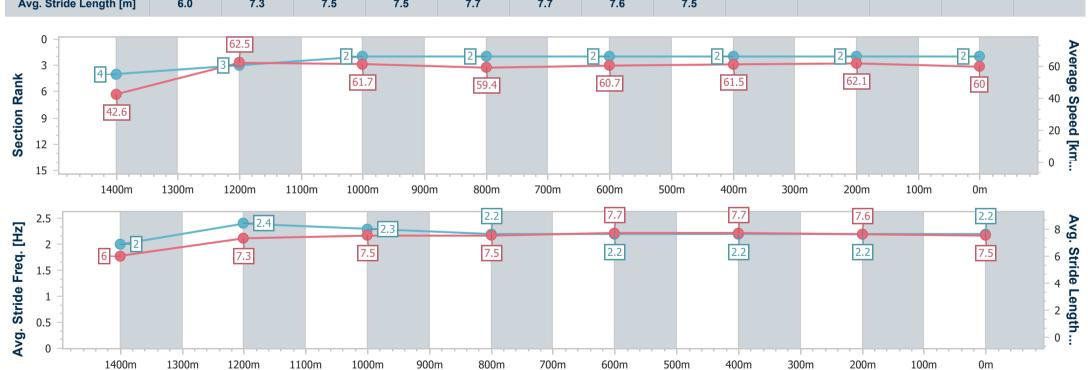
Race 8: BOOK YOUR CORPORATE EVENTS AT IEEC Colts, Geldings & Entires RATINGS BAND 0 - 58 Handicap - 1500m



02 February 2023 - 17:40

Track Rating: Good 4, Weather: fine, Rail Position: True Entire Course

Section	Overall	1400m	1200m	1000m	800m	600m	400m	200m			
Section Times	1:30.94 [2] (0:08.45)	1:22.49 [4] (0:11.49)	1:11.00 [3] (0:11.54)	0:59.46 [2] (0:12.05)	0:47.41 [2] (0:11.84)	0:35.57 [2] (0:11.81)	0:23.76 [2] (0:11.76)	0:12.00 [2] (0:12.00)			
Average Speed [km/h]	42.6	62.5	61.7	59.4	60.7	61.5	62.1	60.0			
Top Speed [km/h]	58.9	64.9	65.0	60.0	61.5	62.0	63.0	61.6			
Avg. Dist. to Rail [m]	1.1	0.9	2.3	2.2	0.7	1.4	4.4	4.7			
Avg. Stride Freq. [Hz]	2.0	2.4	2.3	2.2	2.2	2.2	2.2	2.2			
Avg. Stride Length [m]	6.0	7.3	7.5	7.5	7.7	7.7	7.6	7.5			



Report Created: Thu 2 February 2023 18:05 GMT+10

[] Ranking at each section and finish

-:--- No data available at this section





Horse/Jockey Name	Art Heist
Final Rank	3
Fastest Section Time (Section)	0:08.66 (Overall)
Top Speed [km/h] (Section)	64.5 (1200m)
Race State	Finished



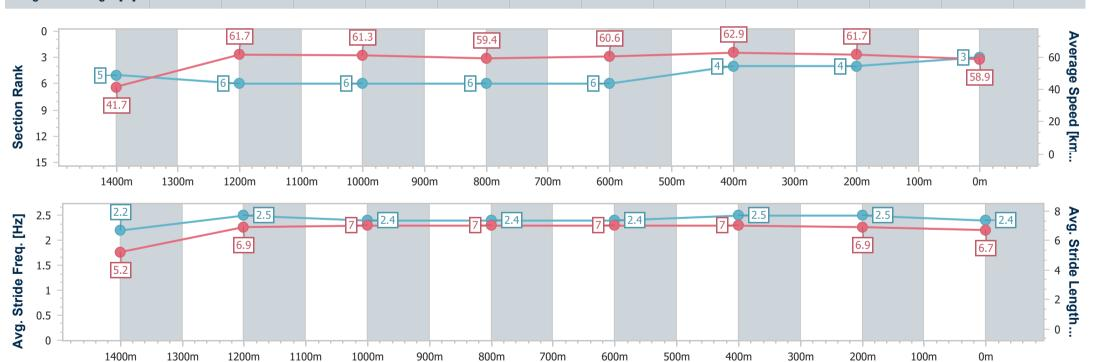
Race 8: BOOK YOUR CORPORATE EVENTS AT IEEC Colts, Geldings & Entires RATINGS BAND 0 - 58 Handicap - 1500m



02 February 2023 - 17:40

Track Rating: Good 4, Weather: fine, Rail Position: True Entire Course

Section	Overall	1400m	1200m	1000m	800m	600m	400m	200m			
Section Times	1:31.43 [3] (0:08.66)	1:22.77 [5] (0:11.67)	1:11.10 [6] (0:11.60)	0:59.50 [6] (0:12.05)	0:47.45 [6] (0:11.86)	0:35.59 [6] (0:11.55)	0:24.04 [4] (0:11.80)	0:12.24 [4] (0:12.24)			
Average Speed [km/h]	41.7	61.7	61.3	59.4	60.6	62.9	61.7	58.9			
Top Speed [km/h]	57.7	63.3	64.5	60.0	63.0	64.3	62.6	60.9			
Avg. Dist. to Rail [m]	7.5	1.4	3.0	2.2	0.8	2.3	4.2	6.5			
Avg. Stride Freq. [Hz]	2.2	2.5	2.4	2.4	2.4	2.5	2.5	2.4			
Avg. Stride Length [m]	5.2	6.9	7.0	7.0	7.0	7.0	6.9	6.7			



Report Created: Thu 2 February 2023 18:05 GMT+10

[] Ranking at each section and finish

-:--- No data available at this section





Horse/Jockey Name	Herecum da Drums
Final Rank	4
Fastest Section Time (Section)	0:08.84 (Overall)
Top Speed [km/h] (Section)	64.6 (1200m)
Race State	Finished



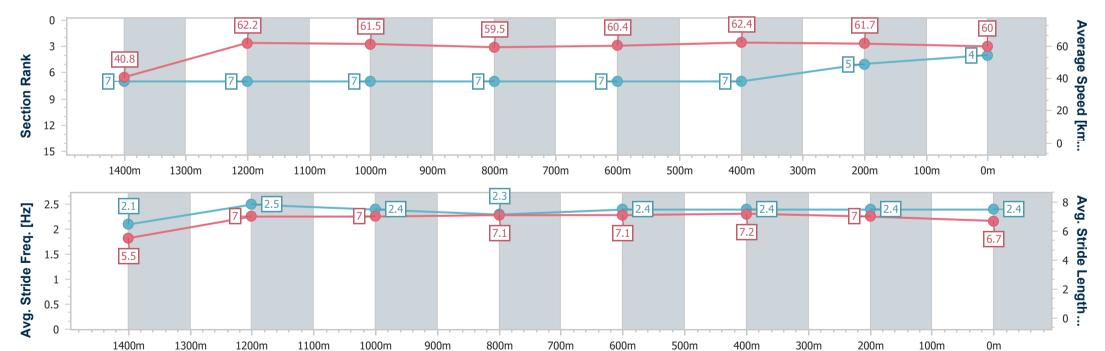
Race 8: BOOK YOUR CORPORATE EVENTS AT IEEC Colts, Geldings & Entires RATINGS BAND 0 - 58 Handicap - 1500m



02 February 2023 - 17:40

Track Rating: Good 4, Weather: fine, Rail Position: True Entire Course

Section	Overall	1400m	1200m	1000m	800m	600m	400m	200m			
Section Times	1:31.52 [4] (0:08.84)	1:22.68 [7] (0:11.62)	1:11.06 [7] (0:11.63)	0:59.43 [7] (0:12.07)	0:47.36 [7] (0:11.93)	0:35.43 [7] (0:11.62)	0:23.81 [7] (0:11.79)	0:12.02 [5] (0:12.02)			
Average Speed [km/h]	40.8	62.2	61.5	59.5	60.4	62.4	61.7	60.0			
Top Speed [km/h]	58.6	63.8	64.6	60.5	62.4	62.9	62.1	61.7			
Avg. Dist. to Rail [m]	5.7	0.8	1.6	1.2	0.7	1.9	3.5	5.1			
Avg. Stride Freq. [Hz]	2.1	2.5	2.4	2.3	2.4	2.4	2.4	2.4			
Avg. Stride Length [m]	5.5	7.0	7.0	7.1	7.1	7.2	7.0	6.7			



Report Created: Thu 2 February 2023 18:05 GMT+10

[] Ranking at each section and finish

-:--- No data available at this section





Horse/Jockey Name	Mount Padrao
Final Rank	5
Fastest Section Time (Section)	0:08.25 (Overall)
Top Speed [km/h] (Section)	64.6 (1200m)
Race State	Finished



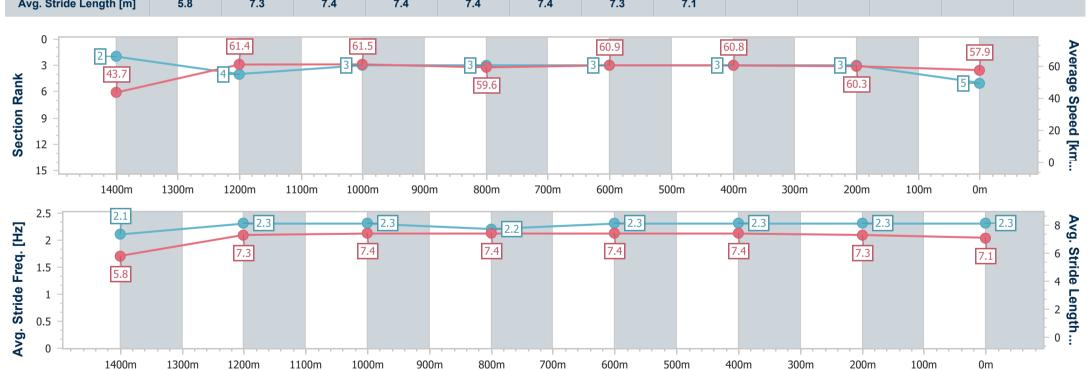
Race 8: BOOK YOUR CORPORATE EVENTS AT IEEC Colts, Geldings & Entires RATINGS BAND 0 - 58 Handicap - 1500m



02 February 2023 - 17:40

Track Rating: Good 4, Weather: fine, Rail Position: True Entire Course

Section	Overall	1400m	1200m	1000m	800m	600m	400m	200m			
Section Times	1:31.54 [5] (0:08.25)	1:23.29 [2] (0:11.64)	1:11.65 [4] (0:11.53)	1:00.12 [3] (0:11.98)	0:48.14 [3] (0:11.77)	0:36.37 [3] (0:11.89)	0:24.48 [3] (0:12.01)	0:12.47 [3] (0:12.47)			
Average Speed [km/h]	43.7	61.4	61.5	59.6	60.9	60.8	60.3	57.9			
Top Speed [km/h]	60.2	64.5	64.6	60.5	61.5	61.3	61.2	59.9			
Avg. Dist. to Rail [m]	3.1	1.6	3.8	3.5	1.1	0.9	2.1	3.6			
Avg. Stride Freq. [Hz]	2.1	2.3	2.3	2.2	2.3	2.3	2.3	2.3			
Avg. Stride Length [m]	5.8	7.3	7.4	7.4	7.4	7.4	7.3	7.1			



Report Created: Thu 2 February 2023 18:05 GMT+10

[] Ranking at each section and finish

-:--- No data available at this section





Horse/Jockey Name	Beat It
Final Rank	6
Fastest Section Time (Section)	0:08.64 (Overall)
Top Speed [km/h] (Section)	64.0 (1400m)
Race State	Finished



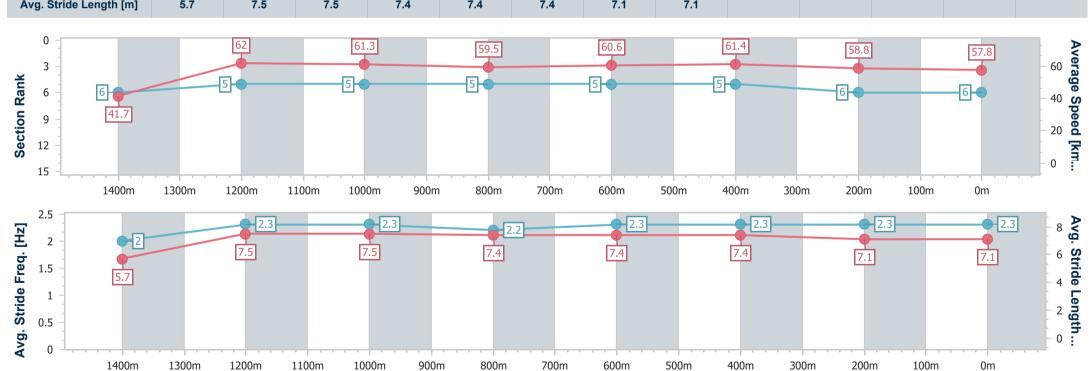
Race 8: BOOK YOUR CORPORATE EVENTS AT IEEC Colts, Geldings & Entires RATINGS BAND 0 - 58 Handicap - 1500m



02 February 2023 - 17:40

Track Rating: Good 4, Weather: fine, Rail Position: True Entire Course

Section	Overall	1400m	1200m	1000m	800m	600m	400m	200m			
Section Times	1:32.22 [6] (0:08.64)	1:23.58 [6] (0:11.62)	1:11.96 [5] (0:11.58)	1:00.38 [5] (0:12.03)	0:48.35 [5] (0:11.83)	0:36.52 [5] (0:11.77)	0:24.75 [5] (0:12.28)	0:12.47 [6] (0:12.47)			
Average Speed [km/h]	41.7	62.0	61.3	59.5	60.6	61.4	58.8	57.8			
Top Speed [km/h]	59.9	64.0	63.7	60.4	61.8	62.5	60.0	58.9			
Avg. Dist. to Rail [m]	6.6	1.5	3.3	2.9	0.9	0.7	2.0	4.6			
Avg. Stride Freq. [Hz]	2.0	2.3	2.3	2.2	2.3	2.3	2.3	2.3			
Avg. Stride Length [m]	5.7	7.5	7.5	7.4	7.4	7.4	7.1	7.1			



Report Created: Thu 2 February 2023 18:05 GMT+10

[] Ranking at each section and finish

-:--- No data available at this section





Horse/Jockey Name	Texas Hold'em
Final Rank	7
Fastest Section Time (Section)	0:08.86 (Overall)
Top Speed [km/h] (Section)	62.8 (600m)
Race State	Finished



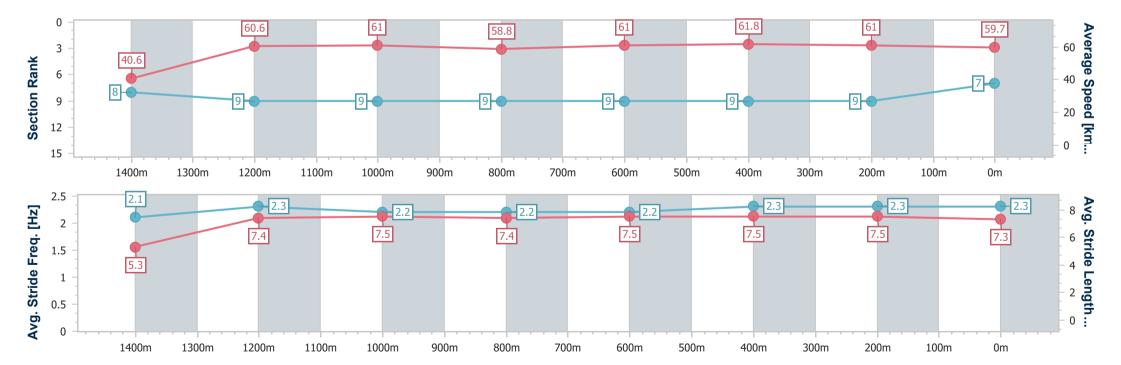
Race 8: BOOK YOUR CORPORATE EVENTS AT IEEC Colts, Geldings & Entires RATINGS BAND 0 - 58 Handicap - 1500m



02 February 2023 - 17:40

Track Rating: Good 4, Weather: fine, Rail Position: True Entire Course

Section	Overall	1400m	1200m	1000m	800m	600m	400m	200m			
Section Times	1:32.23 [7] (0:08.86)	1:23.37 [8] (0:11.91)	1:11.46 [9] (0:11.72)	0:59.74 [9] (0:12.19)	0:47.55 [9] (0:11.82)	0:35.73 [9] (0:11.71)	0:24.02 [9] (0:11.95)	0:12.07 [9] (0:12.07)			
Average Speed [km/h]	40.6	60.6	61.0	58.8	61.0	61.8	61.0	59.7			
Top Speed [km/h]	56.9	62.5	62.5	60.1	61.9	62.8	62.0	61.0			
Avg. Dist. to Rail [m]	1.5	0.5	1.4	1.4	0.6	1.7	2.7	1.0			
Avg. Stride Freq. [Hz]	2.1	2.3	2.2	2.2	2.2	2.3	2.3	2.3			
Avg. Stride Length [m]	5.3	7.4	7.5	7.4	7.5	7.5	7.5	7.3			



Report Created: Thu 2 February 2023 18:05 GMT+10

[] Ranking at each section and finish

-:--- No data available at this section





Horse/Jockey Name	Conismo
Final Rank	8
Fastest Section Time (Section)	0:08.89 (Overall)
Top Speed [km/h] (Section)	63.9 (1200m)
Race State	Finished



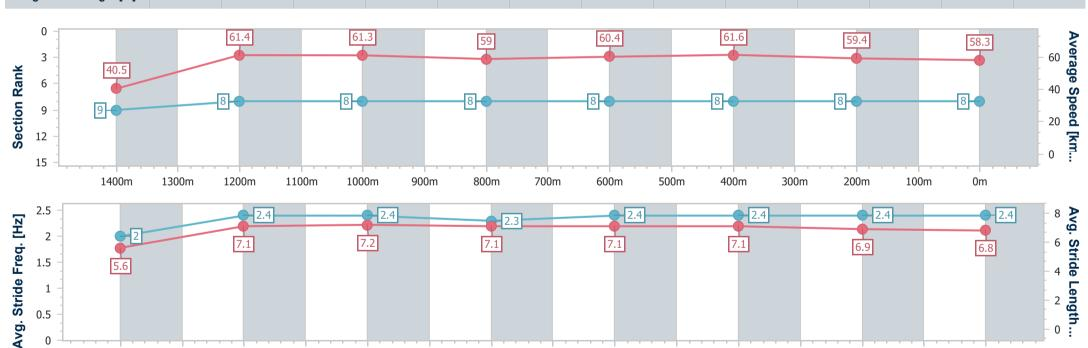
Race 8: BOOK YOUR CORPORATE EVENTS AT IEEC Colts, Geldings & Entires RATINGS BAND 0 - 58 Handicap - 1500m



02 February 2023 - 17:40

Track Rating: Good 4, Weather: fine, Rail Position: True Entire Course

Section	Overall	1400m	1200m	1000m	800m	600m	400m	200m		
Section Times	1:32.44 [8] (0:08.89)	1:23.55 [9] (0:11.67)	1:11.88 [8] (0:11.59)	1:00.29 [8] (0:12.15)	0:48.14 [8] (0:11.87)	0:36.27 [8] (0:11.69)	0:24.58 [8] (0:12.21)	0:12.37 [8] (0:12.37)		
Average Speed [km/h]	40.5	61.4	61.3	59.0	60.4	61.6	59.4	58.3		
Top Speed [km/h]	57.3	63.6	63.9	60.1	61.7	62.6	60.5	60.5		
Avg. Dist. to Rail [m]	0.4	1.1	2.8	2.3	0.8	0.3	3.1	6.4		
Avg. Stride Freq. [Hz]	2.0	2.4	2.4	2.3	2.4	2.4	2.4	2.4		
Avg. Stride Length [m]	5.6	7.1	7.2	7.1	7.1	7.1	6.9	6.8		



700m

600m

500m

400m

300m

200m

Report Created: Thu 2 February 2023 18:05 GMT+10

1300m

1200m

1100m

1000m

900m

800m

[] Ranking at each section and finish

-:--- No data available at this section

1400m

NA No data available



100m

0m



Horse/Jockey Name	Judicator
Final Rank	9
Fastest Section Time (Section)	0:08.37 (Overall)
Top Speed [km/h] (Section)	64.1 (1400m)
Race State	Finished



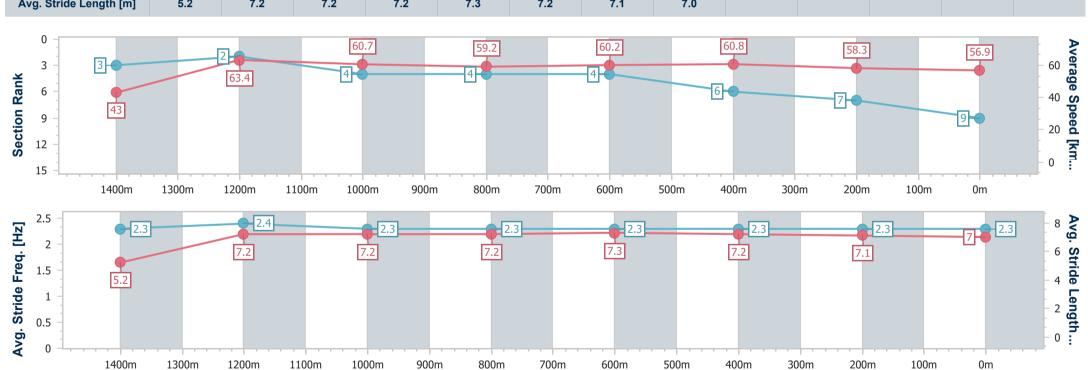
Race 8: BOOK YOUR CORPORATE EVENTS AT IEEC Colts, Geldings & Entires RATINGS BAND 0 - 58 Handicap - 1500m



02 February 2023 - 17:40

Track Rating: Good 4, Weather: fine, Rail Position: True Entire Course

Section	Overall	1400m	1200m	1000m	800m	600m	400m	200m		
Section Times	1:32.68 [9] (0:08.37)	1:24.31 [3] (0:11.42)	1:12.89 [2] (0:11.81)	1:01.08 [4] (0:12.09)	0:48.99 [4] (0:11.95)	0:37.04 [4] (0:11.93)	0:25.11 [6] (0:12.46)	0:12.65 [7] (0:12.65)		
Average Speed [km/h]	43.0	63.4	60.7	59.2	60.2	60.8	58.3	56.9		
Top Speed [km/h]	59.5	64.1	63.7	59.8	61.3	61.8	58.9	58.6		
Avg. Dist. to Rail [m]	6.2	1.3	1.3	2.0	0.7	1.4	3.3	5.2		
Avg. Stride Freq. [Hz]	2.3	2.4	2.3	2.3	2.3	2.3	2.3	2.3		
Avg. Stride Length [m]	5.2	7.2	7.2	7.2	7.3	7.2	7.1	7.0		



Report Created: Thu 2 February 2023 18:05 GMT+10

[] Ranking at each section and finish

-:--- No data available at this section

