

Race 2: FOLLOW @IPSWICHTURFCLUB QTIS Three-Year-Old BENCHMARK 65 Handicap - 1350m

16 February 2023 - 13:28



Track Rating: Good 3, Weather: fine, Rail Position: +4m Entire

Sectio Field 1						Overall 1:20.46 (0:11.87)	1200m 1:08.59 (0:11.37)	1000m 0:57.22 (0:11.69)	800m 0:45.53 (0:11.76)	600m 0:33.77 (0:11.43)	400m 0:22.34 (0:11.16)	Last 600m 0:33.77	
Rank	TAB	Horse/Jockey	Barrier	Top Speed [km/h]	Fastest Section								Distance Travelled [m]
1	3	DIANA'S AFFAIR	3	68.3	0:10.77	1:20.46 [1]	1:07.84 [6]	0:56.32 [6]	0:44.99 [3]	0:33.20 [3]	0:21.80 [3]	0:33.20	
		James Orman		200m	200m	(0:12.62)	(0:11.52)	(0:11.33)	(0:11.79)	(0:11.40)	(0:11.03)		
2	6	THE MISSIONARY	4	65.8	0:11.16	1:20.51 [2]	1:08.64 [1]	0:57.27 [1]	0:45.58 [1]	0:33.82 [1]	0:22.39 [1]	0:33.82	+2
		Tiffani Brooker		400m	400m	(0:11.87)	(0:11.37)	(0:11.69)	(0:11.76)	(0:11.43)	(0:11.16)		
3	1	REBEL NEWS	2	65.4	0:11.12	1:20.68 [3]	1:08.63 [3]	0:57.10 [3]	0:45.39 [4]	0:33.67 [4]	0:22.41 [2]	0:33.67	+6
		Boris Thornton		400m	400m	(0:12.05)	(0:11.53)	(0:11.71)	(0:11.72)	(0:11.26)	(0:11.12)		
4	2	YES TO EXCESS	6	66.5	0:11.08	1:20.68 [4]	1:08.53 [4]	0:56.86 [4]	0:45.11 [6]	0:33.39 [6]	0:22.17 [5]	0:33.39	+5
		Bailey Wheeler		200m	200m	(0:12.15)	(0:11.67)	(0:11.75)	(0:11.72)	(0:11.22)	(0:11.09)		
5	7	TOKYO BLOSSOM	8	66.0	0:11.08	1:20.77 [5]	1:08.42 [5]	0:56.83 [5]	0:45.31 [5]	0:33.72 [5]	0:22.33 [6]	0:33.72	+3
		Ben Thompson		200m	200m	(0:12.35)	(0:11.59)	(0:11.52)	(0:11.59)	(0:11.39)	(0:11.25)		
6	5	CLUSTER'S REIN	7	65.4	0:11.22	1:20.96 [6]	1:09.09 [2]	0:57.60 [2]	0:45.92 [2]	0:34.20 [2]	0:22.67 [4]	0:34.20	+5
		Anthony Allen		400m	400m	(0:11.87)	(0:11.49)	(0:11.68)	(0:11.72)	(0:11.53)	(0:11.22)		
7	4	WHISTLING SPIRIT	1	63.1	0:11.53	1:25.12 [7]	1:12.09 [7]	1:00.38 [7]	0:48.85 [7]	0:37.22 [7]	0:25.45 [7]	0:37.22	+9
		Justin Huxtable		800m	1000m	(0:13.03)	(0:11.71)	(0:11.53)	(0:11.63)	(0:11.77)	(0:11.97)		

Scratched: Hearsay (#8)

NA

Report Created: Thu 16 February 2023 14:41 GMT (Note: Timing is based on position data)

[] Ranking at each section and finish :--.- No data available at this section

No data available

SCN Saddle cloth number
DNF Did not finish
DNT Did not track





Race 2: FOLLOW @IPSWICHTURFCLUB QTIS Three-Year-Old BENCHMARK 65 Handicap - 1350m

16 February 2023 - 13:28



Track Rating: Good 3, Weather: fine, Rail Position: +4m Entire

Section	200m	Last 600m
Field Times	0:11.18 (0:11.18)	0:33.77
	(0.11.10)	

Rank	TAE	3 Horse/Jockey	Barrier	Top Speed [km/h]	Fastest Section		Margin		Distance Travelled [m]
1	3	DIANA'S AFFAIR	3	68.3	0:10.77	0:10.77 [2]	1:20.46	0:33.20	
		James Orman		200m	200m	(0:10.77)			
2	6	THE MISSIONARY	4	65.8	0:11.16	0:11.23 [1]	0.2L	0:33.82	+2
		Tiffani Brooker		400m	400m	(0:11.23)			
3	1	REBEL NEWS	2	65.4	0:11.12	0:11.29 [3]	1.2L	0:33.67	+6
		Boris Thornton		400m	400m	(0:11.29)			
4	2	YES TO EXCESS	6	66.5	0:11.08	0:11.08 [4]	1.3L	0:33.39	+5
		Bailey Wheeler		200m	200m	(0:11.08)			
5	7	TOKYO BLOSSOM	8	66.0	0:11.08	0:11.08 [6]	1.8L	0:33.72	+3
		Ben Thompson		200m	200m	(0:11.08)			
6	5	CLUSTER'S REIN	7	65.4	0:11.22	0:11.45 [5]	2.8L	0:34.20	+5
		Anthony Allen		400m	400m	(0:11.45)			
7	4	WHISTLING SPIRIT	1	63.1	0:11.53	0:13.48 [7]	27.1L	0:37.22	+9
		Justin Huxtable		800m	1000m	(0:13.48)			

Scratched: Hearsay (#8)

NA

Report Created: Thu 16 February 2023 14:41 GMT (Note: Timing is based on position data)

[] Ranking at each section and finish No data available at this section No data available

SCN Saddle cloth number Did not finish

DNF DNT Did not track





Horse/Jockey Name	Diana's Affair
Final Rank	1
Fastest Section Time (Section)	0:10.77 (200m)
Top Speed [km/h] (Section)	68.3 (200m)
Race State	Finished



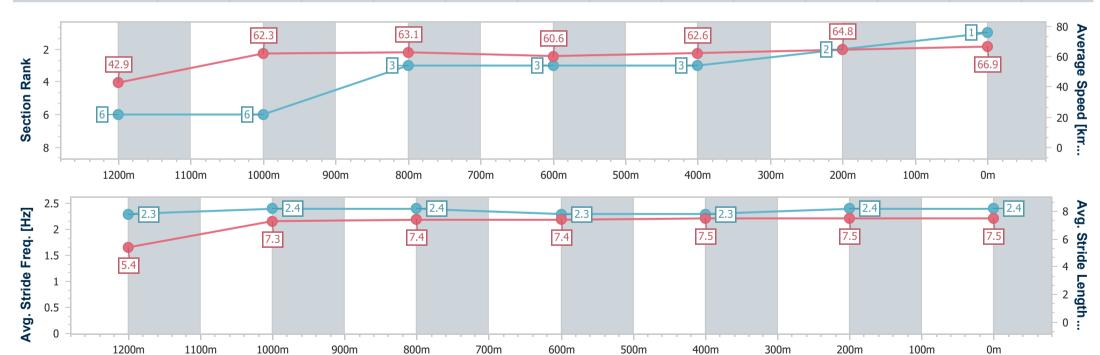
Race 2: FOLLOW @IPSWICHTURFCLUB QTIS Three-Year-Old BENCHMARK 65 Handicap - 1350m



16 February 2023 - 13:28

Track Rating: Good 3, Weather: fine, Rail Position: +4m Entire

Section	Overall	1200m	1000m	800m	600m	400m	200m
Section Times	1:20.46 [1] (0:12.62)	1:07.84 [6] (0:11.52)	0:56.32 [6] (0:11.33)	0:44.99 [3] (0:11.79)	0:33.20 [3] (0:11.40)	0:21.80 [3] (0:11.03)	0:10.77 [2] (0:10.77)
Average Speed [km/h]	42.9	62.3	63.1	60.6	62.6	64.8	66.9
Top Speed [km/h]	61.9	63.5	64.1	61.4	63.6	67.1	68.3
Avg. Dist. to Rail [m]	3.1	1.3	2.0	2.2	2.1	1.9	1.6
Avg. Stride Freq. [Hz]	2.3	2.4	2.4	2.3	2.3	2.4	2.4
Avg. Stride Length [m]	5.4	7.3	7.4	7.4	7.5	7.5	7.5



Report Created: Thu 16 February 2023 14:41 GMT+10

[] Ranking at each section and finish

-:--- No data available at this section





Horse/Jockey Name The Missionary Final Rank 2 Fastest Section Time (Section) Top Speed [km/h] (Section) Race State The Missionary 6 5.8 (400m) Finished



Ipswich QLD Professional

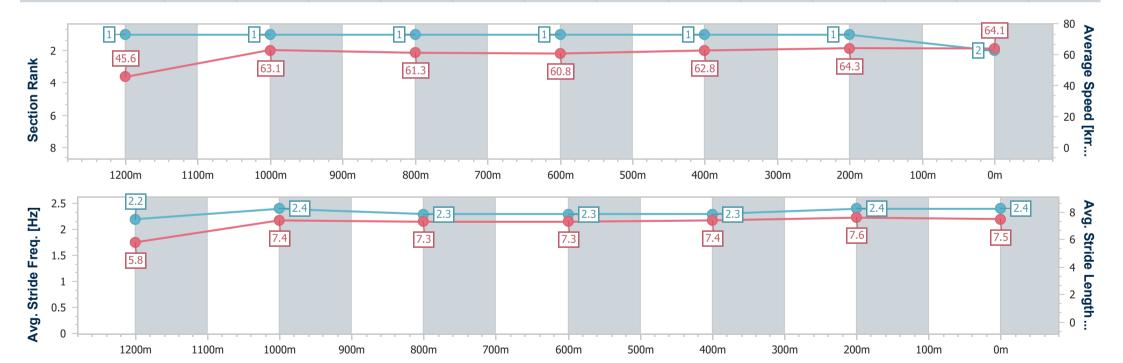
Race 2: FOLLOW @IPSWICHTURFCLUB QTIS Three-Year-Old BENCHMARK 65 Handicap - 1350m



16 February 2023 - 13:28

Track Rating: Good 3, Weather: fine, Rail Position: +4m Entire

Section	Overall	1200m	1000m	800m	600m	400m	200m
Section Times	1:20.51 [2]	1:08.64 [1]	0:57.27 [1]	0:45.58 [1]	0:33.82 [1]	0:22.39 [1]	0:11.23 [1
	(0:11.87)	(0:11.37)	(0:11.69)	(0:11.76)	(0:11.43)	(0:11.16)	(0:11.23)
Average Speed [km/h]	45.6	63.1	61.3	60.8	62.8	64.3	64.1
Top Speed [km/h]	62.4	63.4	62.2	60.9	63.9	65.8	65.7
Avg. Dist. to Rail [m]	2.4	1.6	2.0	1.5	1.0	0.6	0.6
Avg. Stride Freq. [Hz]	2.2	2.4	2.3	2.3	2.3	2.4	2.4
Avg. Stride Length [m]	5.8	7.4	7.3	7.3	7.4	7.6	7.5



Report Created: Thu 16 February 2023 14:41 GMT+10

[] Ranking at each section and finish

-:--- No data available at this section





Horse/Jockey Name	Rebel News
Final Rank	3
Fastest Section Time (Section)	0:11.12 (400m)
Top Speed [km/h] (Section)	65.4 (400m)
Race State	Finished



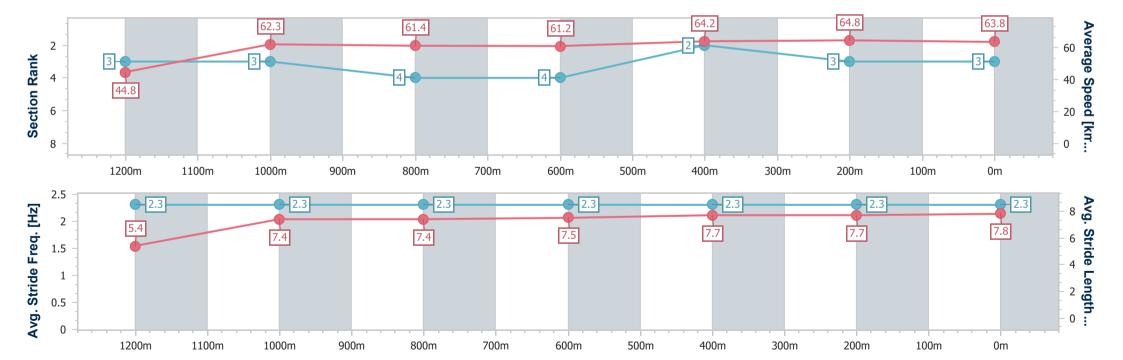
Race 2: FOLLOW @IPSWICHTURFCLUB QTIS Three-Year-Old BENCHMARK 65 Handicap - 1350m



16 February 2023 - 13:28

Track Rating: Good 3, Weather: fine, Rail Position: +4m Entire

Section	Overall	1200m	1000m	800m	600m	400m	200m
Section Times	1:20.68 [3] (0:12.05)	1:08.63 [3] (0:11.53)	0:57.10 [3] (0:11.71)	0:45.39 [4] (0:11.72)	0:33.67 [4] (0:11.26)	0:22.41 [2] (0:11.12)	0:11.29 [3] (0:11.29)
Average Speed [km/h]	44.8	62.3	61.4	61.2	64.2	64.8	63.8
Top Speed [km/h]	60.8	63.4	61.8	61.9	64.9	65.4	64.9
Avg. Dist. to Rail [m]	1.5	1.6	0.9	0.4	0.4	1.1	1.9
Avg. Stride Freq. [Hz]	2.3	2.3	2.3	2.3	2.3	2.3	2.3
Avg. Stride Length [m]	5.4	7.4	7.4	7.5	7.7	7.7	7.8



Report Created: Thu 16 February 2023 14:41 GMT+10

[] Ranking at each section and finish

-:--- No data available at this section





Horse/Jockey Name	Yes To Excess
Final Rank	4
Fastest Section Time (Section)	0:11.08 (200m)
Top Speed [km/h] (Section)	66.5 (200m)
Race State	Finished



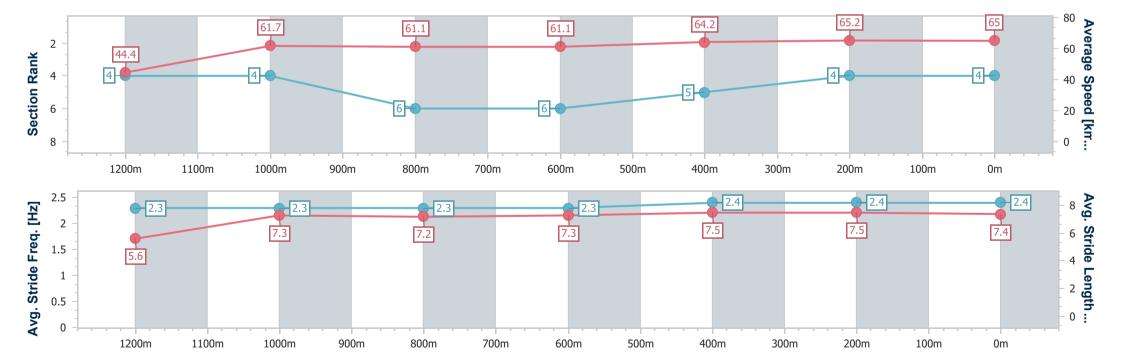
Race 2: FOLLOW @IPSWICHTURFCLUB QTIS Three-Year-Old BENCHMARK 65 Handicap - 1350m



16 February 2023 - 13:28

Track Rating: Good 3, Weather: fine, Rail Position: +4m Entire

Section	Overall	1200m	1000m	800m	600m	400m	200m
Section Times	1:20.68 [4] (0:12.15)	1:08.53 [4] (0:11.67)	0:56.86 [4] (0:11.75)	0:45.11 [6] (0:11.72)	0:33.39 [6] (0:11.22)	0:22.17 [5] (0:11.09)	0:11.08 [4] (0:11.08)
Average Speed [km/h]	44.4	61.7	61.1	61.1	64.2	65.2	65.0
Top Speed [km/h]	60.8	62.4	61.5	61.7	64.9	66.2	66.5
Avg. Dist. to Rail [m]	2.3	0.7	1.1	1.2	0.3	2.9	4.7
Avg. Stride Freq. [Hz]	2.3	2.3	2.3	2.3	2.4	2.4	2.4
Avg. Stride Length [m]	5.6	7.3	7.2	7.3	7.5	7.5	7.4



Report Created: Thu 16 February 2023 14:41 GMT+10

[] Ranking at each section and finish

-:--- No data available at this section





Horse/Jockey Name	Tokyo Blossom
Final Rank	5
Fastest Section Time (Section)	0:11.08 (200m)
Top Speed [km/h] (Section)	66.0 (200m)
Race State	Finished



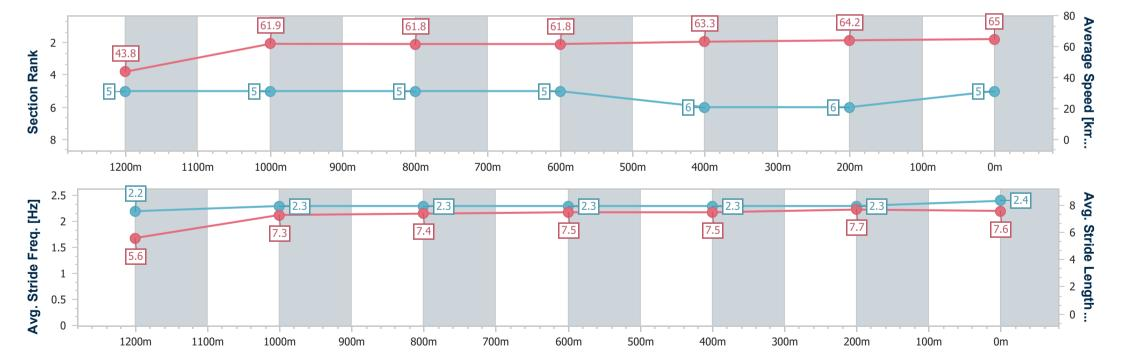
Race 2: FOLLOW @IPSWICHTURFCLUB QTIS Three-Year-Old BENCHMARK 65 Handicap - 1350m



16 February 2023 - 13:28

Track Rating: Good 3, Weather: fine, Rail Position: +4m Entire

Section	Overall	1200m	1000m	800m	600m	400m	200m
Section Times	1:20.77 [5] (0:12.35)	1:08.42 [5] (0:11.59)	0:56.83 [5] (0:11.52)	0:45.31 [5] (0:11.59)	0:33.72 [5] (0:11.39)	0:22.33 [6] (0:11.25)	0:11.08 [6] (0:11.08)
Average Speed [km/h]	43.8	61.9	61.8	61.8	63.3	64.2	65.0
Top Speed [km/h]	60.0	62.8	63.2	62.1	64.0	65.4	66.0
Avg. Dist. to Rail [m]	2.3	2.6	3.3	1.9	0.5	0.5	0.5
Avg. Stride Freq. [Hz]	2.2	2.3	2.3	2.3	2.3	2.3	2.4
Avg. Stride Length [m]	5.6	7.3	7.4	7.5	7.5	7.7	7.6



Report Created: Thu 16 February 2023 14:41 GMT+10

[] Ranking at each section and finish

-:--- No data available at this section





Horse/Jockey Name Cluster's Rein Final Rank 6 Fastest Section Time (Section) Top Speed [km/h] (Section) Race State Cluster's Rein 6 6:4(400m) Finished



Ipswich QLD Professional

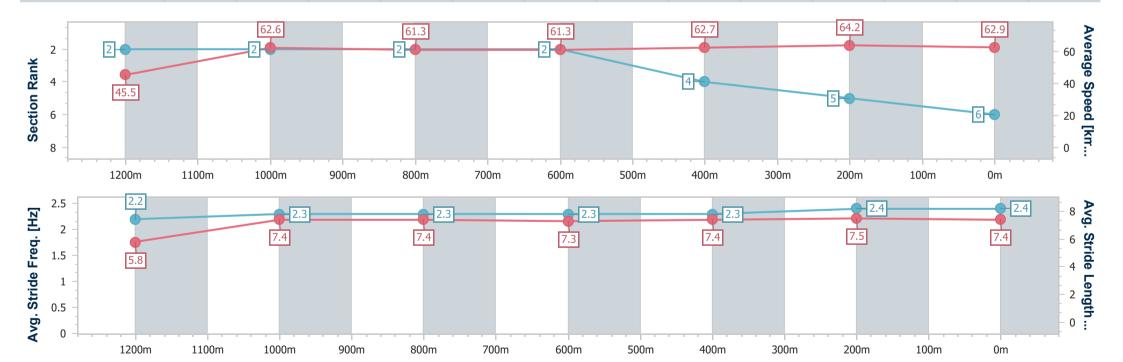
Race 2: FOLLOW @IPSWICHTURFCLUB QTIS Three-Year-Old BENCHMARK 65 Handicap - 1350m



16 February 2023 - 13:28

Track Rating: Good 3, Weather: fine, Rail Position: +4m Entire

Section	Overall	1200m	1000m	800m	600m	400m	200m
Section Times	1:20.96 [6] (0:11.87)	1:09.09 [2] (0:11.49)	0:57.60 [2] (0:11.68)	0:45.92 [2] (0:11.72)	0:34.20 [2] (0:11.53)	0:22.67 [4] (0:11.22)	0:11.45 [5] (0:11.45)
Average Speed [km/h]	45.5	62.6	61.3	61.3	62.7	64.2	62.9
Top Speed [km/h]	62.1	63.0	62.3	62.5	63.9	65.4	64.6
Avg. Dist. to Rail [m]	2.7	1.7	1.8	0.6	0.7	0.3	0.5
Avg. Stride Freq. [Hz]	2.2	2.3	2.3	2.3	2.3	2.4	2.4
Avg. Stride Length [m]	5.8	7.4	7.4	7.3	7.4	7.5	7.4



Report Created: Thu 16 February 2023 14:41 GMT+10

[] Ranking at each section and finish

-:--- No data available at this section





Horse/Jockey Name	Whistling Spirit
Final Rank	7
Fastest Section Time (Section)	0:11.53 (1000m)
Top Speed [km/h] (Section)	63.1 (800m)
Race State	Finished



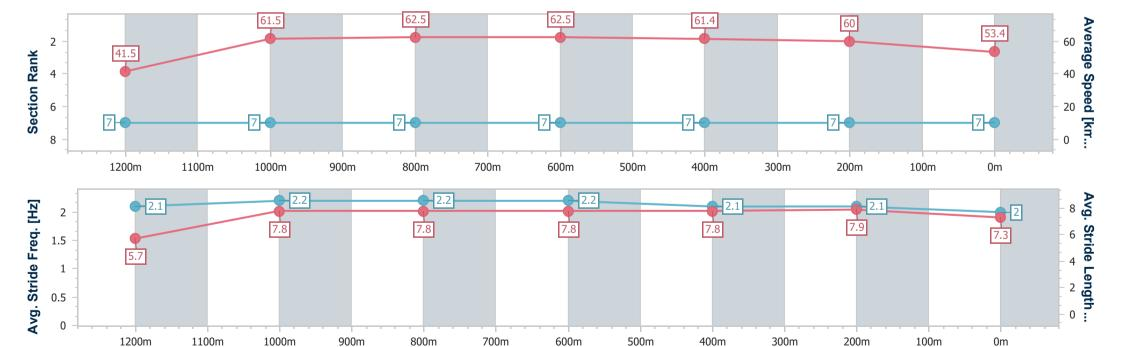
Race 2: FOLLOW @IPSWICHTURFCLUB QTIS Three-Year-Old BENCHMARK 65 Handicap - 1350m



16 February 2023 - 13:28

Track Rating: Good 3, Weather: fine, Rail Position: +4m Entire

Section	Overall	1200m	1000m	800m	600m	400m	200m	
Section	Overall	1200M	1000m	ouum	600M	400M	200M	
Section Times	1:25.12 [7] (0:13.03)	1:12.09 [7] (0:11.71)	1:00.38 [7] (0:11.53)	0:48.85 [7] (0:11.63)	0:37.22 [7] (0:11.77)	0:25.45 [7] (0:11.97)	0:13.48 [7] (0:13.48)	
Average Speed [km/h]	41.5	61.5	62.5	62.5	61.4	60.0	53.4	
Top Speed [km/h]	60.5	61.9	63.0	63.1	61.5	61.2	58.7	
Avg. Dist. to Rail [m]	1.9	0.4	0.7	2.2	2.1	0.5	0.7	
Avg. Stride Freq. [Hz]	2.1	2.2	2.2	2.2	2.1	2.1	2.0	
Avg. Stride Length [m]	5.7	7.8	7.8	7.8	7.8	7.9	7.3	



Report Created: Thu 16 February 2023 14:41 GMT+10

[] Ranking at each section and finish

-:--- No data available at this section

