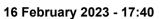


Ipswich QLD Professional

Race 9: SCHWEPPES RATINGS BAND 0 - 58 Handicap - 1350m





Track Rating: Good 3, Weather: fine, Rail Position: +4m Entire

Section Field		5				Overall 1:19.66 (0:10.92)	1200m 1:08.74 (0:10.45)	1000m 0:58.29 (0:10.74)	800m 0:47.55 (0:11.35)	600m 0:36.20 (0:11.94)	400m 0:24.26 (0:12.34)	Last 600m 0:36.20	
Rank	TAE	B Horse/Jockey	Barrier	Top Speed [km/h]	Fastest Section								Distance Travelled [m]
1	7	DEVILLAIN	9	68.2	0:10.89	1:19.66 [1]	1:08.03 [8]	0:57.11 [8]	0:46.22 [7]	0:34.93 [7]	0:23.65 [7]	0:34.93	
		Larry Cassidy		1200m	1000m	(0:11.63)	(0:10.92)	(0:10.89)	(0:11.29)	(0:11.28)	(0:11.74)		
2	9	EXPENSIVE TO KEEP	3	67.6	0:11.01	1:20.05 [2]	1:08.59 [7]	0:57.58 [7]	0:46.54 [8]	0:35.19 [8]	0:23.72 [8]	0:35.19	-5
		Anthony Allen		1200m	1200m	(0:11.46)	(0:11.01)	(0:11.04)	(0:11.35)	(0:11.47)	(0:11.82)		
3	6	ZATARA	6	67.3	0:10.87	1:20.05 [3]	1:08.63 [6]	0:57.73 [6]	0:46.86 [6]	0:35.46 [6]	0:24.16 [4]	0:35.46	-1
		Justin Huxtable		1000m	1000m	(0:11.42)	(0:10.90)	(0:10.87)	(0:11.40)	(0:11.30)	(0:11.85)		
4	5	MARCADA	12	67.1	0:10.77	1:20.31 [4]	1:09.08 [5]	0:58.31 [4]	0:47.37 [4]	0:36.02 [4]	0:24.49 [3]	0:36.02	-2
		Justin Stanley		1200m	1200m	(0:11.23)	(0:10.77)	(0:10.94)	(0:11.35)	(0:11.53)	(0:12.01)		
5	1	STORMTROOPER	10	69.8	0:10.43	1:20.37 [5]	1:09.31 [3]	0:58.88 [2]	0:48.10 [2]	0:36.76 [2]	0:24.93 [1]	0:36.76	-4
		Sariah Champkin		1200m	1200m	(0:11.06)	(0:10.43)	(0:10.78)	(0:11.34)	(0:11.83)	(0:12.34)		
6	4	CORONEL	2	66.5	0:10.96	1:20.54 [6]	1:08.59 [9]	0:57.50 [9]	0:46.54 [9]	0:35.25 [9]	0:23.79 [9]	0:35.25	-5
		Yvette Lewis		1000m	1000m	(0:11.95)	(0:11.09)	(0:10.96)	(0:11.29)	(0:11.46)	(0:11.74)		
7	2	GREY NOISE	4	67.0	0:10.89	1:20.70 [7]	1:09.59 [4]	0:58.70 [5]	0:47.70 [5]	0:36.32 [5]	0:24.77 [6]	0:36.32	-4
		Adin Thompson		1200m	1200m	(0:11.11)	(0:10.89)	(0:11.00)	(0:11.38)	(0:11.55)	(0:11.89)		
8	10	ROAD TO EMMAUS	7	68.1	0:10.70	1:21.78 [8]	1:10.80 [2]	1:00.10 [3]	0:49.03 [3]	0:37.65 [3]	0:26.00 [5]	0:37.65	-4
		Cody Collis		1200m	1200m	(0:10.98)	(0:10.70)	(0:11.07)	(0:11.38)	(0:11.65)	(0:12.64)		
9	8	ENTERPRISE MAXIMUS	1	69.6	0:10.45	1:22.48 [9]	1:11.56 [1]	1:01.11 [1]	0:50.37 [1]	0:39.02 [1]	0:27.08 [2]	0:39.02	-6
		Georgina Cartwright		1200m	1200m	(0:10.92)	(0:10.45)	(0:10.74)	(0:11.35)	(0:11.94)	(0:12.76)		

Scratched: Late Night Devil (#13), Bambalam (#3), Abb Roy (#11), El Chaparro (#12), Skilled Artist (#14)

Report Created: Thu 16 February 2023 17:50 GMT (Note: Timing is based on position data)

[] Ranking at each section and finish .:-..- No data available at this section

No data available

NA

SCN Saddle cloth number
DNF Did not finish
DNT Did not track





Ipswich QLD Professional

Race 9: SCHWEPPES RATINGS BAND 0 - 58 Handicap - 1350m



16 February 2023 - 17:40

Track Rating: Good 3, Weather: fine, Rail Position: +4m Entire

Section			200m	Last 600m
Field Times			0:11.92 (0:11.92)	0:36.20
Rank TAR Horse/ lockey	Barrier Ton Speed	Factost	Margin	

Rank	TAB	Horse/Jockey	Barrier	Top Speed [km/h]	Fastest Section	. ,	Margin		Distance Travelled [m]
1	7	DEVILLAIN	9	68.2	0:10.89	0:11.91 [3]	1:19.66	0:34.93	
		Larry Cassidy		1200m	1000m	(0:11.91)			
2	9	EXPENSIVE TO KEEP	3	67.6	0:11.01	0:11.90 [6]	2.3L	0:35.19	-5
		Anthony Allen		1200m	1200m	(0:11.90)			
3	6	ZATARA	6	67.3	0:10.87	0:12.31 [1]	2.4L	0:35.46	-1
		Justin Huxtable		1000m	1000m	(0:12.31)			
4	5	MARCADA	12	67.1	0:10.77	0:12.48 [4]	3.9L	0:36.02	-2
		Justin Stanley		1200m	1200m	(0:12.48)			
5	1	STORMTROOPER	10	69.8	0:10.43	0:12.59 [2]	4.1L	0:36.76	-4
		Sariah Champkin		1200m	1200m	(0:12.59)			
6	4	CORONEL	2	66.5	0:10.96	0:12.05 [8]	5.1L	0:35.25	-5
		Yvette Lewis		1000m	1000m	(0:12.05)			
7	2	GREY NOISE	4	67.0	0:10.89	0:12.88 [5]	5.9L	0:36.32	-4
		Adin Thompson		1200m	1200m	(0:12.88)			
8	10	ROAD TO EMMAUS	7	68.1	0:10.70	0:13.36 [9]	12.2L	0:37.65	-4
		Cody Collis		1200m	1200m	(0:13.36)			
9	8	ENTERPRISE MAXIMUS	1	69.6	0:10.45	0:14.32 [7]	16.2L	0:39.02	-6
		Georgina Cartwright		1200m	1200m	(0:14.32)			

Scratched: Late Night Devil (#13), Bambalam (#3), Abb Roy (#11), El Chaparro (#12), Skilled Artist (#14)

Report Created: Thu 16 February 2023 17:50 GMT (Note: Timing is based on position data)

[] Ranking at each section and finish .:-..- No data available at this section

NA

No data available at this sec

SCN Saddle cloth number
DNF Did not finish
DNT Did not track





Horse/Jockey Name Final Rank Fastest Section Time (Section) Top Speed [km/h] (Section) Race State Devillain 1 0:10.89 (1000m) 68.2 (1200m) Finished



Ipswich QLD Professional

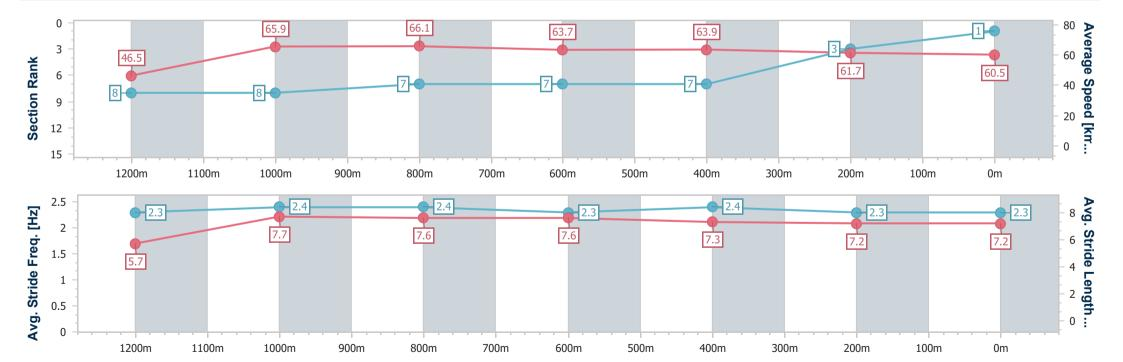
Race 9: SCHWEPPES RATINGS BAND 0 - 58 Handicap - 1350m



16 February 2023 - 17:40

Track Rating: Good 3, Weather: fine, Rail Position: +4m Entire

Section	Overall	1200m	1000m	800m	600m	400m	200m
Section Times	1:19.66 [1] (0:11.63)	1:08.03 [8] (0:10.92)	0:57.11 [8] (0:10.89)	0:46.22 [7] (0:11.29)	0:34.93 [7] (0:11.28)	0:23.65 [7] (0:11.74)	0:11.91 [3] (0:11.91)
Average Speed [km/h]	46.5	65.9	66.1	63.7	63.9	61.7	60.5
Top Speed [km/h]	63.1	68.2	67.7	64.5	65.1	62.7	61.9
Avg. Dist. to Rail [m]	5.0	0.8	0.4	0.3	0.3	2.2	3.0
Avg. Stride Freq. [Hz]	2.3	2.4	2.4	2.3	2.4	2.3	2.3
Avg. Stride Length [m]	5.7	7.7	7.6	7.6	7.3	7.2	7.2



Report Created: Thu 16 February 2023 17:50 GMT+10

[] Ranking at each section and finish

-:--- No data available at this section

NA No data available



Page 3/11



Horse/Jockey Name Expensive To Keep Final Rank 2 Fastest Section Time (Section) 0:11.01 (1200m) Top Speed [km/h] (Section) 67.6 (1200m) Race State Finished



Ipswich QLD Professional

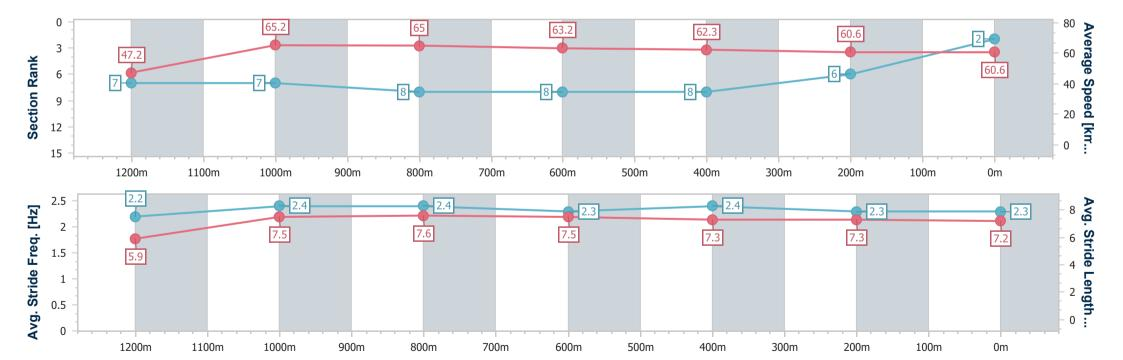
Race 9: SCHWEPPES RATINGS BAND 0 - 58 Handicap - 1350m



16 February 2023 - 17:40

Track Rating: Good 3, Weather: fine, Rail Position: +4m Entire

Section	Overall	1200m	1000m	800m	600m	400m	200m
Section Times	1:20.05 [2] (0:11.46)	1:08.59 [7] (0:11.01)	0:57.58 [7] (0:11.04)	0:46.54 [8] (0:11.35)	0:35.19 [8] (0:11.47)	0:23.72 [8] (0:11.82)	0:11.90 [6] (0:11.90)
Average Speed [km/h]	47.2	65.2	65.0	63.2	62.3	60.6	60.6
Top Speed [km/h]	63.5	67.6	66.3	64.1	64.1	61.2	60.8
Avg. Dist. to Rail [m]	2.5	0.8	0.8	1.3	1.6	1.3	2.3
Avg. Stride Freq. [Hz]	2.2	2.4	2.4	2.3	2.4	2.3	2.3
Avg. Stride Length [m]	5.9	7.5	7.6	7.5	7.3	7.3	7.2



Report Created: Thu 16 February 2023 17:50 GMT+10

[] Ranking at each section and finish

-:--- No data available at this section





Horse/Jockey Name Zatara Final Rank 3 Fastest Section Time (Section) Top Speed [km/h] (Section) Race State Zatara 67.3 (1000m) Finished



Ipswich QLD Professional

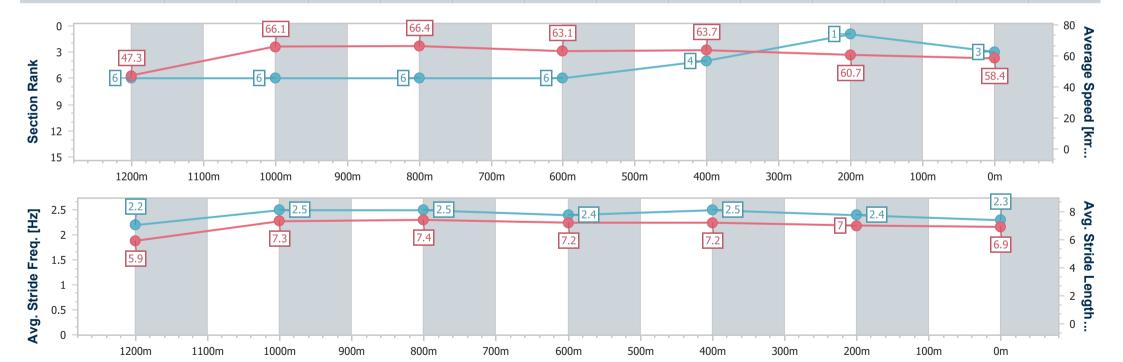
Race 9: SCHWEPPES RATINGS BAND 0 - 58 Handicap - 1350m



16 February 2023 - 17:40

Track Rating: Good 3, Weather: fine, Rail Position: +4m Entire

Section	Overall	1200m	1000m	800m	600m	400m	200m
Section Times	1:20.05 [3] (0:11.42)	1:08.63 [6] (0:10.90)	0:57.73 [6] (0:10.87)	0:46.86 [6] (0:11.40)	0:35.46 [6] (0:11.30)	0:24.16 [4] (0:11.85)	0:12.31 [1] (0:12.31)
Average Speed [km/h]	47.3	66.1	66.4	63.1	63.7	60.7	58.4
Top Speed [km/h]	64.6	67.2	67.3	64.6	64.7	63.5	59.7
Avg. Dist. to Rail [m]	4.2	1.2	0.6	0.4	0.3	1.2	3.2
Avg. Stride Freq. [Hz]	2.2	2.5	2.5	2.4	2.5	2.4	2.3
Avg. Stride Length [m]	5.9	7.3	7.4	7.2	7.2	7.0	6.9



Report Created: Thu 16 February 2023 17:50 GMT+10

[] Ranking at each section and finish

-:--- No data available at this section





Horse/Jockey Name	Marcada
Final Rank	4
Fastest Section Time (Section)	0:10.77 (1200m)
Top Speed [km/h] (Section)	67.1 (1200m)
Race State	Finished



Ipswich QLD Professional

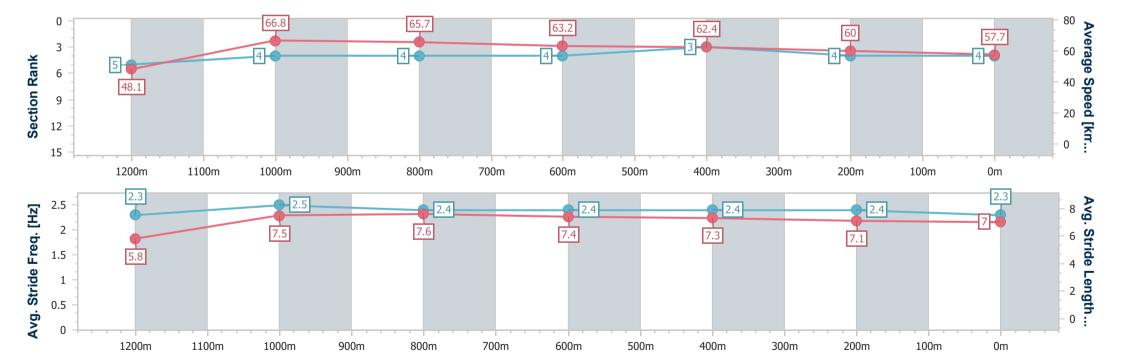
Race 9: SCHWEPPES RATINGS BAND 0 - 58 Handicap - 1350m



16 February 2023 - 17:40

Track Rating: Good 3, Weather: fine, Rail Position: +4m Entire

Section	Overall	1200m	1000m	800m	600m	400m	200m
Section Times	1:20.31 [4] (0:11.23)	1:09.08 [5] (0:10.77)	0:58.31 [4] (0:10.94)	0:47.37 [4] (0:11.35)	0:36.02 [4] (0:11.53)	0:24.49 [3] (0:12.01)	0:12.48 [4] (0:12.48)
Average Speed [km/h]	48.1	66.8	65.7	63.2	62.4	60.0	57.7
Top Speed [km/h]	65.9	67.1	66.9	64.5	63.2	62.1	59.7
Avg. Dist. to Rail [m]	8.2	0.9	0.7	0.7	0.4	0.6	1.5
Avg. Stride Freq. [Hz]	2.3	2.5	2.4	2.4	2.4	2.4	2.3
Avg. Stride Length [m]	5.8	7.5	7.6	7.4	7.3	7.1	7.0



Report Created: Thu 16 February 2023 17:50 GMT+10

[] Ranking at each section and finish

-:--- No data available at this section

NA No data available



Page 6/11



Horse/Jockey Name Final Rank 5 Fastest Section Time (Section) Top Speed [km/h] (Section) Race State Stormtrooper 69.8 (1200m) Finished



Ipswich QLD Professional

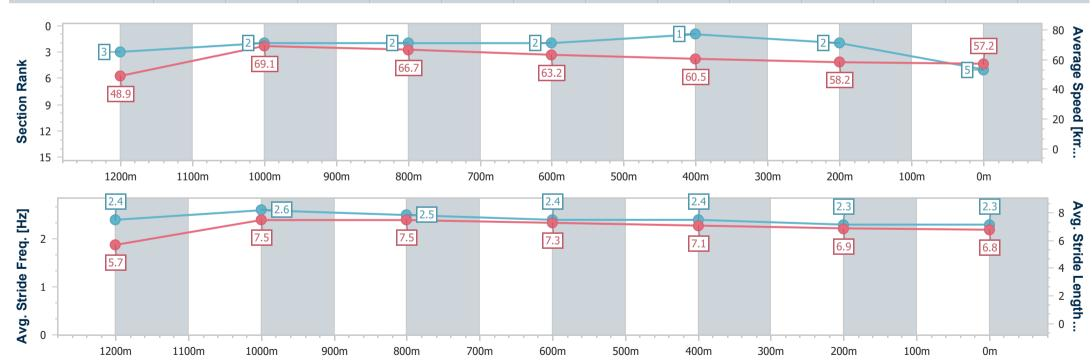
Race 9: SCHWEPPES RATINGS BAND 0 - 58 Handicap - 1350m



16 February 2023 - 17:40

Track Rating: Good 3, Weather: fine, Rail Position: +4m Entire

Section	Overall	1200m	1000m	800m	600m	400m	200m
Section Times	1:20.37 [5] (0:11.06)	1:09.31 [3] (0:10.43)	0:58.88 [2] (0:10.78)	0:48.10 [2] (0:11.34)	0:36.76 [2] (0:11.83)	0:24.93 [1] (0:12.34)	0:12.59 [2] (0:12.59)
Average Speed [km/h]	48.9	69.1	66.7	63.2	60.5	58.2	57.2
Top Speed [km/h]	68.3	69.8	68.3	65.7	62.3	59.1	57.7
Avg. Dist. to Rail [m]	7.3	2.8	0.7	1.2	1.3	0.7	0.6
Avg. Stride Freq. [Hz]	2.4	2.6	2.5	2.4	2.4	2.3	2.3
Avg. Stride Length [m]	5.7	7.5	7.5	7.3	7.1	6.9	6.8



Report Created: Thu 16 February 2023 17:50 GMT+10

[] Ranking at each section and finish

-:--- No data available at this section

NA No data available



Page 7/11





Ipswich QLD Professional

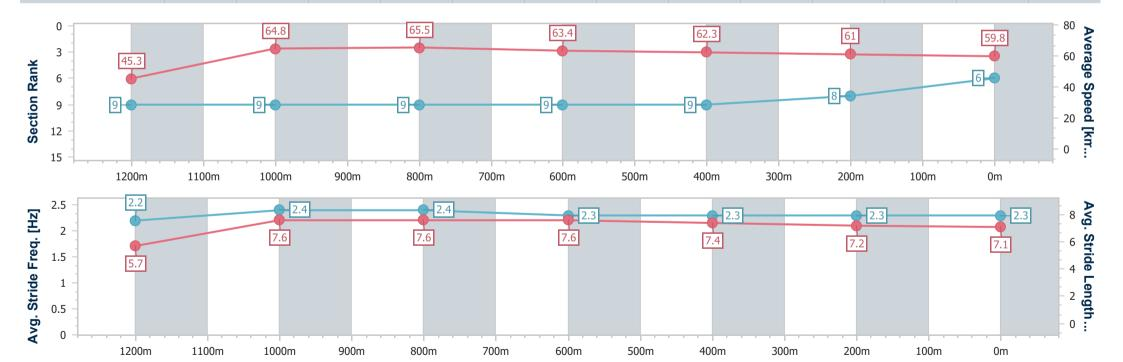
Race 9: SCHWEPPES RATINGS BAND 0 - 58 Handicap - 1350m



16 February 2023 - 17:40

Track Rating: Good 3, Weather: fine, Rail Position: +4m Entire

Section	Overall	1200m	1000m	800m	600m	400m	200m
Section Times	1:20.54 [6] (0:11.95)	1:08.59 [9] (0:11.09)	0:57.50 [9] (0:10.96)	0:46.54 [9] (0:11.29)	0:35.25 [9] (0:11.46)	0:23.79 [9] (0:11.74)	0:12.05 [8] (0:12.05)
Average Speed [km/h]	45.3	64.8	65.5	63.4	62.3	61.0	59.8
Top Speed [km/h]	63.0	65.9	66.5	65.2	63.3	61.7	61.6
Avg. Dist. to Rail [m]	1.5	0.9	1.4	1.3	1.7	1.2	1.3
Avg. Stride Freq. [Hz]	2.2	2.4	2.4	2.3	2.3	2.3	2.3
Avg. Stride Length [m]	5.7	7.6	7.6	7.6	7.4	7.2	7.1



Report Created: Thu 16 February 2023 17:50 GMT+10

[] Ranking at each section and finish

-:--- No data available at this section





Horse/Jockey Name Grey Noise Final Rank 7 Fastest Section Time (Section) 0:10.89 (1200m) Top Speed [km/h] (Section) 67.0 (1200m) Race State Finished



Ipswich QLD Professional

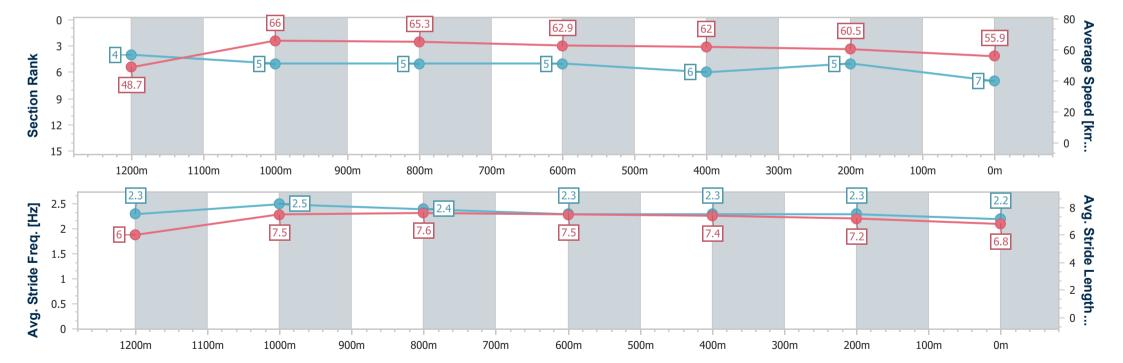
Race 9: SCHWEPPES RATINGS BAND 0 - 58 Handicap - 1350m



16 February 2023 - 17:40

Track Rating: Good 3, Weather: fine, Rail Position: +4m Entire

Section	Overall	1200m	1000m	800m	600m	400m	200m
Section Times	1:20.70 [7] (0:11.11)	1:09.59 [4] (0:10.89)	0:58.70 [5] (0:11.00)	0:47.70 [5] (0:11.38)	0:36.32 [5] (0:11.55)	0:24.77 [6] (0:11.89)	0:12.88 [5] (0:12.88)
Average Speed [km/h]	48.7	66.0	65.3	62.9	62.0	60.5	55.9
Top Speed [km/h]	64.1	67.0	66.2	63.7	63.6	62.1	58.9
Avg. Dist. to Rail [m]	4.0	0.3	0.8	1.0	1.2	0.4	1.0
Avg. Stride Freq. [Hz]	2.3	2.5	2.4	2.3	2.3	2.3	2.2
Avg. Stride Length [m]	6.0	7.5	7.6	7.5	7.4	7.2	6.8



Report Created: Thu 16 February 2023 17:50 GMT+10

[] Ranking at each section and finish

-:--- No data available at this section





Horse/Jockey Name Road To Emmaus Final Rank 8 Fastest Section Time (Section) 0:10.70 (1200m) Top Speed [km/h] (Section) 68.1 (1200m) Race State Finished



Ipswich QLD Professional

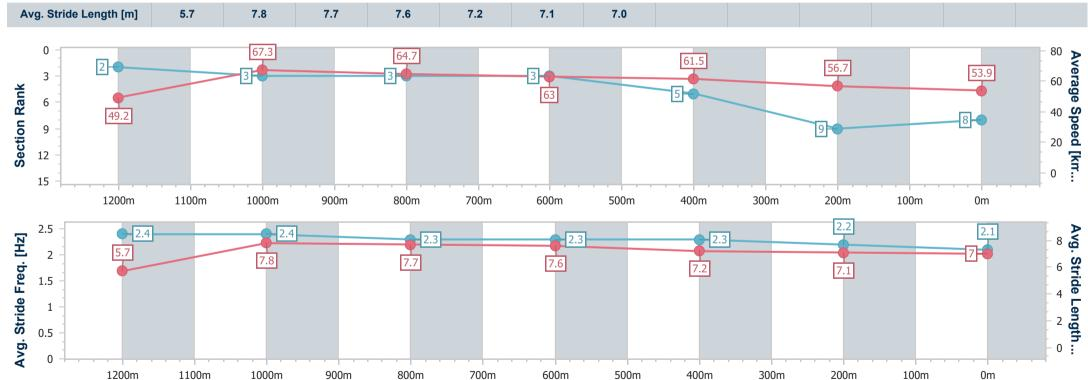
Race 9: SCHWEPPES RATINGS BAND 0 - 58 Handicap - 1350m



16 February 2023 - 17:40

Track Rating: Good 3, Weather: fine, Rail Position: +4m Entire

Section	Overall	1200m	1000m	800m	600m	400m	200m		
Section Times	1:21.78 [8] (0:10.98)	1:10.80 [2] (0:10.70)	1:00.10 [3] (0:11.07)	0:49.03 [3] (0:11.38)	0:37.65 [3] (0:11.65)	0:26.00 [5] (0:12.64)	0:13.36 [9] (0:13.36)		
Average Speed [km/h]	49.2	67.3	64.7	63.0	61.5	56.7	53.9		
Top Speed [km/h]	67.7	68.1	66.0	64.1	63.0	59.9	56.3		
Avg. Dist. to Rail [m]	5.4	1.4	1.5	1.3	1.0	0.8	0.8		
Avg. Stride Freq. [Hz]	2.4	2.4	2.3	2.3	2.3	2.2	2.1		
Avg. Stride Length [m]	5.7	7.8	7.7	7.6	7.2	7.1	7.0		



Report Created: Thu 16 February 2023 17:50 GMT+10

[] Ranking at each section and finish

-:--- No data available at this section





Horse/Jockey Name Enterprise Maximus Final Rank 9 Fastest Section Time (Section) 0:10.45 (1200m) Top Speed [km/h] (Section) 69.6 (1200m) Race State Finished



Ipswich QLD Professional

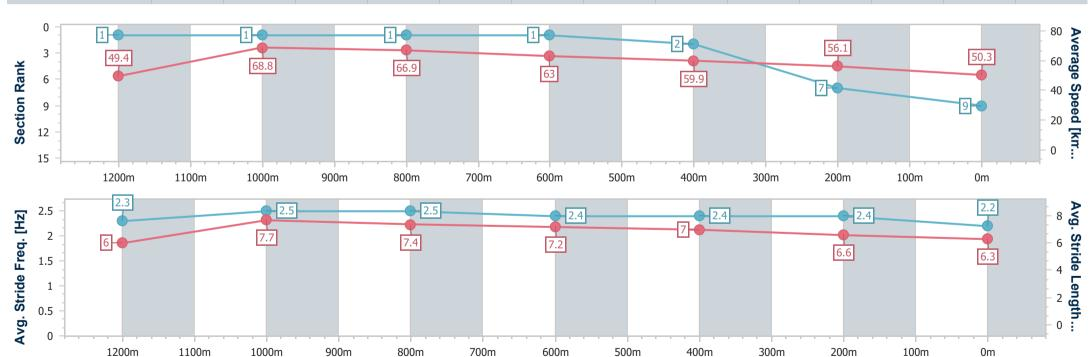
Race 9: SCHWEPPES RATINGS BAND 0 - 58 Handicap - 1350m



16 February 2023 - 17:40

Track Rating: Good 3, Weather: fine, Rail Position: +4m Entire

Section	Overall	1200m	1000m	800m	600m	400m	200m
Section Times	1:22.48 [9] (0:10.92)	1:11.56 [1] (0:10.45)	1:01.11 [1] (0:10.74)	0:50.37 [1] (0:11.35)	0:39.02 [1] (0:11.94)	0:27.08 [2] (0:12.76)	0:14.32 [7] (0:14.32)
Average Speed [km/h]	49.4	68.8	66.9	63.0	59.9	56.1	50.3
Top Speed [km/h]	66.7	69.6	68.8	64.8	61.9	58.7	54.3
Avg. Dist. to Rail [m]	1.4	0.7	1.0	1.7	1.7	1.6	1.7
Avg. Stride Freq. [Hz]	2.3	2.5	2.5	2.4	2.4	2.4	2.2
Avg. Stride Length [m]	6.0	7.7	7.4	7.2	7.0	6.6	6.3



Report Created: Thu 16 February 2023 17:50 GMT+10

[] Ranking at each section and finish

-:--- No data available at this section

