

Race 5: RAY WHITE PITTSWORTH QTIS Two-Years-Old Maiden Handicap - 1000m

11 March 2023 - 19:37



Track Rating: Soft 7, Weather: Overcast, Rail Position: +4.0m Entire

	Sectio		5				Overall 1:00.95 (0:13.69)	800m 0:47.26 (0:11.43)	600m 0:35.83 (0:11.93)	400m 0:23.90 (0:11.67)	200m 0:12.23 (0:12.23)		Last 600m 0:35.83	
Anthony Allen Overall 800m (0:13.69) (0:11.43) (0:11.95) (0:11.65) (0:12.23) 2 5 GALWAY HUSSLER 5 65.4 0:11.41 1:01.24 [2] 0:47.46 [2] 0:36.05 [2] 0:24.19 [1] 0:12.46 [1] 1.5L 0:36.05 +4 (0:11.45) (0:11.73) (0:12.46) 3 8 WE GIRLS 1 65.2 0:11.49 1:01.32 [3] 0:47.45 [3] 0:35.96 [4] 0:23.97 [4] 0:12.15 [4] 2L 0:35.96 -6 (0:11.45) (0:11.86) (0:11.89) (0:11.89) (0:11.89) (0:11.89) (0:11.73) (0:12.15) 4 4 FROZEN MISS 4 64.2 0:11.58 1:01.52 [4] 0:47.19 [9] 0:35.61 [9] 0:23.58 [9] 0:11.73 [7] 3L 0:35.61 +3 (0:11.73)	Rank	TAE	3 Horse/Jockey	Barrier								Margin		Distance Travelled [m]
2 5 GALWAY HUSSLER Gary Geran Overall 800m (0:13.78) (0:11.41) (0:11.86) (0:11.73) (0:12.46 [1] 1.5L 0:36.05 +4 (0:11.73) (0:12.15 [4] 2L 0:35.96 -6 (0:35.96 -6 (0:11.73) (0:11.82) (0:11.87) (0:11.87) (0:11.87) (0:11.87) (0:11.87) (0:11.73 [7] 3L 0:35.61 +3 (0:11.73 [7] 0:12.55 [9] 0:11.73 [7] 0:12.45 [9] 0:11.73 [7] 0:12.45 [9] 0:11.73 [7] 0:12.45 [7] 0:12.45 [7] 0:12.45 [7] 0:1	1	6	MISHANI METALLIC	2	65.3	0:11.43	1:00.95 [1]	0:47.26 [1]	0:35.83 [1]	0:23.88 [2]	0:12.23 [2]	1:00.95	0:35.83	
Gary Geran			Anthony Allen		Overall	800m	(0:13.69)	(0:11.43)	(0:11.95)	(0:11.65)	(0:12.23)			
3 8 WE GIRLS 1 65.2 0:11.49 1:01.32 [3] 0:47.45 [3] 0:35.96 [4] 0:23.97 [4] 0:12.15 [4] 2L 0:35.96 -6 Sariah Champkin Overall 800m (0:13.87) (0:11.49) (0:11.99) (0:11.82) (0:12.15) 4 4 FROZEN MISS 4 64.2 0:11.58 1:01.52 [4] 0:47.19 [9] 0:35.61 [9] 0:23.58 [9] 0:11.73 [7] 3L 0:35.61 +3 Jake Molloy 800m 800m (0:14.33) (0:11.58) (0:12.03) (0:11.85) (0:11.73) 3L 0:35.61 +3 Wanderson D'Avila 800m 800m (0:13.88) (0:11.46) (0:12.01) (0:11.78) (0:12.53) 0:12.53 [3] 3.8L 0:36.32 +8 Wanderson D'Avila 800m 800m (0:13.88) (0:11.46) (0:12.01) (0:11.78) (0:12.53) 0:12.34 [5] 4.3L 0:36.26 -2 Rikki Jamieson Overall 800m (0:14.10) (0:14.14) <th>2</th> <th>5</th> <th>GALWAY HUSSLER</th> <th>5</th> <th>65.4</th> <th>0:11.41</th> <th>1:01.24 [2]</th> <th>0:47.46 [2]</th> <th>0:36.05 [2]</th> <th>0:24.19 [1]</th> <th>0:12.46 [1]</th> <th>1.5L</th> <th>0:36.05</th> <th>+4</th>	2	5	GALWAY HUSSLER	5	65.4	0:11.41	1:01.24 [2]	0:47.46 [2]	0:36.05 [2]	0:24.19 [1]	0:12.46 [1]	1.5L	0:36.05	+4
Sariah Champkin Overall 800m (0:13.87) (0:11.49) (0:11.99) (0:11.82) (0:12.15)			Gary Geran		Overall	800m	(0:13.78)	(0:11.41)	(0:11.86)	(0:11.73)	(0:12.46)			
4 4 FROZEN MISS Jake Molloy 4 64.2 0:11.58 1:01.52 [4] 0:47.19 [9] 0:35.61 [9] 0:23.58 [9] 0:11.73 [7] 3L 0:35.61 +3 Jake Molloy 800m 800m (0:14.33) (0:11.58) (0:12.03) (0:11.85) (0:11.73) 5 10 COMBAT MISSION 6 65.4 0:11.46 1:01.66 [5] 0:47.78 [4] 0:36.32 [3] 0:24.31 [3] 0:12.53 [3] 3.8L 0:36.32 +8 Wanderson D'Avila 800m 800m (0:13.88) (0:11.46) (0:12.01) (0:11.78) (0:12.53 [3] 3.8L 0:36.32 +8 6 1 OUTTA BEAUTY 7 66.6 0:11.41 1:01.77 [6] 0:47.67 [5] 0:36.26 [5] 0:24.14 [6] 0:12.34 [5] 4.3L 0:36.26 -2 Rikki Jamieson Overall 800m (0:14.10) (0:14.10) (0:12.12) (0:11.80) (0:12.34) 4.3L 0:36.26 -2 Georgina Cartwright Overall 800m (0:14.17) (0:11.53) (0:11.91) (0:11.89) (0:12.39 [6] 4.8L	3	8	WE GIRLS	1	65.2	0:11.49	1:01.32 [3]	0:47.45 [3]	0:35.96 [4]	0:23.97 [4]	0:12.15 [4]	2L	0:35.96	-6
Jake Molloy 800m 800m (0:14.33) (0:11.58) (0:12.03) (0:11.85) (0:11.73)			Sariah Champkin		Overall	800m	(0:13.87)	(0:11.49)	(0:11.99)	(0:11.82)	(0:12.15)			
5 10 COMBAT MISSION 6 65.4 0:11.46 1:01.66 [5] 0:47.78 [4] 0:36.32 [3] 0:24.31 [3] 0:12.53 [3] 3.8L 0:36.32 +8 Wanderson D'Avila 800m 800m (0:13.88) (0:11.46) (0:12.01) (0:11.78) (0:12.53) 0:36.26 -2 0:36.26 -2 0:47.67 [5] 0:36.26 [5] 0:24.14 [6] 0:12.34 [5] 4.3L 0:36.26 -2 0:47.67 [5] 0:47.67 [5] 0:36.26 [5] 0:24.14 [6] 0:12.34 [5] 4.3L 0:36.26 -2 0:11.41 0:11.4	4	4	FROZEN MISS	4	64.2	0:11.58	1:01.52 [4]	0:47.19 [9]	0:35.61 [9]	0:23.58 [9]	0:11.73 [7]	3L	0:35.61	+3
Wanderson D'Avila 800m 800m (0:13.88) (0:11.46) (0:12.01) (0:11.78) (0:12.53)			Jake Molloy		800m	800m	(0:14.33)	(0:11.58)	(0:12.03)	(0:11.85)	(0:11.73)			
6 1 OUTTA BEAUTY 7 66.6 0:11.41 1:01.77 [6] 0:47.67 [5] 0:36.26 [5] 0:24.14 [6] 0:12.34 [5] 4.3L 0:36.26 -2 Rikki Jamieson Overall 800m (0:14.10) (0:11.41) (0:12.12) (0:11.80) (0:12.34) 7 9 HUSSY EMPRESS 9 65.4 0:11.53 1:01.89 [7] 0:47.72 [6] 0:36.19 [6] 0:24.28 [5] 0:12.39 [6] 4.8L 0:36.19 +7 Georgina Cartwright Overall 800m (0:14.17) (0:11.53) (0:11.91) (0:11.89) (0:12.39) 8 7 NOTHING SERIOUS 8 64.2 0:11.50 1:02.81 [8] 0:48.47 [8] 0:36.97 [8] 0:24.90 [7] 0:12.85 [8] 10.1L 0:36.97 +5 Jason Taylor 800m 800m (0:14.34) (0:11.50) (0:12.07) (0:12.05) (0:12.85) 9 2 HOPETOUN SUNRISE 3 64.2 0:11.59 1:03.55 [9] 0:49.31 [7] 0:37.72 [7] 0:25.60 [8] 0:13.11 [9] 14.4L 0:37.72 -3	5	10	COMBAT MISSION	6	65.4	0:11.46	1:01.66 [5]	0:47.78 [4]	0:36.32 [3]	0:24.31 [3]	0:12.53 [3]	3.8L	0:36.32	+8
Rikki Jamieson Overall 800m (0:14.10) (0:11.41) (0:12.12) (0:11.80) (0:12.34) 7 9 HUSSY EMPRESS 9 65.4 0:11.53 1:01.89 [7] 0:47.72 [6] 0:36.19 [6] 0:24.28 [5] 0:12.39 [6] 4.8L 0:36.19 +7 Georgina Cartwright Overall 800m (0:14.17) (0:11.53) (0:11.91) (0:11.89) (0:12.39) 8 7 NOTHING SERIOUS 8 64.2 0:11.50 1:02.81 [8] 0:48.47 [8] 0:36.97 [8] 0:24.90 [7] 0:12.85 [8] 10.1L 0:36.97 +5 Jason Taylor 800m 800m (0:14.34) (0:11.50) (0:12.07) (0:12.05) (0:12.05) 9 2 HOPETOUN SUNRISE 3 64.2 0:11.59 1:03.55 [9] 0:49.31 [7] 0:37.72 [7] 0:25.60 [8] 0:13.11 [9] 14.4L 0:37.72 -3			Wanderson D'Avila		800m	800m	(0:13.88)	(0:11.46)	(0:12.01)	(0:11.78)	(0:12.53)			
7 9 HUSSY EMPRESS 9 65.4 0:11.53 1:01.89 [7] 0:47.72 [6] 0:36.19 [6] 0:24.28 [5] 0:12.39 [6] 4.8L 0:36.19 +7 Georgina Cartwright Overall 800m (0:14.17) (0:11.53) (0:11.91) (0:11.89) (0:12.39) 8 7 NOTHING SERIOUS 8 64.2 0:11.50 1:02.81 [8] 0:48.47 [8] 0:36.97 [8] 0:24.90 [7] 0:12.85 [8] 10.1L 0:36.97 +5 Jason Taylor 800m 800m (0:14.34) (0:11.50) (0:12.07) (0:12.05) (0:12.85) 9 HOPETOUN SUNRISE 3 64.2 0:11.59 1:03.55 [9] 0:49.31 [7] 0:37.72 [7] 0:25.60 [8] 0:13.11 [9] 14.4L 0:37.72 -3	6	1	OUTTA BEAUTY	7	66.6	0:11.41	1:01.77 [6]	0:47.67 [5]	0:36.26 [5]	0:24.14 [6]	0:12.34 [5]	4.3L	0:36.26	-2
Georgina Cartwright Overall 800m (0:14.17) (0:11.53) (0:11.91) (0:11.89) (0:12.39) 8 7 NOTHING SERIOUS 8 64.2 0:11.50 1:02.81 [8] 0:48.47 [8] 0:36.97 [8] 0:24.90 [7] 0:12.85 [8] 10.1L 0:36.97 +5 Jason Taylor 800m 800m (0:14.34) (0:11.50) (0:12.07) (0:12.05) (0:12.85) 9 2 HOPETOUN SUNRISE 3 64.2 0:11.59 1:03.55 [9] 0:49.31 [7] 0:37.72 [7] 0:25.60 [8] 0:13.11 [9] 14.4L 0:37.72 -3			Rikki Jamieson		Overall	800m	(0:14.10)	(0:11.41)	(0:12.12)	(0:11.80)	(0:12.34)			
8 7 NOTHING SERIOUS 8 64.2 0:11.50 1:02.81 [8] 0:48.47 [8] 0:36.97 [8] 0:24.90 [7] 0:12.85 [8] 10.1L 0:36.97 +5 Jason Taylor 800m 800m (0:14.34) (0:11.50) (0:12.07) (0:12.05) (0:12.85) 9 2 HOPETOUN SUNRISE 3 64.2 0:11.59 1:03.55 [9] 0:49.31 [7] 0:37.72 [7] 0:25.60 [8] 0:13.11 [9] 14.4L 0:37.72 -3	7	9	HUSSY EMPRESS	9	65.4	0:11.53	1:01.89 [7]	0:47.72 [6]	0:36.19 [6]	0:24.28 [5]	0:12.39 [6]	4.8L	0:36.19	+7
Jason Taylor 800m 800m (0:14.34) (0:11.50) (0:12.07) (0:12.05) (0:12.85) 9 2 HOPETOUN SUNRISE 3 64.2 0:11.59 1:03.55 [9] 0:49.31 [7] 0:37.72 [7] 0:25.60 [8] 0:13.11 [9] 14.4L 0:37.72 -3			Georgina Cartwright		Overall	800m	(0:14.17)	(0:11.53)	(0:11.91)	(0:11.89)	(0:12.39)			
9 2 HOPETOUN SUNRISE 3 64.2 0:11.59 1:03.55 [9] 0:49.31 [7] 0:37.72 [7] 0:25.60 [8] 0:13.11 [9] 14.4L 0:37.72 -3	8	7	NOTHING SERIOUS	8	64.2	0:11.50	1:02.81 [8]	0:48.47 [8]	0:36.97 [8]	0:24.90 [7]	0:12.85 [8]	10.1L	0:36.97	+5
			Jason Taylor		800m	800m	(0:14.34)	(0:11.50)	(0:12.07)	(0:12.05)	(0:12.85)			
Matthew Powell 800m 800m (0:14.24) (0:11.59) (0:12.12) (0:12.49) (0:13.11)	9	2	HOPETOUN SUNRISE	3	64.2	0:11.59	1:03.55 [9]	0:49.31 [7]	0:37.72 [7]	0:25.60 [8]	0:13.11 [9]	14.4L	0:37.72	-3
			Matthew Powell		800m	800m	(0:14.24)	(0:11.59)	(0:12.12)	(0:12.49)	(0:13.11)			

Scratched: Tequila Stealer (#3)

Report Created: Sat 11 March 2023 20:00 GMT+10 (Note: Timing is based on position data)

[] Ranking at each section and finish .:-..- No data available at this section

NA No data available

SCN Saddle cloth number
DNF Did not finish
DNT Did not track





Horse/Jockey Name	Mishani Metallic
Final Rank	1
Fastest Section Time (Section)	0:11.43 (800m)
Top Speed [km/h] (Section)	65.3 (Overall)
Race State	Finished



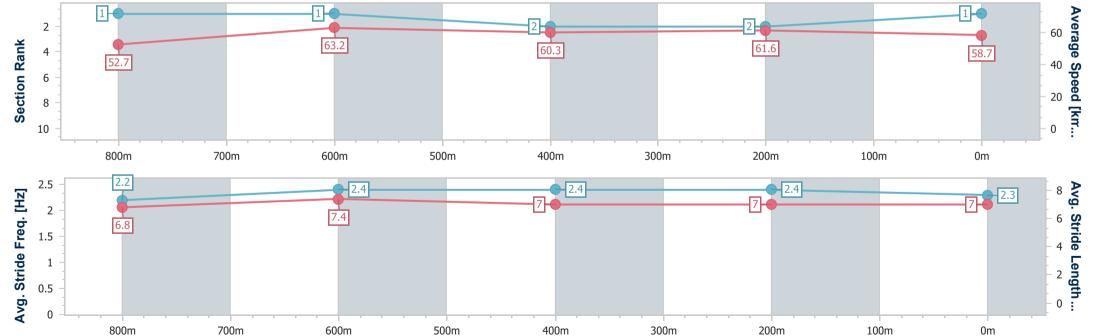
Race 5: RAY WHITE PITTSWORTH QTIS Two-Years-Old Maiden Handicap - 1000m



11 March 2023 - 19:37

Track Rating: Soft 7, Weather: Overcast, Rail Position: +4.0m Entire

Section	Overall	800m	600m	400m	200m
Section Times	1:00.95 [1] (0:13.69)	0:47.26 [1] (0:11.43)	0:35.83 [1] (0:11.95)	0:23.88 [2] (0:11.65)	0:12.23 [2] (0:12.23)
Average Speed [km/h]	52.7	63.2	60.3	61.6	58.7
Top Speed [km/h]	65.3	64.8	62.7	62.9	61.1
Avg. Dist. to Rail [m]	0.7	1.0	0.6	1.0	1.2
Avg. Stride Freq. [Hz]	2.2	2.4	2.4	2.4	2.3
Avg. Stride Length [m]	6.8	7.4	7.0	7.0	7.0



Report Created: Sat 11 March 2023 20:00 GMT+10

[] Ranking at each section and finish

-:--- No data available at this section

NA No data available



Page 2/10



Horse/Jockey Name Final Rank 2 Fastest Section Time (Section) Top Speed [km/h] (Section) Race State Galway Hussler 2 0:11.41 (800m) 65.4 (Overall) Finished



Toowoomba QLD Professional

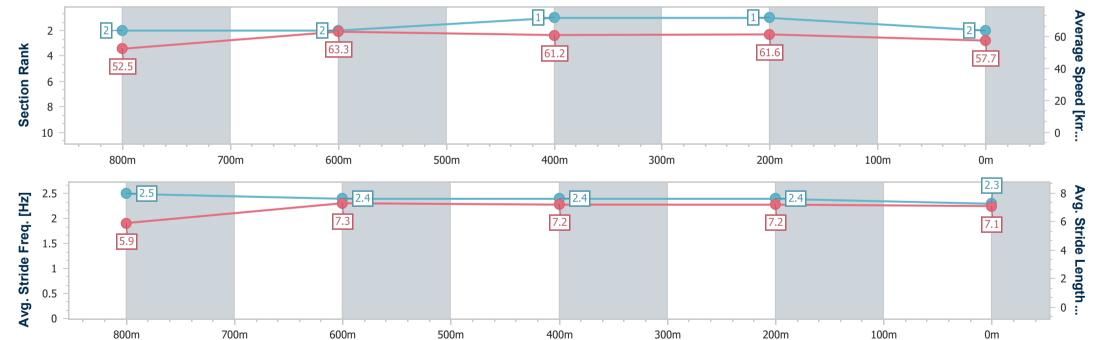
Race 5: RAY WHITE PITTSWORTH QTIS Two-Years-Old Maiden Handicap - 1000m



11 March 2023 - 19:37

Track Rating: Soft 7, Weather: Overcast, Rail Position: +4.0m Entire

Section	Overall	800m	600m	400m	200m
Section Times	1:01.24 [2] (0:13.78)	0:47.46 [2] (0:11.41)	0:36.05 [2] (0:11.86)	0:24.19 [1] (0:11.73)	0:12.46 [1] (0:12.46)
Average Speed [km/h]	52.5	63.3	61.2	61.6	57.7
Top Speed [km/h]	65.4	64.9	62.0	62.9	60.1
Avg. Dist. to Rail [m]	2.9	1.6	1.4	1.4	1.0
Avg. Stride Freq. [Hz]	2.5	2.4	2.4	2.4	2.3
Avg. Stride Length [m]	5.9	7.3	7.2	7.2	7.1



Report Created: Sat 11 March 2023 20:00 GMT+10

[] Ranking at each section and finish

-:--- No data available at this section

NA No data available



Page 3/10



Horse/Jockey Name	We Girls
Final Rank	3
Fastest Section Time (Section)	0:11.49 (800m)
Top Speed [km/h] (Section)	65.2 (Overall)
Race State	Finished



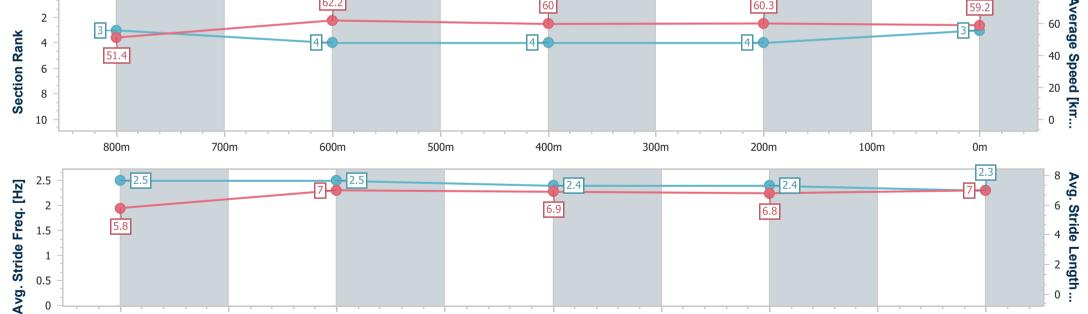
Race 5: RAY WHITE PITTSWORTH QTIS Two-Years-Old Maiden Handicap - 1000m



11 March 2023 - 19:37

Track Rating: Soft 7, Weather: Overcast, Rail Position: +4.0m Entire

Section	Overall	800m	600m	400m	200m
Section Times	1:01.32 [3] (0:13.87)	0:47.45 [3] (0:11.49)	0:35.96 [4] (0:11.99)	0:23.97 [4] (0:11.82)	0:12.15 [4] (0:12.15)
verage Speed [km/h]	51.4	62.2	60.0	60.3	59.2
Top Speed [km/h]	65.2	63.8	62.1	61.6	61.8
Avg. Dist. to Rail [m]	2.8	1.4	0.7	2.7	2.7
Avg. Stride Freq. [Hz]	2.5	2.5	2.4	2.4	2.3
Avg. Stride Length [m]	5.8	7.0	6.9	6.8	7.0
1			62.2		



400m

300m

200m

Report Created: Sat 11 March 2023 20:00 GMT+10

700m

600m

500m

[] Ranking at each section and finish

-:--- No data available at this section

800m

NA No data available



0m

Page 4/10



Horse/Jockey Name	Frozen Miss
Final Rank	4
Fastest Section Time (Section)	0:11.58 (800m)
Top Speed [km/h] (Section)	64.2 (800m)
Race State	Finished



Race 5: RAY WHITE PITTSWORTH QTIS Two-Years-Old Maiden Handicap - 1000m



11 March 2023 - 19:37

Track Rating: Soft 7, Weather: Overcast, Rail Position: +4.0m Entire

Section		Overall	800m	600m	400m	200m							
Section Times		1:01.52 [4] (0:14.33)	0:47.19 [9] (0:11.58)	0:35.61 [9] (0:12.03)	0:23.58 [9] (0:11.85)	0:11.73 [7] (0:11.73)							
Average Speed [ki	m/h]	50.2	62.3	60.5	61.2	61.3							
Top Speed [km/	h]	63.6	64.2	61.4	63.7	62.1							
Avg. Dist. to Rail	[m]	1.4	1.1	1.8	2.9	4.6							
Avg. Stride Freq.	Hz]	2.4	2.4	2.4	2.4	2.4					·		
Avg. Stride Length	[m]	5.8	7.1	7.0	7.2	7.0							
Section Rank	0.2			9			9			7		4	Average Speed [km
80	0m	70	00m	600m	50	00m	400m	30	0m	200m	100m	0m	
	2.4			7.1			7 2.4			7.2		7 2.4	Avg. Stride Length

400m

300m

200m

Report Created: Sat 11 March 2023 20:00 GMT+10

700m

600m

500m

[] Ranking at each section and finish

:--.-- No data available at this section

800m

NA No data available



0m

Page 5/10



Horse/Jockey Name Combat Mission Final Rank 5 Fastest Section Time (Section) Top Speed [km/h] (Section) Race State Combat Mission 5 65.4 (800m) Finished



Toowoomba QLD Professional

Race 5: RAY WHITE PITTSWORTH QTIS Two-Years-Old Maiden Handicap - 1000m



11 March 2023 - 19:37

Track Rating: Soft 7, Weather: Overcast, Rail Position: +4.0m Entire

200m

300m

Section	Overall	800m	600m	400m	200m						
Section Times	1:01.66 [5] (0:13.88)	0:47.78 [4] (0:11.46)	0:36.32 [3] (0:12.01)	0:24.31 [3] (0:11.78)	0:12.53 [3] (0:12.53)						
Average Speed [km/h]	52.4	63.5	60.9	61.4	57.3						
Top Speed [km/h]	65.0	65.4	61.8	63.1	60.4						
Avg. Dist. to Rail [m]	4.1	3.2	2.7	1.6	1.4						
Avg. Stride Freq. [Hz]	2.4	2.5	2.5	2.5	2.4						
vg. Stride Length [m]	6.0	7.1	6.8	6.8	6.6						
4 - 4 - 6 - 8 - 10			3			3		3		5	- 60 - 40 - 20 - 0
800m	70	00m	600m	50	00m	400m	300m	200m	100m	0m	
2.5 - 2.6 - 2.6 - 1.5 - 1 - 1 - 1	4		7.1]		2.5		6.8		6.6	- 8 - 6 - 4

400m

500m

Report Created: Sat 11 March 2023 20:00 GMT+10

700m

600m

[] Ranking at each section and finish

-:--- No data available at this section

800m

NA No data available



0m

Page 6/10



Horse/Jockey Name	Outta Beauty
Final Rank	6
Fastest Section Time (Section)	0:11.41 (800m)
Top Speed [km/h] (Section)	66.6 (Overall)
Race State	Finished



Race 5: RAY WHITE PITTSWORTH QTIS Two-Years-Old Maiden Handicap - 1000m



11 March 2023 - 19:37

Track Rating: Soft 7, Weather: Overcast, Rail Position: +4.0m Entire

Section	Overall	800m	600m	400m	200m							
Section Times	1:01.77 [6] (0:14.10)	0:47.67 [5] (0:11.41)	0:36.26 [5] (0:12.12)	0:24.14 [6] (0:11.80)	0:12.34 [5] (0:12.34)							
Average Speed [km/h]	51.1	63.0	59.2	60.9	58.2							
Top Speed [km/h]	66.6	64.4	62.0	61.8	60.0							
Avg. Dist. to Rail [m]	2.4	0.5	0.8	1.0	0.9							
Avg. Stride Freq. [Hz]	2.4	2.4	2.4	2.4	2.3							
Avg. Stride Length [m]	6.0	7.2	7.0	7.0	6.9							
												80
2 - Section Rank 4 - 51.1 5 5 1.1 5			5			59.2		5			58.2	Average Speed [km
800m	70	00m	600m	50	00m	400m	300m	200m	1	100m	0m	
2.5 - 2 - 2 - 2 - 2 - 2 - 2 - 2 - 2 - 2 -	.4		7.2			7 2.4		7	2.4		6.9	Avg. Stride Length

400m

300m

200m

Report Created: Sat 11 March 2023 20:00 GMT+10

700m

600m

500m

[] Ranking at each section and finish

-:--- No data available at this section

800m

NA No data available



0m

Page 7/10



Horse/Jockey Name Final Rank Fastest Section Time (Section) Top Speed [km/h] (Section) Race State Hussy Empress 7 61.1.53 (800m) 65.4 (Overall) Finished



Toowoomba QLD Professional

Race 5: RAY WHITE PITTSWORTH QTIS Two-Years-Old Maiden Handicap - 1000m



11 March 2023 - 19:37

Track Rating: Soft 7, Weather: Overcast, Rail Position: +4.0m Entire

200m

300m

Section	Overall	800m	600m	400m	200m							
Section Times	1:01.89 [7] (0:14.17)	0:47.72 [6] (0:11.53)	0:36.19 [6] (0:11.91)	0:24.28 [5] (0:11.89)	0:12.39 [6] (0:12.39)							
Average Speed [km/h]	51.7	63.1	60.8	60.8	58.0							
Top Speed [km/h]	65.4	64.5	62.6	61.7	59.6							
Avg. Dist. to Rail [m]	7.8	2.4	1.3	1.3	0.7							
Avg. Stride Freq. [Hz]	2.5	2.4	2.3	2.4	2.3							
Avg. Stride Length [m]	5.8	7.2	7.2	7.1	7.0							
Section Rank 2 - 51.7 8 - 6 - 6 - 6 - 6 - 6 - 6 - 6 - 6 - 6 -			6			5			60.8		7	Average Speed [km
800m	70	00m	600m	50	00m	400m	30	00m	200m	100m	0m	
2.5 - 2.5 -	5		7.2]		7.2			7.1		2.3	8 6 4 2 2

400m

Report Created: Sat 11 March 2023 20:00 GMT+10

700m

600m

500m

[] Ranking at each section and finish

-:--- No data available at this section

800m

NA No data available



0m

Page 8/10



Horse/Jockey Name	Nothing Serious
Final Rank	8
Fastest Section Time (Section)	0:11.50 (800m)
Top Speed [km/h] (Section)	64.2 (800m)
Race State	Finished



Race 5: RAY WHITE PITTSWORTH QTIS Two-Years-Old Maiden Handicap - 1000m



11 March 2023 - 19:37

Track Rating: Soft 7, Weather: Overcast, Rail Position: +4.0m Entire

Section	Overall	800m	600m	400m	200m						
Section Times	1:02.81 [8] (0:14.34)	0:48.47 [8] (0:11.50)	0:36.97 [8] (0:12.07)	0:24.90 [7] (0:12.05)	0:12.85 [8] (0:12.85)						
Average Speed [km/h]	50.7	63.0	60.2	59.8	56.0						
Top Speed [km/h]	63.8	64.2	61.1	61.6	57.9						
Avg. Dist. to Rail [m]	4.7	2.3	1.9	1.1	1.3						
Avg. Stride Freq. [Hz]	2.4	2.5	2.4	2.5	2.3						
Avg. Stride Length [m]	5.9	6.9	6.9	6.7	6.7						
2 Section Rank 4 6 10 10 10 10 10 10 10 10 10 10 10 10 10			8			7		59.8		8	40 Speed [km
800m	70	00m	600m	50	00m	400m	300m	200m	100m	0m	
2.5 - 2.4 - 2.4 - 2.4 - 2.4 - 2.5 - 2.4 - 2.4 - 2.5 - 2.4 - 2.4 - 2.5 - 2.4 - 2.4 - 2.5 - 2.4 - 2.4 - 2.5 - 2.4 - 2.4 - 2.5 - 2.4 -	1		6.9]		6.9		6.7		6.7	8 6 4 2 2 0

400m

300m

200m

Report Created: Sat 11 March 2023 20:00 GMT+10

700m

600m

500m

[] Ranking at each section and finish

-:--- No data available at this section

800m

NA No data available



0m

Page 9/10



Horse/Jockey Name	Hopetoun Sunrise
Final Rank	9
Fastest Section Time (Section)	0:11.59 (800m)
Top Speed [km/h] (Section)	64.2 (800m)
Paco Stato	Einishad



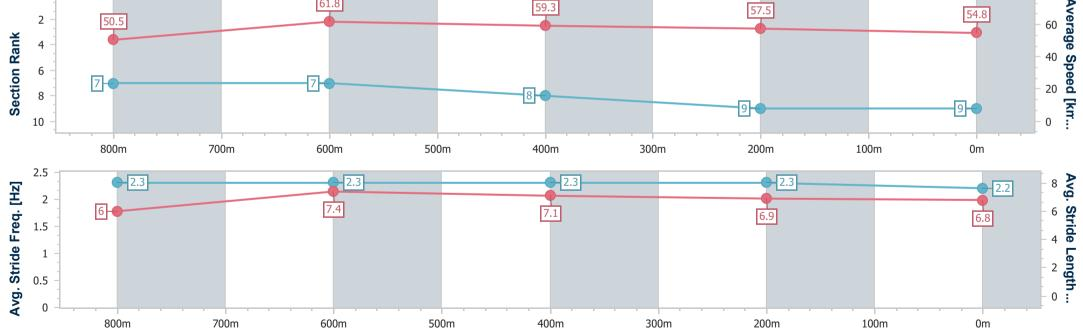
Race 5: RAY WHITE PITTSWORTH QTIS Two-Years-Old Maiden Handicap - 1000m



11 March 2023 - 19:37

Track Rating: Soft 7 Weather: Overcast Rail Position: +4 0m Entire

			,				Track Rating: Soft 7, Weather: Overcast, Rail Position: +4.0m Entire							
Section	Overall	800m	600m	400m	200m									
Section Times	1:03.55 [9] (0:14.24)	0:49.31 [7] (0:11.59)	0:37.72 [7] (0:12.12)	0:25.60 [8] (0:12.49)	0:13.11 [9] (0:13.11)									
Average Speed [km/h]	50.5	61.8	59.3	57.5	54.8									
Top Speed [km/h]	64.0	64.2	60.9	59.4	57.5									
Avg. Dist. to Rail [m]	1.1	1.0	0.4	0.6	1.9									
Avg. Stride Freq. [Hz]	2.3	2.3	2.3	2.3	2.2									
Avg. Stride Length [m]	6.0	7.4	7.1	6.9	6.8									
2 - 50.5 4 -			61.8			59.3			57.5			54.8	60	



Report Created: Sat 11 March 2023 20:00 GMT+10

Ranking at each section and finish []

No data available at this section -:----

800m

No data available NA



Page 10/10