

Race 2: MARTIN COLLINS BENCHMARK 62 Handicap - 1200m



18 March 2023 - 13:29

Track Rating: Synthetic, Weather: Fine, Rail Position: True Entire

Secti Field	on Times	S				Overall 1:11.46 (0:13.51)	1000m 0:57.95 (0:11.27)	800m 0:46.68 (0:11.16)	600m 0:35.52 (0:11.45)	400m 0:24.07 (0:11.75)	200m 0:12.32 (0:12.32)		Last 600m 0:35.52	
Rank	TAE	3 Horse/Jockey	Barrier	Top Speed [km/h]	Fastest Section							Margin		Distance Travelled [m]
1	4	EXPRESSO LOVE	4	65.4	0:11.28	1:11.46 [1]	0:57.95 [1]	0:46.64 [2]	0:35.36 [2]	0:23.92 [2]	0:12.13 [2]	1:11.46	0:35.36	
		Noel Callow		800m	800m	(0:13.51)	(0:11.31)	(0:11.28)	(0:11.44)	(0:11.79)	(0:12.13)			
2	1	QUIET RIOT	1	65.6	0:11.16	1:11.61 [2]	0:58.06 [2]	0:46.83 [1]	0:35.67 [1]	0:24.22 [1]	0:12.47 [1]	0.8L	0:35.67	-6
		Jake Molloy		800m	800m	(0:13.55)	(0:11.23)	(0:11.16)	(0:11.45)	(0:11.75)	(0:12.47)			
3	5	LATE NIGHT DEVIL	2	65.6	0:11.29	1:12.79 [3]	0:59.04 [3]	0:47.75 [3]	0:36.43 [3]	0:24.97 [4]	0:12.73 [4]	7.6L	0:36.43	-4
		Sean Cormack		Overall	1000m	(0:13.75)	(0:11.29)	(0:11.32)	(0:11.46)	(0:12.24)	(0:12.73)			
4	3	NERETVA	5	65.8	0:11.28	1:13.19 [4]	0:59.32 [4]	0:48.04 [4]	0:36.71 [4]	0:25.31 [3]	0:13.13 [3]	9.9L	0:36.71	-1
		Corey Bayliss		Overall	1000m	(0:13.87)	(0:11.28)	(0:11.33)	(0:11.40)	(0:12.18)	(0:13.13)			
5	2	DANAWI	3	65.6	0:11.22	1:14.74 [5]	1:00.55 [5]	0:49.33 [5]	0:37.87 [5]	0:25.78 [5]	0:13.16 [5]	18.9L	0:37.87	-2
		Nathan Thomas		1000m	1000m	(0:14.19)	(0:11.22)	(0:11.46)	(0:12.09)	(0:12.62)	(0:13.16)			

Report Created: Sat 18 March 2023 13:40 GMT+10 (Note: Timing is based on position data)

[] Ranking at each section and finish
-:---- No data available at this section

No data available

NA

SCN Saddle cloth number
DNF Did not finish
DNT Did not track





Horse/Jockey Name	Expresso Love
Final Rank	1
Fastest Section Time (Section)	0:11.28 (800m)
Top Speed [km/h] (Section)	65.4 (800m)
Race State	Finished



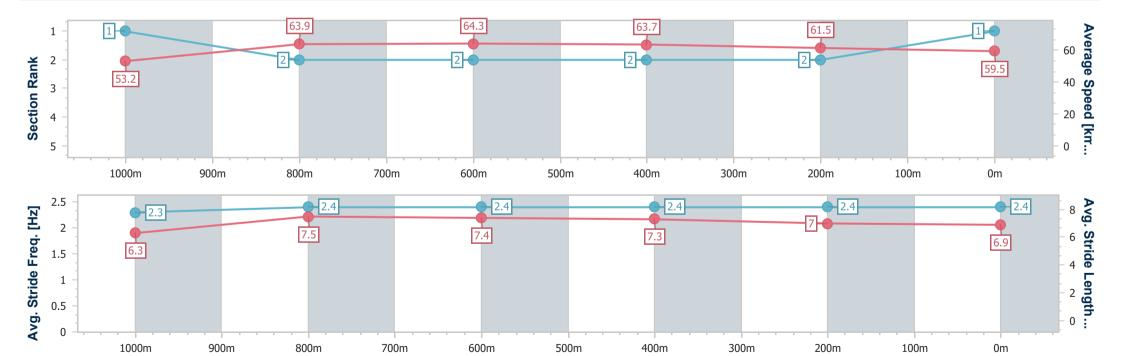
Race 2: MARTIN COLLINS BENCHMARK 62 Handicap - 1200m



18 March 2023 - 13:29

Track Rating: Synthetic , Weather: Fine, Rail Position: True Entire

Section	Overall	1000m	800m	600m	400m	200m
Section Times	1:11.46 [1] (0:13.51)	0:57.95 [1] (0:11.31)	0:46.64 [2] (0:11.28)	0:35.36 [2] (0:11.44)	0:23.92 [2] (0:11.79)	0:12.13 [2] (0:12.13)
Average Speed [km/h]	53.2	63.9	64.3	63.7	61.5	59.5
Top Speed [km/h]	64.9	65.1	65.4	65.1	62.5	62.2
Avg. Dist. to Rail [m]	4.4	1.5	1.4	2.4	3.1	7.0
Avg. Stride Freq. [Hz]	2.3	2.4	2.4	2.4	2.4	2.4
Avg. Stride Length [m]	6.3	7.5	7.4	7.3	7.0	6.9



Report Created: Sat 18 March 2023 13:40 GMT+10

[] Ranking at each section and finish

-:--- No data available at this section

NA No data available





Horse/Jockey Name	Quiet Riot
Final Rank	2
Fastest Section Time (Section)	0:11.16 (800m)
Top Speed [km/h] (Section)	65.6 (800m)
Race State	Finished



Aguis Park Gold Coast Poly QLD Professional

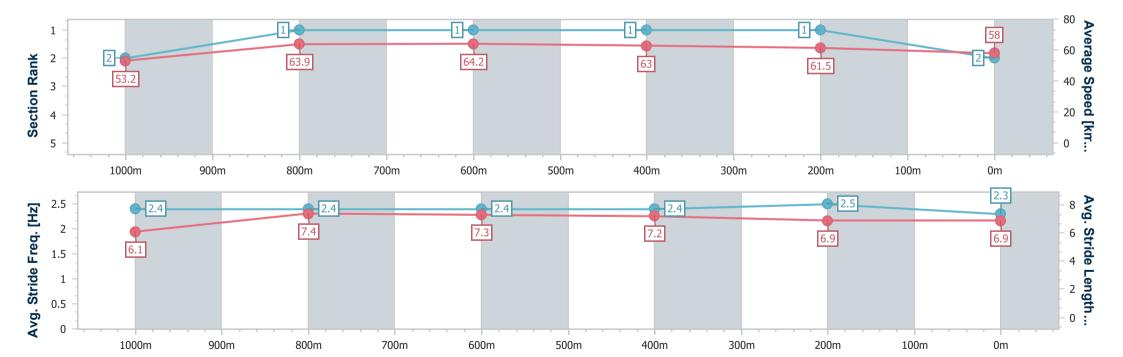
Race 2: MARTIN COLLINS BENCHMARK 62 Handicap - 1200m



18 March 2023 - 13:29

Track Rating: Synthetic, Weather: Fine, Rail Position: True Entire

Section	Overall	1000m	800m	600m	400m	200m
Section Times	1:11.61 [2] (0:13.55)	0:58.06 [2] (0:11.23)	0:46.83 [1] (0:11.16)	0:35.67 [1] (0:11.45)	0:24.22 [1] (0:11.75)	0:12.47 [1] (0:12.47)
Average Speed [km/h]	53.2	63.9	64.2	63.0	61.5	58.0
Top Speed [km/h]	65.0	65.3	65.6	64.3	62.3	60.3
Avg. Dist. to Rail [m]	1.5	0.5	0.9	0.5	1.5	4.1
Avg. Stride Freq. [Hz]	2.4	2.4	2.4	2.4	2.5	2.3
Avg. Stride Length [m]	6.1	7.4	7.3	7.2	6.9	6.9



Report Created: Sat 18 March 2023 13:40 GMT+10

[] Ranking at each section and finish

No data available at this section -0----

No data available NA



Page 3/6



Horse/Jockey Name	Late Night Devil
Final Rank	3
Fastest Section Time (Section)	0:11.29 (1000m)
Top Speed [km/h] (Section)	65.6 (Overall)
Race State	Finished



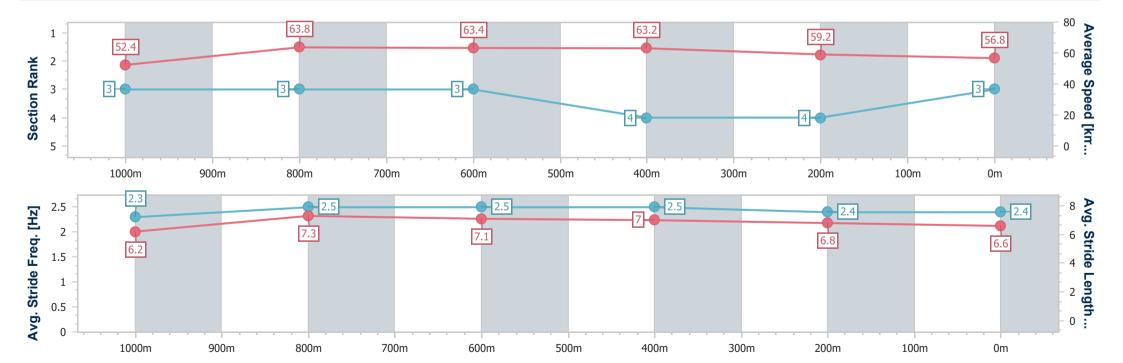
Race 2: MARTIN COLLINS BENCHMARK 62 Handicap - 1200m



18 March 2023 - 13:29

Track Rating: Synthetic , Weather: Fine, Rail Position: True Entire

Section	Overall	1000m	800m	600m	400m	200m
Section Times	1:12.79 [3] (0:13.75)	0:59.04 [3] (0:11.29)	0:47.75 [3] (0:11.32)	0:36.43 [3] (0:11.46)	0:24.97 [4] (0:12.24)	0:12.73 [4] (0:12.73)
Average Speed [km/h]	52.4	63.8	63.4	63.2	59.2	56.8
Top Speed [km/h]	65.6	65.5	63.8	64.6	61.2	58.5
Avg. Dist. to Rail [m]	2.7	0.3	0.9	1.5	3.6	6.4
Avg. Stride Freq. [Hz]	2.3	2.5	2.5	2.5	2.4	2.4
Avg. Stride Length [m]	6.2	7.3	7.1	7.0	6.8	6.6



Report Created: Sat 18 March 2023 13:40 GMT+10

[] Ranking at each section and finish

-:--- No data available at this section

NA No data available





Horse/Jockey Name	Neretva
Final Rank	4
Fastest Section Time (Section)	0:11.28 (1000m)
Top Speed [km/h] (Section)	65.8 (Overall)
Race State	Finished



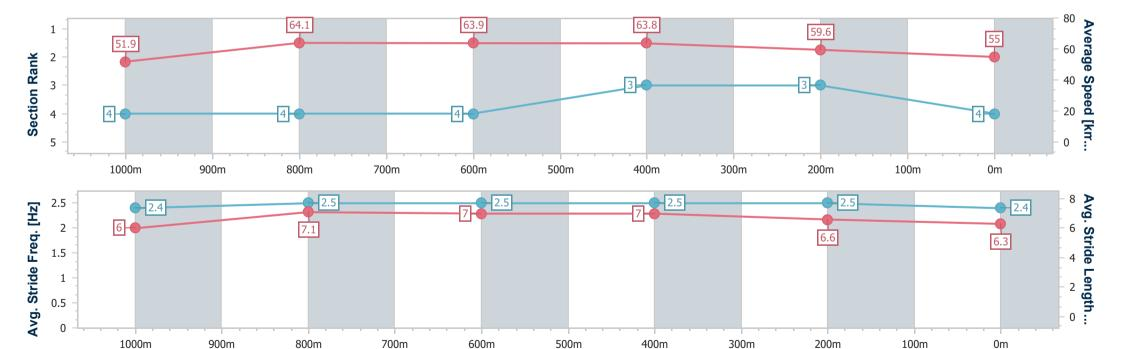
Race 2: MARTIN COLLINS BENCHMARK 62 Handicap - 1200m



18 March 2023 - 13:29

Track Rating: Synthetic , Weather: Fine, Rail Position: True Entire

Section	Overall	1000m	800m	600m	400m	200m
Section Times	1:13.19 [4] (0:13.87)	0:59.32 [4] (0:11.28)	0:48.04 [4] (0:11.33)	0:36.71 [4] (0:11.40)	0:25.31 [3] (0:12.18)	0:13.13 [3] (0:13.13)
Average Speed [km/h]	51.9	64.1	63.9	63.8	59.6	55.0
Top Speed [km/h]	65.8	65.7	64.5	65.3	61.9	58.8
Avg. Dist. to Rail [m]	4.8	1.8	1.0	1.9	3.8	7.3
Avg. Stride Freq. [Hz]	2.4	2.5	2.5	2.5	2.5	2.4
Avg. Stride Length [m]	6.0	7.1	7.0	7.0	6.6	6.3



Report Created: Sat 18 March 2023 13:40 GMT+10

[] Ranking at each section and finish

-:--- No data available at this section

NA No data available



Page 5/6



Horse/Jockey Name	Danawi
Final Rank	5
Fastest Section Time (Section)	0:11.22 (1000m)
Top Speed [km/h] (Section)	65.6 (1000m)
Race State	Finished



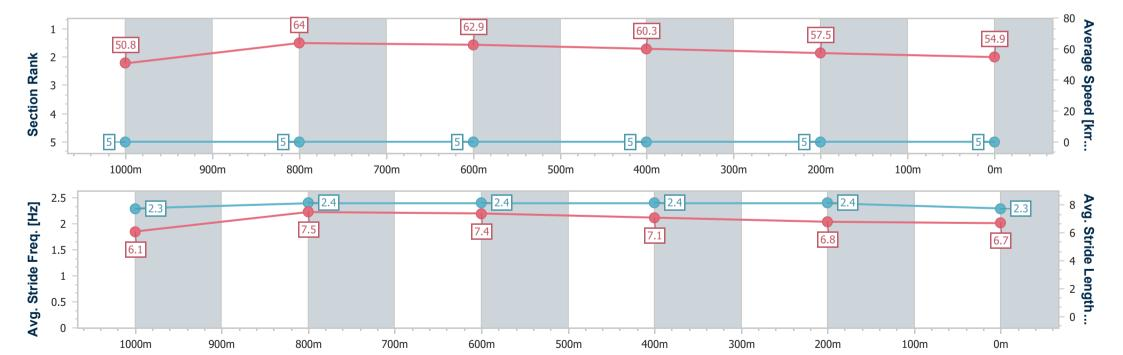
Race 2: MARTIN COLLINS BENCHMARK 62 Handicap - 1200m



18 March 2023 - 13:29

Track Rating: Synthetic , Weather: Fine, Rail Position: True Entire

Section	Overall	1000m	800m	600m	400m	200m			
Section Times	1:14.74 [5] (0:14.19)	1:00.55 [5] (0:11.22)	0:49.33 [5] (0:11.46)	0:37.87 [5] (0:12.09)	0:25.78 [5] (0:12.62)	0:13.16 [5] (0:13.16)			
Average Speed [km/h]	50.8	64.0	62.9	60.3	57.5	54.9			
Top Speed [km/h]	65.2	65.6	63.5	63.1	58.4	56.4			
Avg. Dist. to Rail [m]	3.3	0.4	0.7	2.5	4.0	4.5			
Avg. Stride Freq. [Hz]	2.3	2.4	2.4	2.4	2.4	2.3			
Avg. Stride Length [m]	6.1	7.5	7.4	7.1	6.8	6.7			



Report Created: Sat 18 March 2023 13:40 GMT+10

[] Ranking at each section and finish

-:--- No data available at this section

NA No data available



Page 6/6