

Race 5: SIRROMET QTIS Three-Year-Old Maiden Handicap - 1350m

31 March 2023 - 15:13



Track Rating: Soft 6, Weather: Fine, Rail Position: +5M Entire

Sectio Field 1		i -				Overall 1:22.63 (0:11.59)	1200m 1:11.04 (0:11.70)	1000m 0:59.34 (0:11.98)	800m 0:47.36 (0:11.72)	600m 0:35.64 (0:11.78)	400m 0:23.86 (0:11.99)	Last 600m 0:35.64	
Rank	ТАВ	Horse/Jockey	Barrier	Top Speed [km/h]	Fastest Section								Distance Travelled [m]
1	11	PERSUAL	6	64.0	0:11.66	1:22.63 [1]	1:10.70 [5]	0:59.04 [5]	0:47.09 [5]	0:35.39 [5]	0:23.66 [4]	0:35.39	
		Taylor Marshall		1200m	1200m	(0:11.93)	(0:11.66)	(0:11.95)	(0:11.70)	(0:11.73)	(0:11.79)		
2	7	OUR DRUMMER	17	62.7	0:11.64	1:22.67 [2]	1:10.62 [6]	0:58.87 [6]	0:46.87 [6]	0:35.13 [6]	0:23.49 [6]	0:35.13	+1
		Sean Cormack		1200m	600m	(0:12.05)	(0:11.75)	(0:12.00)	(0:11.74)	(0:11.64)	(0:11.73)		
3	9	DYSTOPIAN	4	63.2	0:11.63	1:22.80 [3]	1:11.09 [2]	0:59.39 [2]	0:47.35 [4]	0:35.72 [3]	0:23.97 [2]	0:35.72	+1
		James Orman		800m	800m	(0:11.71)	(0:11.70)	(0:12.04)	(0:11.63)	(0:11.75)	(0:11.96)		
4	16	RALLY	11	62.7	0:11.71	1:23.15 [4]	1:11.33 [3]	0:59.62 [3]	0:47.75 [2]	0:35.98 [4]	0:24.07 [5]	0:35.98	+6
		Damien Thornton		1200m	1200m	(0:11.82)	(0:11.71)	(0:11.87)	(0:11.77)	(0:11.91)	(0:12.07)		
5	6	ITALIAN AWARD	7	63.0	0:11.57	1:23.24 [5]	1:11.38 [4]	0:59.70 [4]	0:47.82 [3]	0:36.25 [2]	0:24.36 [3]	0:36.25	+5
		Jim Byrne		1200m	800m	(0:11.86)	(0:11.68)	(0:11.88)	(0:11.57)	(0:11.89)	(0:12.12)		
6	17	MY DAY	1	63.0	0:11.59	1:23.46 [6]	1:11.87 [1]	1:00.17 [1]	0:48.19 [1]	0:36.47 [1]	0:24.69 [1]	0:36.47	+1
		Nozi Tomizawa		1200m	Overall	(0:11.59)	(0:11.70)	(0:11.98)	(0:11.72)	(0:11.78)	(0:12.09)		
7	12	NGOZI	12	63.0	0:11.74	1:23.69 [7]	1:11.40 [8]	0:59.61 [8]	0:47.60 [8]	0:35.86 [8]	0:24.09 [7]	0:35.86	+3
		Casey Waddell		800m	800m	(0:12.29)	(0:11.79)	(0:12.01)	(0:11.74)	(0:11.77)	(0:12.06)		
8	1	AFRICAN ZULU	2	61.4	0:11.78	1:25.48 [8]	1:13.41 [7]	1:01.45 [7]	0:49.53 [7]	0:37.75 [7]	0:25.72 [8]	0:37.75	+0
		Michael Cahill		800m	800m	(0:12.07)	(0:11.96)	(0:11.92)	(0:11.78)	(0:12.03)	(0:12.55)		

Scratched: Paienbara (#2), Prince Of Pop (#3), Shaggy Rogers (#4), I Say Boom (#5), West Cork (#8), Paris Avenue (#10), Zoraydah (#13), Creative (#14), Irrigator (#15)

Report Created: Fri 31 March 2023 15:45 GMT+10 (Note: Timing is based on position data)

[] Ranking at each section and finish

-:--- No data available at this section

NA No data available

SCN Saddle cloth number

DNF Did not finish

DNT Did not track



Page 1/10



Race 5: SIRROMET QTIS Three-Year-Old Maiden Handicap - 1350m

31 March 2023 - 15:13



Track Rating: Soft 6, Weather: Fine, Rail Position: +5M Entire

Sectio Field		i				200m 0:11.87 (0:11.87)			Last 600m 0:35.64	
Rank	TAB	Horse/Jockey	Barrier	Top Speed [km/h]	Fastest Section		Margin			Distance Travelled [m]
1	11	PERSUAL	6	64.0	0:11.66	0:11.87 [1]	1:22.63		0:35.39	
		Taylor Marshall		1200m	1200m	(0:11.87)				
2	7	OUR DRUMMER	17	62.7	0:11.64	0:11.76 [4]	0.2L		0:35.13	+1
		Sean Cormack		1200m	600m	(0:11.76)				
3	9	DYSTOPIAN	4	63.2	0:11.63	0:12.01 [2]	1L		0:35.72	+1
		James Orman		800m	800m	(0:12.01)				
4	16	RALLY	11	62.7	0:11.71	0:12.00 [6]	3L		0:35.98	+6
		Damien Thornton		1200m	1200m	(0:12.00)				
5	6	ITALIAN AWARD	7	63.0	0:11.57	0:12.24 [5]	3.5L		0:36.25	+5
		Jim Byrne		1200m	800m	(0:12.24)				
6	17	MY DAY	1	63.0	0:11.59	0:12.60 [3]	4.8L		0:36.47	+1
		Nozi Tomizawa		1200m	Overall	(0:12.60)				
7	12	NGOZI	12	63.0	0:11.74	0:12.03 [7]	6.1L		0:35.86	+3
		Casey Waddell		800m	800m	(0:12.03)				
8	1	AFRICAN ZULU	2	61.4	0:11.78	0:13.17 [8]	16.6L		0:37.75	+0
		Michael Cahill		800m	800m	(0:13.17)				

Scratched: Paienbara (#2), Prince Of Pop (#3), Shaggy Rogers (#4), I Say Boom (#5), West Cork (#8), Paris Avenue (#10), Zoraydah (#13), Creative (#14), Irrigator (#15)

Report Created: Fri 31 March 2023 15:45 GMT+10 (Note: Timing is based on position data)

[] Ranking at each section and finish

-:--.-- No data available at this section

NA No data available

SCN Saddle cloth number

DNF Did not finish

DNT Did not track



Page 2/10

Horse/Jockey Name	Persual
Final Rank	1
Fastest Section Time (Section)	0:11.66 (1200m)
Top Speed [km/h] (Section)	64.0 (1200m)
Race State	Finished

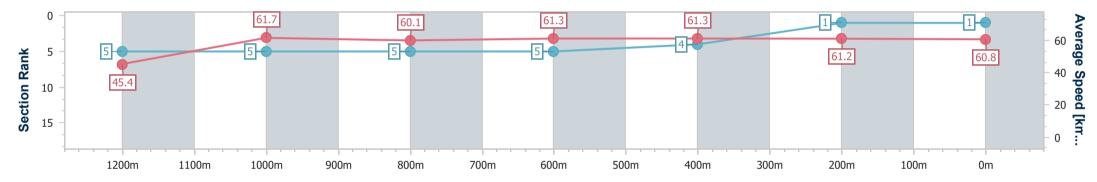


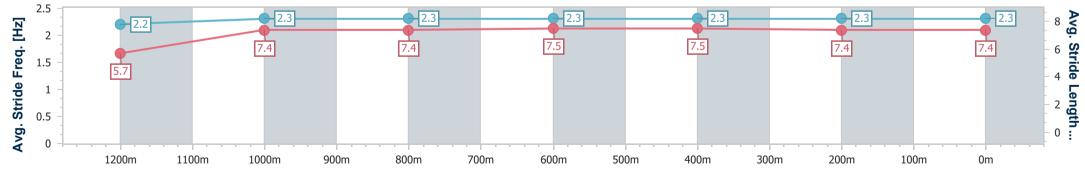
Ipswich QLD Professional Race 5: SIRROMET QTIS Three-Year-Old Maiden Handicap -1350m



31 March 2023 - 15:13 Track Rating: Soft 6, Weather: Fine, Rail Position: +5M Entire

Section	Overall	1200m	1000m	800m	600m	400m	200m
Section Times	1:22.63 [1] (0:11.93)	1:10.70 [5] (0:11.66)	0:59.04 [5] (0:11.95)	0:47.09 [5] (0:11.70)	0:35.39 [5] (0:11.73)	0:23.66 [4] (0:11.79)	0:11.87 [1] (0:11.87)
Average Speed [km/h]	45.4	61.7	60.1	61.3	61.3	61.2	60.8
Top Speed [km/h]	62.4	64.0	60.8	62.7	61.9	62.0	61.9
Avg. Dist. to Rail [m]	2.8	0.5	0.8	0.9	0.4	1.7	2.7
Avg. Stride Freq. [Hz]	2.2	2.3	2.3	2.3	2.3	2.3	2.3
Avg. Stride Length [m]	5.7	7.4	7.4	7.5	7.5	7.4	7.4





Report Created: Fri 31 March 2023 15:45 GMT+10

[] Ranking at each section and finish

No data available at this section $\{a_i^*\}_{i=1,\dots,n-1}$

No data available NA



Page 3/10

Horse/Jockey Name	Our Drummer
Final Rank	2
Fastest Section Time (Section)	0:11.64 (600m)
Top Speed [km/h] (Section)	62.7 (1200m)
Race State	Finished

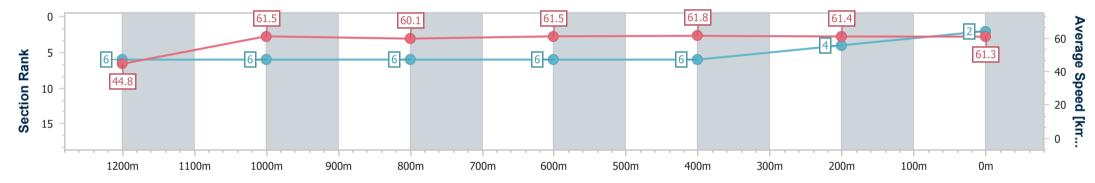


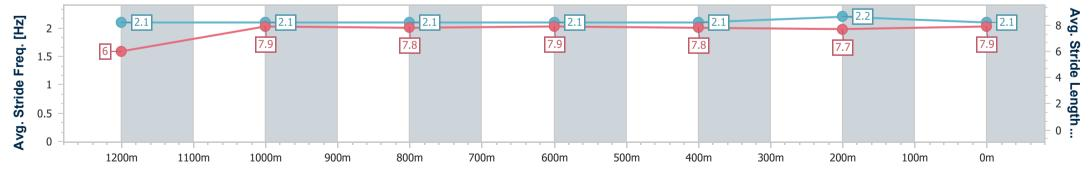
Race 5: SIRROMET QTIS Three-Year-Old Maiden Handicap -1350m 31 March 2023 - 15:13



Track Rating: Soft 6, Weather: Fine, Rail Position: +5M Entire

Section	Overall	1200m	1000m	800m	600m	400m	200m
Section Times	1:22.67 [2 (0:12.05)] 1:10.62 [6] (0:11.75)	0:58.87 [6] (0:12.00)	0:46.87 [6] (0:11.74)	0:35.13 [6] (0:11.64)	0:23.49 [6] (0:11.73)	0:11.76 [4] (0:11.76)
Average Speed [kn	n/h] 44.8	61.5	60.1	61.5	61.8	61.4	61.3
Top Speed [km/h	n] 60.5	62.7	61.2	62.7	62.5	62.3	62.5
Avg. Dist. to Rail [m] 6.9	2.0	0.9	0.4	0.6	0.6	0.7
Avg. Stride Freq. [I	Hz] 2.1	2.1	2.1	2.1	2.1	2.2	2.1
Avg. Stride Length	[m] 6.0	7.9	7.8	7.9	7.8	7.7	7.9





Report Created: Fri 31 March 2023 15:45 GMT+10

[] Ranking at each section and finish

-:--- No data available at this section

NA No data available



Page 4/10

Horse/Jockey Name	Dystopian
Final Rank	3
Fastest Section Time (Section)	0:11.63 (800m)
Top Speed [km/h] (Section)	63.2 (800m)
Race State	Finished



Race 5: SIRROMET QTIS Three-Year-Old Maiden Handicap -1350m 31 March 2023 - 15:13

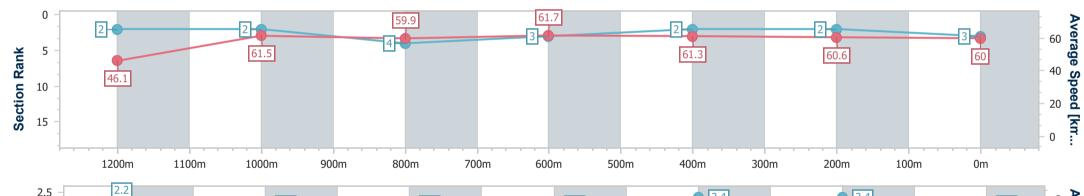


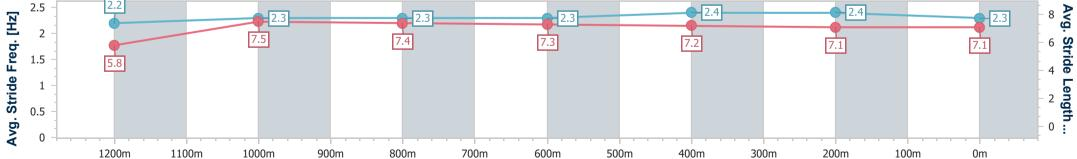
Page 5/10

data processed by

Track Rating: Soft 6, Weather: Fine, Rail Position: +5M Entire

Section	Overall	1200m	1000m	800m	600m	400m	200m
Section Times	1:22.80 [3] (0:11.71)	1:11.09 [2] (0:11.70)	0:59.39 [2] (0:12.04)	0:47.35 [4] (0:11.63)	0:35.72 [3] (0:11.75)	0:23.97 [2] (0:11.96)	0:12.01 [2] (0:12.01)
Average Speed [km/h]	46.1	61.5	59.9	61.7	61.3	60.6	60.0
Top Speed [km/h]	62.0	62.4	60.4	63.2	62.2	61.9	61.6
Avg. Dist. to Rail [m]	2.0	0.9	0.3	0.5	0.2	1.5	1.9
Avg. Stride Freq. [Hz]	2.2	2.3	2.3	2.3	2.4	2.4	2.3
Avg. Stride Length [m]	5.8	7.5	7.4	7.3	7.2	7.1	7.1





Report Created: Fri 31 March 2023 15:45 GMT+10

[] Ranking at each section and finish

-:--- No data available at this section

NA No data available

E

Т

Horse/Jockey Name	Rally
Final Rank	4
Fastest Section Time (Section)	0:11.71 (1200m)
Fop Speed [km/h] (Section)	62.7 (1200m)
Race State	Finished



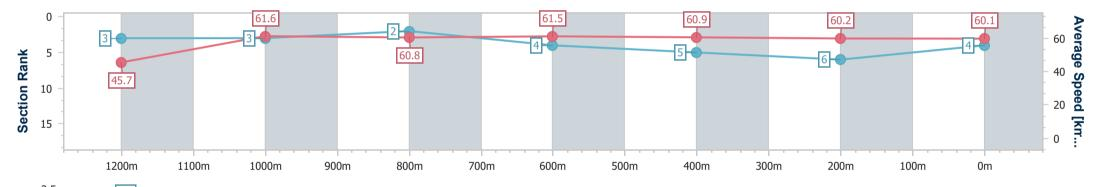
Race 5: SIRROMET QTIS Three-Year-Old Maiden Handicap - 1350m

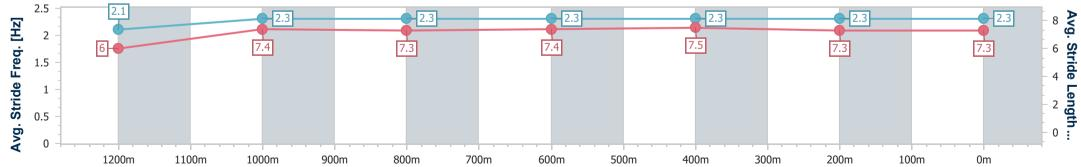


31 March 2023 - 15:13 Track Rating: Soft 6, Weather: Fine, Rail Position: +5M Entire

Section	Overall	1200m	1000m	800m	600m	400m	200m
Section Times	1:23.15 [4] (0:11.82)	1:11.33 [3] (0:11.71)	0:59.62 [3] (0:11.87)	0:47.75 [2] (0:11.77)	0:35.98 [4] (0:11.91)	0:24.07 [5] (0:12.07)	0:12.00 [6] (0:12.00)
Average Speed [km/h]	45.7	61.6	60.8	61.5	60.9	60.2	60.1
Top Speed [km/h]	61.4	62.7	61.7	62.5	61.6	61.7	61.6
Avg. Dist. to Rail [m]	4.6	2.4	1.5	1.2	1.7	2.4	2.0
Avg. Stride Freq. [Hz]	2.1	2.3	2.3	2.3	2.3	2.3	2.3
Avg. Stride Length [m]	6.0	7.4	7.3	7.4	7.5	7.3	7.3

RACING





Report Created: Fri 31 March 2023 15:45 GMT+10

[] Ranking at each section and finish

-:--- No data available at this section

NA No data available



Page 6/10

Horse/Jockey Name	Italian Award
Final Rank	5
Fastest Section Time (Section)	0:11.57 (800m)
Top Speed [km/h] (Section)	63.0 (1200m)
Race State	Finished

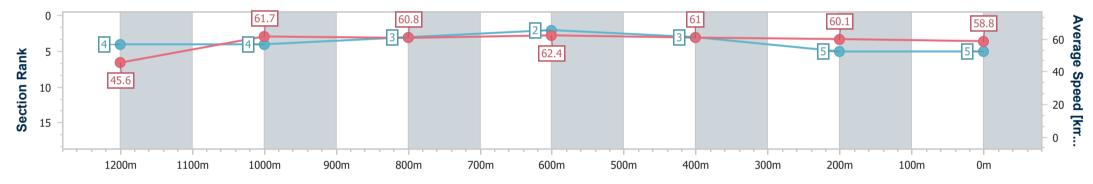


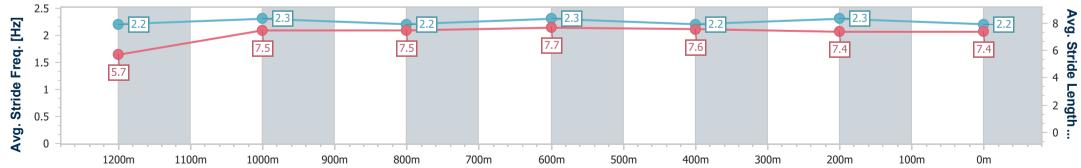
Race 5: SIRROMET QTIS Three-Year-Old Maiden Handicap -1350m



31 March 2023 - 15:13 Track Rating: Soft 6, Weather: Fine, Rail Position: +5M Entire

Section	Overall	1200m	1000m	800m	600m	400m	200m
Section Times	1:23.24 [5] (0:11.86)	1:11.38 [4] (0:11.68)	0:59.70 [4] (0:11.88)	0:47.82 [3] (0:11.57)	0:36.25 [2] (0:11.89)	0:24.36 [3] (0:12.12)	0:12.24 [5] (0:12.24)
Average Speed [km/h]	45.6	61.7	60.8	62.4	61.0	60.1	58.8
Top Speed [km/h]	62.1	63.0	62.4	62.8	61.6	60.5	60.0
Avg. Dist. to Rail [m]	4.2	1.4	0.9	0.9	1.8	3.7	4.5
Avg. Stride Freq. [Hz]	2.2	2.3	2.2	2.3	2.2	2.3	2.2
Avg. Stride Length [m]	5.7	7.5	7.5	7.7	7.6	7.4	7.4





Report Created: Fri 31 March 2023 15:45 GMT+10

[] Ranking at each section and finish

-:--- No data available at this section

NA No data available



Page 7/10

Horse/Jockey Name	Му Day
Final Rank	6
Fastest Section Time (Section)	0:11.59 (Overall)
Top Speed [km/h] (Section)	63.0 (1200m)
Race State	Finished



Ipswich QLD Professional

Race 5: SIRROMET QTIS Three-Year-Old Maiden Handicap -1350m 31 March 2023 - 15:13

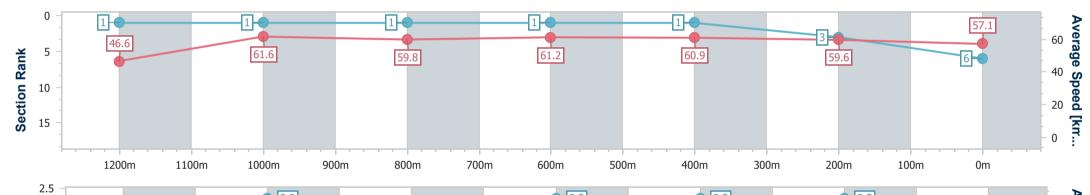


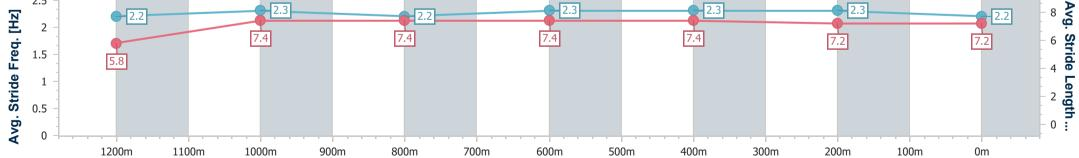
Page 8/10

data processed by

Track Rating: Soft 6, Weather: Fine, Rail Position: +5M Entire

Section	Overall	1200m	1000m	800m	600m	400m	200m
Section Times	1:23.46 [6] (0:11.59)	1:11.87 [1] (0:11.70)	1:00.17 [1] (0:11.98)	0:48.19 [1] (0:11.72)	0:36.47 [1] (0:11.78)	0:24.69 [1] (0:12.09)	0:12.60 [3] (0:12.60)
Average Speed [km/h]	46.6	61.6	59.8	61.2	60.9	59.6	57.1
Top Speed [km/h]	62.1	63.0	61.3	62.4	62.0	60.9	60.0
Avg. Dist. to Rail [m]	1.0	0.5	1.1	1.3	0.9	0.3	0.6
Avg. Stride Freq. [Hz]	2.2	2.3	2.2	2.3	2.3	2.3	2.2
Avg. Stride Length [m]	5.8	7.4	7.4	7.4	7.4	7.2	7.2





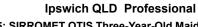
Report Created: Fri 31 March 2023 15:45 GMT+10

[] Ranking at each section and finish

No data available at this section $\{a_i^*\}_{i=1,\dots,n-1}$

No data available NA

Horse/Jockey Name	Ngozi
Final Rank	7
Fastest Section Time (Section)	0:11.74 (800m)
Top Speed [km/h] (Section)	63.0 (800m)
Race State	Finished



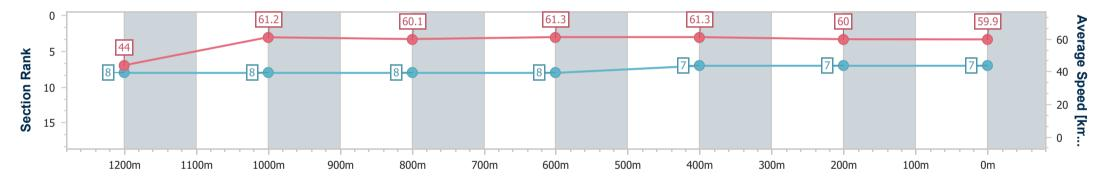
Race 5: SIRROMET QTIS Three-Year-Old Maiden Handicap -1350m 31 March 2023 - 15:13

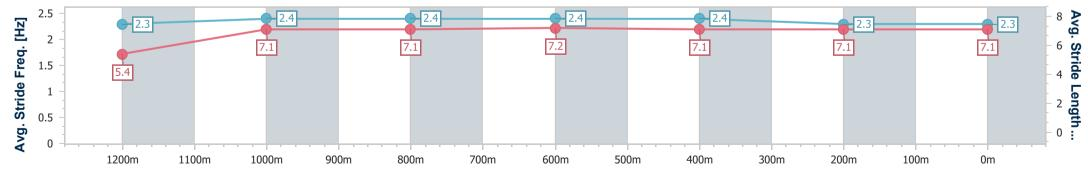


Track Rating: Soft 6, Weather: Fine, Rail Position: +5M Entire

Section	Overall	1200m	1000m	800m	600m	400m	200m
Section Times	1:23.69 [7] (0:12.29)	1:11.40 [8] (0:11.79)	0:59.61 [8] (0:12.01)	0:47.60 [8] (0:11.74)	0:35.86 [8] (0:11.77)	0:24.09 [7] (0:12.06)	0:12.03 [7] (0:12.03)
Average Speed [km/h]	44.0	61.2	60.1	61.3	61.3	60.0	59.9
Top Speed [km/h]	60.8	61.9	61.2	63.0	62.5	60.8	60.5
Avg. Dist. to Rail [m]	4.2	1.6	1.0	0.4	0.8	0.6	1.0
Avg. Stride Freq. [Hz]	2.3	2.4	2.4	2.4	2.4	2.3	2.3
Avg. Stride Length [m]	5.4	7.1	7.1	7.2	7.1	7.1	7.1

RACING





Report Created: Fri 31 March 2023 15:45 GMT+10

[] Ranking at each section and finish

No data available at this section $\{a_i^*\}_{i=1,\dots,n-1}$

No data available NA



Page 9/10

|--|

Horse/Jockey Name	African Zulu
Final Rank	8
Fastest Section Time (Section)	0:11.78 (800m)
Top Speed [km/h] (Section)	61.4 (800m)
Race State	Finished

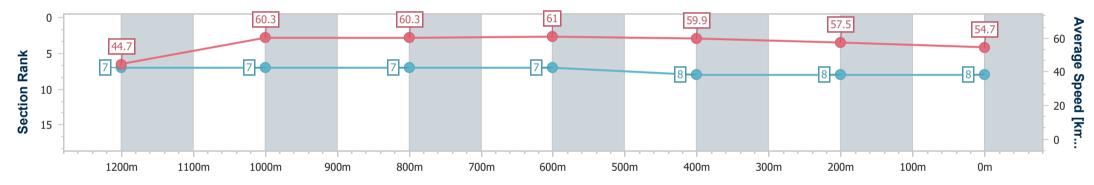


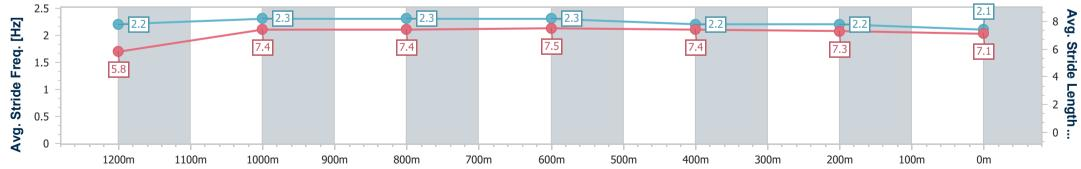
Race 5: SIRROMET QTIS Three-Year-Old Maiden Handicap -1350m



31 March 2023 - 15:13 Track Rating: Soft 6, Weather: Fine, Rail Position: +5M Entire

Section	Overall	1200m	1000m	800m	600m	400m	200m
Section Times	1:25.48 [8] (0:12.07)	1:13.41 [7] (0:11.96)	1:01.45 [7] (0:11.92)	0:49.53 [7] (0:11.78)	0:37.75 [7] (0:12.03)	0:25.72 [8] (0:12.55)	0:13.17 [8] (0:13.17)
Average Speed [km/h]	44.7	60.3	60.3	61.0	59.9	57.5	54.7
Top Speed [km/h]	60.3	60.4	60.8	61.4	61.2	58.5	56.8
Avg. Dist. to Rail [m]	1.3	0.5	0.4	0.3	0.3	0.8	1.8
Avg. Stride Freq. [Hz]	2.2	2.3	2.3	2.3	2.2	2.2	2.1
Avg. Stride Length [m]	5.8	7.4	7.4	7.5	7.4	7.3	7.1





Report Created: Fri 31 March 2023 15:45 GMT+10

[] Ranking at each section and finish

-:--- No data available at this section

NA No data available



Page 10/10