

Ipswich QLD Professional

Race 3: THE BARN FAMILY RESTAURANT Maiden Plate - 1350m

05 April 2023 - 13:43



Track Rating: Good 4, Weather: Fine, Rail Position: +10M Entire

Section Field		S				Overall 1:21.78 (0:11.11)	1200m 1:10.67 (0:10.80)	1000m 0:59.87 (0:11.26)	800m 0:48.61 (0:11.81)	600m 0:36.80 (0:12.28)	400m 0:24.52 (0:12.27)	Last 600m 0:36.80	
Rank	TAI	3 Horse/Jockey	Barrier	Top Speed [km/h]	Fastest Section								Distance Travelled [m]
1	4	TIME TO TESTIFY	2	67.3	0:10.87	1:21.78 [1]	1:10.42 [8]	0:59.55 [6]	0:48.24 [4]	0:36.53 [3]	0:24.33 [2]	0:36.53	
		Mark Du Plessis		1200m	1200m	(0:11.36)	(0:10.87)	(0:11.31)	(0:11.71)	(0:12.20)	(0:12.08)		
2	7	SIMPLE WAY	10	66.1	0:11.00	1:21.79 [2]	1:10.60 [5]	0:59.60 [5]	0:48.01 [6]	0:36.06 [7]	0:23.93 [6]	0:36.06	+5
		Ben Thompson		1200m	1200m	(0:11.19)	(0:11.00)	(0:11.59)	(0:11.95)	(0:12.13)	(0:12.03)		
3	6	ITALIAN VIRTUOSO	1	67.0	0:10.73	1:21.93 [3]	1:10.75 [4]	1:00.02 [1]	0:48.76 [1]	0:36.95 [1]	0:24.67 [1]	0:36.95	-3
		Michael Murphy		Overall	1200m	(0:11.18)	(0:10.73)	(0:11.26)	(0:11.81)	(0:12.28)	(0:12.33)		
4	1	BIG TICKET BOY	11	66.4	0:11.00	1:21.99 [4]	1:10.72 [6]	0:59.72 [8]	0:48.04 [9]	0:36.10 [9]	0:24.03 [7]	0:36.10	+6
		Georgina Cartwright		1200m	1200m	(0:11.27)	(0:11.00)	(0:11.68)	(0:11.94)	(0:12.07)	(0:12.17)		
5	2	HONESTYANDLOYALTY	8	66.6	0:11.02	1:22.20 [5]	1:10.75 [9]	0:59.73 [10]	0:48.16 [10]	0:36.31 [9]	0:24.16 [8]	0:36.31	+0
		Angela Jones		1200m	1200m	(0:11.45)	(0:11.02)	(0:11.57)	(0:11.85)	(0:12.15)	(0:12.05)		
6	8	SIMPLY ROSE	6	67.1	0:10.85	1:23.10 [6]	1:11.93 [3]	1:01.08 [4]	0:49.55 [5]	0:37.66 [4]	0:25.43 [4]	0:37.66	+4
		Brooke Ainsworth		Overall	1200m	(0:11.17)	(0:10.85)	(0:11.53)	(0:11.89)	(0:12.23)	(0:12.60)		
7	11	FEE	5	66.6	0:10.78	1:23.39 [7]	1:11.76 [10]	1:00.98 [9]	0:49.60 [8]	0:37.91 [5]	0:25.61 [5]	0:37.91	+1
		Samantha Collett		1200m	1200m	(0:11.63)	(0:10.78)	(0:11.38)	(0:11.69)	(0:12.30)	(0:12.63)		
8	3	MAILOUT	7	67.0	0:10.89	1:23.40 [8]	1:12.29 [1]	1:01.40 [3]	0:50.13 [2]	0:38.31 [2]	0:25.88 [3]	0:38.31	+3
		Jake Molloy		1200m	1200m	(0:11.11)	(0:10.89)	(0:11.27)	(0:11.82)	(0:12.43)	(0:12.83)		
9	9	DRAGON SONG	4	67.3	0:10.92	1:24.22 [9]	1:12.88 [7]	1:01.96 [7]	0:50.43 [7]	0:38.41 [8]	0:25.81 [10]	0:38.41	+1
		Anthony Allen		1200m	1200m	(0:11.34)	(0:10.92)	(0:11.53)	(0:12.02)	(0:12.60)	(0:12.69)		
10	10	ZESTAR	3	67.3	0:10.78	1:26.35 [10]	1:15.18 [2]	1:04.40 [2]	0:52.85 [3]	0:40.79 [6]	0:28.10 [9]	0:40.79	+1
		Rikki Jamieson		1200m	1200m	(0:11.17)	(0:10.78)	(0:11.55)	(0:12.06)	(0:12.69)	(0:13.51)		

Scratched: Irrigator (#5)

Report Created: Wed 5 April 2023 14:47 GMT+10 (Note: Timing is based on position data)

- [] Ranking at each section and finish
- -:--- No data available at this section

NA No data available

SCN Saddle cloth number

DNF Did not finish

DNT Did not track



Page 1/12



Ipswich QLD Professional

Race 3: THE BARN FAMILY RESTAURANT Maiden Plate - 1350m

05 April 2023 - 13:43



Track Rating: Good 4, Weather: Fine, Rail Position: +10M Entire

Section Field		S				200m 0:12.25 (0:12.25)			Last 600m 0:36.80	
Rank	TAI	3 Horse/Jockey	Barrier	Top Speed [km/h]	Fastest Section		Margin			Distance Travelled [m]
1	4	TIME TO TESTIFY	2	67.3	0:10.87	0:12.25 [1]	1:21.78		0:36.53	
		Mark Du Plessis		1200m	1200m	(0:12.25)				
2	7	SIMPLE WAY	10	66.1	0:11.00	0:11.90 [3]	0.1L		0:36.06	+5
		Ben Thompson		1200m	1200m	(0:11.90)				
3	6	ITALIAN VIRTUOSO	1	67.0	0:10.73	0:12.34 [2]	0.9L		0:36.95	-3
		Michael Murphy		Overall	1200m	(0:12.34)				
4	1	BIG TICKET BOY	11	66.4	0:11.00	0:11.86 [5]	1.1L		0:36.10	+6
		Georgina Cartwright		1200m	1200m	(0:11.86)				
5	2	HONESTYANDLOYALTY	8	66.6	0:11.02	0:12.11 [4]	2.1L		0:36.31	+0
		Angela Jones		1200m	1200m	(0:12.11)				
6	8	SIMPLY ROSE	6	67.1	0:10.85	0:12.83 [6]	7.4L		0:37.66	+4
		Brooke Ainsworth		Overall	1200m	(0:12.83)				
7	11	FEE	5	66.6	0:10.78	0:12.98 [8]	8.9L		0:37.91	+1
		Samantha Collett		1200m	1200m	(0:12.98)				
8	3	MAILOUT	7	67.0	0:10.89	0:13.05 [7]	9L		0:38.31	+3
		Jake Molloy		1200m	1200m	(0:13.05)				
9	9	DRAGON SONG	4	67.3	0:10.92	0:13.12 [9]	13.8L		0:38.41	+1
		Anthony Allen		1200m	1200m	(0:13.12)				
10	10	ZESTAR	3	67.3	0:10.78	0:14.59 [10]	26.3L		0:40.79	+1
		Rikki Jamieson		1200m	1200m	(0:14.59)				

Scratched: Irrigator (#5)

Report Created: Wed 5 April 2023 14:47 GMT+10 (Note: Timing is based on position data)

- [] Ranking at each section and finish
- -:--- No data available at this section

NA No data available

SCNSaddle cloth numberDNFDid not finish

DNT Did not track



Page 2/12

Horse/Jockey Name	Time To Testify
Final Rank	1
Fastest Section Time (Section)	0:10.87 (1200m)
Top Speed [km/h] (Section)	67.3 (1200m)
Race State	Finished



Ipswich QLD Professional Race 3: THE BARN FAMILY RESTAURANT Maiden Plate -1350m

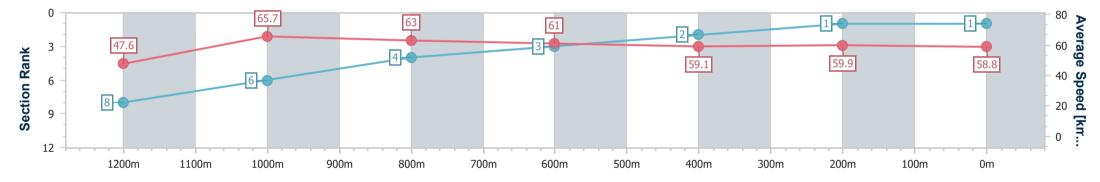


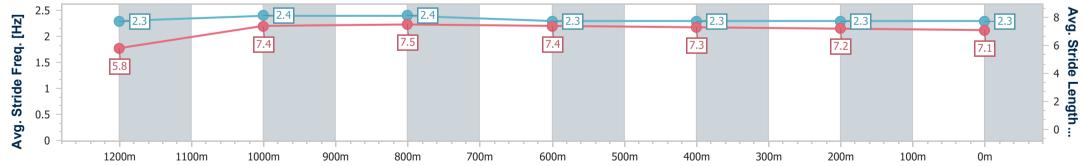
Page 3/12

05 April 2023 - 13:43 Track Rating: Good 4, Weather: Fine, Rail Position: +10M Entire

data processed by

Section	Overall	1200m	1000m	800m	600m	400m	200m	
Section Times	1:21.78 [1] (0:11.36)	1:10.42 [8] (0:10.87)	0:59.55 [6] (0:11.31)	0:48.24 [4] (0:11.71)	0:36.53 [3] (0:12.20)	0:24.33 [2] (0:12.08)	0:12.25 [1] (0:12.25)	
Average Speed [km/h]	47.6	65.7	63.0	61.0	59.1	59.9	58.8	
Top Speed [km/h]	63.4	67.3	63.9	62.7	60.0	61.1	60.9	
Avg. Dist. to Rail [m]	0.7	3.6	4.2	1.6	0.3	1.7	1.2	
Avg. Stride Freq. [Hz]	2.3	2.4	2.4	2.3	2.3	2.3	2.3	
Avg. Stride Length [m]	5.8	7.4	7.5	7.4	7.3	7.2	7.1	





Report Created: Wed 5 April 2023 14:47 GMT+10

Ranking at each section and finish []

No data available at this section $\{a_i^*\}_{i=1,\dots,n-1}$

Horse/Jockey Name	Simple Way
Final Rank	2
Fastest Section Time (Section)	0:11.00 (1200m)
Top Speed [km/h] (Section)	66.1 (1200m)
Race State	Finished





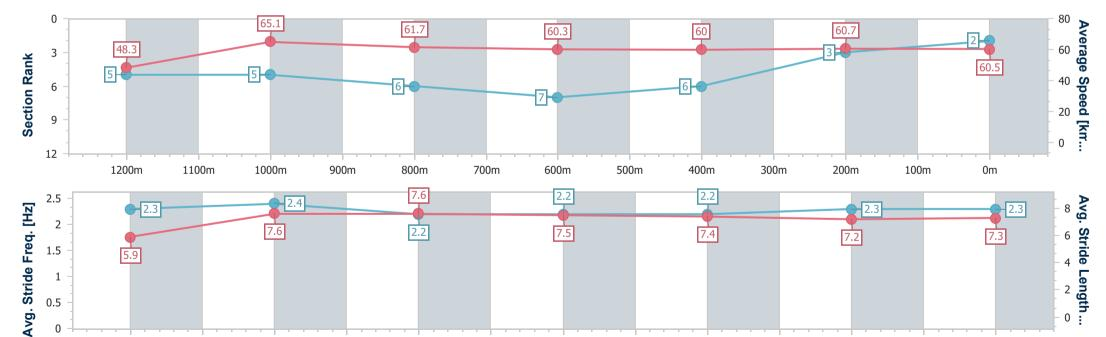
Page 4/12

data processed by

05 April 2023 - 13:43 Track Rating: Good 4, Weather: Fine, Rail Position: +10M Entire

Section	Overall	1200m	1000m	800m	600m	400m	200m
Section Times	1:21.79 [2] (0:11.19)	1:10.60 [5] (0:11.00)	0:59.60 [5] (0:11.59)	0:48.01 [6] (0:11.95)	0:36.06 [7] (0:12.13)	0:23.93 [6] (0:12.03)	0:11.90 [3] (0:11.90)
Average Speed [km/h]	48.3	65.1	61.7	60.3	60.0	60.7	60.5
Top Speed [km/h]	65.4	66.1	63.5	61.4	61.4	61.6	61.4
Avg. Dist. to Rail [m]	4.9	1.7	2.6	1.0	2.0	4.1	3.1
Avg. Stride Freq. [Hz]	2.3	2.4	2.2	2.2	2.2	2.3	2.3
Avg. Stride Length [m]	5.9	7.6	7.6	7.5	7.4	7.2	7.3

RACING



0.5 0 1200m 1100m 1000m 800m 700m 600m 500m 400m 300m 200m 100m 900m 0m

Report Created: Wed 5 April 2023 14:47 GMT+10

Ranking at each section and finish []

No data available at this section $\{a_i^*\}_{i=1,\dots,n-1}$

Horse/Jockey Name	Italian Virtuoso
Final Rank	3
Fastest Section Time (Section)	0:10.73 (1200m)
Top Speed [km/h] (Section)	67.0 (Overall)
Race State	Finished





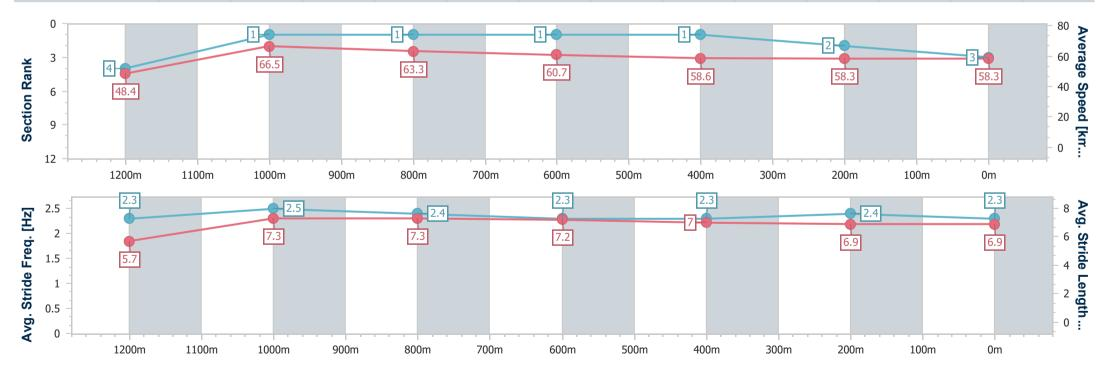
Page 5/12

data processed by

05 April 2023 - 13:43 Track Rating: Good 4, Weather: Fine, Rail Position: +10M Entire

Section	Overall	1200m	1000m	800m	600m	400m	200m		
Section Times	1:21.93 [3] (0:11.18)	1:10.75 [4] (0:10.73)	1:00.02 [1] (0:11.26)	0:48.76 [1] (0:11.81)	0:36.95 [1] (0:12.28)	0:24.67 [1] (0:12.33)	0:12.34 [2] (0:12.34)		
Average Speed [km/h]	48.4	66.5	63.3	60.7	58.6	58.3	58.3		
Top Speed [km/h]	67.0	66.6	64.1	62.0	59.8	60.1	60.3		
Avg. Dist. to Rail [m]	2.1	4.3	4.2	1.4	0.3	0.3	1.3		
Avg. Stride Freq. [Hz]	2.3	2.5	2.4	2.3	2.3	2.4	2.3		
Avg. Stride Length [m]	5.7	7.3	7.3	7.2	7.0	6.9	6.9		

RACING



Report Created: Wed 5 April 2023 14:47 GMT+10

[] Ranking at each section and finish

-:--- No data available at this section

NA No data available

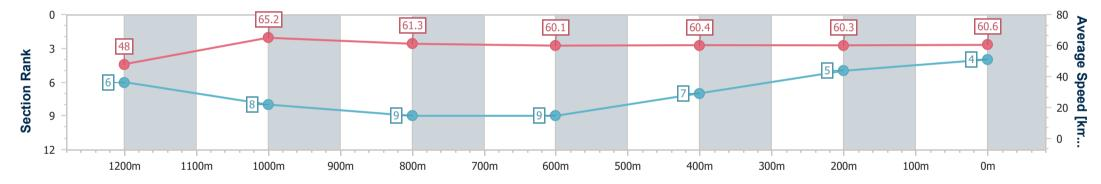
Horse/Jockey Name	Big Ticket Boy
Final Rank	4
Fastest Section Time (Section)	0:11.00 (1200m)
Top Speed [km/h] (Section)	66.4 (1200m)
Race State	Finished

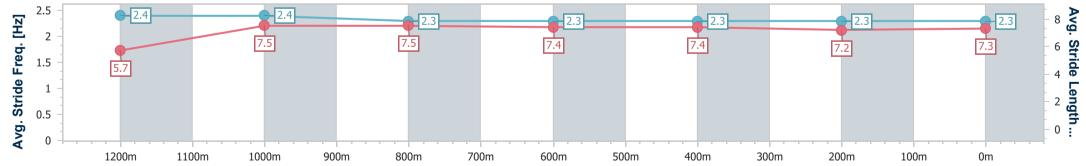
Ipswich QLD Professional Race 3: THE BARN FAMILY RESTAURANT Maiden Plate -1350m



05 April 2023 - 13:43 Track Rating: Good 4, Weather: Fine, Rail Position: +10M Entire

Section	Overall	1200m	1000m	800m	600m	400m	200m
Section Times	1:21.99 [4] (0:11.27)	1:10.72 [6] (0:11.00)	0:59.72 [8] (0:11.68)	0:48.04 [9] (0:11.94)	0:36.10 [9] (0:12.07)	0:24.03 [7] (0:12.17)	0:11.86 [5] (0:11.86)
Average Speed [km/h]	48.0	65.2	61.3	60.1	60.4	60.3	60.6
Top Speed [km/h]	64.8	66.4	63.4	60.9	61.9	61.3	61.4
Avg. Dist. to Rail [m]	2.1	1.2	2.4	0.9	2.5	5.7	6.2
Avg. Stride Freq. [Hz]	2.4	2.4	2.3	2.3	2.3	2.3	2.3
Avg. Stride Length [m]	5.7	7.5	7.5	7.4	7.4	7.2	7.3





Report Created: Wed 5 April 2023 14:47 GMT+10

Ranking at each section and finish []

No data available at this section $\{a_i^*\}_{i=1,\dots,n-1}$

No data available NA



Page 6/12

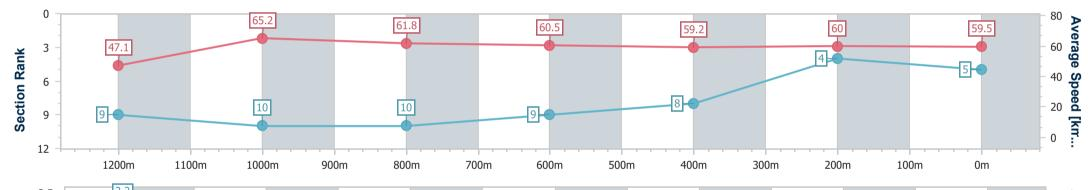
Horse/Jockey Name	Honestyandloyalty
Final Rank	5
Fastest Section Time (Section)	0:11.02 (1200m)
Top Speed [km/h] (Section)	66.6 (1200m)
Race State	Finished

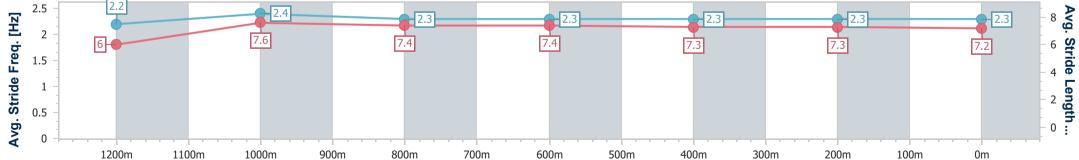
Ipswich QLD Professional Race 3: THE BARN FAMILY RESTAURANT Maiden Plate -1350m



05 April 2023 - 13:43 Track Rating: Good 4, Weather: Fine, Rail Position: +10M Entire

Section	Overall	1200m	1000m	800m	600m	400m	200m
Section Times	1:22.20 [5] (0:11.45)	1:10.75 [9] (0:11.02)	0:59.73 [10] (0:11.57)	0:48.16 [10] (0:11.85)	0:36.31 [9] (0:12.15)	0:24.16 [8] (0:12.05)	0:12.11 [4] (0:12.11)
Average Speed [km/h]	47.1	65.2	61.8	60.5	59.2	60.0	59.5
Top Speed [km/h]	62.9	66.6	65.7	61.3	61.1	60.9	60.7
Avg. Dist. to Rail [m]	4.2	1.0	2.2	1.5	0.5	1.2	2.0
Avg. Stride Freq. [Hz]	2.2	2.4	2.3	2.3	2.3	2.3	2.3
Avg. Stride Length [m]	6.0	7.6	7.4	7.4	7.3	7.3	7.2





Report Created: Wed 5 April 2023 14:47 GMT+10

Ranking at each section and finish []

No data available at this section $\{a_i^*\}_{i=1,\dots,n-1}$

No data available NA



Page 7/12

Horse/Jockey Name	Simply Rose
Final Rank	6
Fastest Section Time (Section)	0:10.85 (1200m)
Top Speed [km/h] (Section)	67.1 (Overall)
Race State	Finished

Ipswich QLD Professional Race 3: THE BARN FAMILY RESTAURANT Maiden Plate -1350m

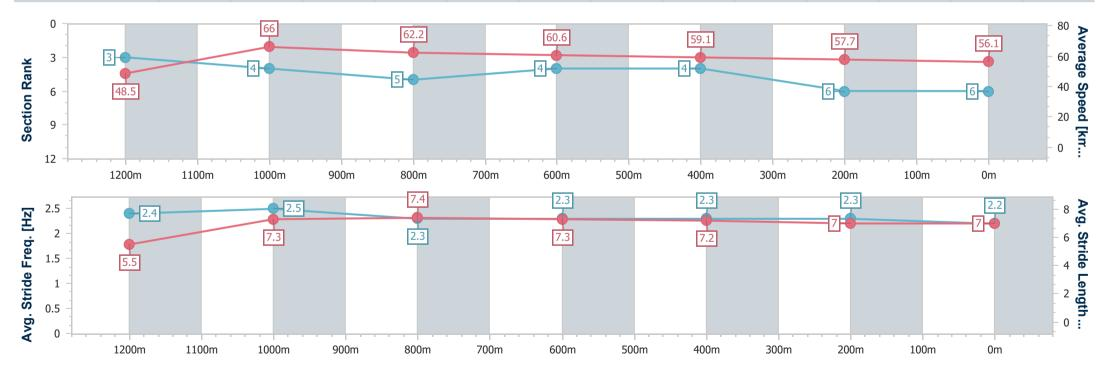


Page 8/12

data processed by

05 April 2023 - 13:43 Track Rating: Good 4, Weather: Fine, Rail Position: +10M Entire

Section	Overall	1200m	1000m	800m	600m	400m	200m				
Section Times	1:23.10 [6] (0:11.17)	1:11.93 [3] (0:10.85)	1:01.08 [4] (0:11.53)	0:49.55 [5] (0:11.89)	0:37.66 [4] (0:12.23)	0:25.43 [4] (0:12.60)	0:12.83 [6] (0:12.83)				
Average Speed [km/h]	48.5	66.0	62.2	60.6	59.1	57.7	56.1				
Top Speed [km/h]	67.1	67.0	63.1	61.0	60.7	58.2	57.9				
Avg. Dist. to Rail [m]	2.9	1.0	1.9	0.3	0.9	2.8	2.5				
Avg. Stride Freq. [Hz]	2.4	2.5	2.3	2.3	2.3	2.3	2.2				
Avg. Stride Length [m]	5.5	7.3	7.4	7.3	7.2	7.0	7.0				



Report Created: Wed 5 April 2023 14:47 GMT+10

[] Ranking at each section and finish

-:--- No data available at this section

NA No data available

Horse/Jockey Name	Fee
Final Rank	7
Fastest Section Time (Section)	0:10.78 (1200m)
Top Speed [km/h] (Section)	66.6 (1200m)
Race State	Finished

Ipswich QLD Professional Race 3: THE BARN FAMILY RESTAURANT Maiden Plate -1350m

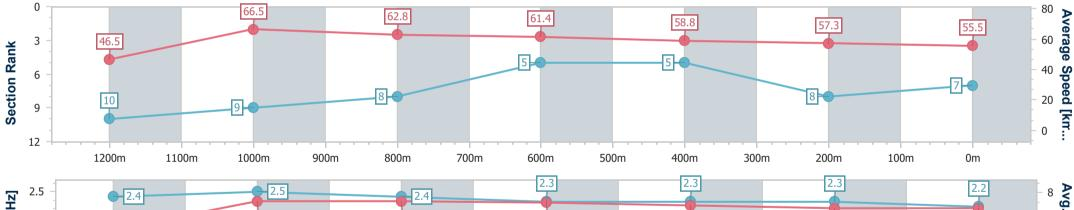


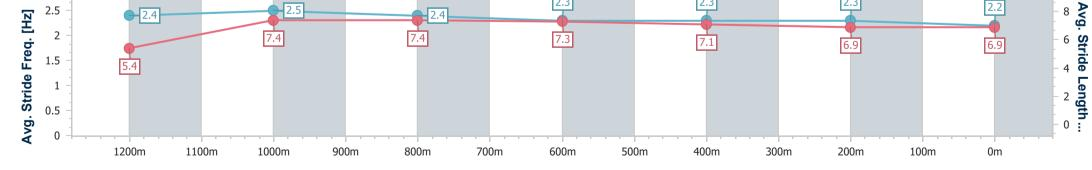
Page 9/12

data processed by

05 April 2023 - 13:43 Track Rating: Good 4, Weather: Fine, Rail Position: +10M Entire

Section	Overall	1200m	1000m	800m	600m	400m	200m
Section Times	1:23.39 [7] (0:11.63)	1:11.76 [10] (0:10.78)	1:00.98 [9] (0:11.38)	0:49.60 [8] (0:11.69)	0:37.91 [5] (0:12.30)	0:25.61 [5] (0:12.63)	0:12.98 [8] (0:12.98)
Average Speed [km/h]	46.5	66.5	62.8	61.4	58.8	57.3	55.5
Top Speed [km/h]	66.5	66.6	65.8	61.9	60.3	57.9	56.8
Avg. Dist. to Rail [m]	1.5	1.8	2.6	0.9	1.0	0.9	1.1
Avg. Stride Freq. [Hz]	2.4	2.5	2.4	2.3	2.3	2.3	2.2
Avg. Stride Length [m]	5.4	7.4	7.4	7.3	7.1	6.9	6.9





Report Created: Wed 5 April 2023 14:47 GMT+10

Ranking at each section and finish []

No data available at this section $\{a_i^*\}_{i=1,\dots,n-1}$

Horse/Jockey Name	Mailout
Final Rank	8
Fastest Section Time (Section)	0:10.89 (1200m)
Top Speed [km/h] (Section)	67.0 (1200m)
Race State	Finished

Ipswich QLD Professional Race 3: THE BARN FAMILY RESTAURANT Maiden Plate -1350m

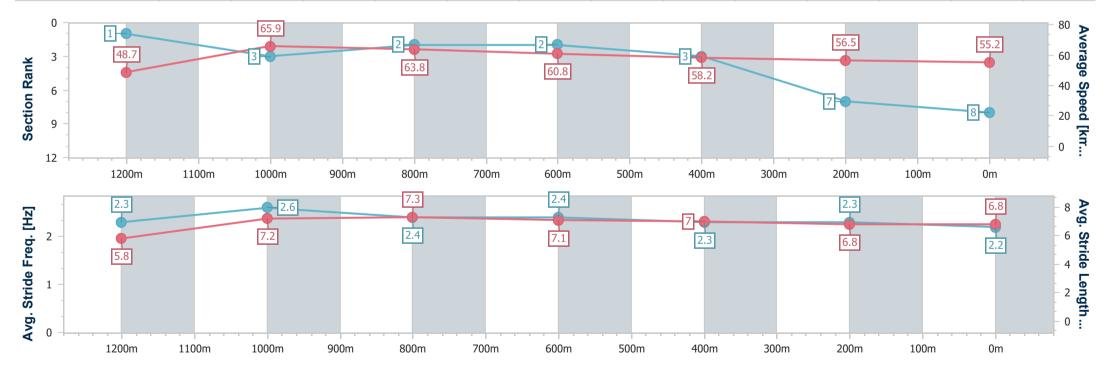


Page 10/12

data processed by

05 April 2023 - 13:43 Track Rating: Good 4, Weather: Fine, Rail Position: +10M Entire

Section	Overall	1200m	1000m	800m	600m	400m	200m			
Section Times	1:23.40 [8] (0:11.11)	1:12.29 [1] (0:10.89)	1:01.40 [3] (0:11.27)	0:50.13 [2] (0:11.82)	0:38.31 [2] (0:12.43)	0:25.88 [3] (0:12.83)	0:13.05 [7] (0:13.05)			
Average Speed [km/h]	48.7	65.9	63.8	60.8	58.2	56.5	55.2			
Top Speed [km/h]	66.6	67.0	64.9	62.9	59.9	57.1	56.9			
Avg. Dist. to Rail [m]	3.1	0.9	0.9	0.5	0.9	2.1	1.9			
Avg. Stride Freq. [Hz]	2.3	2.6	2.4	2.4	2.3	2.3	2.2			
Avg. Stride Length [m]	5.8	7.2	7.3	7.1	7.0	6.8	6.8			



Report Created: Wed 5 April 2023 14:47 GMT+10

Ranking at each section and finish []

No data available at this section $\{a_i^*\}_{i=1,\dots,n-1}$

Horse/Jockey Name	Dragon Song
Final Rank	9
Fastest Section Time (Section)	0:10.92 (1200m)
Top Speed [km/h] (Section)	67.3 (1200m)
Race State	Finished

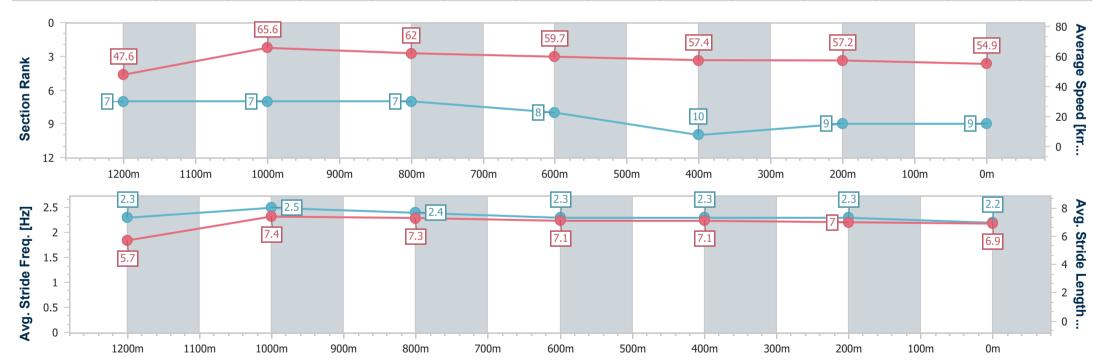


Ipswich QLD Professional Race 3: THE BARN FAMILY RESTAURANT Maiden Plate -1350m



05 April 2023 - 13:43 Track Rating: Good 4, Weather: Fine, Rail Position: +10M Entire

Section	Overall	1200m	1000m	800m	600m	400m	200m
Section Times	1:24.22 [9] (0:11.34)	1:12.88 [7] (0:10.92)	1:01.96 [7] (0:11.53)	0:50.43 [7] (0:12.02)	0:38.41 [8] (0:12.60)	0:25.81 [10] (0:12.69)	0:13.12 [9] (0:13.12)
Average Speed [km/h]	47.6	65.6	62.0	59.7	57.4	57.2	54.9
Top Speed [km/h]	62.5	67.3	64.4	61.1	59.3	59.2	59.0
Avg. Dist. to Rail [m]	1.5	2.5	2.8	0.7	0.8	2.8	1.7
Avg. Stride Freq. [Hz]	2.3	2.5	2.4	2.3	2.3	2.3	2.2
Avg. Stride Length [m]	5.7	7.4	7.3	7.1	7.1	7.0	6.9



Report Created: Wed 5 April 2023 14:47 GMT+10

[] Ranking at each section and finish

-:--- No data available at this section

NA No data available



Page 11/12

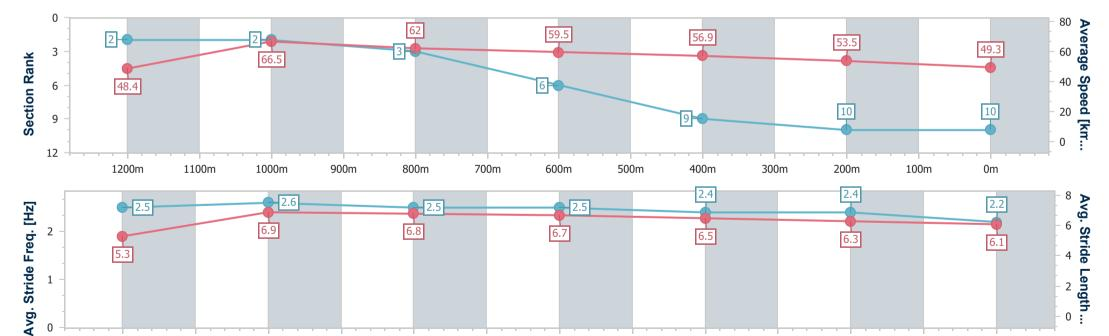
Horse/Jockey Name	Zestar
Final Rank	10
Fastest Section Time (Section)	0:10.78 (1200m)
Top Speed [km/h] (Section)	67.3 (1200m)
Race State	Finished

Ipswich QLD Professional Race 3: THE BARN FAMILY RESTAURANT Maiden Plate -1350m



05 April 2023 - 13:43 Track Rating: Good 4, Weather: Fine, Rail Position: +10M Entire

Section	Overall	1200m	1000m	800m	600m	400m	200m
Section Times	1:26.35 [10] (0:11.17)	1:15.18 [2] (0:10.78)	1:04.40 [2] (0:11.55)	0:52.85 [3] (0:12.06)	0:40.79 [6] (0:12.69)	0:28.10 [9] (0:13.51)	0:14.59 [10] (0:14.59)
Average Speed [km/h]	48.4	66.5	62.0	59.5	56.9	53.5	49.3
Top Speed [km/h]	65.6	67.3	63.9	60.6	58.8	54.8	51.5
Avg. Dist. to Rail [m]	1.1	2.4	2.3	0.5	0.6	0.7	0.4
Avg. Stride Freq. [Hz]	2.5	2.6	2.5	2.5	2.4	2.4	2.2
Avg. Stride Length [m]	5.3	6.9	6.8	6.7	6.5	6.3	6.1



600m

500m

400m

300m

200m

100m

data processed by

0m

Page 12/12

Report Created: Wed 5 April 2023 14:47 GMT+10

1100m

1000m

800m

900m

700m

Ranking at each section and finish

No data available at this section -0----

No data available NA

1200m

0

[]