

## Race 7: ENTERPRISE LEGAL Class 3 Handicap - 1000m

13 May 2023 - 20:07



#### Track Rating: Good 4, Weather: Fine, Rail Position: +4m Entire

Section Field Times						Overall 0:59.79 (0:14.19)	800m 0:45.60 (0:10.97)	600m 0:34.63 (0:11.36)	400m 0:23.27 (0:11.47)	200m 0:11.80 (0:11.80)		Last 600m 0:34.63	
Rank	TAE	3 Horse/Jockey	Barrier	Top Speed [km/h]	Fastest Section						Margin		Distance Travelled [m]
1	3	NICCI DE ROSA	3	66.8	0:11.15	0:59.79 [1]	0:45.45 [3]	0:34.30 [3]	0:22.92 [3]	0:11.52 [3]	0:59.80	0:34.30	
		Alisha Donald		800m	800m	(0:14.34)	(0:11.15)	(0:11.38)	(0:11.40)	(0:11.52)			
2	4	AIRSTRIKE	5	68.1	0:11.19	0:59.83 [2]	0:45.28 [5]	0:34.09 [5]	0:22.81 [5]	0:11.40 [4]	0.2L	0:34.09	+2
		Cejay Graham		600m	800m	(0:14.55)	(0:11.19)	(0:11.28)	(0:11.41)	(0:11.40)			
3	2	AMERICAN RED	4	67.2	0:11.00	1:00.25 [3]	0:46.06 [1]	0:35.06 [1]	0:23.73 [1]	0:12.26 [1]	2.7L	0:35.06	-5
		Sariah Champkin		800m	800m	(0:14.19)	(0:11.00)	(0:11.33)	(0:11.47)	(0:12.26)			
4	5	DEVINE FACTOR	6	67.2	0:10.93	1:00.32 [4]	0:46.09 [2]	0:35.16 [2]	0:23.73 [2]	0:12.15 [2]	2.9L	0:35.16	+2
		Tiffani Brooker		800m	800m	(0:14.23)	(0:10.93)	(0:11.43)	(0:11.58)	(0:12.15)			
5	6	AVISION	1	66.4	0:11.21	1:01.21 [5]	0:46.82 [4]	0:35.61 [4]	0:24.22 [4]	0:12.42 [5]	8.2L	0:35.61	-2
		Kenji Yoshida		800m	800m	(0:14.39)	(0:11.21)	(0:11.39)	(0:11.80)	(0:12.42)			

Scratched: Polylithic (#1)

Report Created: Sat 13 May 2023 20:23 GMT+10 (Note: Timing is based on position data)

- [] Ranking at each section and finish
- -:--- No data available at this section

NA No data available

SCNSaddle cloth numberDNFDid not finish

**DNT** Did not track



Page 1/6

'	

Horse/Jockey Name	Nicci De Rosa
Final Rank	1
Fastest Section Time (Section)	0:11.15 (800m)
Top Speed [km/h] (Section)	66.8 (800m)
Race State	Finished

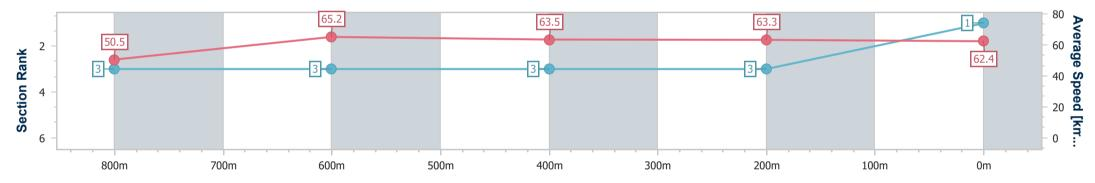
Race 7: ENTERPRISE LEGAL Class 3 Handicap - 1000m 13 May 2023 - 20:07

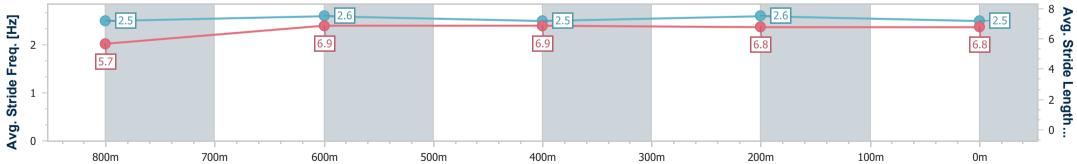


Track Rating: Good 4, Weather: Fine, Rail Position: +4m Entire

Section	Overall	800m	600m	400m	200m
Section Times	0:59.79 [1] (0:14.34)	0:45.45 [3] (0:11.15)	0:34.30 [3] (0:11.38)	0:22.92 [3] (0:11.40)	0:11.52 [3] (0:11.52)
Average Speed [km/h]	50.5	65.2	63.5	63.3	62.4
Top Speed [km/h]	64.3	66.8	65.8	64.5	63.7
Avg. Dist. to Rail [m]	1.1	3.1	1.1	1.4	1.9
Avg. Stride Freq. [Hz]	2.5	2.6	2.5	2.6	2.5
Avg. Stride Length [m]	5.7	6.9	6.9	6.8	6.8

RACING GUEENSLAND





Report Created: Sat 13 May 2023 20:23 GMT+10

[] Ranking at each section and finish

-:--- No data available at this section

NA No data available



Page 2/6

Airstrike
2
0:11.19 (800m)
68.1 (600m)
Finished

Race 7: ENTERPRISE LEGAL Class 3 Handicap - 1000m 13 May 2023 - 20:07



Page 3/6

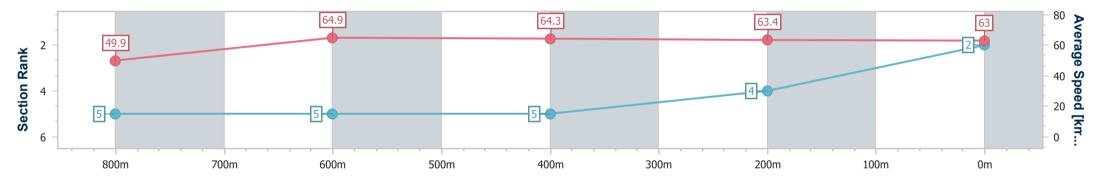
TRIPLESDATA

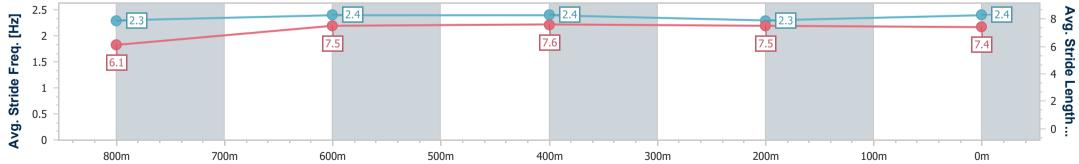
Track Rating: Good 4, Weather: Fine, Rail Position: +4m Entire

data processed by

Section	Overall	800m	600m	400m	200m
Section Times	0:59.83 [2] (0:14.55)	0:45.28 [5] (0:11.19)	0:34.09 [5] (0:11.28)	0:22.81 [5] (0:11.41)	0:11.40 [4] (0:11.40)
Average Speed [km/h]	49.9	64.9	64.3	63.4	63.0
Top Speed [km/h]	65.1	67.1	68.1	64.7	63.7
Avg. Dist. to Rail [m]	4.0	2.3	1.7	2.2	4.5
Avg. Stride Freq. [Hz]	2.3	2.4	2.4	2.3	2.4
Avg. Stride Length [m]	6.1	7.5	7.6	7.5	7.4

**RACING** GUEENSLAND





Report Created: Sat 13 May 2023 20:23 GMT+10

[] Ranking at each section and finish

-:--- No data available at this section

NA No data available

Horse/Jockey Name	American Red
Final Rank	3
Fastest Section Time (Section)	0:11.00 (800m)
Top Speed [km/h] (Section)	67.2 (800m)
Race State	Finished

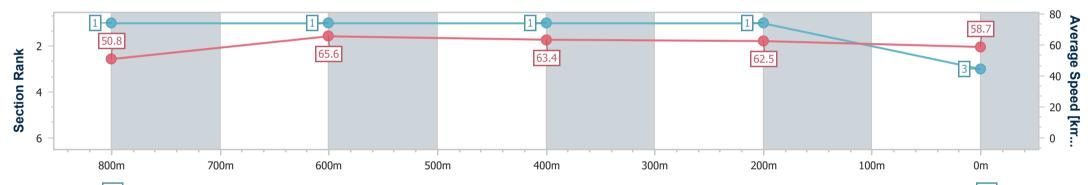
Race 7: ENTERPRISE LEGAL Class 3 Handicap - 1000m 13 May 2023 - 20:07

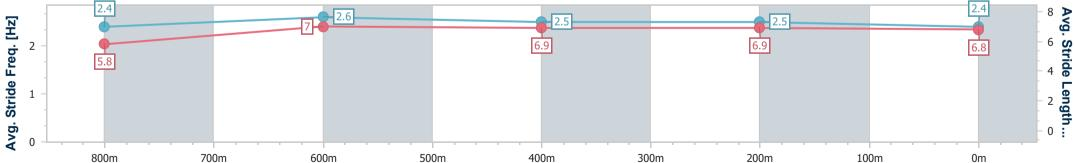


Track Rating: Good 4, Weather: Fine, Rail Position: +4m Entire

Section	Overall	800m	600m	400m	200m
Section Times	1:00.25 [3] (0:14.19)	0:46.06 [1] (0:11.00)	0:35.06 [1] (0:11.33)	0:23.73 [1] (0:11.47)	0:12.26 [1] (0:12.26)
Average Speed [km/h]	50.8	65.6	63.4	62.5	58.7
Top Speed [km/h]	63.0	67.2	65.4	64.1	61.1
Avg. Dist. to Rail [m]	1.0	0.6	0.8	0.5	0.5
Avg. Stride Freq. [Hz]	2.4	2.6	2.5	2.5	2.4
Avg. Stride Length [m]	5.8	7.0	6.9	6.9	6.8

**RACING** QUEENSLAND





Report Created: Sat 13 May 2023 20:23 GMT+10

[] Ranking at each section and finish

-:--- No data available at this section

NA No data available



Page 4/6

'	

E

Т

Horse/Jockey Name	Devine Factor
Final Rank	4
Fastest Section Time (Section)	0:10.93 (800m)
Top Speed [km/h] (Section)	67.2 (800m)
Race State	Finished

### Toowoomba QLD Professional

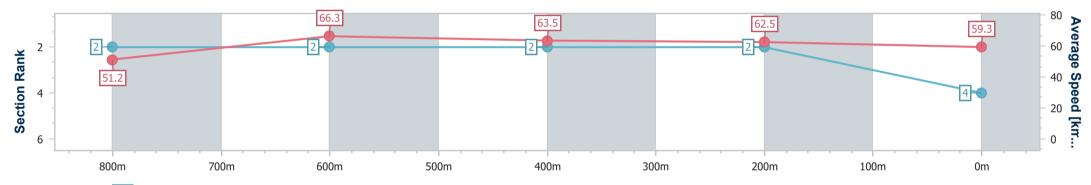
Race 7: ENTERPRISE LEGAL Class 3 Handicap - 1000m 13 May 2023 - 20:07

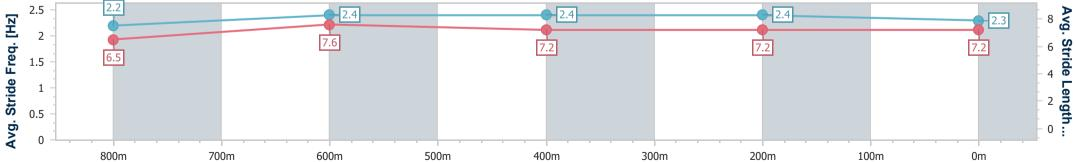


Track Rating: Good 4, Weather: Fine, Rail Position: +4m Entire

Section	Overall	800m	600m	400m	200m
Section Times	1:00.32 [4] (0:14.23)	0:46.09 [2] (0:10.93)	0:35.16 [2] (0:11.43)	0:23.73 [2] (0:11.58)	0:12.15 [2] (0:12.15)
Average Speed [km/h]	51.2	66.3	63.5	62.5	59.3
Top Speed [km/h]	66.3	67.2	66.1	64.4	60.7
Avg. Dist. to Rail [m]	4.1	2.3	1.7	1.5	0.8
Avg. Stride Freq. [Hz]	2.2	2.4	2.4	2.4	2.3
Avg. Stride Length [m]	6.5	7.6	7.2	7.2	7.2

RACING GUEENSLAND





Report Created: Sat 13 May 2023 20:23 GMT+10

[] Ranking at each section and finish

-:--- No data available at this section

NA No data available



Page 5/6

Horse/Jockey Name	Avision
Final Rank	5
Fastest Section Time (Section)	0:11.21 (800m)
Top Speed [km/h] (Section)	66.4 (800m)
Race State	Finished

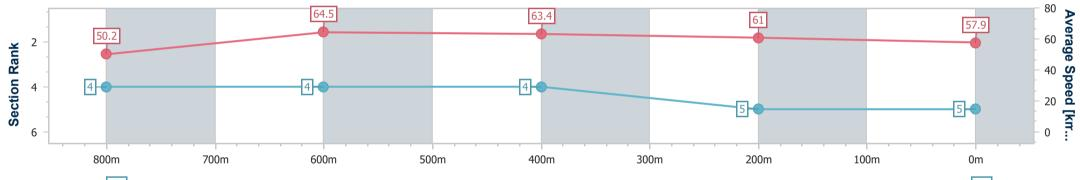
Race 7: ENTERPRISE LEGAL Class 3 Handicap - 1000m 13 May 2023 - 20:07

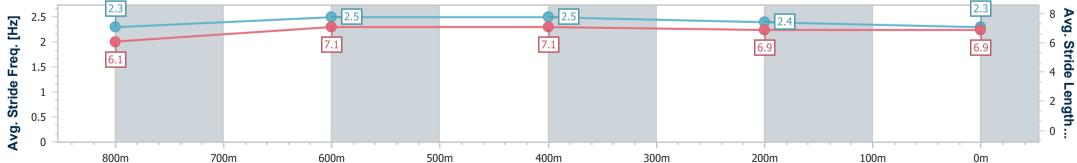


Track Rating: Good 4, Weather: Fine, Rail Position: +4m Entire

Section	Overall	800m	600m	400m	200m
Section Times	1:01.21 [5] (0:14.39)	0:46.82 [4] (0:11.21)	0:35.61 [4] (0:11.39)	0:24.22 [4] (0:11.80)	0:12.42 [5] (0:12.42)
Average Speed [km/h]	50.2	64.5	63.4	61.0	57.9
Top Speed [km/h]	62.5	66.4	66.3	61.9	60.4
Avg. Dist. to Rail [m]	1.6	0.9	0.8	0.3	0.7
Avg. Stride Freq. [Hz]	2.3	2.5	2.5	2.4	2.3
Avg. Stride Length [m]	6.1	7.1	7.1	6.9	6.9

RACING





Report Created: Sat 13 May 2023 20:23 GMT+10

[] Ranking at each section and finish

-:--- No data available at this section

NA No data available



Page 6/6