

Race 4: KITCHEN CABINET SPECIALIST Maiden Plate - 1900m



10 June 2023 - 14:20

Track Rating: Synthetic, Weather: Fine, Rail Position: True

Section Field		5				Overall 1:58.56 (0:08.06)	1800m 1:50.50 (0:11.43)	1600m 1:39.07 (0:11.53)	1400m 1:27.54 (0:12.23)	1200m 1:15.31 (0:12.84)	1000m 1:02.47 (0:12.61)	800m 0:49.86 (0:12.43)	Last 600m 0:37.43	
Rank	TAE	B Horse/Jockey	Barrier	Top Speed [km/h]	Fastest Section									Distance Travelled [m]
1	4	PATTI WAGGIN	2	64.4	0:08.06	1:58.56 [1]	1:50.50 [1]	1:39.03 [3]	1:27.13 [3]	1:14.84 [3]	1:02.12 [3]	0:49.53 [3]	0:37.33	
		Jai Williams		1800m	Overall	(0:08.06)	(0:11.47)	(0:11.90)	(0:12.29)	(0:12.72)	(0:12.59)	(0:12.20)		
2	5	BOSTON OF TUFFY	7	65.6	0:08.27	1:58.92 [2]	1:50.65 [8]	1:39.23 [4]	1:27.25 [4]	1:14.86 [4]	1:02.23 [4]	0:49.59 [4]	0:37.49	-1
		Bailey Wheeler		1800m	Overall	(0:08.27)	(0:11.42)	(0:11.98)	(0:12.39)	(0:12.63)	(0:12.64)	(0:12.10)		
3	8	SUPER FENKEL	5	65.5	0:08.42	1:59.33 [3]	1:50.91 [9]	1:39.47 [7]	1:27.44 [6]	1:15.01 [6]	1:02.45 [7]	0:49.74 [8]	0:37.59	-1
		Matthew McGillivray		1800m	Overall	(0:08.42)	(0:11.44)	(0:12.03)	(0:12.43)	(0:12.56)	(0:12.71)	(0:12.15)		
4	9	CHOOKY CHEERLEADER	3	64.8	0:08.21	1:59.55 [4]	1:51.34 [4]	1:39.77 [5]	1:27.78 [5]	1:15.35 [5]	1:02.85 [5]	0:50.16 [5]	0:37.94	-8
		Montana Philpot		1800m	Overall	(0:08.21)	(0:11.57)	(0:11.99)	(0:12.43)	(0:12.50)	(0:12.69)	(0:12.22)		
5	12	PSYCHIC ROSE	10	63.3	0:08.24	1:59.87 [5]	1:51.63 [5]	1:39.91 [8]	1:27.72 [8]	1:15.31 [8]	1:02.87 [10]	0:50.06 [10]	0:38.00	+5
		Casey Waddell		1800m	Overall	(0:08.24)	(0:11.72)	(0:12.19)	(0:12.41)	(0:12.44)	(0:12.81)	(0:12.06)		
6	3	KURABENII	11	66.7	0:08.18	1:59.99 [6]	1:51.81 [3]	1:40.47 [2]	1:28.97 [1]	1:16.74 [1]	1:03.90 [1]	0:51.29 [1]	0:38.86	-3
		Tahlia Fenlon		1800m	Overall	(0:08.18)	(0:11.34)	(0:11.50)	(0:12.23)	(0:12.84)	(0:12.61)	(0:12.43)		
7	1	ARCTIC DASHER	1	65.3	0:08.12	2:00.22 [7]	1:52.10 [2]	1:40.73 [1]	1:29.02 [2]	1:16.69 [2]	1:03.94 [2]	0:51.29 [2]	0:39.00	-6
		Karl Zechner		1800m	Overall	(0:08.12)	(0:11.37)	(0:11.71)	(0:12.33)	(0:12.75)	(0:12.65)	(0:12.29)		
8	6	DON'TKICKAMOOCOW	8	65.8	0:08.26	2:00.50 [8]	1:52.24 [6]	1:40.70 [6]	1:28.53 [7]	1:15.97 [7]	1:03.66 [6]	0:50.94 [6]	0:38.47	+7
		Michael Murphy		1800m	Overall	(0:08.26)	(0:11.54)	(0:12.17)	(0:12.56)	(0:12.31)	(0:12.72)	(0:12.47)		
9	11	ANOTHER DIME	12	64.1	0:08.27	2:01.29 [9]	1:53.02 [7]	1:41.16 [11]	1:28.82 [11]	1:16.52 [10]	1:04.30 [9]	0:51.59 [9]	0:39.39	+10
		Sean Cormack		1800m	Overall	(0:08.27)	(0:11.86)	(0:12.34)	(0:12.30)	(0:12.22)	(0:12.71)	(0:12.20)		
10	7	FIT OF RAGE	9	64.5	0:08.48	2:01.71 [10]	1:53.23 [11]	1:41.64 [10]	1:29.31 [10]	1:16.93 [11]	1:04.54 [11]	0:51.85 [11]	0:39.53	-7
		Georgina Cartwright		1800m	Overall	(0:08.48)	(0:11.59)	(0:12.33)	(0:12.38)	(0:12.39)	(0:12.69)	(0:12.32)		

Scratched: Cee Eye Cee (#2), Jester Statement (#13)

Report Created: Sat 10 June 2023 15:08 GMT+10 (Note: Timing is based on position data)

[] Ranking at each section and finish .:-.- No data available at this section

NA No data available

SCN Saddle cloth number
DNF Did not finish
DNT Did not track





Race 4: KITCHEN CABINET SPECIALIST Maiden Plate - 1900m



10 June 2023 - 14:20

Track Rating: Synthetic, Weather: Fine, Rail Position: True

	ction Id Tin	nes					Overall 1:58.56 (0:08.06)	1800m 1:50.50 (0:11.43)	1600m 1:39.07 (0:11.53)	1400m 1:27.54 (0:12.23)	1200m 1:15.31 (0:12.84)	1000m 1:02.47 (0:12.61)	800m 0:49.86 (0:12.43)	Last 600m 0:37.43	
Ra	nk T	AB	Horse/Jockey	Barrier	Top Speed [km/h]	Fastest Section									Distance Travelled [m]
1	1	10	TOPTIMISTIC	6	64.2	0:08.46	2:01.88 [11]	1:53.42 [10]	1:41.84 [9]	1:29.71 [9]	1:17.31 [9]	1:04.96 [8]	0:52.29 [7]	0:39.98	-7
			Chris Taylor		1800m	Overall	(0:08.46)	(0:11.58)	(0:12.13)	(0:12.40)	(0:12.35)	(0:12.67)	(0:12.31)		

Scratched: Cee Eye Cee (#2), Jester Statement (#13)



Page 2/15

No data available

NA

Report Created: Sat 10 June 2023 15:08 GMT+10 (Note: Timing is based on position data)



Race 4: KITCHEN CABINET SPECIALIST Maiden Plate - 1900m



10 June 2023 - 14:20

Track Rating: Synthetic, Weather: Fine, Rail Position: True

Section Field		5				600m 0:37.43 (0:12.20)	400m 0:25.23 (0:12.48)	200m 0:12.75 (0:12.75)		Last 600m 0:37.43	
Rank	TAB	B Horse/Jockey	Barrier	Top Speed [km/h]	Fastest Section				Margin		Distance Travelled [m]
1	4	PATTI WAGGIN	2	64.4	0:08.06	0:37.33 [3]	0:25.22 [2]	0:12.75 [1]	1:58.56	0:37.33	
		Jai Williams		1800m	Overall	(0:12.11)	(0:12.47)	(0:12.75)			
2	5	BOSTON OF TUFFY	7	65.6	0:08.27	0:37.49 [4]	0:25.30 [4]	0:12.65 [3]	2L	0:37.49	-1
		Bailey Wheeler		1800m	Overall	(0:12.19)	(0:12.65)	(0:12.65)			
3	8	SUPER FENKEL	5	65.5	0:08.42	0:37.59 [6]	0:25.29 [6]	0:12.75 [4]	4.3L	0:37.59	-1
		Matthew McGillivray		1800m	Overall	(0:12.30)	(0:12.54)	(0:12.75)			
4	9	CHOOKY CHEERLEADER	3	64.8	0:08.21	0:37.94 [5]	0:25.61 [5]	0:12.77 [6]	5.6L	0:37.94	-8
		Montana Philpot		1800m	Overall	(0:12.33)	(0:12.84)	(0:12.77)			
5	12	PSYCHIC ROSE	10	63.3	0:08.24	0:38.00 [7]	0:25.67 [7]	0:12.88 [7]	7.4L	0:38.00	+5
		Casey Waddell		1800m	Overall	(0:12.33)	(0:12.79)	(0:12.88)			
6	3	KURABENII	11	66.7	0:08.18	0:38.86 [1]	0:26.66 [1]	0:13.73 [2]	7.9L	0:38.86	-3
		Tahlia Fenlon		1800m	Overall	(0:12.20)	(0:12.93)	(0:13.73)			
7	1	ARCTIC DASHER	1	65.3	0:08.12	0:39.00 [2]	0:26.60 [3]	0:13.52 [5]	9.2L	0:39.00	-6
		Karl Zechner		1800m	Overall	(0:12.40)	(0:13.08)	(0:13.52)			
8	6	DON'TKICKAMOOCOW	8	65.8	0:08.26	0:38.47 [10]	0:25.72 [10]	0:12.94 [9]	10.7L	0:38.47	+7
		Michael Murphy		1800m	Overall	(0:12.75)	(0:12.78)	(0:12.94)			
9	11	ANOTHER DIME	12	64.1	0:08.27	0:39.39 [9]	0:27.06 [8]	0:14.07 [8]	15.2L	0:39.39	+10
		Sean Cormack		1800m	Overall	(0:12.33)	(0:12.99)	(0:14.07)			
10	7	FIT OF RAGE	9	64.5	0:08.48	0:39.53 [11]	0:26.78 [11]	0:13.51 [11]	17.7L	0:39.53	-7
		Georgina Cartwright		1800m	Overall	(0:12.75)	(0:13.27)	(0:13.51)			

Scratched: Cee Eye Cee (#2), Jester Statement (#13)

Report Created: Sat 10 June 2023 15:08 GMT+10 (Note: Timing is based on position data)

[] Ranking at each section and finish No data available at this section

NA No data available SCN Saddle cloth number DNF Did not finish Did not track

DNT



Race 4: KITCHEN CABINET SPECIALIST Maiden Plate - 1900m



10 June 2023 - 14:20

Track Rating: Synthetic, Weather: Fine, Rail Position: True

	tion d Tim	es				600m 0:37.43 (0:12.20)	400m 0:25.23 (0:12.48)	200m 0:12.75 (0:12.75)		Last 600m 0:37.43	
Rar	nk TA	B Horse/Jockey	Barrier	Top Speed [km/h]	Fastest Section				Margin		Distance Travelled [m]
11	1	TOPTIMISTIC	6	64.2	0:08.46	0:39.98 [8]	0:27.36 [9]	0:14.06 [10]	18.5L	0:39.98	-7
		Chris Taylor		1800m	Overall	(0:12.62)	(0:13.30)	(0:14.06)			

Scratched: Cee Eye Cee (#2), Jester Statement (#13)

Page 4/15

No data available

NA



Horse/Jockey Name Patti Waggin Final Rank 1 Fastest Section Time (Section) 0:08.06 (Overall) Top Speed [km/h] (Section) 64.4 (1800m) Race State Finished



Aquis Park Gold Coast Poly QLD Professional

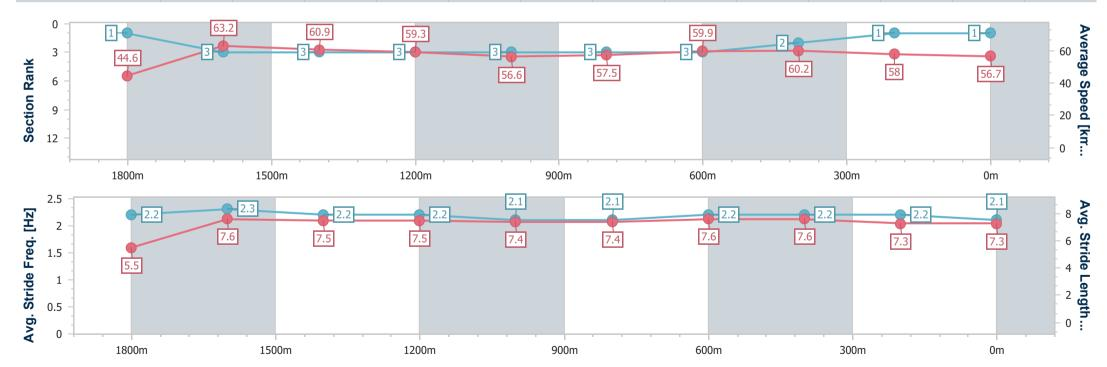
Race 4: KITCHEN CABINET SPECIALIST Maiden Plate - 1900m



10 June 2023 - 14:20

Track Rating: Synthetic, Weather: Fine, Rail Position: True

Section	Overall	1800m	1600m	1400m	1200m	1000m	800m	600m	400m	200m		
Section Times	1:58.56 [1] (0:08.06)	1:50.50 [1] (0:11.47)	1:39.03 [3] (0:11.90)	1:27.13 [3] (0:12.29)	1:14.84 [3] (0:12.72)	1:02.12 [3] (0:12.59)	0:49.53 [3] (0:12.20)	0:37.33 [3] (0:12.11)	0:25.22 [2] (0:12.47)	0:12.75 [1] (0:12.75)		
Average Speed [km/h]	44.6	63.2	60.9	59.3	56.6	57.5	59.9	60.2	58.0	56.7		
Top Speed [km/h]	61.4	64.4	61.6	60.4	57.8	59.1	61.4	61.5	59.1	57.3		
Avg. Dist. to Rail [m]	1.6	1.7	2.3	1.3	1.6	1.9	2.6	2.5	3.2	3.9		
Avg. Stride Freq. [Hz]	2.2	2.3	2.2	2.2	2.1	2.1	2.2	2.2	2.2	2.1		
Avg. Stride Length [m]	5.5	7.6	7.5	7.5	7.4	7.4	7.6	7.6	7.3	7.3		



Report Created: Sat 10 June 2023 15:08 GMT+10

[] Ranking at each section and finish

-:--- No data available at this section

NA No data available



Page 5/15



Horse/Jockey Name	Boston Of Tuffy
Final Rank	2
Fastest Section Time (Section)	0:08.27 (Overall)
Top Speed [km/h] (Section)	65.6 (1800m)
Race State	Finished



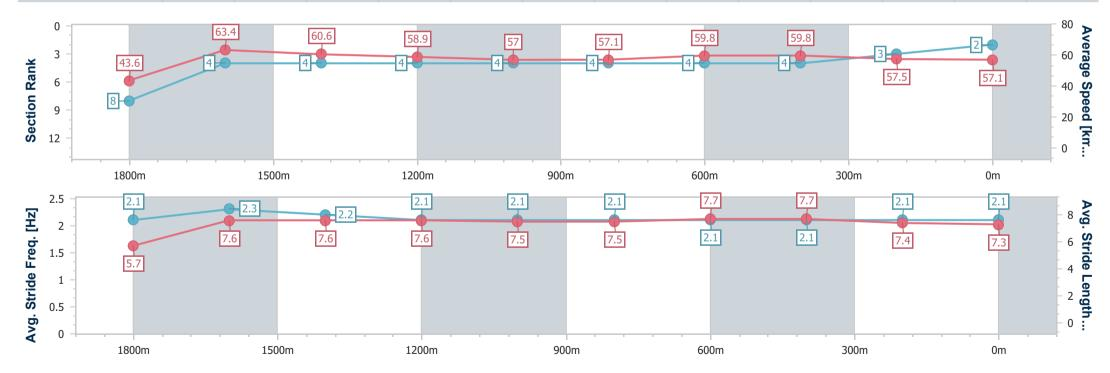
Race 4: KITCHEN CABINET SPECIALIST Maiden Plate - 1900m



10 June 2023 - 14:20

Track Rating: Synthetic, Weather: Fine, Rail Position: True

Section	Overall	1800m	1600m	1400m	1200m	1000m	800m	600m	400m	200m		
Section Times	1:58.92 [2] (0:08.27)	1:50.65 [8] (0:11.42)	1:39.23 [4] (0:11.98)	1:27.25 [4] (0:12.39)	1:14.86 [4] (0:12.63)	1:02.23 [4] (0:12.64)	0:49.59 [4] (0:12.10)	0:37.49 [4] (0:12.19)	0:25.30 [4] (0:12.65)	0:12.65 [3] (0:12.65)		
Average Speed [km/h]	43.6	63.4	60.6	58.9	57.0	57.1	59.8	59.8	57.5	57.1		
Top Speed [km/h]	61.6	65.6	62.3	60.1	58.0	59.3	61.0	61.3	58.9	57.9		
Avg. Dist. to Rail [m]	5.2	2.7	3.0	1.6	1.7	1.0	1.0	2.3	5.1	6.0		
Avg. Stride Freq. [Hz]	2.1	2.3	2.2	2.1	2.1	2.1	2.1	2.1	2.1	2.1		
Avg. Stride Length [m]	5.7	7.6	7.6	7.6	7.5	7.5	7.7	7.7	7.4	7.3		



Report Created: Sat 10 June 2023 15:08 GMT+10

[] Ranking at each section and finish

-:--- No data available at this section

NA No data available



Page 6/15



Horse/Jockey Name	Super Fenkel
Final Rank	3
Fastest Section Time (Section)	0:08.42 (Overall)
Top Speed [km/h] (Section)	65.5 (1800m)
Race State	Finished



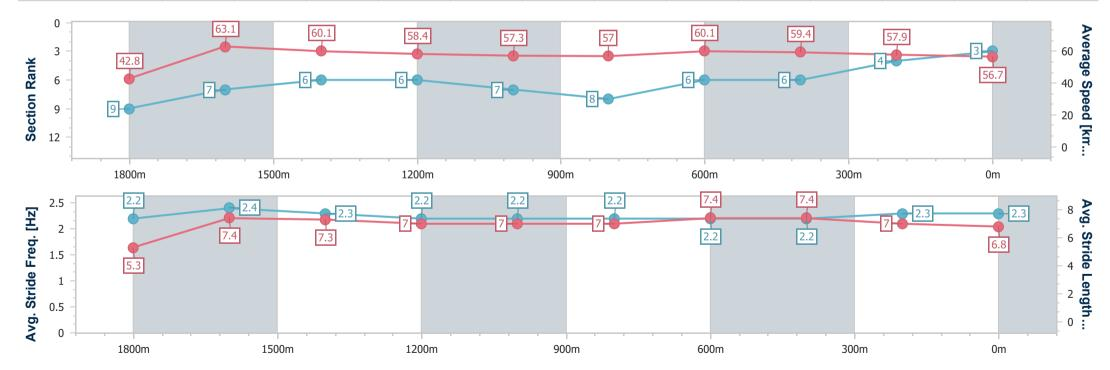
Race 4: KITCHEN CABINET SPECIALIST Maiden Plate - 1900m



10 June 2023 - 14:20

Track Rating: Synthetic, Weather: Fine, Rail Position: True

Section	Overall	1800m	1600m	1400m	1200m	1000m	800m	600m	400m	200m		
Section Times	1:59.33 [3] (0:08.42)	1:50.91 [9] (0:11.44)	1:39.47 [7] (0:12.03)	1:27.44 [6] (0:12.43)	1:15.01 [6] (0:12.56)	1:02.45 [7] (0:12.71)	0:49.74 [8] (0:12.15)	0:37.59 [6] (0:12.30)	0:25.29 [6] (0:12.54)	0:12.75 [4] (0:12.75)		
Average Speed [km/h]	42.8	63.1	60.1	58.4	57.3	57.0	60.1	59.4	57.9	56.7		
Top Speed [km/h]	60.7	65.5	60.7	60.6	57.8	60.2	60.7	60.5	58.7	57.7		
Avg. Dist. to Rail [m]	3.1	1.4	1.4	1.3	2.0	1.6	2.6	2.9	5.4	7.6		
Avg. Stride Freq. [Hz]	2.2	2.4	2.3	2.2	2.2	2.2	2.2	2.2	2.3	2.3		
Avg. Stride Length [m]	5.3	7.4	7.3	7.0	7.0	7.0	7.4	7.4	7.0	6.8		



Report Created: Sat 10 June 2023 15:08 GMT+10

[] Ranking at each section and finish

-:--- No data available at this section

NA No data available



Page 7/15



Horse/Jockey Name	Chooky Cheerleader
Final Rank	4
Fastest Section Time (Section)	0:08.21 (Overall)
Top Speed [km/h] (Section)	64.8 (1800m)
Race State	Finished



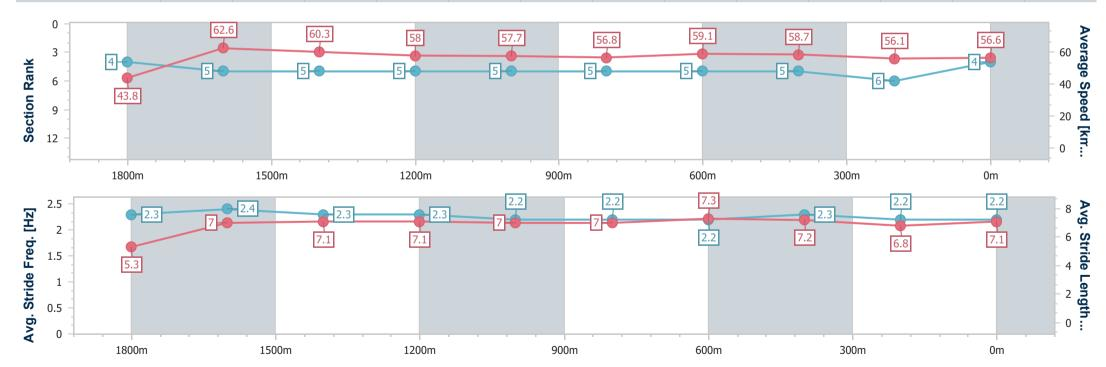
Race 4: KITCHEN CABINET SPECIALIST Maiden Plate - 1900m



10 June 2023 - 14:20

Track Rating: Synthetic, Weather: Fine, Rail Position: True

Section	Overall	1800m	1600m	1400m	1200m	1000m	800m	600m	400m	200m		
Section Times	1:59.55 [4] (0:08.21)	1:51.34 [4] (0:11.57)	1:39.77 [5] (0:11.99)	1:27.78 [5] (0:12.43)	1:15.35 [5] (0:12.50)	1:02.85 [5] (0:12.69)	0:50.16 [5] (0:12.22)	0:37.94 [5] (0:12.33)	0:25.61 [5] (0:12.84)	0:12.77 [6] (0:12.77)		
Average Speed [km/h]	43.8	62.6	60.3	58.0	57.7	56.8	59.1	58.7	56.1	56.6		
Top Speed [km/h]	58.7	64.8	61.1	59.6	59.3	58.8	59.9	60.2	56.6	57.0		
Avg. Dist. to Rail [m]	3.6	2.0	1.2	0.4	0.5	0.5	0.7	1.0	1.1	2.4		
Avg. Stride Freq. [Hz]	2.3	2.4	2.3	2.3	2.2	2.2	2.2	2.3	2.2	2.2		
Avg. Stride Length [m]	5.3	7.0	7.1	7.1	7.0	7.0	7.3	7.2	6.8	7.1		



Report Created: Sat 10 June 2023 15:08 GMT+10

[] Ranking at each section and finish

-:--- No data available at this section

NA No data available



Page 8/15



Horse/Jockey Name	Psychic Rose
Final Rank	5
Fastest Section Time (Section)	0:08.24 (Overall)
Top Speed [km/h] (Section)	63.3 (1800m)
Race State	Finished



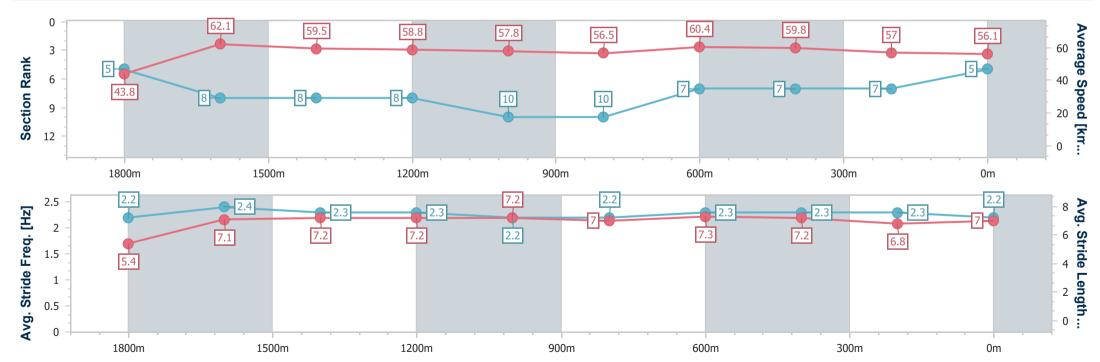
Race 4: KITCHEN CABINET SPECIALIST Maiden Plate - 1900m



10 June 2023 - 14:20

Track Rating: Synthetic, Weather: Fine, Rail Position: True

Section	Overall	1800m	1600m	1400m	1200m	1000m	800m	600m	400m	200m		
Section Times	1:59.87 [5] (0:08.24)	1:51.63 [5] (0:11.72)	1:39.91 [8] (0:12.19)	1:27.72 [8] (0:12.41)	1:15.31 [8] (0:12.44)	1:02.87 [10] (0:12.81)	0:50.06 [10] (0:12.06)	0:38.00 [7] (0:12.33)	0:25.67 [7] (0:12.79)	0:12.88 [7] (0:12.88)		
Average Speed [km/h]	43.8	62.1	59.5	58.8	57.8	56.5	60.4	59.8	57.0	56.1		
Top Speed [km/h]	60.5	63.3	60.7	59.2	58.8	58.7	61.1	61.2	58.1	57.1		
Avg. Dist. to Rail [m]	8.5	4.9	1.6	1.5	2.0	1.6	2.6	4.6	6.6	6.2		
Avg. Stride Freq. [Hz]	2.2	2.4	2.3	2.3	2.2	2.2	2.3	2.3	2.3	2.2		
Avg. Stride Length [m]	5.4	7.1	7.2	7.2	7.2	7.0	7.3	7.2	6.8	7.0		



Report Created: Sat 10 June 2023 15:08 GMT+10

[] Ranking at each section and finish

-:--- No data available at this section

NA No data available



Page 9/15



Horse/Jockey Name	Kurabenii
Final Rank	6
Fastest Section Time (Section)	0:08.18 (Overall)
Top Speed [km/h] (Section)	66.7 (1800m)
Race State	Finished



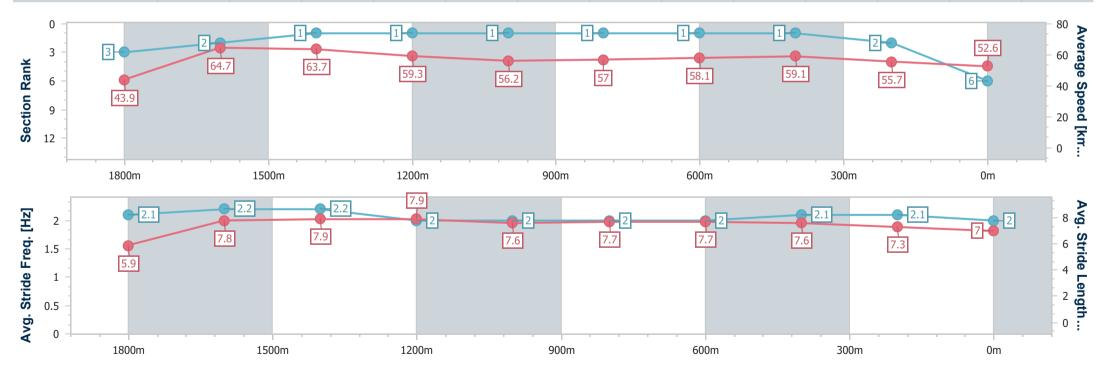
Race 4: KITCHEN CABINET SPECIALIST Maiden Plate - 1900m



10 June 2023 - 14:20

Track Rating: Synthetic, Weather: Fine, Rail Position: True

Section	Overall	1800m	1600m	1400m	1200m	1000m	800m	600m	400m	200m		
Section Times	1:59.99 [6] (0:08.18)	1:51.81 [3] (0:11.34)	1:40.47 [2] (0:11.50)	1:28.97 [1] (0:12.23)	1:16.74 [1] (0:12.84)	1:03.90 [1] (0:12.61)	0:51.29 [1] (0:12.43)	0:38.86 [1] (0:12.20)	0:26.66 [1] (0:12.93)	0:13.73 [2] (0:13.73)		
Average Speed [km/h]	43.9	64.7	63.7	59.3	56.2	57.0	58.1	59.1	55.7	52.6		
Top Speed [km/h]	62.6	66.7	64.7	62.7	57.0	57.7	60.5	60.9	56.9	54.0		
Avg. Dist. to Rail [m]	9.1	6.2	4.1	0.8	0.5	0.4	0.5	0.4	0.6	0.8		
Avg. Stride Freq. [Hz]	2.1	2.2	2.2	2.0	2.0	2.0	2.0	2.1	2.1	2.0		
Avg. Stride Length [m]	5.9	7.8	7.9	7.9	7.6	7.7	7.7	7.6	7.3	7.0		



Report Created: Sat 10 June 2023 15:08 GMT+10

[] Ranking at each section and finish

-:--- No data available at this section

NA No data available



Page 10/15



Horse/Jockey Name	Arctic Dasher
Final Rank	7
Fastest Section Time (Section)	0:08.12 (Overall)
Top Speed [km/h] (Section)	65.3 (1800m)
Race State	Finished



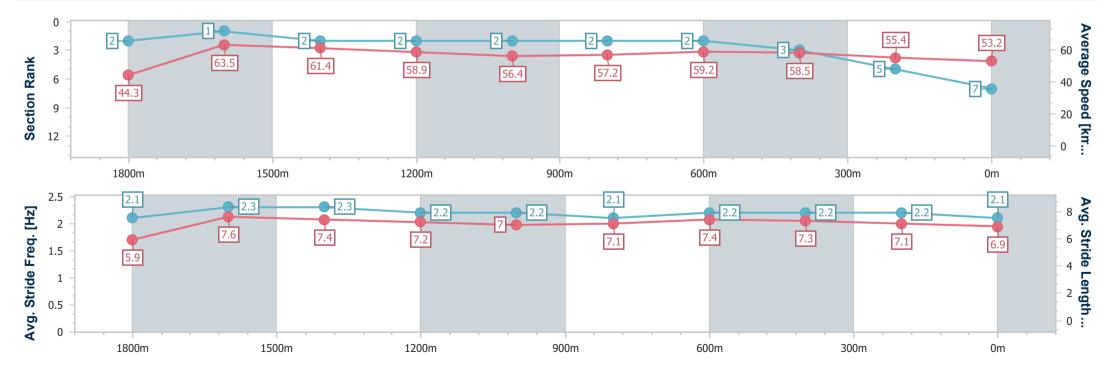
Race 4: KITCHEN CABINET SPECIALIST Maiden Plate - 1900m



10 June 2023 - 14:20

Track Rating: Synthetic, Weather: Fine, Rail Position: True

Section	Overall	1800m	1600m	1400m	1200m	1000m	800m	600m	400m	200m		
Section Times	2:00.22 [7] (0:08.12)	1:52.10 [2] (0:11.37)	1:40.73 [1] (0:11.71)	1:29.02 [2] (0:12.33)	1:16.69 [2] (0:12.75)	1:03.94 [2] (0:12.65)	0:51.29 [2] (0:12.29)	0:39.00 [2] (0:12.40)	0:26.60 [3] (0:13.08)	0:13.52 [5] (0:13.52)		
Average Speed [km/h]	44.3	63.5	61.4	58.9	56.4	57.2	59.2	58.5	55.4	53.2		
Top Speed [km/h]	63.0	65.3	62.2	60.2	57.8	59.1	60.3	60.5	56.8	54.3		
Avg. Dist. to Rail [m]	0.9	0.5	1.1	1.0	1.5	1.4	2.2	1.8	2.9	4.0		
Avg. Stride Freq. [Hz]	2.1	2.3	2.3	2.2	2.2	2.1	2.2	2.2	2.2	2.1		
Avg. Stride Length [m]	5.9	7.6	7.4	7.2	7.0	7.1	7.4	7.3	7.1	6.9		



Report Created: Sat 10 June 2023 15:08 GMT+10

[] Ranking at each section and finish

-:--- No data available at this section

NA No data available



Page 11/15



Horse/Jockey Name	Don'tkickamoocow
Final Rank	8
Fastest Section Time (Section)	0:08.26 (Overall)
Top Speed [km/h] (Section)	65.8 (1800m)
Race State	Finished



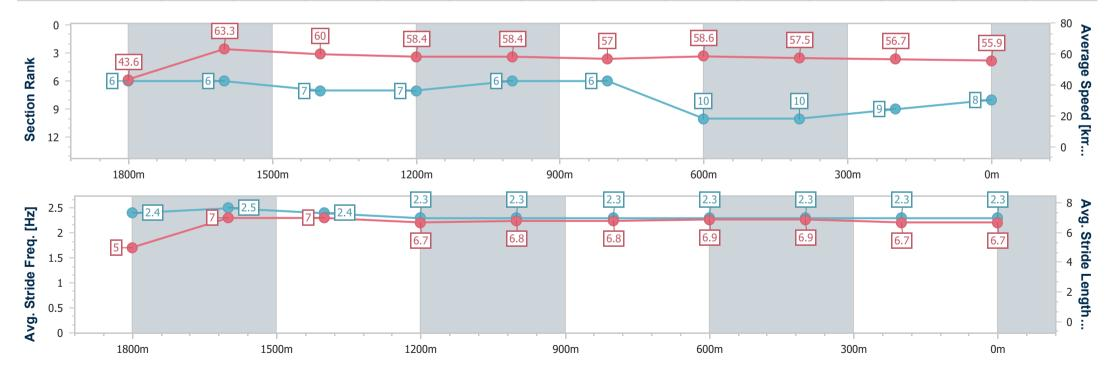
Race 4: KITCHEN CABINET SPECIALIST Maiden Plate - 1900m



10 June 2023 - 14:20

Track Rating: Synthetic, Weather: Fine, Rail Position: True

Section	Overall	1800m	1600m	1400m	1200m	1000m	800m	600m	400m	200m		
Section Times	2:00.50 [8] (0:08.26)	1:52.24 [6] (0:11.54)	1:40.70 [6] (0:12.17)	1:28.53 [7] (0:12.56)	1:15.97 [7] (0:12.31)	1:03.66 [6] (0:12.72)	0:50.94 [6] (0:12.47)	0:38.47 [10] (0:12.75)	0:25.72 [10] (0:12.78)	0:12.94 [9] (0:12.94)		
Average Speed [km/h]	43.6	63.3	60.0	58.4	58.4	57.0	58.6	57.5	56.7	55.9		
Top Speed [km/h]	60.6	65.8	61.6	59.9	59.4	58.2	59.9	59.8	58.1	56.9		
Avg. Dist. to Rail [m]	6.8	4.9	3.2	2.3	3.1	2.5	3.0	3.7	3.6	5.1		
Avg. Stride Freq. [Hz]	2.4	2.5	2.4	2.3	2.3	2.3	2.3	2.3	2.3	2.3		
Avg. Stride Length [m]	5.0	7.0	7.0	6.7	6.8	6.8	6.9	6.9	6.7	6.7		



Report Created: Sat 10 June 2023 15:08 GMT+10

[] Ranking at each section and finish

-:--- No data available at this section

NA No data available



Page 12/15



Horse/Jockey Name	Another Dime
Final Rank	9
Fastest Section Time (Section)	0:08.27 (Overall)
Top Speed [km/h] (Section)	64.1 (1800m)
Race State	Finished



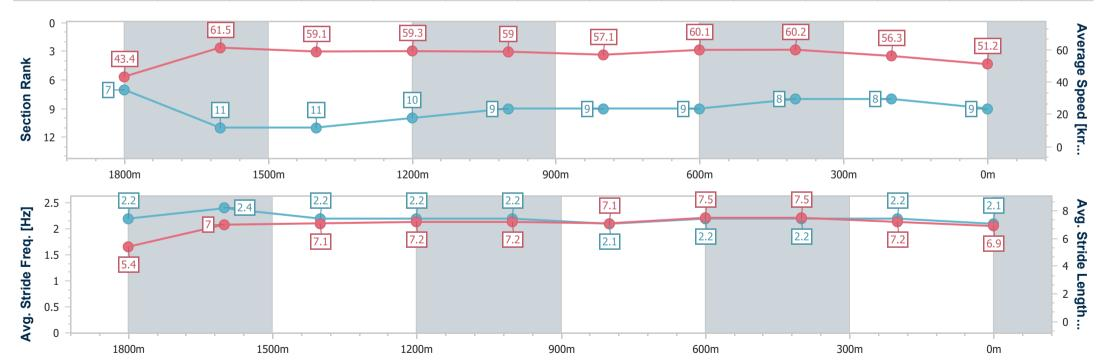
Race 4: KITCHEN CABINET SPECIALIST Maiden Plate - 1900m



10 June 2023 - 14:20

Track Rating: Synthetic, Weather: Fine, Rail Position: True

Section	Overall	1800m	1600m	1400m	1200m	1000m	800m	600m	400m	200m		
Section Times	2:01.29 [9] (0:08.27)	1:53.02 [7] (0:11.86)	1:41.16 [11] (0:12.34)	1:28.82 [11] (0:12.30)	1:16.52 [10] (0:12.22)	1:04.30 [9] (0:12.71)	0:51.59 [9] (0:12.20)	0:39.39 [9] (0:12.33)	0:27.06 [8] (0:12.99)	0:14.07 [8] (0:14.07)		
Average Speed [km/h]	43.4	61.5	59.1	59.3	59.0	57.1	60.1	60.2	56.3	51.2		
Top Speed [km/h]	58.6	64.1	61.1	60.1	60.3	58.8	61.6	61.8	58.4	55.2		
Avg. Dist. to Rail [m]	10.3	6.0	3.0	1.8	2.9	2.7	3.7	5.7	8.6	12.4		
Avg. Stride Freq. [Hz]	2.2	2.4	2.2	2.2	2.2	2.1	2.2	2.2	2.2	2.1		
Avg. Stride Length [m]	5.4	7.0	7.1	7.2	7.2	7.1	7.5	7.5	7.2	6.9		



Report Created: Sat 10 June 2023 15:08 GMT+10

[] Ranking at each section and finish

-:--.- No data available at this section

No data available

NA





Horse/Jockey Name Fit Of Rage Final Rank 10 Fastest Section Time (Section) 0:08.48 (Overall) Top Speed [km/h] (Section) 64.5 (1800m) Race State Finished



Aquis Park Gold Coast Poly QLD Professional

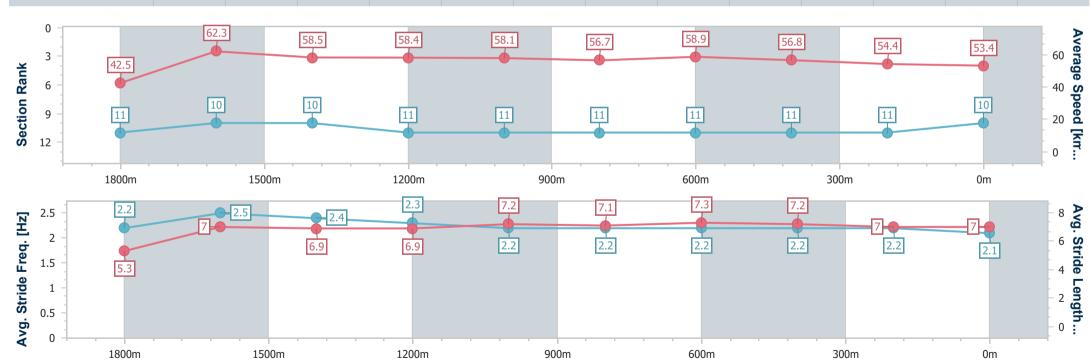
Race 4: KITCHEN CABINET SPECIALIST Maiden Plate - 1900m



10 June 2023 - 14:20

Track Rating: Synthetic, Weather: Fine, Rail Position: True

Section	Overall	1800m	1600m	1400m	1200m	1000m	800m	600m	400m	200m		
Section Times	2:01.71 [10] (0:08.48)	1:53.23 [11] (0:11.59)	1:41.64 [10] (0:12.33)	1:29.31 [10] (0:12.38)	1:16.93 [11] (0:12.39)	1:04.54 [11] (0:12.69)	0:51.85 [11] (0:12.32)	0:39.53 [11] (0:12.75)	0:26.78 [11] (0:13.27)	0:13.51 [11] (0:13.51)		
Average Speed [km/h]	42.5	62.3	58.5	58.4	58.1	56.7	58.9	56.8	54.4	53.4		
Top Speed [km/h]	59.4	64.5	61.0	59.0	58.6	58.7	60.2	59.0	55.2	55.2		
Avg. Dist. to Rail [m]	6.5	1.8	0.6	0.5	0.8	0.6	1.0	1.8	2.0	2.7		
Avg. Stride Freq. [Hz]	2.2	2.5	2.4	2.3	2.2	2.2	2.2	2.2	2.2	2.1		
Avg. Stride Length [m]	5.3	7.0	6.9	6.9	7.2	7.1	7.3	7.2	7.0	7.0		



Report Created: Sat 10 June 2023 15:08 GMT+10

[] Ranking at each section and finish

-:--- No data available at this section

NA No data available





Horse/Jockey Name	Toptimistic
Final Rank	11
Fastest Section Time (Section)	0:08.46 (Overall)
Top Speed [km/h] (Section)	64.2 (1800m)
Race State	Finished



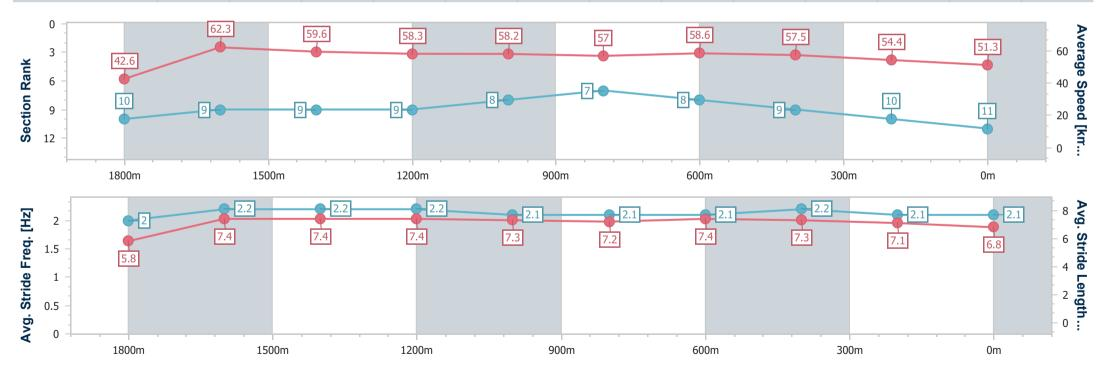
Race 4: KITCHEN CABINET SPECIALIST Maiden Plate - 1900m



10 June 2023 - 14:20

Track Rating: Synthetic, Weather: Fine, Rail Position: True

Section	Overall	1800m	1600m	1400m	1200m	1000m	800m	600m	400m	200m		
Section Times	2:01.88 [11] (0:08.46)	1:53.42 [10] (0:11.58)	1:41.84 [9] (0:12.13)	1:29.71 [9] (0:12.40)	1:17.31 [9] (0:12.35)	1:04.96 [8] (0:12.67)	0:52.29 [7] (0:12.31)	0:39.98 [8] (0:12.62)	0:27.36 [9] (0:13.30)	0:14.06 [10] (0:14.06)		
Average Speed [km/h]	42.6	62.3	59.6	58.3	58.2	57.0	58.6	57.5	54.4	51.3		
Top Speed [km/h]	59.0	64.2	60.4	59.2	58.9	59.1	59.2	59.2	55.2	53.4		
Avg. Dist. to Rail [m]	4.4	1.4	1.1	0.7	0.7	0.5	0.7	1.4	2.2	2.0		
Avg. Stride Freq. [Hz]	2.0	2.2	2.2	2.2	2.1	2.1	2.1	2.2	2.1	2.1		
Avg. Stride Length [m]	5.8	7.4	7.4	7.4	7.3	7.2	7.4	7.3	7.1	6.8		



Report Created: Sat 10 June 2023 15:08 GMT+10

[] Ranking at each section and finish

-:--- No data available at this section

NA No data available



Page 15/15