

Aquis Park Gold Coast Poly QLD Professional

Race 5: ROCHELE PAINTING BENCHMARK 62 Handicap - 1100m

15 July 2023 - 14:29



Track Rating: Synthetic, Weather: Overcast, Rail Position: True

| Sectio Field | | 5 | | | | Overall 1:04.06 (0:07.77) | 1000m 0:56.29 (0:10.69) | 800m 0:45.60 (0:10.84) | 600m 0:34.76 (0:11.26) | 400m 0:23.50 (0:11.62) | 200m 0:11.88 (0:11.88) | | Last 600m 0:34.76 | |
|-----------------|-----|-------------------|---------|---------------------|--------------------|---------------------------------|-------------------------------|------------------------------|------------------------------|------------------------------|------------------------------|---------|----------------------|---------------------------|
| Rank | TAE | B Horse/Jockey | Barrier | Top Speed [km/h] | Fastest Section | | | | | | | Margin | | Distance Travelled [m] |
| 1 | 1 | BARONESSA | 4 | 69.4 | 0:07.77 | 1:04.06 [1] | 0:56.29 [1] | 0:45.60 [1] | 0:34.73 [2] | 0:23.50 [1] | 0:11.88 [1] | 1:04.06 | 0:34.73 | |
| | | Stacey Callow | | 1000m | Overall | (0:07.77) | (0:10.69) | (0:10.87) | (0:11.23) | (0:11.62) | (0:11.88) | | | |
| 2 | 6 | GET WHAT YOU GIVE | 8 | 70.4 | 0:08.32 | 1:04.50 [2] | 0:56.18 [6] | 0:45.44 [6] | 0:34.84 [6] | 0:23.64 [4] | 0:12.06 [3] | 2.5L | 0:34.84 | +6 |
| | | Noel Callow | | 800m | Overall | (0:08.32) | (0:10.74) | (0:10.60) | (0:11.20) | (0:11.58) | (0:12.06) | | | |
| 3 | 3 | DUSKY DANCER | 3 | 68.9 | 0:07.84 | 1:04.59 [3] | 0:56.75 [2] | 0:46.12 [2] | 0:35.29 [1] | 0:23.92 [2] | 0:12.20 [2] | 3L | 0:35.29 | -6 |
| | | Casey Waddell | | 1000m | Overall | (0:07.84) | (0:10.63) | (0:10.83) | (0:11.37) | (0:11.72) | (0:12.20) | | | |
| 4 | 5 | DIVINE OKAY | 2 | 69.8 | 0:08.07 | 1:04.87 [4] | 0:56.80 [5] | 0:46.17 [4] | 0:35.36 [4] | 0:24.05 [3] | 0:12.33 [4] | 4.5L | 0:35.36 | +3 |
| | | Bailey Wheeler | | 1000m | Overall | (0:08.07) | (0:10.63) | (0:10.81) | (0:11.31) | (0:11.72) | (0:12.33) | | | |
| 5 | 2 | I AM A HIT | 9 | 70.5 | 0:08.39 | 1:04.98 [5] | 0:56.59 [7] | 0:45.84 [7] | 0:35.18 [7] | 0:23.94 [7] | 0:12.20 [6] | 5L | 0:35.18 | +14 |
| | | Jai Williams | | 800m | Overall | (0:08.39) | (0:10.75) | (0:10.66) | (0:11.24) | (0:11.74) | (0:12.20) | | | |
| 6 | 8 | SMILING ZAC | 5 | 69.9 | 0:08.01 | 1:05.14 [6] | 0:57.13 [4] | 0:46.41 [5] | 0:35.54 [5] | 0:24.26 [5] | 0:12.50 [5] | 5.8L | 0:35.54 | +6 |
| | | Emily Lang | | 1000m | Overall | (0:08.01) | (0:10.72) | (0:10.87) | (0:11.28) | (0:11.76) | (0:12.50) | | | |
| 7 | 9 | SONIC ARROW | 6 | 70.5 | 0:07.91 | 1:05.80 [7] | 0:57.89 [3] | 0:47.25 [3] | 0:36.37 [3] | 0:24.89 [6] | 0:12.82 [7] | 9.6L | 0:36.37 | +7 |
| | | Michael Cahill | | 1000m | Overall | (0:07.91) | (0:10.64) | (0:10.88) | (0:11.48) | (0:12.07) | (0:12.82) | | | |

Scratched: Coburg (#4), Lucifer's Loot (#7)

Report Created: Sat 15 July 2023 14:49 GMT+10 (Note: Timing is based on position data)

[] Ranking at each section and finish

-:--- No data available at this section

NA No data available

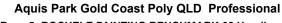
SCN Saddle cloth number DNF Did not finish

DNT Did not track



Page 1/8

| Baronessa |
|-------------------|
| 1 |
| 0:07.77 (Overall) |
| 69.4 (1000m) |
| Finished |
| |



Race 5: ROCHELE PAINTING BENCHMARK 62 Handicap - 1100m



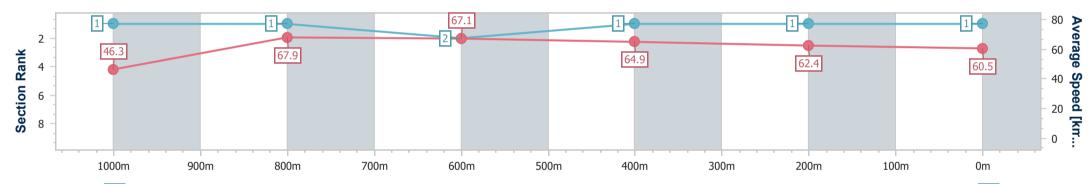
Page 2/8

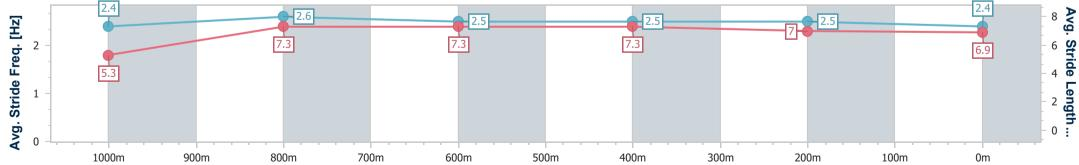
TRIPLESDATA

data processed by

15 July 2023 - 14:29 Track Rating: Synthetic, Weather: Overcast, Rail Position: True

| Section | Overall | 1000m | 800m | 600m | 400m | 200m | | | | |
|------------------------|--------------------------|--------------------------|--------------------------|--------------------------|--------------------------|--------------------------|--|--|--|--|
| Section Times | 1:04.06 [1] (0:07.77) | 0:56.29 [1] (0:10.69) | 0:45.60 [1] (0:10.87) | 0:34.73 [2] (0:11.23) | 0:23.50 [1] (0:11.62) | 0:11.88 [1] (0:11.88) | | | | |
| Average Speed [km/h] | 46.3 | 67.9 | 67.1 | 64.9 | 62.4 | 60.5 | | | | |
| Top Speed [km/h] | 65.1 | 69.4 | 69.0 | 67.0 | 63.9 | 62.2 | | | | |
| Avg. Dist. to Rail [m] | 3.3 | 2.5 | 2.4 | 2.8 | 3.7 | 6.0 | | | | |
| Avg. Stride Freq. [Hz] | 2.4 | 2.6 | 2.5 | 2.5 | 2.5 | 2.4 | | | | |
| Avg. Stride Length [m] | 5.3 | 7.3 | 7.3 | 7.3 | 7.0 | 6.9 | | | | |





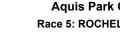
Report Created: Sat 15 July 2023 14:49 GMT+10

[] Ranking at each section and finish

-:--- No data available at this section

NA No data available

| Horse/Jockey Name | Get What You Give |
|--------------------------------|-------------------|
| Final Rank | 2 |
| Fastest Section Time (Section) | 0:08.32 (Overall) |
| Top Speed [km/h] (Section) | 70.4 (800m) |
| Race State | Finished |



Aquis Park Gold Coast Poly QLD Professional Race 5: ROCHELE PAINTING BENCHMARK 62 Handicap -1100m



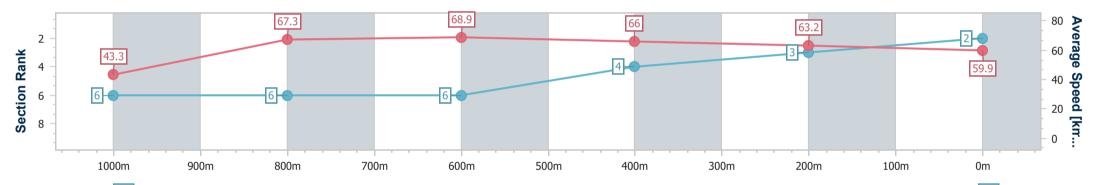
Page 3/8

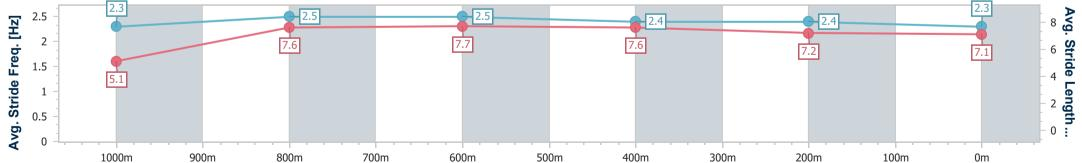
TRIPLESDATA

data processed by

15 July 2023 - 14:29 Track Rating: Synthetic, Weather: Overcast, Rail Position: True

| Section | Overall | 1000m | 800m | 600m | 400m | 200m | | | | |
|------------------------|--------------------------|--------------------------|--------------------------|--------------------------|--------------------------|--------------------------|--|--|--|--|
| Section Times | 1:04.50 [2] (0:08.32) | 0:56.18 [6] (0:10.74) | 0:45.44 [6] (0:10.60) | 0:34.84 [6] (0:11.20) | 0:23.64 [4] (0:11.58) | 0:12.06 [3] (0:12.06) | | | | |
| Average Speed [km/h] | 43.3 | 67.3 | 68.9 | 66.0 | 63.2 | 59.9 | | | | |
| Top Speed [km/h] | 63.0 | 70.1 | 70.4 | 67.9 | 64.6 | 62.8 | | | | |
| Avg. Dist. to Rail [m] | 4.9 | 2.1 | 2.8 | 5.3 | 7.3 | 7.2 | | | | |
| Avg. Stride Freq. [Hz] | 2.3 | 2.5 | 2.5 | 2.4 | 2.4 | 2.3 | | | | |
| Avg. Stride Length [m] | 5.1 | 7.6 | 7.7 | 7.6 | 7.2 | 7.1 | | | | |





Report Created: Sat 15 July 2023 14:49 GMT+10

Ranking at each section and finish []

No data available at this section -0----

No data available NA

| Horse/Jockey Name | Dusky Dancer |
|--------------------------------|-------------------|
| Final Rank | 3 |
| Fastest Section Time (Section) | 0:07.84 (Overall) |
| Top Speed [km/h] (Section) | 68.9 (1000m) |
| Race State | Finished |

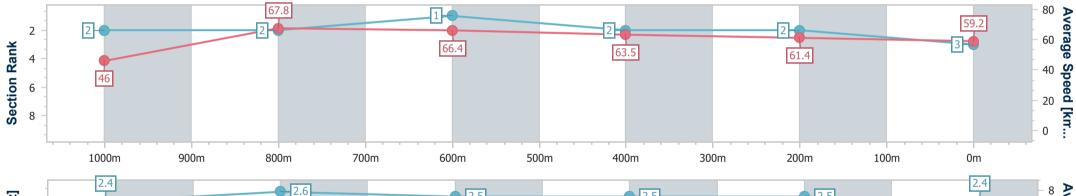


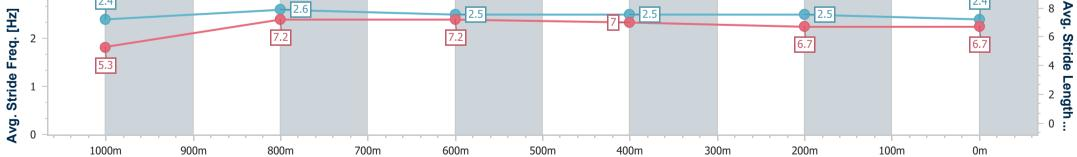
Race 5: ROCHELE PAINTING BENCHMARK 62 Handicap -1100m



15 July 2023 - 14:29 Track Rating: Synthetic, Weather: Overcast, Rail Position: True

| Section | Overall | 1000m | 800m | 600m | 400m | 200m | | | | |
|------------------------|--------------------------|--------------------------|--------------------------|--------------------------|--------------------------|--------------------------|--|--|--|--|
| Section Times | 1:04.59 [3] (0:07.84) | 0:56.75 [2] (0:10.63) | 0:46.12 [2] (0:10.83) | 0:35.29 [1] (0:11.37) | 0:23.92 [2] (0:11.72) | 0:12.20 [2] (0:12.20) | | | | |
| Average Speed [km/h] | 46.0 | 67.8 | 66.4 | 63.5 | 61.4 | 59.2 | | | | |
| Top Speed [km/h] | 63.2 | 68.9 | 68.2 | 65.6 | 62.6 | 61.1 | | | | |
| Avg. Dist. to Rail [m] | 2.3 | 1.2 | 0.6 | 1.0 | 0.3 | 1.1 | | | | |
| Avg. Stride Freq. [Hz] | 2.4 | 2.6 | 2.5 | 2.5 | 2.5 | 2.4 | | | | |
| Avg. Stride Length [m] | 5.3 | 7.2 | 7.2 | 7.0 | 6.7 | 6.7 | | | | |





Report Created: Sat 15 July 2023 14:49 GMT+10

Ranking at each section and finish []

No data available at this section -0----

No data available NA



Page 4/8

| Divine Okay |
|-------------------|
| 4 |
| 0:08.07 (Overall) |
| 69.8 (1000m) |
| Finished |
| |



Race 5: ROCHELE PAINTING BENCHMARK 62 Handicap - 1100m



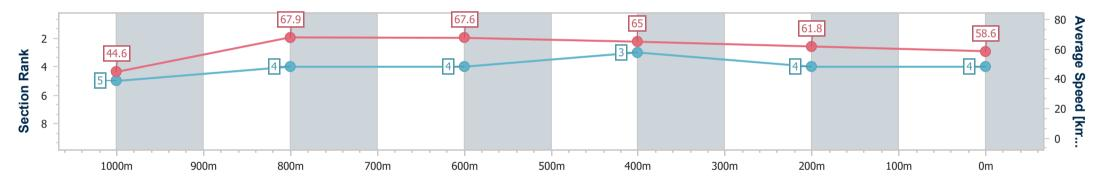
Page 5/8

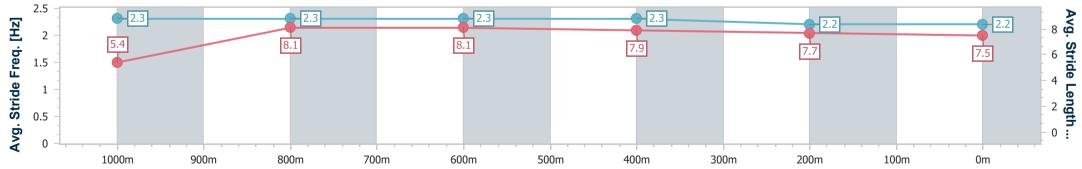
TRIPLESDATA

15 July 2023 - 14:29 Track Rating: Synthetic, Weather: Overcast, Rail Position: True

data processed by

| Section | Overall | 1000m | 800m | 600m | 400m | 200m | | | |
|------------------------|--------------------------|--------------------------|--------------------------|--------------------------|--------------------------|--------------------------|--|--|--|
| Section Times | 1:04.87 [4] (0:08.07) | 0:56.80 [5] (0:10.63) | 0:46.17 [4] (0:10.81) | 0:35.36 [4] (0:11.31) | 0:24.05 [3] (0:11.72) | 0:12.33 [4] (0:12.33) | | | |
| Average Speed [km/h] | 44.6 | 67.9 | 67.6 | 65.0 | 61.8 | 58.6 | | | |
| Top Speed [km/h] | 63.9 | 69.8 | 68.8 | 66.8 | 62.4 | 60.7 | | | |
| Avg. Dist. to Rail [m] | 0.7 | 0.5 | 2.8 | 3.9 | 3.5 | 4.2 | | | |
| Avg. Stride Freq. [Hz] | 2.3 | 2.3 | 2.3 | 2.3 | 2.2 | 2.2 | | | |
| Avg. Stride Length [m] | 5.4 | 8.1 | 8.1 | 7.9 | 7.7 | 7.5 | | | |





Report Created: Sat 15 July 2023 14:49 GMT+10

[] Ranking at each section and finish

-:--- No data available at this section

NA No data available

| Horse/Jockey Name | I Am A Hit |
|--------------------------------|-------------------|
| Final Rank | 5 |
| Fastest Section Time (Section) | 0:08.39 (Overall) |
| Top Speed [km/h] (Section) | 70.5 (800m) |
| Race State | Finished |

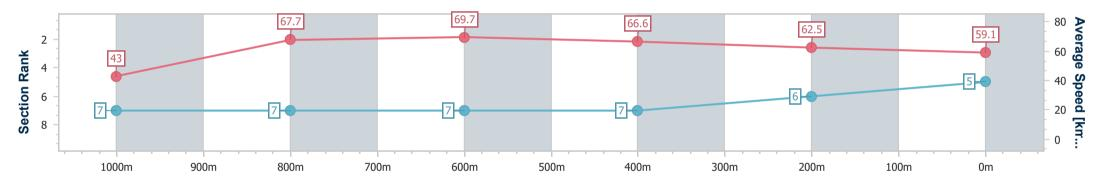


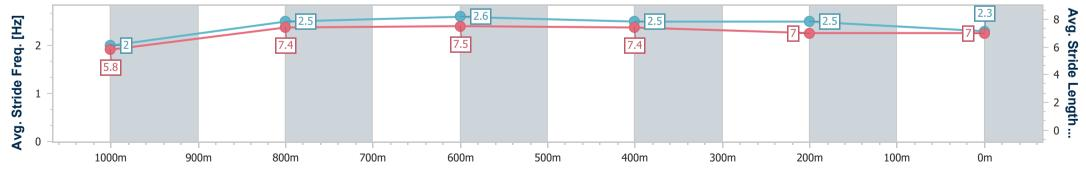
Race 5: ROCHELE PAINTING BENCHMARK 62 Handicap -1100m



15 July 2023 - 14:29 Track Rating: Synthetic, Weather: Overcast, Rail Position: True

| Section | Overall | 1000m | 800m | 600m | 400m | 200m | | | | |
|------------------------|--------------------------|--------------------------|--------------------------|--------------------------|--------------------------|--------------------------|--|--|--|--|
| Section Times | 1:04.98 [5] (0:08.39) | 0:56.59 [7] (0:10.75) | 0:45.84 [7] (0:10.66) | 0:35.18 [7] (0:11.24) | 0:23.94 [7] (0:11.74) | 0:12.20 [6] (0:12.20) | | | | |
| Average Speed [km/h] | 43.0 | 67.7 | 69.7 | 66.6 | 62.5 | 59.1 | | | | |
| Top Speed [km/h] | 61.4 | 70.5 | 70.5 | 69.0 | 64.1 | 62.0 | | | | |
| Avg. Dist. to Rail [m] | 6.3 | 4.4 | 5.9 | 7.5 | 8.1 | 8.0 | | | | |
| Avg. Stride Freq. [Hz] | 2.0 | 2.5 | 2.6 | 2.5 | 2.5 | 2.3 | | | | |
| Avg. Stride Length [m] | 5.8 | 7.4 | 7.5 | 7.4 | 7.0 | 7.0 | | | | |





Report Created: Sat 15 July 2023 14:49 GMT+10

[] Ranking at each section and finish

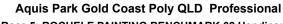
-:--- No data available at this section

NA No data available



Page 6/8

| Horse/Jockey Name | Smiling Zac |
|--------------------------------|-------------------|
| Final Rank | 6 |
| Fastest Section Time (Section) | 0:08.01 (Overall) |
| Top Speed [km/h] (Section) | 69.9 (1000m) |
| Race State | Finished |

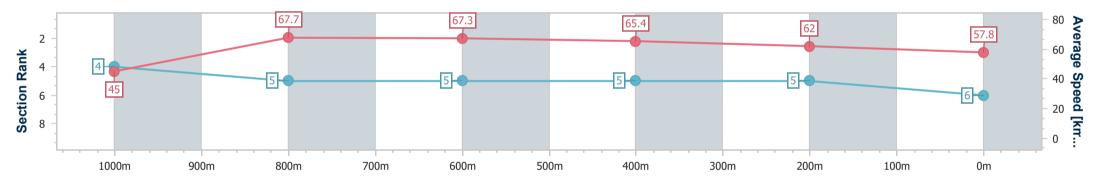


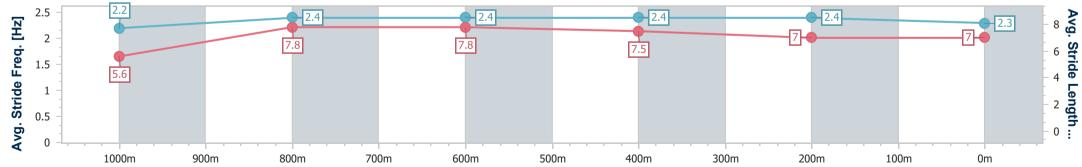
Race 5: ROCHELE PAINTING BENCHMARK 62 Handicap -1100m



15 July 2023 - 14:29 Track Rating: Synthetic, Weather: Overcast, Rail Position: True

| Section | Overall | 1000m | 800m | 600m | 400m | 200m | | | | |
|------------------------|--------------------------|--------------------------|--------------------------|--------------------------|--------------------------|--------------------------|--|--|--|--|
| Section Times | 1:05.14 [6] (0:08.01) | 0:57.13 [4] (0:10.72) | 0:46.41 [5] (0:10.87) | 0:35.54 [5] (0:11.28) | 0:24.26 [5] (0:11.76) | 0:12.50 [5] (0:12.50) | | | | |
| Average Speed [km/h] | 45.0 | 67.7 | 67.3 | 65.4 | 62.0 | 57.8 | | | | |
| Top Speed [km/h] | 64.4 | 69.9 | 69.9 | 67.5 | 63.2 | 59.9 | | | | |
| Avg. Dist. to Rail [m] | 4.8 | 3.1 | 3.3 | 4.8 | 5.1 | 5.5 | | | | |
| Avg. Stride Freq. [Hz] | 2.2 | 2.4 | 2.4 | 2.4 | 2.4 | 2.3 | | | | |
| Avg. Stride Length [m] | 5.6 | 7.8 | 7.8 | 7.5 | 7.0 | 7.0 | | | | |





Report Created: Sat 15 July 2023 14:49 GMT+10

Ranking at each section and finish []

No data available at this section -0----

No data available NA



Page 7/8

| Horse/Jockey Name | Sonic Arrow |
|--------------------------------|-------------------|
| Final Rank | 7 |
| Fastest Section Time (Section) | 0:07.91 (Overall) |
| Top Speed [km/h] (Section) | 70.5 (1000m) |
| Race State | Finished |



Race 5: ROCHELE PAINTING BENCHMARK 62 Handicap -1100m

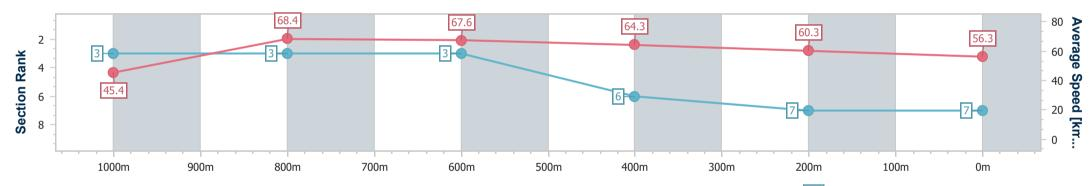


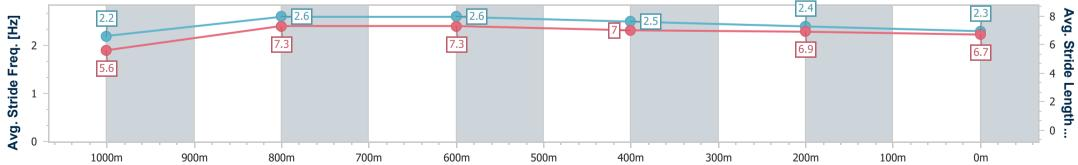
Page 8/8

data processed by

15 July 2023 - 14:29 Track Rating: Synthetic, Weather: Overcast, Rail Position: True

| Section | Overall | 1000m | 800m | 600m | 400m | 200m | | | | |
|------------------------|--------------------------|--------------------------|--------------------------|--------------------------|--------------------------|--------------------------|--|--|--|--|
| Section Times | 1:05.80 [7] (0:07.91) | 0:57.89 [3] (0:10.64) | 0:47.25 [3] (0:10.88) | 0:36.37 [3] (0:11.48) | 0:24.89 [6] (0:12.07) | 0:12.82 [7] (0:12.82) | | | | |
| Average Speed [km/h] | 45.4 | 68.4 | 67.6 | 64.3 | 60.3 | 56.3 | | | | |
| Top Speed [km/h] | 63.9 | 70.5 | 68.6 | 66.7 | 61.5 | 59.2 | | | | |
| Avg. Dist. to Rail [m] | 5.0 | 3.7 | 3.7 | 5.1 | 4.7 | 6.8 | | | | |
| Avg. Stride Freq. [Hz] | 2.2 | 2.6 | 2.6 | 2.5 | 2.4 | 2.3 | | | | |
| Avg. Stride Length [m] | 5.6 | 7.3 | 7.3 | 7.0 | 6.9 | 6.7 | | | | |





Report Created: Sat 15 July 2023 14:49 GMT+10

Ranking at each section and finish []

No data available at this section -0----

No data available NA