

#### Race 1: BRC MEMBERSHIP ON SALE NOW Class 3 Plate - 1000m



05 August 2023 - 11:38

Track Rating: Soft 5, Weather: Fine, Rail Position: +5m Entire Course

| Sectio<br>Field 1 |     | 3                  |         |                     |                    | Overall<br>0:58.53<br>(0:13.49) | 800m<br>0:45.04<br>(0:11.37) | 600m<br>0:33.67<br>(0:11.39) | 400m<br>0:22.28<br>(0:10.79) | 200m<br>0:11.49<br>(0:11.49) |         | Last 600m<br>0:33.67 |                           |
|-------------------|-----|--------------------|---------|---------------------|--------------------|---------------------------------|------------------------------|------------------------------|------------------------------|------------------------------|---------|----------------------|---------------------------|
| Rank              | TAB | Horse/Jockey       | Barrier | Top Speed<br>[km/h] | Fastest<br>Section |                                 |                              |                              |                              |                              | Margin  |                      | Distance<br>Travelled [m] |
| 1                 | 6   | DEVASTATING        | 6       | 68.3                | 0:10.67            | 0:58.53 [1]                     | 0:44.91 [2]                  | 0:33.41 [2]                  | 0:22.16 [2]                  | 0:11.49 [1]                  | 0:58.53 | 0:33.41              |                           |
|                   |     | James Orman        |         | 400m                | 400m               | (0:13.62)                       | (0:11.50)                    | (0:11.25)                    | (0:10.67)                    | (0:11.49)                    |         |                      |                           |
| 2                 | 1   | MAXIMUM VORTEX     | 4       | 67.8                | 0:10.80            | 0:58.73 [2]                     | 0:45.24 [1]                  | 0:33.87 [1]                  | 0:22.48 [1]                  | 0:11.68 [2]                  | 1.16L   | 0:33.87              | -2                        |
|                   |     | Matthew Palmer     |         | 400m                | 400m               | (0:13.49)                       | (0:11.37)                    | (0:11.39)                    | (0:10.80)                    | (0:11.68)                    |         |                      |                           |
| 3                 | 8   | RAINBOW CONNECTION | 5       | 68.8                | 0:10.60            | 0:58.86 [3]                     | 0:44.63 [7]                  | 0:33.20 [7]                  | 0:21.99 [7]                  | 0:11.39 [7]                  | 1.95L   | 0:33.20              | +0                        |
|                   |     | Damien Thornton    |         | 400m                | 400m               | (0:14.23)                       | (0:11.43)                    | (0:11.21)                    | (0:10.60)                    | (0:11.39)                    |         |                      |                           |
| 4                 | 9   | RUBY CHICKS        | 2       | 67.7                | 0:10.81            | 0:58.90 [4]                     | 0:45.04 [4]                  | 0:33.54 [4]                  | 0:22.40 [3]                  | 0:11.59 [3]                  | 2.15L   | 0:33.54              | -1                        |
|                   |     | Cejay Graham       |         | 400m                | 400m               | (0:13.86)                       | (0:11.50)                    | (0:11.14)                    | (0:10.81)                    | (0:11.59)                    |         |                      |                           |
| 5                 | 2   | NASHIRA            | 10      | 69.6                | 0:10.50            | 0:58.91 [5]                     | 0:44.55 [8]                  | 0:33.20 [8]                  | 0:21.95 [8]                  | 0:11.45 [6]                  | 2.2L    | 0:33.20              | +2                        |
|                   |     | Ben Thompson       |         | 400m                | 400m               | (0:14.36)                       | (0:11.35)                    | (0:11.25)                    | (0:10.50)                    | (0:11.45)                    |         |                      |                           |
| 6                 | 5   | ARCARIUS           | 1       | 68.9                | 0:10.74            | 0:59.01 [6]                     | 0:45.27 [3]                  | 0:33.81 [3]                  | 0:22.39 [4]                  | 0:11.65 [4]                  | 2.83L   | 0:33.81              | -4                        |
|                   |     | Martin Harley      |         | 400m                | 400m               | (0:13.74)                       | (0:11.46)                    | (0:11.42)                    | (0:10.74)                    | (0:11.65)                    |         |                      |                           |
| 7                 | 10  | WISH I HAD         | 9       | 68.9                | 0:10.61            | 0:59.08 [7]                     | 0:44.98 [5]                  | 0:33.59 [6]                  | 0:22.27 [6]                  | 0:11.66 [5]                  | 3.22L   | 0:33.59              | -3                        |
|                   |     | Samantha Collett   |         | 400m                | 400m               | (0:14.10)                       | (0:11.39)                    | (0:11.32)                    | (0:10.61)                    | (0:11.66)                    |         |                      |                           |
| 8                 | 3   | NORD LYON          | 8       | 67.1                | 0:10.85            | 0:59.29 [8]                     | 0:45.16 [6]                  | 0:33.80 [5]                  | 0:22.59 [5]                  | 0:11.74 [8]                  | 4.48L   | 0:33.80              | +0                        |
|                   |     | Jake Molloy        |         | 400m                | 400m               | (0:14.13)                       | (0:11.36)                    | (0:11.21)                    | (0:10.85)                    | (0:11.74)                    |         |                      |                           |

Scratched: Hard To Say (#7), Park Avenue (#4)

Report Created: Sat 5 August 2023 13:10 GMT+10 (Note: Timing is based on position data)

[] Ranking at each section and finish .:-..- No data available at this section

NA

No data available at this section. No data available

SCN Saddle cloth number
DNF Did not finish
DNT Did not track





| Horse/Jockey Name              | Devastating    |
|--------------------------------|----------------|
| Final Rank                     | 1              |
| Fastest Section Time (Section) | 0:10.67 (400m) |
| Top Speed [km/h] (Section)     | 68.3 (400m)    |
| Race State                     | Finished       |



Race 1: BRC MEMBERSHIP ON SALE NOW Class 3 Plate -1000m

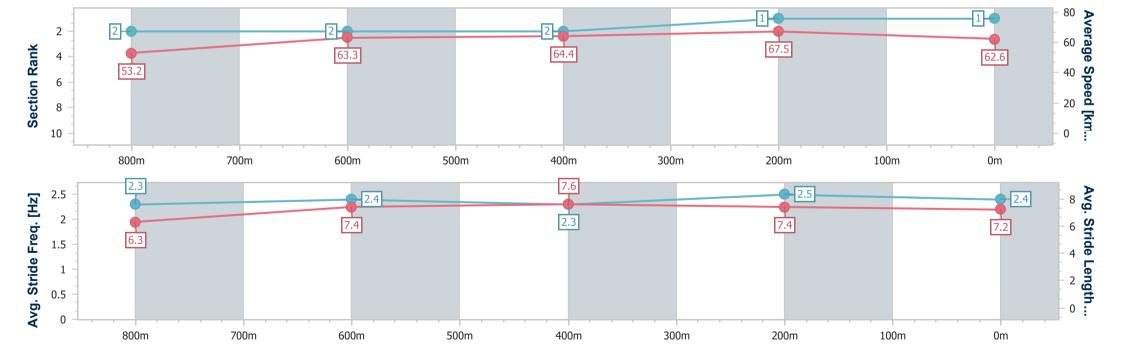
BRISBANE

05 August 2023 - 11:38

Track Rating: Soft 5, Weather: Fine, Rail Position: +5m Entire Course

RACING CLUB

| Section                | Overall                  | 800m                     | 600m                     | 400m                     | 200m                     |
|------------------------|--------------------------|--------------------------|--------------------------|--------------------------|--------------------------|
| Section Times          | 0:58.53 [1]<br>(0:13.62) | 0:44.91 [2]<br>(0:11.50) | 0:33.41 [2]<br>(0:11.25) | 0:22.16 [2]<br>(0:10.67) | 0:11.49 [1]<br>(0:11.49) |
| Average Speed [km/h]   | 53.2                     | 63.3                     | 64.4                     | 67.5                     | 62.6                     |
| Top Speed [km/h]       | 65.6                     | 64.7                     | 67.7                     | 68.3                     | 65.3                     |
| Avg. Dist. to Rail [m] | 2.7                      | 2.5                      | 1.6                      | 1.9                      | 1.7                      |
| Avg. Stride Freq. [Hz] | 2.3                      | 2.4                      | 2.3                      | 2.5                      | 2.4                      |
| Avg. Stride Length [m] | 6.3                      | 7.4                      | 7.6                      | 7.4                      | 7.2                      |



Report Created: Sat 5 August 2023 13:10 GMT+10

[] Ranking at each section and finish

No data available at this section -0----

No data available NA



Page 2/9



Avg. Stride Length [m]

6.3

7.5

| Horse/Jockey Name              | Maximum Vortex |
|--------------------------------|----------------|
| Final Rank                     | 2              |
| Fastest Section Time (Section) | 0:10.80 (400m) |
| Top Speed [km/h] (Section)     | 67.8 (400m)    |
| Pace State                     | Finished       |

7.4

7.4

7.1



### Eagle Farm QLD Professional

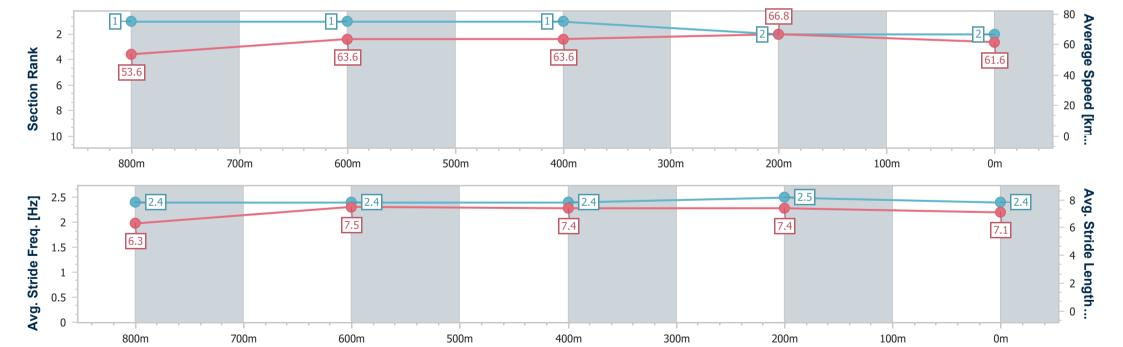
Race 1: BRC MEMBERSHIP ON SALE NOW Class 3 Plate - 1000m



05 August 2023 - 11:38

Track Rating: Soft 5, Weather: Fine, Rail Position: +5m Entire Course

| Section                | Overall                  | 800m                     | 600m                     | 400m                     | 200m                     |
|------------------------|--------------------------|--------------------------|--------------------------|--------------------------|--------------------------|
| Section Times          | 0:58.73 [2]<br>(0:13.49) | 0:45.24 [1]<br>(0:11.37) | 0:33.87 [1]<br>(0:11.39) | 0:22.48 [1]<br>(0:10.80) | 0:11.68 [2]<br>(0:11.68) |
| Average Speed [km/h]   | 53.6                     | 63.6                     | 63.6                     | 66.8                     | 61.6                     |
| Top Speed [km/h]       | 67.0                     | 66.6                     | 66.7                     | 67.8                     | 64.9                     |
| Avg. Dist. to Rail [m] | 1.2                      | 1.0                      | 1.1                      | 0.9                      | 1.4                      |
| Avg. Stride Freq. [Hz] | 2.4                      | 2.4                      | 2.4                      | 2.5                      | 2.4                      |



Report Created: Sat 5 August 2023 13:10 GMT+10

[] Ranking at each section and finish

-:--- No data available at this section

NA No data available





| Horse/Jockey Name              | Rainbow Connection |
|--------------------------------|--------------------|
| Final Rank                     | 3                  |
| Fastest Section Time (Section) | 0:10.60 (400m)     |
| Top Speed [km/h] (Section)     | 68.8 (400m)        |
| Pace State                     | Finished           |



Race 1: BRC MEMBERSHIP ON SALE NOW Class 3 Plate -1000m

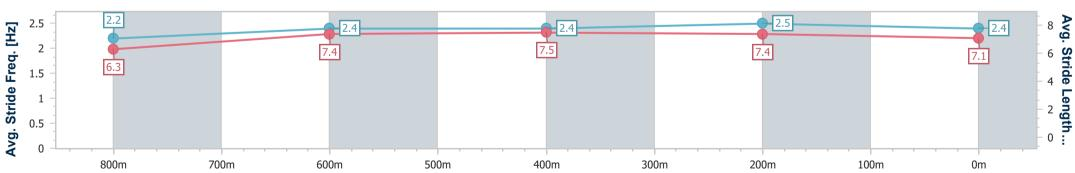


05 August 2023 - 11:38

Track Rating: Soft 5. Weather: Fine, Rail Position: +5m Entire

|  |  | indox realing. Control, realing, realin |
|--|--|--|
|  |  | Course   |
|  |  | Ourse  |
|  |  |  |
|  |  |  |
|  |  |  |
|  |  |  |





Report Created: Sat 5 August 2023 13:10 GMT+10

[] Ranking at each section and finish

No data available at this section -:----

NA No data available





| Horse/Jockey Name              | Ruby Chicks    |
|--------------------------------|----------------|
| Final Rank                     | 4              |
| Fastest Section Time (Section) | 0:10.81 (400m) |
| Top Speed [km/h] (Section)     | 67.7 (400m)    |
| Pace State                     | Finished       |



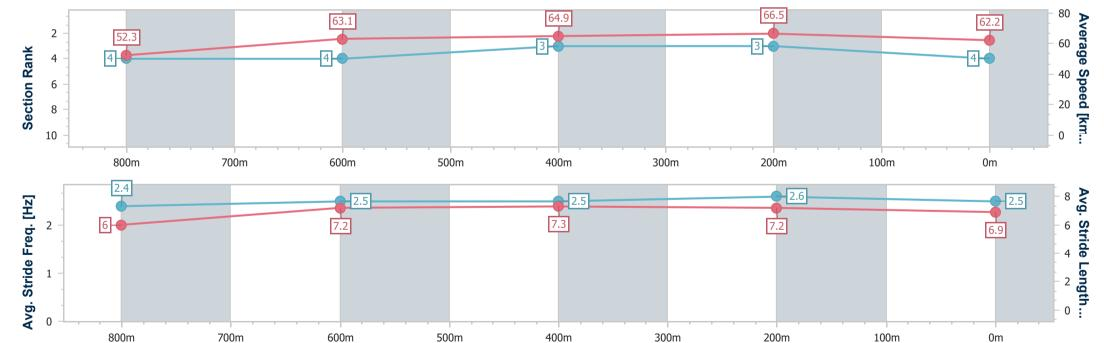
Race 1: BRC MEMBERSHIP ON SALE NOW Class 3 Plate - 1000m



05 August 2023 - 11:38

Track Rating: Soft 5, Weather: Fine, Rail Position: +5m Entire Course

| Section                | Overall                  | 800m                     | 600m                     | 400m                     | 200m                     |
|------------------------|--------------------------|--------------------------|--------------------------|--------------------------|--------------------------|
| Section Times          | 0:58.90 [4]<br>(0:13.86) | 0:45.04 [4]<br>(0:11.50) | 0:33.54 [4]<br>(0:11.14) | 0:22.40 [3]<br>(0:10.81) | 0:11.59 [3]<br>(0:11.59) |
| Average Speed [km/h]   | 52.3                     | 63.1                     | 64.9                     | 66.5                     | 62.2                     |
| Top Speed [km/h]       | 66.0                     | 66.1                     | 67.1                     | 67.7                     | 65.2                     |
| Avg. Dist. to Rail [m] | 2.2                      | 1.9                      | 0.8                      | 1.7                      | 2.8                      |
| Avg. Stride Freq. [Hz] | 2.4                      | 2.5                      | 2.5                      | 2.6                      | 2.5                      |
| Avg. Stride Length [m] | 6.0                      | 7.2                      | 7.3                      | 7.2                      | 6.9                      |



Report Created: Sat 5 August 2023 13:10 GMT+10

[] Ranking at each section and finish

-:--- No data available at this section

NA No data available





| Horse/Jockey Name              | Nashira        |
|--------------------------------|----------------|
| Final Rank                     | 5              |
| Fastest Section Time (Section) | 0:10.50 (400m) |
| Top Speed [km/h] (Section)     | 69.6 (400m)    |
| Pace State                     | Finished       |



Race 1: BRC MEMBERSHIP ON SALE NOW Class 3 Plate -1000m

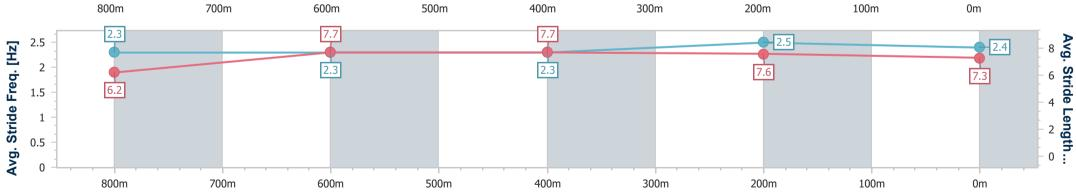
BRISBANE RACING CLUB

05 August 2023 - 11:38

Track Rating: Soft 5, Weather: Fine, Rail Position: +5m Entire

|  |  |  |  | , | Course |  |
|--|--|--|--|---|--------|--|
|  |  |  |  |   |        |  |
|  |  |  |  |   |        |  |

|  |                          |                          |                          |                          |                          |      |     |    |      | Course |     |   |
|--|--------------------------|--------------------------|--------------------------|--------------------------|--------------------------|------|-----|----|------|--------|-----|---|
| Section  | Overall                  | 800m                     | 600m                     | 400m                     | 200m                     |      |     |    |      |        |     |   |
| Section Times  | 0:58.91 [5]<br>(0:14.36) | 0:44.55 [8]<br>(0:11.35) | 0:33.20 [8]<br>(0:11.25) | 0:21.95 [8]<br>(0:10.50) | 0:11.45 [6]<br>(0:11.45) |      |     |    |      |        |     |   |
| Average Speed [km/h]   | 50.7                     | 64.2                     | 64.6                     | 68.6                     | 62.9                     |      |     |    |      |        |     |   |
| Top Speed [km/h]   | 66.6                     | 66.6                     | 66.6                     | 69.6                     | 67.4                     |      |     |    |      |        |     |   |
| Avg. Dist. to Rail [m]   | 5.5                      | 3.0                      | 2.1                      | 3.4                      | 4.7                      |      |     |    |      |        |     |   |
| Avg. Stride Freq. [Hz]   | 2.3                      | 2.3                      | 2.3                      | 2.5                      | 2.4                      |      |     |    |      |        |     |   |
| Avg. Stride Length [m]   | 6.2                      | 7.7                      | 7.7                      | 7.6                      | 7.3                      |      |     |    |      |        |     |   |
| 2 - So.7 4 - So.7 8 - |                          |                          | 64.2                     |                          |                          | 64.6 |     |    | 68.6 |        | 5   | 80 Average Speed [km                    |
| 800m   | 70                       | 00m                      | 600m                     | 50                       | 0m                       | 400m | 300 | )m | 200m | 100m   | 0m  |   |
| 2.5<br><b>5</b> 2  |                          |                          | 7.7                      |                          |                          | 7.7  |     |    | 7.6  |        | 7.3 | 8 8 8 6 8 1 8 1 8 1 8 1 8 1 8 1 8 1 8 1 |



Report Created: Sat 5 August 2023 13:10 GMT+10

Ranking at each section and finish []

No data available at this section -:----

No data available NA





| Horse/Jockey Name              | Arcarius       |
|--------------------------------|----------------|
| Final Rank                     | 6              |
| Fastest Section Time (Section) | 0:10.74 (400m) |
| Top Speed [km/h] (Section)     | 68.9 (400m)    |
| Race State                     | Finished       |



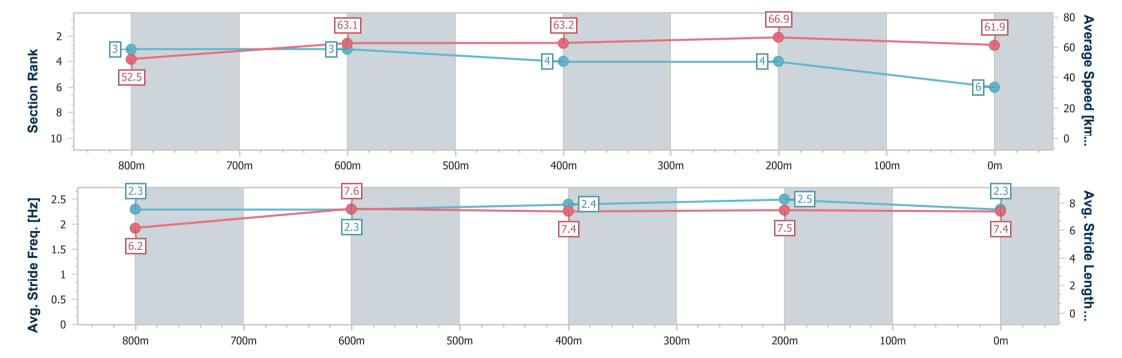
Race 1: BRC MEMBERSHIP ON SALE NOW Class 3 Plate - 1000m



05 August 2023 - 11:38

Track Rating: Soft 5, Weather: Fine, Rail Position: +5m Entire Course

| Section                | Overall                  | 800m                     | 600m                     | 400m                     | 200m                     |  |  |  |
|------------------------|--------------------------|--------------------------|--------------------------|--------------------------|--------------------------|--|--|--|
| Section Times          | 0:59.01 [6]<br>(0:13.74) | 0:45.27 [3]<br>(0:11.46) | 0:33.81 [3]<br>(0:11.42) | 0:22.39 [4]<br>(0:10.74) | 0:11.65 [4]<br>(0:11.65) |  |  |  |
| Average Speed [km/h]   | 52.5                     | 63.1                     | 63.2                     | 66.9                     | 61.9                     |  |  |  |
| Top Speed [km/h]       | 65.5                     | 65.1                     | 66.3                     | 68.9                     | 65.2                     |  |  |  |
| Avg. Dist. to Rail [m] | 1.1                      | 0.6                      | 0.6                      | 3.0                      | 3.4                      |  |  |  |
| Avg. Stride Freq. [Hz] | 2.3                      | 2.3                      | 2.4                      | 2.5                      | 2.3                      |  |  |  |
| Avg. Stride Length [m] | 6.2                      | 7.6                      | 7.4                      | 7.5                      | 7.4                      |  |  |  |



Report Created: Sat 5 August 2023 13:10 GMT+10

[] Ranking at each section and finish

-:--- No data available at this section

NA No data available



Page 7/9



| Horse/Jockey Name              | Wish I Had     |
|--------------------------------|----------------|
| Final Rank                     | 7              |
| Fastest Section Time (Section) | 0:10.61 (400m) |
| Top Speed [km/h] (Section)     | 68.9 (400m)    |
| Race State                     | Finished       |



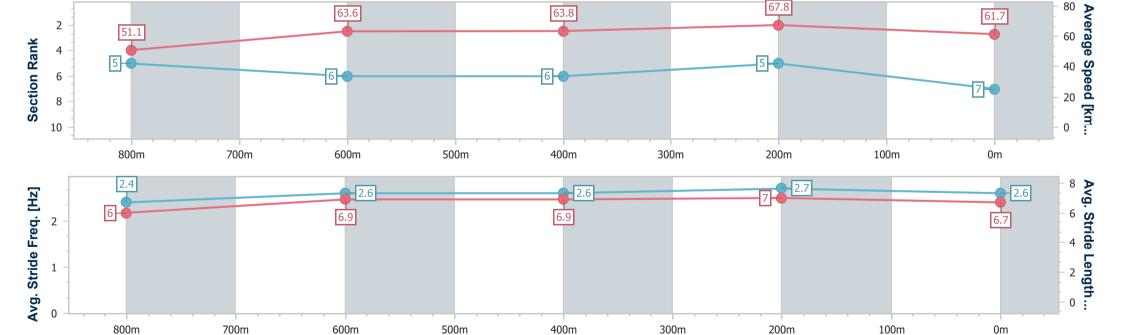
Race 1: BRC MEMBERSHIP ON SALE NOW Class 3 Plate - 1000m

BRISBANE RACING CLUB

05 August 2023 - 11:38

Track Rating: Soft 5, Weather: Fine, Rail Position: +5m Entire Course

| Section                | Overall                  | 800m                     | 600m                     | 400m                     | 200m                     |
|------------------------|--------------------------|--------------------------|--------------------------|--------------------------|--------------------------|
| Section Times          | 0:59.08 [7]<br>(0:14.10) | 0:44.98 [5]<br>(0:11.39) | 0:33.59 [6]<br>(0:11.32) | 0:22.27 [6]<br>(0:10.61) | 0:11.66 [5]<br>(0:11.66) |
| Average Speed [km/h]   | 51.1                     | 63.6                     | 63.8                     | 67.8                     | 61.7                     |
| Top Speed [km/h]       | 66.8                     | 66.1                     | 67.6                     | 68.9                     | 65.9                     |
| Avg. Dist. to Rail [m] | 2.2                      | 1.2                      | 1.0                      | 0.5                      | 1.2                      |
| Avg. Stride Freq. [Hz] | 2.4                      | 2.6                      | 2.6                      | 2.7                      | 2.6                      |
| Avg. Stride Length [m] | 6.0                      | 6.9                      | 6.9                      | 7.0                      | 6.7                      |



Report Created: Sat 5 August 2023 13:10 GMT+10

[] Ranking at each section and finish

-:--- No data available at this section

NA No data available



Page 8/9



| Horse/Jockey Name              | Nord Lyon      |
|--------------------------------|----------------|
| Final Rank                     | 8              |
| Fastest Section Time (Section) | 0:10.85 (400m) |
| Top Speed [km/h] (Section)     | 67.1 (400m)    |
| Pace State                     | Finished       |



Race 1: BRC MEMBERSHIP ON SALE NOW Class 3 Plate -



200m

| 05 August 2023 - 11:38                                       | DKISD  |
|--|--------|
| ack Rating: Soft 5, Weather: Fine, Rail Position: +5m Entire | RACING |
| Course   |        |

| Section  | Overall                  | 800m                     | 600m                     | 400m                     | 200m                     |      |     |    |      |      |      |                      |
|--|--------------------------|--------------------------|--------------------------|--------------------------|--------------------------|------|-----|----|------|------|------|----------------------|
| Section Times  | 0:59.29 [8]<br>(0:14.13) | 0:45.16 [6]<br>(0:11.36) | 0:33.80 [5]<br>(0:11.21) | 0:22.59 [5]<br>(0:10.85) | 0:11.74 [8]<br>(0:11.74) |      |     |    |      |      |      |                      |
| Average Speed [km/h]   | 51.5                     | 64.1                     | 64.5                     | 66.4                     | 61.3                     |      |     |    |      |      |      |                      |
| Top Speed [km/h]   | 65.7                     | 66.1                     | 65.7                     | 67.1                     | 65.5                     |      |     |    |      | ·    |      |                      |
| Avg. Dist. to Rail [m]   | 4.1                      | 2.9                      | 0.9                      | 2.9                      | 3.6                      |      |     |    |      |      |      |                      |
| Avg. Stride Freq. [Hz]   | 2.1                      | 2.2                      | 2.3                      | 2.3                      | 2.2                      |      |     |    |      |      |      |                      |
| Avg. Stride Length [m]   | 6.9                      | 8.0                      | 7.9                      | 7.8                      | 7.6                      |      |     |    |      |      |      |                      |
| Section Rank  2 - 51.5  8 - 6 - 6 - 6 - 6 - 6 - 6 - 6 - 6 - 6 -  |                          |                          | 5                        |                          |                          | 5    |     |    | 8    |      | 61.3 | 80 Average Speed [km |
| 800m   | 70                       | 00m                      | 600m                     | 50                       | 00m                      | 400m | 300 | )m | 200m | 100m | 0m   |                      |
| 2.5 <b>Eximate</b> 2. |                          |                          | 8 2.2                    | ]                        |                          | 7.9  |     |    | 7.8  |      | 7.6  | Avg. Stride Length   |

400m

300m

Report Created: Sat 5 August 2023 13:10 GMT+10

700m

600m

500m

Ranking at each section and finish []

No data available at this section -:----

800m

No data available NA



0m

100m