

## Race 5: Complete Waste Solutions Australia Maiden Handicap - 1540m



09 September 2023 - 15:25

Track Rating: Synthetic, Weather: Fine, Rail Position: True

Section Field		3				Overall 1:34.90 (0:10.33)	1400m 1:24.57 (0:11.17)	1200m 1:13.40 (0:11.33)	1000m 1:02.07 (0:11.81)	800m 0:50.26 (0:12.39)	600m 0:37.87 (0:12.32)	400m 0:25.55 (0:12.57)	Last 600m 0:37.87	
Rank	TAB	B Horse/Jockey	Barrier	Top Speed [km/h]	Fastest Section									Distance Travelled [m]
1	8	REAL MINT	9	66.1	0:10.41	1:34.90 [1]	1:24.49 [2]	1:13.14 [2]	1:01.75 [2]	0:49.98 [2]	0:37.66 [2]	0:25.55 [1]	0:37.66	
		Karl Zechner		1400m	Overall	(0:10.41)	(0:11.35)	(0:11.39)	(0:11.77)	(0:12.32)	(0:12.11)	(0:12.57)		
2	1	ARCHERS REIGN	3	64.4	0:10.93	1:36.01 [2]	1:25.08 [6]	1:13.52 [6]	1:02.16 [6]	0:50.53 [6]	0:38.43 [6]	0:26.27 [3]	0:38.43	+0
		Michael Cahill		1200m	Overall	(0:10.93)	(0:11.56)	(0:11.36)	(0:11.63)	(0:12.10)	(0:12.16)	(0:12.74)		
3	3	HELEN'S DREAM	6	64.1	0:10.60	1:36.46 [3]	1:25.86 [4]	1:14.42 [4]	1:03.02 [4]	0:51.22 [4]	0:39.12 [4]	0:26.54 [5]	0:39.12	-7
		Jai Williams		1200m	Overall	(0:10.60)	(0:11.44)	(0:11.40)	(0:11.80)	(0:12.10)	(0:12.58)	(0:13.10)		
4	7	DARABAZ	1	65.0	0:10.33	1:36.96 [4]	1:26.63 [1]	1:15.46 [1]	1:04.13 [1]	0:52.32 [1]	0:39.93 [1]	0:27.41 [2]	0:39.93	-12
		Wanderson D'Avila		1400m	Overall	(0:10.33)	(0:11.17)	(0:11.33)	(0:11.81)	(0:12.39)	(0:12.52)	(0:13.26)		
5	4	WAR SERVICE	10	65.9	0:11.13	1:37.19 [5]	1:26.06 [7]	1:14.60 [7]	1:03.36 [5]	0:51.91 [5]	0:39.82 [5]	0:27.29 [4]	0:39.82	+4
		Chelsea Jokic		1400m	Overall	(0:11.13)	(0:11.46)	(0:11.24)	(0:11.45)	(0:12.09)	(0:12.53)	(0:13.55)		
6	2	CHRISTMAS TIME	7	66.7	0:10.52	1:40.80 [6]	1:30.28 [3]	1:18.98 [3]	1:07.38 [3]	0:55.59 [3]	0:43.51 [3]	0:30.86 [6]	0:43.51	+2
		Boris Thornton		1400m	Overall	(0:10.52)	(0:11.30)	(0:11.60)	(0:11.79)	(0:12.08)	(0:12.65)	(0:13.90)		
7	9	SHE'S SOO GOOD	2	63.3	0:10.66	1:45.19 [7]	1:34.53 [5]	1:22.88 [5]	1:11.32 [7]	0:59.29 [7]	0:46.75 [7]	0:33.62 [7]	0:46.75	-11
		Stacey Callow		1200m	Overall	(0:10.66)	(0:11.65)	(0:11.56)	(0:12.03)	(0:12.54)	(0:13.13)	(0:14.96)		

Scratched: Double Quick (#5), Coudreau (#6), Sudden Suspect (#10)

Report Created: Sat 9 September 2023 15:52 GMT (Note: Timing is based on position data)

[] Ranking at each section and finish .:-..- No data available at this section

No data available

NA

SCN Saddle cloth number
DNF Did not finish
DNT Did not track





Section

6

# **Aquis Park Gold Coast Poly QLD Professional**

## Race 5: Complete Waste Solutions Australia Maiden Handicap - 1540m



Last 600m

0:43.51

0:46.75

09 September 2023 - 15:25

Track Rating: Synthetic, Weather: Fine, Rail Position: True

200m

0:16.96 [6]

(0:16.96) **0:18.66 [7]** 

(0:18.66)

Field						0:12.98 (0:12.98)			0:37.87	
Rank	TAB	Horse/Jockey	Barrier	Top Speed [km/h]	Fastest Section		Margin			Distance Travelled [m]
1	8	REAL MINT	9	66.1	0:10.41	0:12.98 [1]	1:34.90		0:37.66	
		Karl Zechner		1400m	Overall	(0:12.98)				
2	1	ARCHERS REIGN	3	64.4	0:10.93	0:13.53 [2]	6.5L		0:38.43	+0
		Michael Cahill		1200m	Overall	(0:13.53)				
3	3	HELEN'S DREAM	6	64.1	0:10.60	0:13.44 [4]	9L		0:39.12	-7
		Jai Williams		1200m	Overall	(0:13.44)				
4	7	DARABAZ	1	65.0	0:10.33	0:14.15 [3]	11.8L		0:39.93	-12
		Wanderson D'Avila		1400m	Overall	(0:14.15)				
5	4	WAR SERVICE	10	65.9	0:11.13	0:13.74 [5]	13.1L		0:39.82	+4
		Chelsea Jokic		1400m	Overall	(0:13.74)				

34.1L

59.9L

Scratched: Double Quick (#5), Coudreau (#6), Sudden Suspect (#10)

Report Created: Sat 9 September 2023 15:52 GMT (Note: Timing is based on position data)

66.7

1400m

63.3

1200m

7

2

0:10.52

Overall

0:10.66

Overall

[] Ranking at each section and finish:---- No data available at this sectionNA No data available

2 CHRISTMAS TIME

**Boris Thornton** 

9 SHE'S SOO GOOD

Stacey Callow

SCN Saddle cloth number
DNF Did not finish
DNT Did not track



+2

-11



Horse/Jockey Name	Real Mint
Final Rank	1
Fastest Section Time (Section)	0:10.41 (Overall)
Top Speed [km/h] (Section)	66.1 (1400m)
Race State	Finished

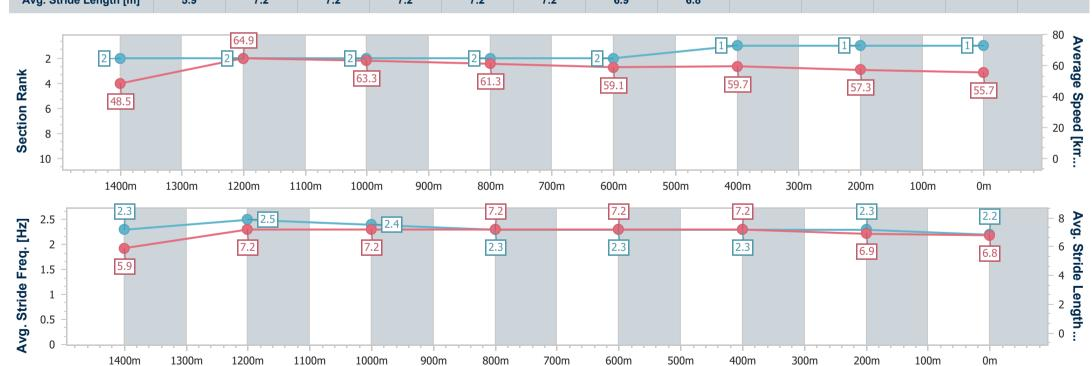


Race 5: Complete Waste Solutions Australia Maiden Handicap - AQUIS PARK
1540m

09 September 2023 - 15:25

Track Rating: Synthetic, Weather: Fine, Rail Position: True

Section	Overall	1400m	1200m	1000m	800m	600m	400m	200m			
Section Times	1:34.90 [1] (0:10.41)	1:24.49 [2] (0:11.35)	1:13.14 [2] (0:11.39)	1:01.75 [2] (0:11.77)	0:49.98 [2] (0:12.32)	0:37.66 [2] (0:12.11)	0:25.55 [1] (0:12.57)	0:12.98 [1] (0:12.98)			
Average Speed [km/h]	48.5	64.9	63.3	61.3	59.1	59.7	57.3	55.7			
Top Speed [km/h]	64.9	66.1	65.3	62.2	60.6	60.9	58.5	57.2			
Avg. Dist. to Rail [m]	6.9	3.0	2.3	1.8	2.0	1.1	0.5	1.0			
Avg. Stride Freq. [Hz]	2.3	2.5	2.4	2.3	2.3	2.3	2.3	2.2			
Avg. Stride Length [m]	5.9	7.2	7.2	7.2	7.2	7.2	6.9	6.8			



Report Created: Sat 9 September 2023 15:52 GMT+10

[] Ranking at each section and finish

-:--- No data available at this section





Horse/Jockey Name	Archers Reign
Final Rank	2
Fastest Section Time (Section)	0:10.93 (Overall)
Top Speed [km/h] (Section)	64.4 (1200m)
Race State	Finished

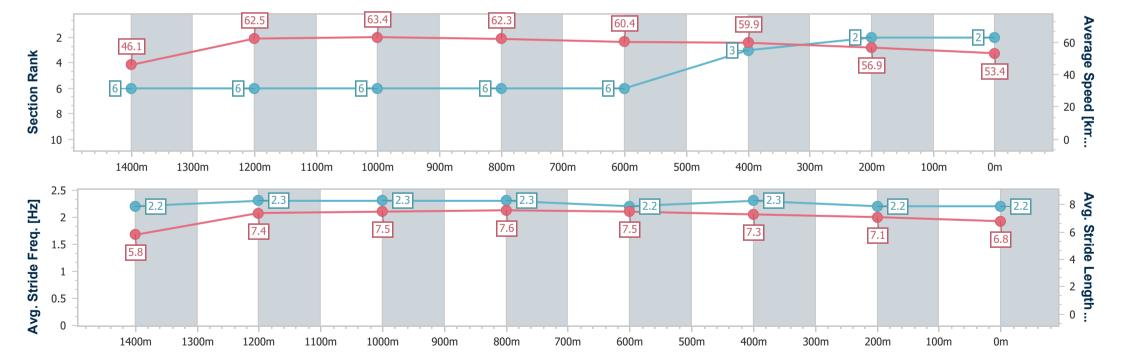


Race 5: Complete Waste Solutions Australia Maiden Handicap - AQUIS PARK
1540m

09 September 2023 - 15:25

Track Rating: Synthetic, Weather: Fine, Rail Position: True

Section	Overall	1400m	1200m	1000m	800m	600m	400m	200m			
Section Times	1:36.01 [2] (0:10.93)	1:25.08 [6] (0:11.56)	1:13.52 [6] (0:11.36)	1:02.16 [6] (0:11.63)	0:50.53 [6] (0:12.10)	0:38.43 [6] (0:12.16)	0:26.27 [3] (0:12.74)	0:13.53 [2] (0:13.53)			
Average Speed [km/h]	46.1	62.5	63.4	62.3	60.4	59.9	56.9	53.4			
Top Speed [km/h]	63.5	63.7	64.4	63.2	62.5	61.1	58.7	54.8			
Avg. Dist. to Rail [m]	3.1	0.5	2.1	2.5	2.6	2.8	3.6	3.8			
Avg. Stride Freq. [Hz]	2.2	2.3	2.3	2.3	2.2	2.3	2.2	2.2			
Avg. Stride Length [m]	5.8	7.4	7.5	7.6	7.5	7.3	7.1	6.8			



Report Created: Sat 9 September 2023 15:52 GMT+10

[] Ranking at each section and finish

-:--- No data available at this section





# Horse/Jockey Name Final Rank Fastest Section Time (Section) Top Speed [km/h] (Section) Race State Helen's Dream 0:10.60 (Overall) 64.1 (1200m) Finished



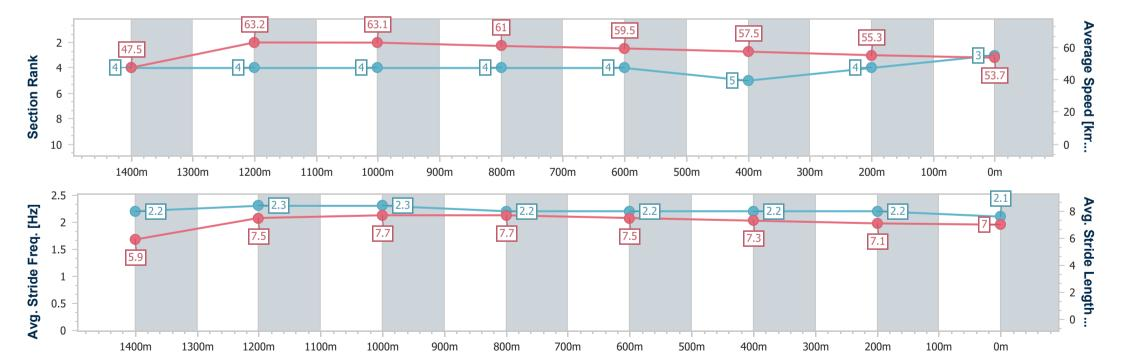
## Aquis Park Gold Coast Poly QLD Professional

Race 5: Complete Waste Solutions Australia Maiden Handicap - AQUIS PARK
1540m

09 September 2023 - 15:25

Track Rating: Synthetic, Weather: Fine, Rail Position: True

Section	Overall	1400m	1200m	1000m	800m	600m	400m	200m			
Section Times	1:36.46 [3] (0:10.60)	1:25.86 [4] (0:11.44)	1:14.42 [4] (0:11.40)	1:03.02 [4] (0:11.80)	0:51.22 [4] (0:12.10)	0:39.12 [4] (0:12.58)	0:26.54 [5] (0:13.10)	0:13.44 [4] (0:13.44)			
Average Speed [km/h]	47.5	63.2	63.1	61.0	59.5	57.5	55.3	53.7			
Top Speed [km/h]	63.3	63.8	64.1	62.0	60.1	59.4	56.6	54.3			
Avg. Dist. to Rail [m]	4.5	1.0	0.5	0.5	0.3	1.1	3.4	4.6			
Avg. Stride Freq. [Hz]	2.2	2.3	2.3	2.2	2.2	2.2	2.2	2.1			
Avg. Stride Length [m]	5.9	7.5	7.7	7.7	7.5	7.3	7.1	7.0			



Report Created: Sat 9 September 2023 15:52 GMT+10

[] Ranking at each section and finish

-:--- No data available at this section

NA No data available



Page 5/9



Horse/Jockey Name	Darabaz
Final Rank	4
Fastest Section Time (Section)	0:10.33 (Overall)
Top Speed [km/h] (Section)	65.0 (1400m)
Race State	Finished

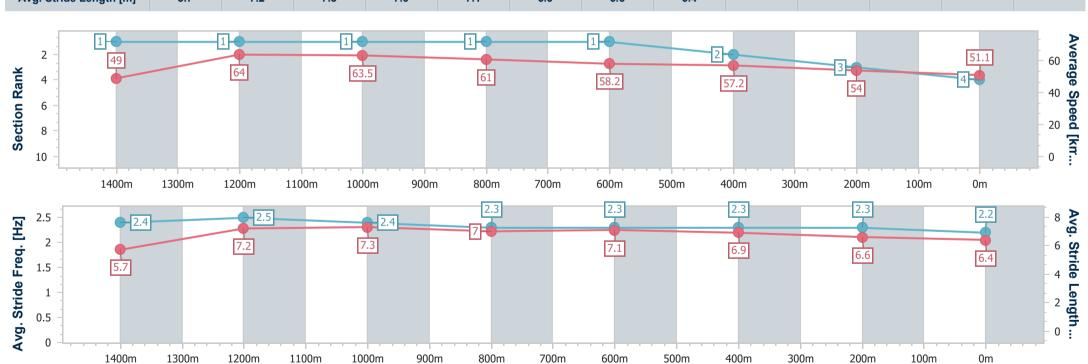


Race 5: Complete Waste Solutions Australia Maiden Handicap - AQUIS PARK
1540m

09 September 2023 - 15:25

Track Rating: Synthetic, Weather: Fine, Rail Position: True

Section	Overall	1400m	1200m	1000m	800m	600m	400m	200m			
Section Times	1:36.96 [4] (0:10.33)	1:26.63 [1] (0:11.17)	1:15.46 [1] (0:11.33)	1:04.13 [1] (0:11.81)	0:52.32 [1] (0:12.39)	0:39.93 [1] (0:12.52)	0:27.41 [2] (0:13.26)	0:14.15 [3] (0:14.15)			
Average Speed [km/h]	49.0	64.0	63.5	61.0	58.2	57.2	54.0	51.1			
Top Speed [km/h]	64.5	65.0	64.2	62.3	59.7	59.3	55.8	53.0			
Avg. Dist. to Rail [m]	1.2	0.6	0.3	0.7	0.4	0.6	1.6	1.1			
Avg. Stride Freq. [Hz]	2.4	2.5	2.4	2.3	2.3	2.3	2.3	2.2			
Avg. Stride Length [m]	5.7	7.2	7.3	7.0	7.1	6.9	6.6	6.4			



Report Created: Sat 9 September 2023 15:52 GMT+10

[] Ranking at each section and finish

-:--- No data available at this section

NA No data available



Page 6/9



Horse/Jockey Name	War Service
Final Rank	5
Fastest Section Time (Section)	0:11.13 (Overall)
Top Speed [km/h] (Section)	65.9 (1400m)
Race State	Finished

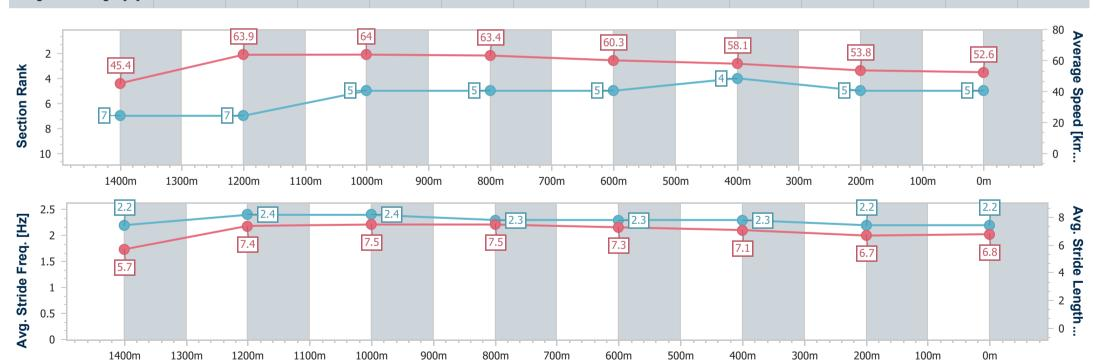


Race 5: Complete Waste Solutions Australia Maiden Handicap - AQUIS PARK
1540m

09 September 2023 - 15:25

Track Rating: Synthetic, Weather: Fine, Rail Position: True

Section	Overall	1400m	1200m	1000m	800m	600m	400m	200m			
Section Times	1:37.19 [5] (0:11.13)	1:26.06 [7] (0:11.46)	1:14.60 [7] (0:11.24)	1:03.36 [5] (0:11.45)	0:51.91 [5] (0:12.09)	0:39.82 [5] (0:12.53)	0:27.29 [4] (0:13.55)	0:13.74 [5] (0:13.74)			
Average Speed [km/h]	45.4	63.9	64.0	63.4	60.3	58.1	53.8	52.6			
Top Speed [km/h]	63.6	65.9	64.6	64.6	62.9	60.7	55.3	53.5			
Avg. Dist. to Rail [m]	9.3	2.1	2.9	2.8	2.4	2.6	5.2	5.3			
Avg. Stride Freq. [Hz]	2.2	2.4	2.4	2.3	2.3	2.3	2.2	2.2			
Avg. Stride Length [m]	5.7	7.4	7.5	7.5	7.3	7.1	6.7	6.8			



Report Created: Sat 9 September 2023 15:52 GMT+10

[] Ranking at each section and finish

-:--- No data available at this section





Horse/Jockey Name	Christmas Time
Final Rank	6
Fastest Section Time (Section)	0:10.52 (Overall)
Top Speed [km/h] (Section)	66.7 (1400m)
Race State	Finished

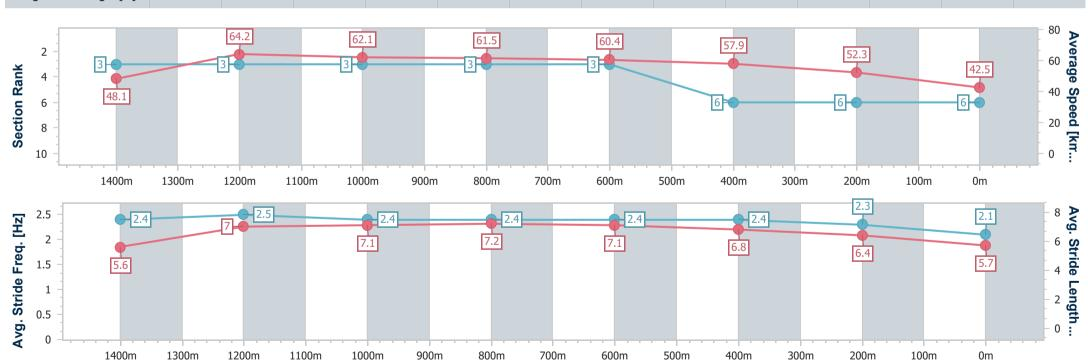


Race 5: Complete Waste Solutions Australia Maiden Handicap - AQUIS PARK
1540m

09 September 2023 - 15:25

Track Rating: Synthetic, Weather: Fine, Rail Position: True

Section	Overall	1400m	1200m	1000m	800m	600m	400m	200m			
Section Times	1:40.80 [6] (0:10.52)	1:30.28 [3] (0:11.30)	1:18.98 [3] (0:11.60)	1:07.38 [3] (0:11.79)	0:55.59 [3] (0:12.08)	0:43.51 [3] (0:12.65)	0:30.86 [6] (0:13.90)	0:16.96 [6] (0:16.96)			
Average Speed [km/h]	48.1	64.2	62.1	61.5	60.4	57.9	52.3	42.5			
Top Speed [km/h]	66.5	66.7	62.6	62.0	61.7	60.4	55.6	49.1			
Avg. Dist. to Rail [m]	5.1	1.1	2.9	2.9	2.4	3.4	4.0	3.6			
Avg. Stride Freq. [Hz]	2.4	2.5	2.4	2.4	2.4	2.4	2.3	2.1			
Avg. Stride Length [m]	5.6	7.0	7.1	7.2	7.1	6.8	6.4	5.7			



Report Created: Sat 9 September 2023 15:52 GMT+10

[] Ranking at each section and finish

-:--- No data available at this section





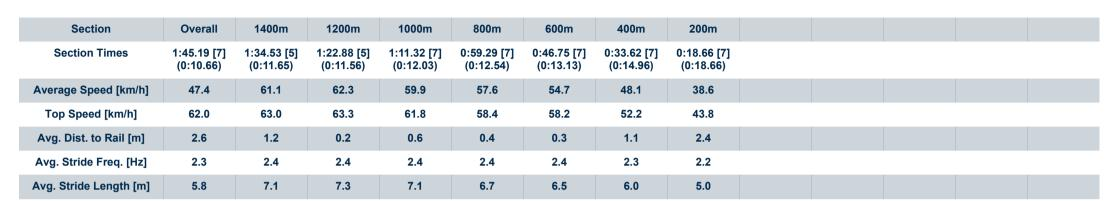
Horse/Jockey Name	She's Soo Good						
Final Rank	7						
Fastest Section Time (Section)	0:10.66 (Overall)						
Top Speed [km/h] (Section)	63.3 (1200m)						
Race State	Finished						

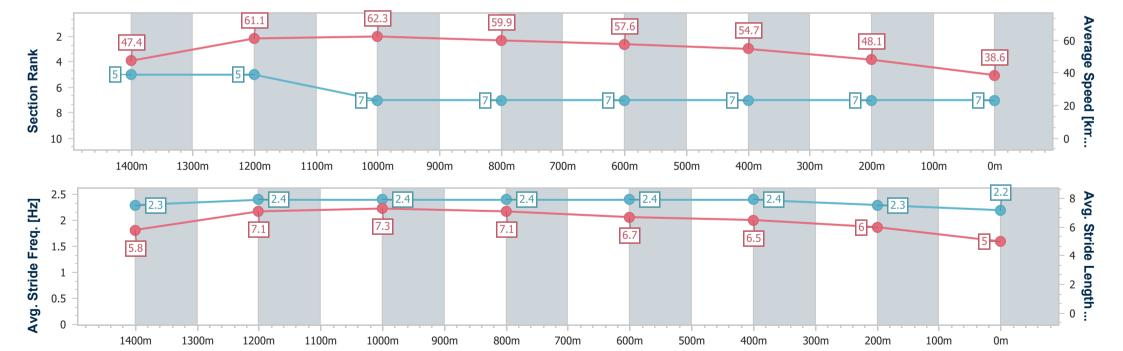


Race 5: Complete Waste Solutions Australia Maiden Handicap - AUIS PARK 1540m

09 September 2023 - 15:25

Track Rating: Synthetic, Weather: Fine, Rail Position: True





Report Created: Sat 9 September 2023 15:52 GMT+10

[] Ranking at each section and finish

-:--- No data available at this section

NA No data available



Page 9/9