

Race 4: Dan "Blocka" McGaw's 40th Class 3 Handicap - 1300m

09 September 2023 - 18:50



Track Rating: Good 4, Weather: Fine, Rail Position: +5m Entire

Ramin Fab Horse/Jockey Barrie Top Speed Rester Section Travelled [m]	Section Field		s				Overall 1:18.35 (0:07.58)	1200m 1:10.77 (0:11.13)	1000m 0:59.64 (0:11.33)	800m 0:48.31 (0:11.87)	600m 0:36.44 (0:12.25)	400m 0:24.19 (0:11.93)	Last 600m 0:36.44	
Kenji Yoshida 1200m Overall (0:07.89) (0:10.82) (0:11.87) (0:11.87) (0:12.25) (0:11.93)	Rank	TAE	B Horse/Jockey	Barrier										
2 1 QUACKERY 8 70.5 0:08.33 1:18.51 [2] 1:10.18 [7] 0:59.57 [2] 0:48.19 [2] 0:35.93 [2] 0:24.01 [2] 0:35.93 +2 Nozi Tomizawa 1200m Overall (0:08.33) (0:10.61) (0:11.38) (0:12.26) (0:11.92) (0:11.69) 3 5 ALERT AND READY 6 68.8 0:08.36 1:19.83 [3] 1:11.47 [8] 1:00.09 [9] 0:48.62 [9] 0:36.45 [9] 0:24.44 [5] 0:36.45 +7 Alisha Donald 1000m Overall (0:08.36) (0:11.38) (0:11.47) (0:12.01) (0:12.01) (0:12.01) 4 3 DROP THE PILOT 1 64.9 0:07.78 1:19.97 [4] 1:12.19 [3] 1:00.85 [4] 0:49.18 [5] 0:37.10 [4] 0:24.65 [4] 0:37.10 +2 Madeleine Wishart 1000m Overall (0:07.78) (0:11.34) (0:11.67) (0:12.08) (0:12.45) (0:12.45) (0:12.17) 5 4 DOWN THE BARREL 5 66.7 0:08.46 1:20.06 [5] 1:11.60 [9] 1:00.40 [8] 0:48.89 [8] 0:37.03 [5] 0:24.44 [7] 0:37.03 +7 Dan McGillivray 1200m Overall (0:08.46) (0:11.20) (0:11.51) (0:11.86) (0:12.59) (0:12.06) 6 7 DRAGON PINS 2 67.9 0:08.26 1:20.10 [6] 1:11.84 [6] 1:00.83 [6] 0:49.41 [4] 0:37.38 [3] 0:25.26 [3] 0:37.38 -1 Clivia Webb 1200m Overall (0:08.26) (0:11.01) (0:11.42) (0:12.03) (0:12.12) (0:12.02) 7 6 ANTHROPICA 3 67.7 0:08.20 1:20.62 [7] 1:12.42 [5] 1:01.34 [7] 0:37.43 [8] 0:24.74 [8] 0:37.43 +7 Leeanne McCoy 1200m Overall (0:08.20) (0:11.08) (0:11.73) (0:12.18) (0:12.69) (0:12.13) 8 9 TINDER 9 64.3 0:07.58 1:20.34 [8] 1:13.26 [1] 1:01.66 [5] 0:50.02 [6] 0:37.80 [6] 0:25.26 [6] 0:37.80 -4 Montanna Savva 1000m Overall (0:07.58) (0:11.60) (0:11.64) (0:12.22) (0:12.22) (0:12.26)	1	2	GRANITE PRINCE	4	68.9	0:07.89	1:18.35 [1]	1:10.46 [4]	0:59.64 [1]	0:48.31 [1]	0:36.44 [1]	0:24.19 [1]	0:36.44	
Nozi Tomizawa 1200m Overall (0:08.33) (0:10.61) (0:11.38) (0:12.26) (0:11.92) (0:11.69) 3 5 ALERT AND READY 6 68.8 0:08.36 1:19.83 [3] 1:11.47 [8] 1:00.09 [9] 0:48.62 [9] 0:36.45 [9] 0:24.44 [5] 0:36.45 +7 Alisha Donald 1000m Overall (0:08.36) (0:11.38) (0:11.47) (0:12.17) (0:12.01) (0:12.01) 4 3 DROP THE PILOT 1 64.9 0:07.78 1:19.97 [4] 1:12.19 [3] 1:00.85 [4] 0:49.18 [5] 0:37.10 [4] 0:24.65 [4] 0:37.10 +2 Madeleine Wishart 1000m Overall (0:07.78) (0:11.34) (0:11.67) (0:12.08) (0:12.45) (0:12.17) 5 4 DOWN THE BARREL 5 66.7 0:08.46 1:20.06 [5] 1:11.60 [9] 1:00.40 [8] 0:48.89 [8] 0:37.03 [5] 0:24.44 [7] 0:37.03 +7 Dan McGillivray 1200m Overall (0:08.46) (0:11.20) (0:11.51) (0:11.86) (0:12.59) (0:12.06) 6 7 DRAGON PINS 2 67.9 0:08.26 1:20.10 [6] 1:11.84 [6] 1:00.83 [6] 0:49.41 [4] 0:37.38 [3] 0:25.26 [3] 0:37.38 -1 Olivia Webb 1200m Overall (0:08.26) (0:11.01) (0:11.42) (0:11.42) (0:12.03) (0:12.12) (0:12.20) 7 6 ANTHROPICA 3 67.7 0:08.20 1:20.62 [7] 1:12.42 [5] 1:01.34 [7] 0:49.61 [7] 0:37.43 [8] 0:24.74 [8] 0:37.80 +7 Leeanne McCoy 1200m Overall (0:08.20) (0:11.08) (0:11.73) (0:12.18) (0:12.69) (0:12.59) (0:12.13) 8 9 TINDER 9 64.3 0:07.58 1:20.84 [8] 1:13.26 [1] 1:01.66 [5] 0:50.02 [6] 0:37.80 [6] 0:25.26 [6] 0:37.80 -4 Montanna Savva 1000m Overall (0:07.58) (0:01.60) (0:11.64) (0:12.22) (0:12.54) (0:12.26)			Kenji Yoshida		1200m	Overall	(0:07.89)	(0:10.82)	(0:11.33)	(0:11.87)	(0:12.25)	(0:11.93)		
3 5 ALERT AND READY Alisha Donald 1000m Overall (0:08.36) (0:11.47 [8] 1:00.09 [9] 0:48.62 [9] 0:36.45 [9] 0:24.44 [5] 0:36.45 [9] 0:37.40 [9] 0:37.40	2	1	QUACKERY	8	70.5	0:08.33	1:18.51 [2]	1:10.18 [7]	0:59.57 [2]	0:48.19 [2]	0:35.93 [2]	0:24.01 [2]	0:35.93	+2
Alisha Donald 1000m Overall (0:08.36) (0:11.38) (0:11.47) (0:12.17) (0:12.01) (0:12.01) 4 3 DROP THE PILOT 1 64.9 0:07.78 1:19.97 [4] 1:12.19 [3] 1:00.85 [4] 0:49.18 [5] 0:37.10 [4] 0:24.65 [4] 0:37.10 +2 Madeleine Wishart 1000m Overall (0:07.78) (0:11.34) (0:11.67) (0:12.08) (0:12.45) (0:12.17) 5 4 DOWN THE BARREL 5 66.7 0:08.46 1:20.06 [5] 1:11.60 [9] 1:00.40 [8] 0:48.89 [8] 0:37.03 [5] 0:24.44 [7] 0:37.03 +7 Dan McGillivray 1200m Overall (0:08.46) (0:11.20) (0:11.51) (0:11.86) (0:12.59) (0:12.06) 6 7 DRAGON PINS 2 67.9 0:08.26 1:20.10 [6] 1:11.84 [6] 1:00.83 [6] 0:49.41 [4] 0:37.38 [3] 0:25.26 [3] 0:37.38 -1 Olivia Webb 1200m Overall (0:08.26) (0:11.01) (0:11.42) (0:12.03) (0:12.12) (0:12.20) 7 6 ANTHROPICA 3 67.7 0:08.20 1:20.62 [7] 1:12.42 [5] 1:01.34 [7] 0:49.61 [7] 0:37.43 [8] 0:24.74 [8] 0:37.43 +7 Leeanne McCoy 1200m Overall (0:08.20) (0:11.08) (0:11.73) (0:12.18) (0:12.69) (0:12.13) 8 9 TINDER 9 64.3 0:07.58 1:20.84 [8] 1:13.26 [1] 1:01.66 [5] 0:50.02 [6] 0:37.80 [6] 0:25.26 [6] 0:37.80 -4 Montanna Savva 1000m Overall (0:07.58) (0:11.60) (0:11.64) (0:12.22) (0:12.54) (0:12.26)			Nozi Tomizawa		1200m	Overall	(0:08.33)	(0:10.61)	(0:11.38)	(0:12.26)	(0:11.92)	(0:11.69)		
4 3 DROP THE PILOT 1 64.9 0:07.78 1:19.97 [4] 1:12.19 [3] 1:00.85 [4] 0:49.18 [5] 0:37.10 [4] 0:24.65 [4] 0:37.10 +2 Madeleine Wishart 1000m Overall (0:07.78) (0:11.34) (0:11.67) (0:12.08) (0:12.45) (0:12.17) 5 4 DOWN THE BARREL 5 66.7 0:08.46 1:20.06 [5] 1:11.60 [9] 1:00.40 [8] 0:48.89 [8] 0:37.03 [5] 0:24.44 [7] 0:37.03 +7 Dan McGillivray 1200m Overall (0:08.46) (0:11.20) (0:11.51) (0:11.86) (0:12.59) (0:12.06) 6 7 DRAGON PINS 2 67.9 0:08.26 1:20.10 [6] 1:11.84 [6] 1:00.83 [6] 0:49.41 [4] 0:37.38 [3] 0:25.26 [3] 0:37.38 -1 Olivia Webb 1200m Overall (0:08.26) (0:11.01) (0:11.42) (0:12.03) (0:12.12) (0:12.20) 7 6 ANTHROPICA 3 67.7 0:08.20 1:20.62 [7] 1:12.42 [5] 1:01.34 [7] 0:49.61 [7] 0:37.43 [8]	3	5	ALERT AND READY	6	68.8	0:08.36	1:19.83 [3]	1:11.47 [8]	1:00.09 [9]	0:48.62 [9]	0:36.45 [9]	0:24.44 [5]	0:36.45	+7
Madeleine Wishart 1000m Overall (0:07.78) (0:11.34) (0:11.67) (0:12.08) (0:12.45) (0:12.17) 5 4 DOWN THE BARREL 5 66.7 0:08.46 1:20.06 [5] 1:11.60 [9] 1:00.40 [8] 0:48.89 [8] 0:37.03 [5] 0:24.44 [7] 0:37.03 +7 Dan McGillivray 1200m Overall (0:08.46) (0:11.20) (0:11.51) (0:11.86) (0:12.59) (0:12.06) 6 7 DRAGON PINS 2 67.9 0:08.26 1:20.10 [6] 1:11.84 [6] 1:00.83 [6] 0:49.41 [4] 0:37.38 [3] 0:25.26 [3] 0:37.38 -1 Olivia Webb 1200m Overall (0:08.26) (0:11.01) (0:11.42) (0:12.03) (0:12.12) (0:12.20) 7 6 ANTHROPICA 3 67.7 0:08.20 1:20.62 [7] 1:12.42 [5] 1:01.34 [7] 0:49.61 [7] 0:37.43 [8] 0:24.74 [8] 0:37.43 +7 Leeanne McCoy 1200m Overall (0:08.20) (0:11.08)			Alisha Donald		1000m	Overall	(0:08.36)	(0:11.38)	(0:11.47)	(0:12.17)	(0:12.01)	(0:12.01)		
5 4 DOWN THE BARREL 5 66.7 0:08.46 1:20.06 [5] 1:11.60 [9] 1:00.40 [8] 0:37.03 [5] 0:24.44 [7] 0:37.03 +7 Dan McGillivray 1200m Overall (0:08.46) (0:11.20) (0:11.51) (0:11.86) (0:12.59) (0:12.06) 6 7 DRAGON PINS 2 67.9 0:08.26 1:20.10 [6] 1:11.84 [6] 1:00.83 [6] 0:49.41 [4] 0:37.38 [3] 0:25.26 [3] 0:37.38 -1 Olivia Webb 1200m Overall (0:08.26) (0:11.01) (0:11.42) (0:12.03) (0:12.12) (0:12.20) 7 6 ANTHROPICA 3 67.7 0:08.20 1:20.62 [7] 1:12.42 [5] 1:01.34 [7] 0:49.61 [7] 0:37.43 [8] 0:24.74 [8] 0:37.43 +7 Leeanne McCoy 1200m Overall (0:08.20) (0:11.08) (0:11.73) (0:12.18) (0:12.69) (0:12.13) 8 9 TINDER 9 64.3 0:07.58 1:20.84 [8] <td< th=""><td>4</td><td>3</td><td>DROP THE PILOT</td><td>1</td><td>64.9</td><td>0:07.78</td><td>1:19.97 [4]</td><td>1:12.19 [3]</td><td>1:00.85 [4]</td><td>0:49.18 [5]</td><td>0:37.10 [4]</td><td>0:24.65 [4]</td><td>0:37.10</td><td>+2</td></td<>	4	3	DROP THE PILOT	1	64.9	0:07.78	1:19.97 [4]	1:12.19 [3]	1:00.85 [4]	0:49.18 [5]	0:37.10 [4]	0:24.65 [4]	0:37.10	+2
Dan McGillivray 1200m Overall (0:08.46) (0:11.20) (0:11.51) (0:11.86) (0:12.59) (0:12.06) 6 7 DRAGON PINS 2 67.9 0:08.26 1:20.10 [6] 1:11.84 [6] 1:00.83 [6] 0:49.41 [4] 0:37.38 [3] 0:25.26 [3] 0:37.38 -1 Olivia Webb 1200m Overall (0:08.26) (0:11.01) (0:11.42) (0:12.03) (0:12.12) (0:12.20) 7 6 ANTHROPICA 3 67.7 0:08.20 1:20.62 [7] 1:12.42 [5] 1:01.34 [7] 0:49.61 [7] 0:37.43 [8] 0:24.74 [8] 0:37.43 +7 Leeanne McCoy 1200m Overall (0:08.20) (0:11.08) (0:11.73) (0:12.18) (0:12.69) (0:12.13) 8 9 TINDER 9 64.3 0:07.58 1:20.84 [8] 1:13.26 [1] 1:01.66 [5] 0:50.02 [6] 0:37.80 [6] 0:25.26 [6] 0:37.80 -4 Montanna Savva 1000m Overall (0:07.58) (0:11.60) (0:11.64) (0:12.22) (0:12.54) (0:12.26) 9 8 MANDALONG FLAG 7 65.9 0:07.69 1:21.36 [9] 1:13.67 [2] 1:02.42 [3] 0:50.78 [3] 0:38.18 [7] 0:25.40 [9] 0:38.18 +7			Madeleine Wishart		1000m	Overall	(0:07.78)	(0:11.34)	(0:11.67)	(0:12.08)	(0:12.45)	(0:12.17)		
6 7 DRAGON PINS 2 67.9 0:08.26 1:20.10 [6] 1:11.84 [6] 1:00.83 [6] 0:49.41 [4] 0:37.38 [3] 0:25.26 [3] 0:37.38 -1 Olivia Webb 1200m Overall (0:08.26) (0:11.01) (0:11.42) (0:12.03) (0:12.12) (0:12.20) 7 6 ANTHROPICA 3 67.7 0:08.20 1:20.62 [7] 1:12.42 [5] 1:01.34 [7] 0:49.61 [7] 0:37.43 [8] 0:24.74 [8] 0:37.43 +7 Leeanne McCoy 1200m Overall (0:08.20) (0:11.08) (0:11.73) (0:12.18) (0:12.69) (0:12.13) 8 9 TINDER 9 64.3 0:07.58 1:20.84 [8] 1:13.26 [1] 1:01.66 [5] 0:50.02 [6] 0:37.80 [6] 0:25.26 [6] 0:37.80 -4 Montanna Savva 1000m Overall (0:07.58) (0:11.60) (0:11.64) (0:12.22) (0:12.54) (0:12.26) 9 8 MANDALONG FLAG 7 65.9 0:07.69 1:21.36 [9] 1:13.67 [2] 1:02.42 [3] 0:50.78 [3] 0:38.18 [7] 0:25.40 [9] 0:38.18 +7	5	4	DOWN THE BARREL	5	66.7	0:08.46	1:20.06 [5]	1:11.60 [9]	1:00.40 [8]	0:48.89 [8]	0:37.03 [5]	0:24.44 [7]	0:37.03	+7
Olivia Webb 1200m Overall (0:08.26) (0:11.01) (0:11.42) (0:12.03) (0:12.12) (0:12.20) 7 6 ANTHROPICA 3 67.7 0:08.20 1:20.62 [7] 1:12.42 [5] 1:01.34 [7] 0:49.61 [7] 0:37.43 [8] 0:24.74 [8] 0:37.43 +7 Leeanne McCoy 1200m Overall (0:08.20) (0:11.08) (0:11.73) (0:12.18) (0:12.69) (0:12.13) 8 9 TINDER 9 64.3 0:07.58 1:20.84 [8] 1:13.26 [1] 1:01.66 [5] 0:50.02 [6] 0:37.80 [6] 0:25.26 [6] 0:37.80 -4 Montanna Savva 1000m Overall (0:07.58) (0:11.60) (0:11.64) (0:12.22) (0:12.54) (0:12.26) 9 8 MANDALONG FLAG 7 65.9 0:07.69 1:21.36 [9] 1:13.67 [2] 1:02.42 [3] 0:50.78 [3] 0:38.18 [7] 0:25.40 [9] 0:38.18 +7			Dan McGillivray		1200m	Overall	(0:08.46)	(0:11.20)	(0:11.51)	(0:11.86)	(0:12.59)	(0:12.06)		
7 6 ANTHROPICA 3 67.7 0:08.20 1:20.62 [7] 1:12.42 [5] 1:01.34 [7] 0:49.61 [7] 0:37.43 [8] 0:24.74 [8] 0:37.43 +7 Leeanne McCoy 1200m Overall (0:08.20) (0:11.08) (0:11.73) (0:12.18) (0:12.69) (0:12.13) 8 9 TINDER 9 64.3 0:07.58 1:20.84 [8] 1:13.26 [1] 1:01.66 [5] 0:50.02 [6] 0:37.80 [6] 0:25.26 [6] 0:37.80 -4 Montanna Savva 1000m Overall (0:07.58) (0:11.60) (0:11.64) (0:12.22) (0:12.54) (0:12.26) 9 8 MANDALONG FLAG 7 65.9 0:07.69 1:21.36 [9] 1:13.67 [2] 1:02.42 [3] 0:50.78 [3] 0:38.18 [7] 0:25.40 [9] 0:38.18 +7	6	7	DRAGON PINS	2	67.9	0:08.26	1:20.10 [6]	1:11.84 [6]	1:00.83 [6]	0:49.41 [4]	0:37.38 [3]	0:25.26 [3]	0:37.38	-1
Leeanne McCoy 1200m Overall (0:08.20) (0:11.08) (0:11.73) (0:12.18) (0:12.69) (0:12.13) 8 9 TINDER 9 64.3 0:07.58 1:20.84 [8] 1:13.26 [1] 1:01.66 [5] 0:50.02 [6] 0:37.80 [6] 0:25.26 [6] 0:37.80 -4 Montanna Savva 1000m Overall (0:07.58) (0:11.60) (0:11.64) (0:12.22) (0:12.54) (0:12.26) 9 8 MANDALONG FLAG 7 65.9 0:07.69 1:21.36 [9] 1:13.67 [2] 1:02.42 [3] 0:50.78 [3] 0:38.18 [7] 0:25.40 [9] 0:38.18 +7			Olivia Webb		1200m	Overall	(0:08.26)	(0:11.01)	(0:11.42)	(0:12.03)	(0:12.12)	(0:12.20)		
8 9 TINDER 9 64.3 0:07.58 1:20.84 [8] 1:13.26 [1] 1:01.66 [5] 0:50.02 [6] 0:37.80 [6] 0:25.26 [6] 0:37.80 -4 Montanna Savva 1000m Overall (0:07.58) (0:11.60) (0:11.64) (0:12.22) (0:12.54) (0:12.26) 9 8 MANDALONG FLAG 7 65.9 0:07.69 1:21.36 [9] 1:13.67 [2] 1:02.42 [3] 0:50.78 [3] 0:38.18 [7] 0:25.40 [9] 0:38.18 +7	7	6	ANTHROPICA	3	67.7	0:08.20	1:20.62 [7]	1:12.42 [5]	1:01.34 [7]	0:49.61 [7]	0:37.43 [8]	0:24.74 [8]	0:37.43	+7
Montanna Savva 1000m Overall (0:07.58) (0:11.60) (0:11.64) (0:12.22) (0:12.54) (0:12.26) 9 8 MANDALONG FLAG 7 65.9 0:07.69 1:21.36 [9] 1:13.67 [2] 1:02.42 [3] 0:50.78 [3] 0:38.18 [7] 0:25.40 [9] 0:38.18 +7			Leeanne McCoy		1200m	Overall	(0:08.20)	(0:11.08)	(0:11.73)	(0:12.18)	(0:12.69)	(0:12.13)		
9 8 MANDALONG FLAG 7 65.9 0:07.69 1:21.36 [9] 1:13.67 [2] 1:02.42 [3] 0:50.78 [3] 0:38.18 [7] 0:25.40 [9] 0:38.18 +7	8	9	TINDER	9	64.3	0:07.58	1:20.84 [8]	1:13.26 [1]	1:01.66 [5]	0:50.02 [6]	0:37.80 [6]	0:25.26 [6]	0:37.80	-4
inable tere			Montanna Savva		1000m	Overall	(0:07.58)	(0:11.60)	(0:11.64)	(0:12.22)	(0:12.54)	(0:12.26)		
Karl Zechner 1200m Overall (0:07.69) (0:11.25) (0:11.64) (0:12.60) (0:12.78) (0:12.74)	9	8	MANDALONG FLAG	7	65.9	0:07.69	1:21.36 [9]	1:13.67 [2]	1:02.42 [3]	0:50.78 [3]	0:38.18 [7]	0:25.40 [9]	0:38.18	+7
			Karl Zechner		1200m	Overall	(0:07.69)	(0:11.25)	(0:11.64)	(0:12.60)	(0:12.78)	(0:12.74)		

Report Created: Sat 9 September 2023 19:33 GMT (Note: Timing is based on position data)

[] Ranking at each section and finish .:-..- No data available at this section

NA

No data available at this section.

No data available

SCN Saddle cloth number
DNF Did not finish
DNT Did not track





Race 4: Dan "Blocka" McGaw's 40th Class 3 Handicap - 1300m

09 September 2023 - 18:50



Track Rating: Good 4, Weather: Fine, Rail Position: +5m Entire

Section 200m Last 600m **Field Times** 0:12.26 0:36.44 (0:12.26)

						,			
Rank	TAB	Horse/Jockey	Barrier	Top Speed [km/h]	Fastest Section		Margin		Distance Travelled [m]
1	2	GRANITE PRINCE	4	68.9	0:07.89	0:12.26 [1]	1:18.35	0:36.4	4
		Kenji Yoshida		1200m	Overall	(0:12.26)			
2	1	QUACKERY	8	70.5	0:08.33	0:12.32 [2]	0.8L	0:35.9	3 +2
		Nozi Tomizawa		1200m	Overall	(0:12.32)			
3	5	ALERT AND READY	6	68.8	0:08.36	0:12.43 [4]	8.6L	0:36.4	5 +7
		Alisha Donald		1000m	Overall	(0:12.43)			
4	3	DROP THE PILOT	1	64.9	0:07.78	0:12.48 [5]	9.4L	0:37.1	0 +2
		Madeleine Wishart		1000m	Overall	(0:12.48)			
5	4	DOWN THE BARREL	5	66.7	0:08.46	0:12.38 [6]	9.9L	0:37.0	3 +7
		Dan McGillivray		1200m	Overall	(0:12.38)			
6	7	DRAGON PINS	2	67.9	0:08.26	0:13.06 [3]	10.1L	0:37.3	8 -1
		Olivia Webb		1200m	Overall	(0:13.06)			
7	6	ANTHROPICA	3	67.7	0:08.20	0:12.61 [8]	13.1L	0:37.4	3 +7
		Leeanne McCoy		1200m	Overall	(0:12.61)			
8	9	TINDER	9	64.3	0:07.58	0:13.00 [7]	14.4L	0:37.8	0 -4
		Montanna Savva		1000m	Overall	(0:13.00)			
9	8	MANDALONG FLAG	7	65.9	0:07.69	0:12.66 [9]	17.4L	0:38.1	8 +7
		Karl Zechner		1200m	Overall	(0:12.66)			

Report Created: Sat 9 September 2023 19:33 GMT (Note: Timing is based on position data)

[] Ranking at each section and finish No data available at this section

SCN Saddle cloth number DNF Did not finish DNT Did not track



NA

No data available



Horse/Jockey Name Granite Prince Final Rank 1 Fastest Section Time (Section) 0:07.89 (Overall) Top Speed [km/h] (Section) 68.9 (1200m) Race State Finished



Toowoomba QLD Professional

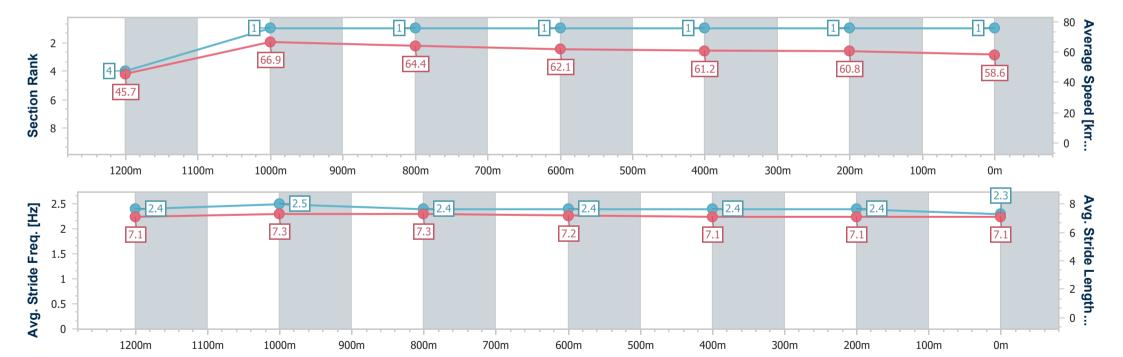
Race 4: Dan "Blocka" McGaw's 40th Class 3 Handicap - 1300m



09 September 2023 - 18:50

Track Rating: Good 4, Weather: Fine, Rail Position: +5m Entire

Section	Overall	1200m	1000m	800m	600m	400m	200m
Section Times	1:18.35 [1] (0:07.89)	1:10.46 [4] (0:10.82)	0:59.64 [1] (0:11.33)	0:48.31 [1] (0:11.87)	0:36.44 [1] (0:12.25)	0:24.19 [1] (0:11.93)	0:12.26 [1] (0:12.26)
Average Speed [km/h]	45.7	66.9	64.4	62.1	61.2	60.8	58.6
Top Speed [km/h]	63.8	68.9	66.4	63.3	63.7	63.5	60.3
Avg. Dist. to Rail [m]	11.7	7.6	4.8	7.0	8.0	2.2	3.1
Avg. Stride Freq. [Hz]	2.4	2.5	2.4	2.4	2.4	2.4	2.3
Avg. Stride Length [m]	7.1	7.3	7.3	7.2	7.1	7.1	7.1



Report Created: Sat 9 September 2023 19:33 GMT+10

[] Ranking at each section and finish

-:--- No data available at this section

NA No data available



Page 3/11



Horse/Jockey Name	Quackery
Final Rank	2
Fastest Section Time (Section)	0:08.33 (Overall)
Top Speed [km/h] (Section)	70.5 (1200m)
Race State	Finished



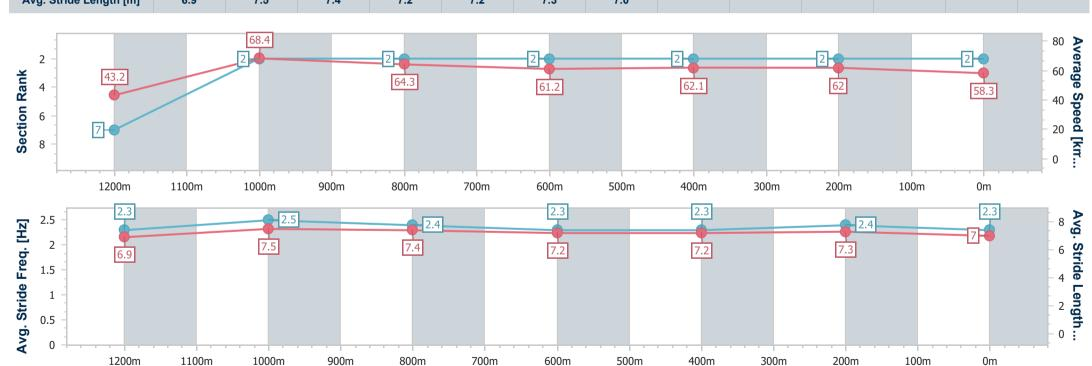
Race 4: Dan "Blocka" McGaw's 40th Class 3 Handicap - 1300m



09 September 2023 - 18:50

Track Rating: Good 4, Weather: Fine, Rail Position: +5m Entire

Section	Overall	1200m	1000m	800m	600m	400m	200m
Section Times	1:18.51 [2] (0:08.33)	1:10.18 [7] (0:10.61)	0:59.57 [2] (0:11.38)	0:48.19 [2] (0:12.26)	0:35.93 [2] (0:11.92)	0:24.01 [2] (0:11.69)	0:12.32 [2] (0:12.32)
Average Speed [km/h]	43.2	68.4	64.3	61.2	62.1	62.0	58.3
Top Speed [km/h]	66.5	70.5	67.4	64.6	64.0	62.8	62.1
Avg. Dist. to Rail [m]	17.3	9.8	6.6	10.4	6.3	2.0	6.0
Avg. Stride Freq. [Hz]	2.3	2.5	2.4	2.3	2.3	2.4	2.3
Avg. Stride Length [m]	6.9	7.5	7.4	7.2	7.2	7.3	7.0



Report Created: Sat 9 September 2023 19:33 GMT+10

[] Ranking at each section and finish

-:--- No data available at this section

NA No data available



Page 4/11



Horse/Jockey Name Alert And Ready Final Rank 3 Fastest Section Time (Section) Top Speed [km/h] (Section) Race State Alert And Ready 6 68.8 (1000m) Finished



Toowoomba QLD Professional

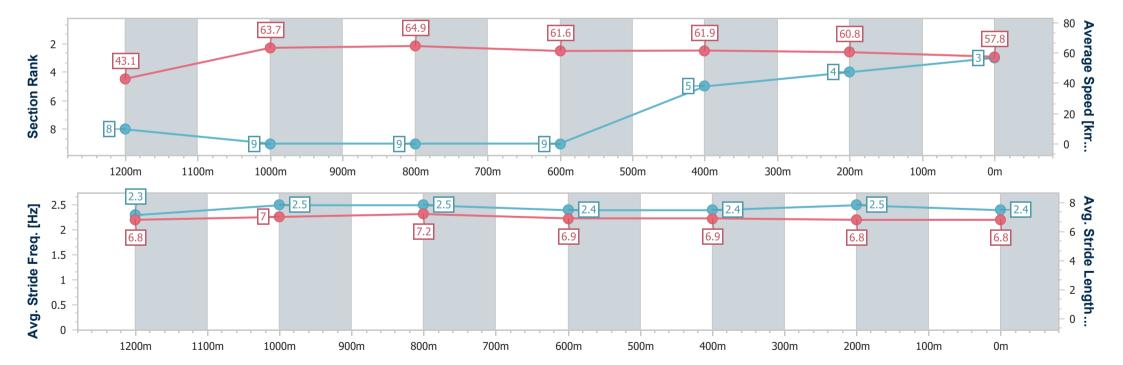
Race 4: Dan "Blocka" McGaw's 40th Class 3 Handicap - 1300m



09 September 2023 - 18:50

Track Rating: Good 4, Weather: Fine, Rail Position: +5m Entire

Section	Overall	1200m	1000m	800m	600m	400m	200m
Section Times	1:19.83 [3] (0:08.36)	1:11.47 [8] (0:11.38)	1:00.09 [9] (0:11.47)	0:48.62 [9] (0:12.17)	0:36.45 [9] (0:12.01)	0:24.44 [5] (0:12.01)	0:12.43 [4] (0:12.43)
Average Speed [km/h]	43.1	63.7	64.9	61.6	61.9	60.8	57.8
Top Speed [km/h]	58.8	65.4	68.8	67.3	63.5	63.1	60.1
Avg. Dist. to Rail [m]	18.2	13.5	11.4	10.5	6.6	4.2	9.1
Avg. Stride Freq. [Hz]	2.3	2.5	2.5	2.4	2.4	2.5	2.4
Avg. Stride Length [m]	6.8	7.0	7.2	6.9	6.9	6.8	6.8



Report Created: Sat 9 September 2023 19:33 GMT+10

[] Ranking at each section and finish

-:--- No data available at this section

NA No data available



Page 5/11



Horse/Jockey Name Drop The Pilot Final Rank 4 Fastest Section Time (Section) 0:07.78 (Overall) Top Speed [km/h] (Section) 64.9 (1000m) Race State Finished



Toowoomba QLD Professional

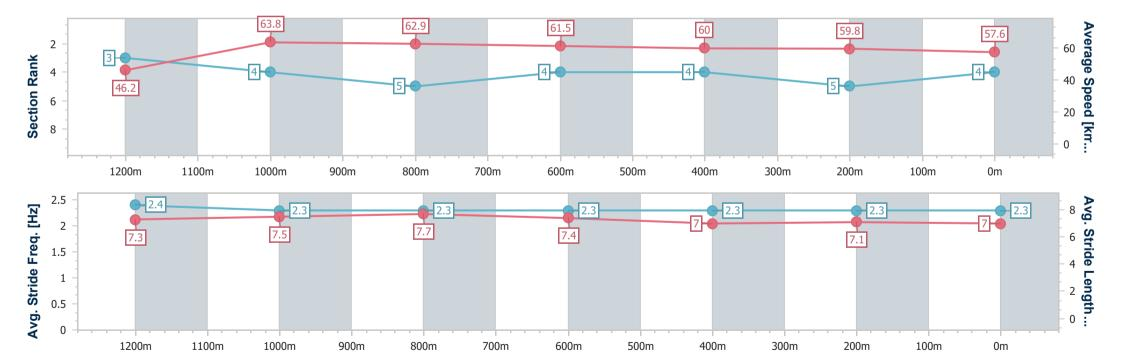
Race 4: Dan "Blocka" McGaw's 40th Class 3 Handicap - 1300m



09 September 2023 - 18:50

Track Rating: Good 4, Weather: Fine, Rail Position: +5m Entire

Section	Overall	1200m	1000m	800m	600m	400m	200m
Section Times	1:19.97 [4] (0:07.78)	1:12.19 [3] (0:11.34)	1:00.85 [4] (0:11.67)	0:49.18 [5] (0:12.08)	0:37.10 [4] (0:12.45)	0:24.65 [4] (0:12.17)	0:12.48 [5] (0:12.48)
Average Speed [km/h]	46.2	63.8	62.9	61.5	60.0	59.8	57.6
Top Speed [km/h]	60.7	64.7	64.9	63.5	61.2	60.9	58.7
Avg. Dist. to Rail [m]	7.5	5.9	6.6	8.9	7.8	3.0	4.7
Avg. Stride Freq. [Hz]	2.4	2.3	2.3	2.3	2.3	2.3	2.3
Avg. Stride Length [m]	7.3	7.5	7.7	7.4	7.0	7.1	7.0



Report Created: Sat 9 September 2023 19:33 GMT+10

[] Ranking at each section and finish

-:--- No data available at this section

NA No data available



Page 6/11



Horse/Jockey Name Final Rank Fastest Section Time (Section) Top Speed [km/h] (Section) Race State Down The Barrel 5 66.7 (1200m) Finished



Toowoomba QLD Professional

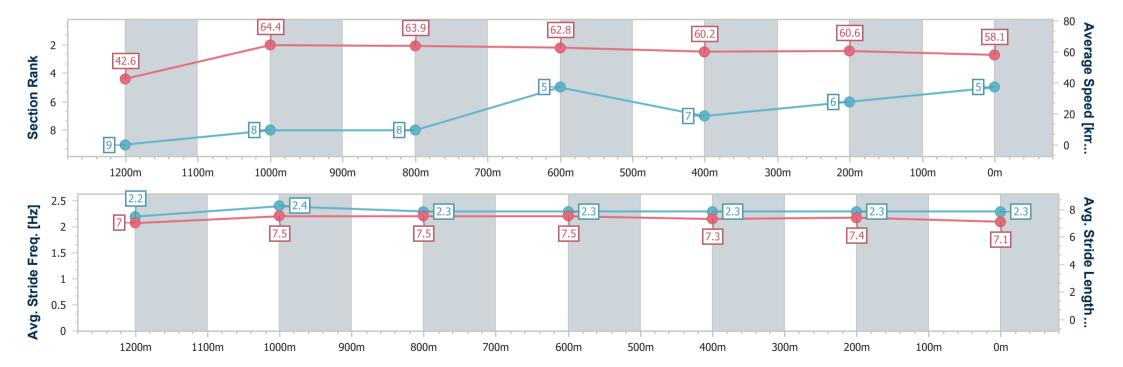
Race 4: Dan "Blocka" McGaw's 40th Class 3 Handicap - 1300m



09 September 2023 - 18:50

Track Rating: Good 4, Weather: Fine, Rail Position: +5m Entire

Section	Overall	1200m	1000m	800m	600m	400m	200m
Section Times	1:20.06 [5] (0:08.46)	1:11.60 [9] (0:11.20)	1:00.40 [8] (0:11.51)	0:48.89 [8] (0:11.86)	0:37.03 [5] (0:12.59)	0:24.44 [7] (0:12.06)	0:12.38 [6] (0:12.38)
Average Speed [km/h]	42.6	64.4	63.9	62.8	60.2	60.6	58.1
Top Speed [km/h]	57.6	66.7	65.8	65.3	61.8	62.3	59.3
Avg. Dist. to Rail [m]	11.3	7.5	6.4	9.9	10.0	5.0	6.8
Avg. Stride Freq. [Hz]	2.2	2.4	2.3	2.3	2.3	2.3	2.3
Avg. Stride Length [m]	7.0	7.5	7.5	7.5	7.3	7.4	7.1



Report Created: Sat 9 September 2023 19:33 GMT+10

[] Ranking at each section and finish

-:--- No data available at this section

NA No data available



Page 7/11



Horse/Jockey Name Final Rank Fastest Section Time (Section) Top Speed [km/h] (Section) Race State Dragon Pins 6 0:08.26 (Overall) 67.9 (1200m) Finished



Toowoomba QLD Professional

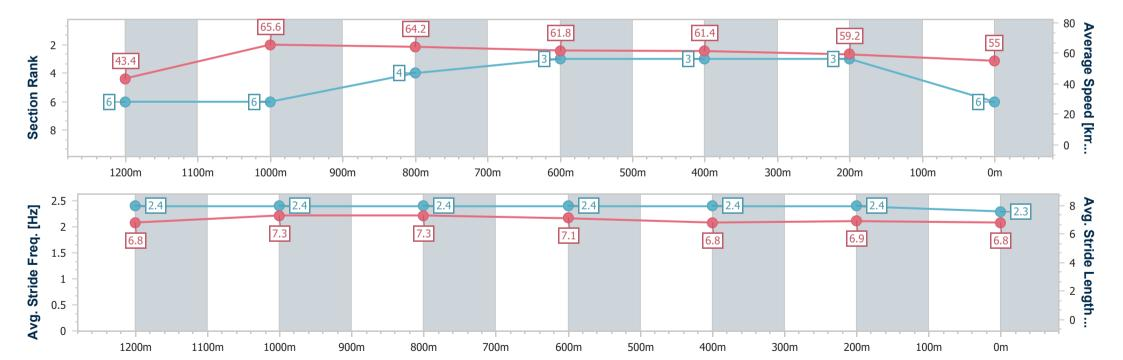
Race 4: Dan "Blocka" McGaw's 40th Class 3 Handicap - 1300m



09 September 2023 - 18:50

Track Rating: Good 4, Weather: Fine, Rail Position: +5m Entire

Section	Overall	1200m	1000m	800m	600m	400m	200m
Section Times	1:20.10 [6] (0:08.26)	1:11.84 [6] (0:11.01)	1:00.83 [6] (0:11.42)	0:49.41 [4] (0:12.03)	0:37.38 [3] (0:12.12)	0:25.26 [3] (0:12.20)	0:13.06 [3] (0:13.06)
Average Speed [km/h]	43.4	65.6	64.2	61.8	61.4	59.2	55.0
Top Speed [km/h]	61.5	67.9	66.7	65.6	63.0	62.2	56.7
Avg. Dist. to Rail [m]	10.5	6.9	6.9	8.5	6.8	1.0	1.8
Avg. Stride Freq. [Hz]	2.4	2.4	2.4	2.4	2.4	2.4	2.3
Avg. Stride Length [m]	6.8	7.3	7.3	7.1	6.8	6.9	6.8



Report Created: Sat 9 September 2023 19:33 GMT+10

[] Ranking at each section and finish

-:--- No data available at this section

NA No data available



Page 8/11



Horse/Jockey Name	Anthropica
Final Rank	7
Fastest Section Time (Section)	0:08.20 (Overall)
Top Speed [km/h] (Section)	67.7 (1200m)
Race State	Finished



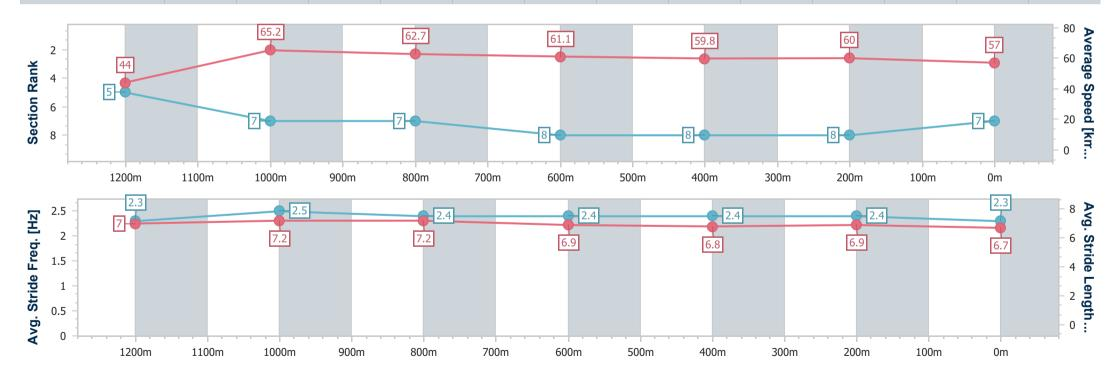
Race 4: Dan "Blocka" McGaw's 40th Class 3 Handicap - 1300m



09 September 2023 - 18:50

Track Rating: Good 4, Weather: Fine, Rail Position: +5m Entire

Section	Overall	1200m	1000m	800m	600m	400m	200m
Section Times	1:20.62 [7] (0:08.20)	1:12.42 [5] (0:11.08)	1:01.34 [7] (0:11.73)	0:49.61 [7] (0:12.18)	0:37.43 [8] (0:12.69)	0:24.74 [8] (0:12.13)	0:12.61 [8] (0:12.61)
Average Speed [km/h]	44.0	65.2	62.7	61.1	59.8	60.0	57.0
Top Speed [km/h]	62.5	67.7	64.7	63.8	62.0	61.9	58.9
Avg. Dist. to Rail [m]	9.2	7.3	7.5	10.4	10.5	3.9	7.0
Avg. Stride Freq. [Hz]	2.3	2.5	2.4	2.4	2.4	2.4	2.3
Avg. Stride Length [m]	7.0	7.2	7.2	6.9	6.8	6.9	6.7



Report Created: Sat 9 September 2023 19:33 GMT+10

Ranking at each section and finish []

No data available at this section -:----No data available

NA





Horse/Jockey Name Final Rank Fastest Section Time (Section) Top Speed [km/h] (Section) Race State Tinder 8 64.3 (1000m) Finished



Toowoomba QLD Professional

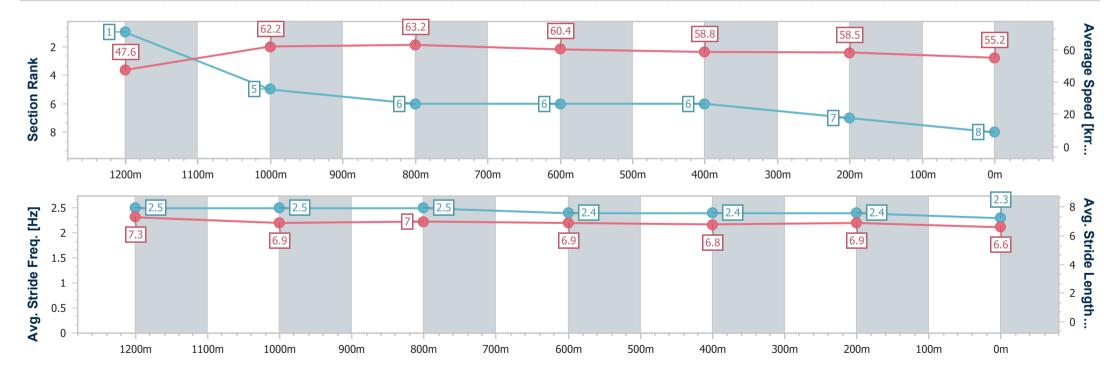
Race 4: Dan "Blocka" McGaw's 40th Class 3 Handicap - 1300m



09 September 2023 - 18:50

Track Rating: Good 4, Weather: Fine, Rail Position: +5m Entire

Section	Overall	1200m	1000m	800m	600m	400m	200m
Section Times	1:20.84 [8] (0:07.58)	1:13.26 [1] (0:11.60)	1:01.66 [5] (0:11.64)	0:50.02 [6] (0:12.22)	0:37.80 [6] (0:12.54)	0:25.26 [6] (0:12.26)	0:13.00 [7] (0:13.00)
Average Speed [km/h]	47.6	62.2	63.2	60.4	58.8	58.5	55.2
Top Speed [km/h]	62.9	63.8	64.3	61.4	59.9	60.2	57.4
Avg. Dist. to Rail [m]	13.8	7.8	7.0	7.2	5.2	0.7	1.9
Avg. Stride Freq. [Hz]	2.5	2.5	2.5	2.4	2.4	2.4	2.3
Avg. Stride Length [m]	7.3	6.9	7.0	6.9	6.8	6.9	6.6



Report Created: Sat 9 September 2023 19:33 GMT+10

[] Ranking at each section and finish

-:--- No data available at this section

NA No data available



Page 10/11



Horse/Jockey Name	Mandalong Flag
Final Rank	9
Fastest Section Time (Section)	0:07.69 (Overall)
Top Speed [km/h] (Section)	65.9 (1200m)
Race State	Finished



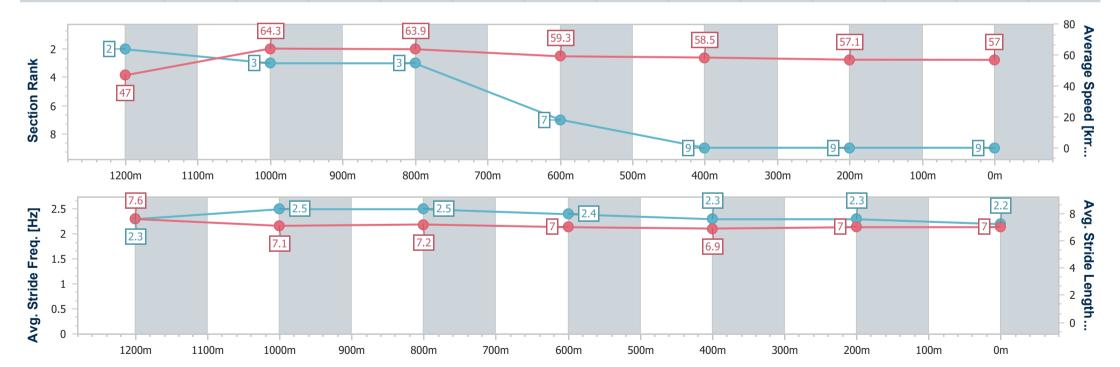
Race 4: Dan "Blocka" McGaw's 40th Class 3 Handicap - 1300m



09 September 2023 - 18:50

Track Rating: Good 4, Weather: Fine, Rail Position: +5m Entire

Section	Overall	1200m	1000m	800m	600m	400m	200m
Section Times	1:21.36 [9] (0:07.69)	1:13.67 [2] (0:11.25)	1:02.42 [3] (0:11.64)	0:50.78 [3] (0:12.60)	0:38.18 [7] (0:12.78)	0:25.40 [9] (0:12.74)	0:12.66 [9] (0:12.66)
Average Speed [km/h]	47.0	64.3	63.9	59.3	58.5	57.1	57.0
Top Speed [km/h]	60.7	65.9	65.9	62.0	60.2	58.0	57.5
Avg. Dist. to Rail [m]	14.0	11.0	10.6	9.8	7.6	3.3	6.0
Avg. Stride Freq. [Hz]	2.3	2.5	2.5	2.4	2.3	2.3	2.2
Avg. Stride Length [m]	7.6	7.1	7.2	7.0	6.9	7.0	7.0



Report Created: Sat 9 September 2023 19:33 GMT+10

[] Ranking at each section and finish

-:--- No data available at this section

NA No data available



Page 11/11