

Toowoomba QLD Professional

Race 5: Wholesale Horsewear House Class 3 Handicap - 1300m

09 September 2023 - 19:31



Track Rating: Good 4, Weather: Fine, Rail Position: +5m Entire

Section Field		s				Overall 1:19.05 (0:07.26)	1200m 1:11.79 (0:10.79)	1000m 1:01.00 (0:11.30)	800m 0:49.70 (0:11.84)	600m 0:37.86 (0:12.55)	400m 0:25.31 (0:12.74)	Last 600m 0:37.86	
Rank	TAE	B Horse/Jockey	Barrier	Top Speed [km/h]	Fastest Section								Distance Travelled [m]
1	7	SELLING SUNSET	3	65.6	0:07.58	1:19.05 [1]	1:11.47 [6]	1:00.26 [6]	0:48.78 [6]	0:37.08 [6]	0:24.89 [4]	0:37.08	
		Dan McGillivray		1200m	Overall	(0:07.58)	(0:11.21)	(0:11.48)	(0:11.70)	(0:12.19)	(0:12.47)		
2	3	MENSA MAESTRO	4	66.6	0:07.52	1:19.35 [2]	1:11.83 [5]	1:00.77 [5]	0:49.56 [4]	0:37.68 [5]	0:25.33 [3]	0:37.68	-1
		Matthew McGillivray		1000m	Overall	(0:07.52)	(0:11.06)	(0:11.21)	(0:11.88)	(0:12.35)	(0:12.58)		
3	2	FIRST PEOPLES	7	68.0	0:07.26	1:19.81 [3]	1:12.55 [1]	1:01.76 [1]	0:50.46 [1]	0:38.62 [1]	0:26.07 [1]	0:38.62	-1
		Nathan Fazackerley		1200m	Overall	(0:07.26)	(0:10.79)	(0:11.30)	(0:11.84)	(0:12.55)	(0:12.74)		
4	5	INSTANT KARMA	5	66.6	0:07.87	1:19.90 [4]	1:12.03 [7]	1:00.85 [7]	0:49.51 [7]	0:37.79 [7]	0:25.49 [7]	0:37.79	-2
		Les Tilley		1200m	Overall	(0:07.87)	(0:11.18)	(0:11.34)	(0:11.72)	(0:12.30)	(0:12.49)		
5	4	PIZZO	9	69.0	0:07.48	1:20.34 [5]	1:12.86 [4]	1:02.15 [2]	0:50.90 [2]	0:38.94 [2]	0:26.48 [2]	0:38.94	+4
		Justin Stanley		1200m	Overall	(0:07.48)	(0:10.71)	(0:11.25)	(0:11.96)	(0:12.46)	(0:13.05)		
6	6	STEP ON FIRE	1	66.1	0:07.37	1:21.37 [6]	1:14.00 [2]	1:02.86 [4]	0:51.55 [5]	0:39.75 [4]	0:27.12 [5]	0:39.75	-3
		Chris Taylor		1200m	Overall	(0:07.37)	(0:11.14)	(0:11.31)	(0:11.80)	(0:12.63)	(0:13.12)		
7	8	LITERMONT	8	68.1	0:07.44	1:22.36 [7]	1:14.92 [3]	1:04.04 [3]	0:52.79 [3]	0:40.78 [3]	0:28.05 [6]	0:40.78	+5
		Kenji Yoshida		1200m	Overall	(0:07.44)	(0:10.88)	(0:11.25)	(0:12.01)	(0:12.73)	(0:13.43)		

Scratched: Zabcan (#9), Script Writer (#1)

Report Created: Sat 9 September 2023 20:12 GMT (Note: Timing is based on position data)

[] Ranking at each section and finish .:-..- No data available at this section

No data available

NA

SCN Saddle cloth number
DNF Did not finish

DNF Did not finishDNT Did not track





Toowoomba QLD Professional

Race 5: Wholesale Horsewear House Class 3 Handicap - 1300m

09 September 2023 - 19:31



Track Rating: Good 4, Weather: Fine, Rail Position: +5m Entire

Section	200m	Last 600m
Field Times	0:12.57	0:37.86
	(0:12.57)	

Rank	TAB	Horse/Jockey	Barrier	Top Speed [km/h]	Fastest Section		Margin		Distance Travelled [m]
1	7	SELLING SUNSET	3	65.6	0:07.58	0:12.42 [3]	1:19.05	0:37.08	
		Dan McGillivray		1200m	Overall	(0:12.42)			
2	3	MENSA MAESTRO	4	66.6	0:07.52	0:12.75 [2]	1.5L	0:37.68	-1
		Matthew McGillivray		1000m	Overall	(0:12.75)			
3	2	FIRST PEOPLES	7	68.0	0:07.26	0:13.33 [1]	4L	0:38.62	-1
		Nathan Fazackerley		1200m	Overall	(0:13.33)			
4	5	INSTANT KARMA	5	66.6	0:07.87	0:13.00 [4]	4.5L	0:37.79	-2
		Les Tilley		1200m	Overall	(0:13.00)			
5	4	PIZZO	9	69.0	0:07.48	0:13.43 [5]	7L	0:38.94	+4
		Justin Stanley		1200m	Overall	(0:13.43)			
6	6	STEP ON FIRE	1	66.1	0:07.37	0:14.00 [6]	13L	0:39.75	-3
		Chris Taylor		1200m	Overall	(0:14.00)			
7	8	LITERMONT	8	68.1	0:07.44	0:14.62 [7]	18.8L	0:40.78	+5
		Kenji Yoshida		1200m	Overall	(0:14.62)			

Scratched: Zabcan (#9), Script Writer (#1)

Report Created: Sat 9 September 2023 20:12 GMT (Note: Timing is based on position data)

[] Ranking at each section and finish-:--- No data available at this sectionNo data available

SCN Saddle cloth number
DNF Did not finish
DNT Did not track





Horse/Jockey Name Final Rank 1 Fastest Section Time (Section) Top Speed [km/h] (Section) Race State Selling Sunset 1 0:07.58 (Overall) 65.6 (1200m) Finished



Toowoomba QLD Professional

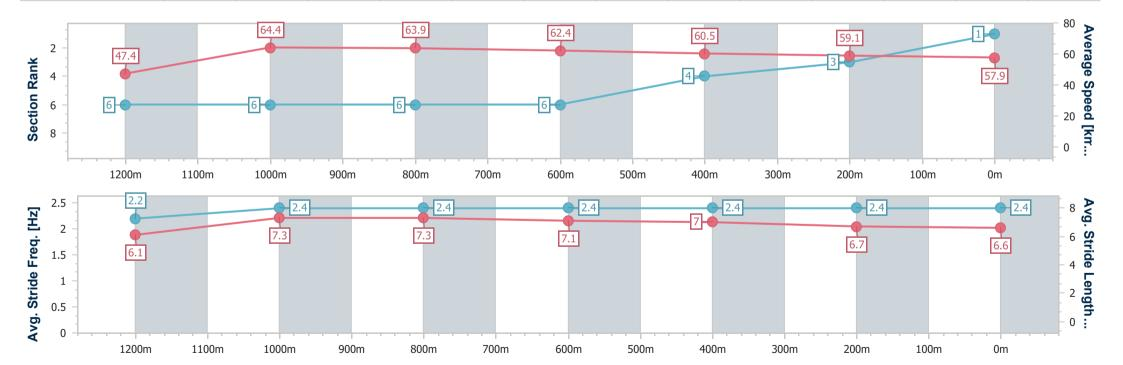
Race 5: Wholesale Horsewear House Class 3 Handicap - 1300m



09 September 2023 - 19:31

Track Rating: Good 4, Weather: Fine, Rail Position: +5m Entire

Section	Overall	1200m	1000m	800m	600m	400m	200m
Section Times	1:19.05 [1] (0:07.58)	1:11.47 [6] (0:11.21)	1:00.26 [6] (0:11.48)	0:48.78 [6] (0:11.70)	0:37.08 [6] (0:12.19)	0:24.89 [4] (0:12.47)	0:12.42 [3] (0:12.42)
Average Speed [km/h]	47.4	64.4	63.9	62.4	60.5	59.1	57.9
Top Speed [km/h]	61.8	65.6	65.0	64.9	63.0	59.8	59.4
Avg. Dist. to Rail [m]	7.4	6.1	5.8	3.5	4.6	6.8	7.3
Avg. Stride Freq. [Hz]	2.2	2.4	2.4	2.4	2.4	2.4	2.4
Avg. Stride Length [m]	6.1	7.3	7.3	7.1	7.0	6.7	6.6



Report Created: Sat 9 September 2023 20:12 GMT+10

[] Ranking at each section and finish

-:--- No data available at this section





Horse/Jockey Name Mensa Maestro Final Rank 2 Fastest Section Time (Section) 0:07.52 (Overall) Top Speed [km/h] (Section) 66.6 (1000m) Race State Finished



Toowoomba QLD Professional

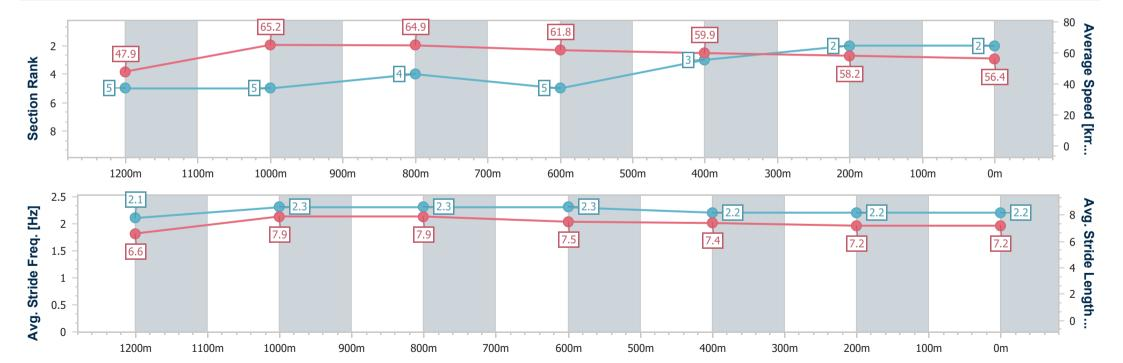
Race 5: Wholesale Horsewear House Class 3 Handicap - 1300m



09 September 2023 - 19:31

Track Rating: Good 4, Weather: Fine, Rail Position: +5m Entire

Section	Overall	1200m	1000m	800m	600m	400m	200m
Section Times	1:19.35 [2] (0:07.52)	1:11.83 [5] (0:11.06)	1:00.77 [5] (0:11.21)	0:49.56 [4] (0:11.88)	0:37.68 [5] (0:12.35)	0:25.33 [3] (0:12.58)	0:12.75 [2] (0:12.75)
Average Speed [km/h]	47.9	65.2	64.9	61.8	59.9	58.2	56.4
Top Speed [km/h]	62.4	66.1	66.6	63.3	61.4	58.8	57.5
Avg. Dist. to Rail [m]	7.2	4.2	3.5	5.5	5.3	5.4	5.0
Avg. Stride Freq. [Hz]	2.1	2.3	2.3	2.3	2.2	2.2	2.2
Avg. Stride Length [m]	6.6	7.9	7.9	7.5	7.4	7.2	7.2



Report Created: Sat 9 September 2023 20:12 GMT+10

[] Ranking at each section and finish

-:--- No data available at this section





Horse/Jockey Name First Peoples Final Rank 3 Fastest Section Time (Section) 0:07.26 (Overall) Top Speed [km/h] (Section) 68.0 (1200m) Race State Finished



Toowoomba QLD Professional

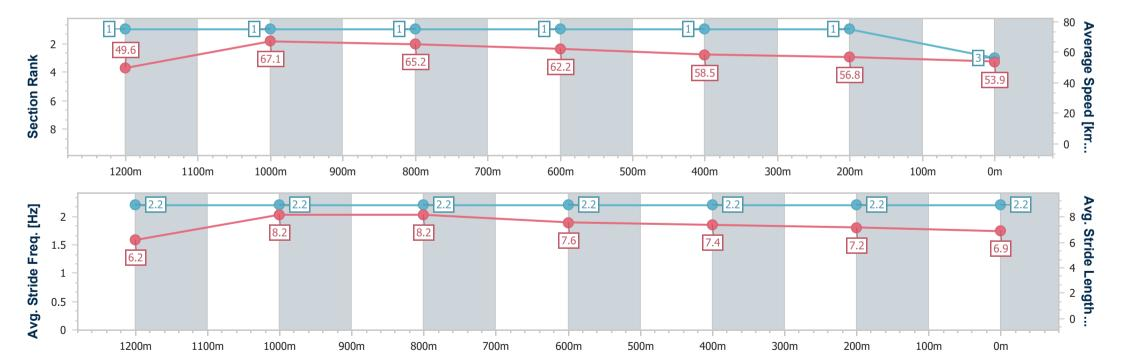
Race 5: Wholesale Horsewear House Class 3 Handicap - 1300m



09 September 2023 - 19:31

Track Rating: Good 4, Weather: Fine, Rail Position: +5m Entire

Section	Overall	1200m	1000m	800m	600m	400m	200m
Section Times	1:19.81 [3] (0:07.26)	1:12.55 [1] (0:10.79)	1:01.76 [1] (0:11.30)	0:50.46 [1] (0:11.84)	0:38.62 [1] (0:12.55)	0:26.07 [1] (0:12.74)	0:13.33 [1] (0:13.33)
Average Speed [km/h]	49.6	67.1	65.2	62.2	58.5	56.8	53.9
Top Speed [km/h]	63.6	68.0	67.7	63.5	61.4	57.4	56.6
Avg. Dist. to Rail [m]	13.1	8.4	7.4	6.0	3.8	1.5	3.5
Avg. Stride Freq. [Hz]	2.2	2.2	2.2	2.2	2.2	2.2	2.2
Avg. Stride Length [m]	6.2	8.2	8.2	7.6	7.4	7.2	6.9



Report Created: Sat 9 September 2023 20:12 GMT+10

[] Ranking at each section and finish

-:--- No data available at this section

NA No data available



Page 5/9



Horse/Jockey Name Instant Karma Final Rank 4 Fastest Section Time (Section) 0:07.87 (Overall) Top Speed [km/h] (Section) 66.6 (1200m) Race State Finished



Toowoomba QLD Professional

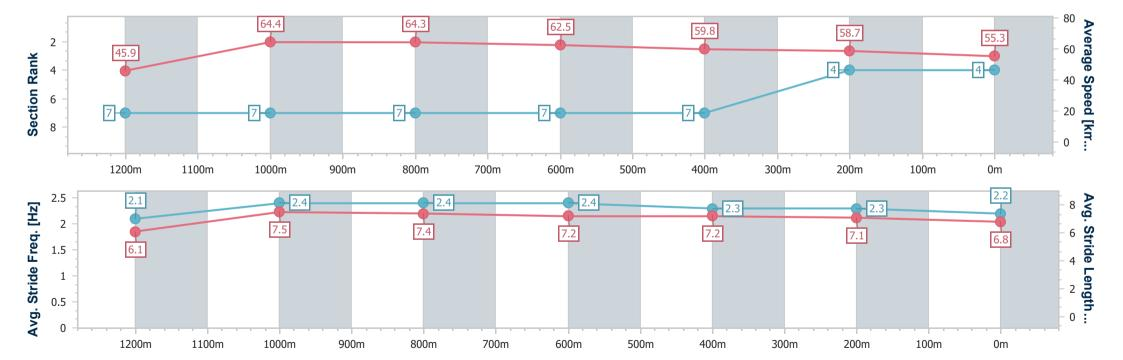
Race 5: Wholesale Horsewear House Class 3 Handicap - 1300m



09 September 2023 - 19:31

Track Rating: Good 4, Weather: Fine, Rail Position: +5m Entire

Section	Overall	1200m	1000m	800m	600m	400m	200m
Section Times	1:19.90 [4] (0:07.87)	1:12.03 [7] (0:11.18)	1:00.85 [7] (0:11.34)	0:49.51 [7] (0:11.72)	0:37.79 [7] (0:12.30)	0:25.49 [7] (0:12.49)	0:13.00 [4] (0:13.00)
Average Speed [km/h]	45.9	64.4	64.3	62.5	59.8	58.7	55.3
Top Speed [km/h]	60.0	66.6	65.3	65.5	60.7	59.7	57.6
Avg. Dist. to Rail [m]	8.3	4.5	3.8	4.7	4.3	5.1	5.4
Avg. Stride Freq. [Hz]	2.1	2.4	2.4	2.4	2.3	2.3	2.2
Avg. Stride Length [m]	6.1	7.5	7.4	7.2	7.2	7.1	6.8



Report Created: Sat 9 September 2023 20:12 GMT+10

[] Ranking at each section and finish

-:--- No data available at this section





Horse/Jockey Name Pizzo Final Rank 5 Fastest Section Time (Section) 0:07.48 (Overall) Top Speed [km/h] (Section) 69.0 (1200m) Race State Finished



Toowoomba QLD Professional

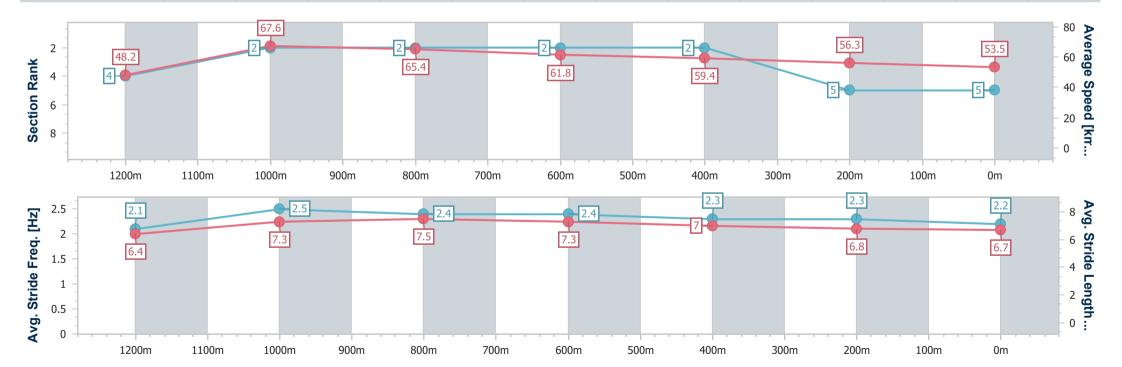
Race 5: Wholesale Horsewear House Class 3 Handicap - 1300m



09 September 2023 - 19:31

Track Rating: Good 4, Weather: Fine, Rail Position: +5m Entire

Section	Overall	1200m	1000m	800m	600m	400m	200m
Section Times	1:20.34 [5] (0:07.48)	1:12.86 [4] (0:10.71)	1:02.15 [2] (0:11.25)	0:50.90 [2] (0:11.96)	0:38.94 [2] (0:12.46)	0:26.48 [2] (0:13.05)	0:13.43 [5] (0:13.43)
Average Speed [km/h]	48.2	67.6	65.4	61.8	59.4	56.3	53.5
Top Speed [km/h]	63.8	69.0	67.8	64.2	61.4	57.8	55.0
Avg. Dist. to Rail [m]	11.1	7.4	6.1	6.6	5.5	5.3	3.7
Avg. Stride Freq. [Hz]	2.1	2.5	2.4	2.4	2.3	2.3	2.2
Avg. Stride Length [m]	6.4	7.3	7.5	7.3	7.0	6.8	6.7



Report Created: Sat 9 September 2023 20:12 GMT+10

[] Ranking at each section and finish

-:--- No data available at this section





Horse/Jockey Name Final Rank Fastest Section Time (Section) Top Speed [km/h] (Section) Race State Step On Fire 6 0:07.37 (Overall) 66.1 (1200m) Finished



Toowoomba QLD Professional

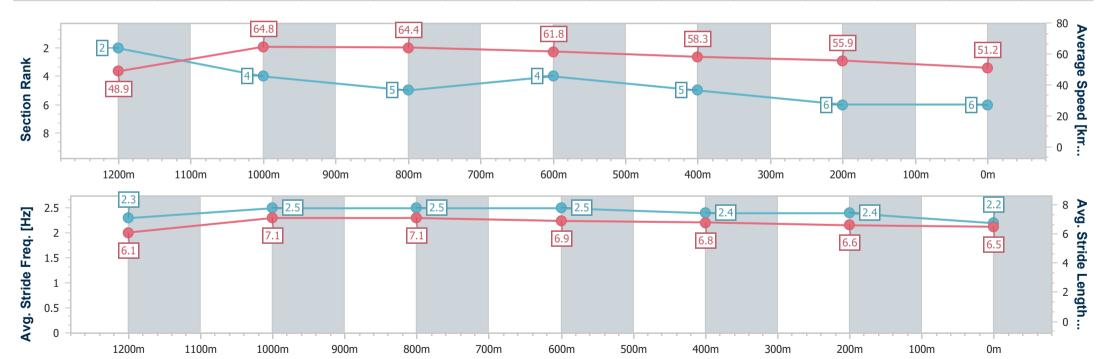
Race 5: Wholesale Horsewear House Class 3 Handicap - 1300m



09 September 2023 - 19:31

Track Rating: Good 4, Weather: Fine, Rail Position: +5m Entire

Section	Overall	1200m	1000m	800m	600m	400m	200m
Section Times	1:21.37 [6] (0:07.37)	1:14.00 [2] (0:11.14)	1:02.86 [4] (0:11.31)	0:51.55 [5] (0:11.80)	0:39.75 [4] (0:12.63)	0:27.12 [5] (0:13.12)	0:14.00 [6] (0:14.00)
Average Speed [km/h]	48.9	64.8	64.4	61.8	58.3	55.9	51.2
Top Speed [km/h]	62.5	66.1	65.9	63.2	61.1	57.5	54.6
Avg. Dist. to Rail [m]	7.2	4.8	3.7	3.6	4.6	5.0	3.8
Avg. Stride Freq. [Hz]	2.3	2.5	2.5	2.5	2.4	2.4	2.2
Avg. Stride Length [m]	6.1	7.1	7.1	6.9	6.8	6.6	6.5



Report Created: Sat 9 September 2023 20:12 GMT+10

[] Ranking at each section and finish

-:--- No data available at this section

NA No data available



Page 8/9



Horse/Jockey Name Litermont Final Rank 7 Fastest Section Time (Section) Top Speed [km/h] (Section) Race State Litermont 68.1 (1200m) Finished



Toowoomba QLD Professional

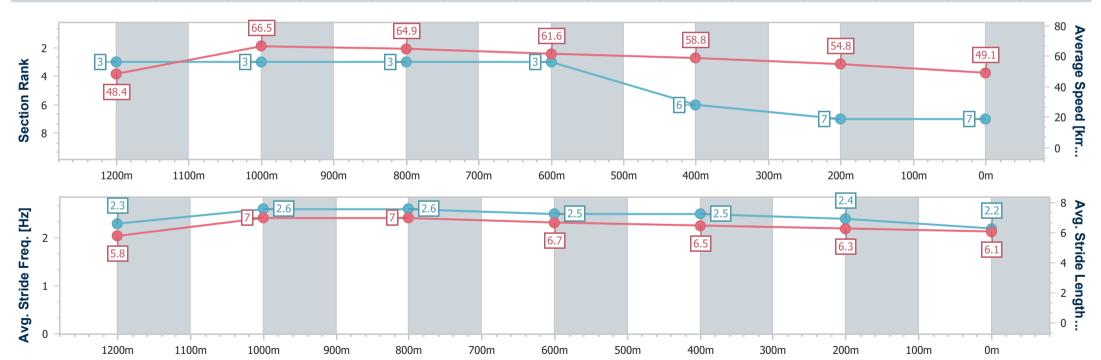
Race 5: Wholesale Horsewear House Class 3 Handicap - 1300m



09 September 2023 - 19:31

Track Rating: Good 4, Weather: Fine, Rail Position: +5m Entire

Section	Overall	1200m	1000m	800m	600m	400m	200m
Section Times	1:22.36 [7] (0:07.44)	1:14.92 [3] (0:10.88)	1:04.04 [3] (0:11.25)	0:52.79 [3] (0:12.01)	0:40.78 [3] (0:12.73)	0:28.05 [6] (0:13.43)	0:14.62 [7] (0:14.62)
Average Speed [km/h]	48.4	66.5	64.9	61.6	58.8	54.8	49.1
Top Speed [km/h]	60.7	68.1	66.7	63.7	60.4	56.9	53.2
Avg. Dist. to Rail [m]	8.0	4.3	4.2	7.4	8.2	5.6	4.5
Avg. Stride Freq. [Hz]	2.3	2.6	2.6	2.5	2.5	2.4	2.2
Avg. Stride Length [m]	5.8	7.0	7.0	6.7	6.5	6.3	6.1



Report Created: Sat 9 September 2023 20:12 GMT+10

[] Ranking at each section and finish

-:--- No data available at this section

NA No data available



Page 9/9