

# Race 4: TURNER FREEMAN LAWYERS Class 1 Handicap (THE SHIRLEY WHITE CUP) - 1350m

13 September 2023 - 14:53



Track Rating: Good 4, Weather: Fine, Rail Position: +7.5m Entire Course

Section Field		5				Overall 1:19.90 (0:10.93)	1200m 1:08.97 (0:10.63)	1000m 0:58.34 (0:11.62)	800m 0:46.72 (0:12.21)	600m 0:34.51 (0:11.58)	400m 0:22.93 (0:11.10)	Last 600m 0:34.51	
Rank	TAB	B Horse/Jockey	Barrier	Top Speed [km/h]	Fastest Section								Distance Travelled [m]
1	6	MAID TO FIT	1	67.6	0:10.85	1:19.90 [1]	1:08.76 [4]	0:57.85 [4]	0:46.22 [5]	0:33.81 [6]	0:22.58 [3]	0:33.81	
		James Orman		400m	400m	(0:11.14)	(0:10.91)	(0:11.63)	(0:12.41)	(0:11.23)	(0:10.85)		
2	7	LI'L WONDER	6	69.0	0:10.63	1:19.91 [2]	1:08.98 [1]	0:58.35 [1]	0:46.73 [1]	0:34.52 [1]	0:22.94 [1]	0:34.52	-6
		Cejay Graham		1200m	1200m	(0:10.93)	(0:10.63)	(0:11.62)	(0:12.21)	(0:11.58)	(0:11.10)		
3	10	WISH I HAD	12	67.5	0:10.87	1:19.98 [3]	1:08.41 [8]	0:57.48 [7]	0:46.20 [7]	0:33.85 [7]	0:22.58 [5]	0:33.85	-1
		Samantha Collett		1200m	400m	(0:11.57)	(0:10.93)	(0:11.28)	(0:12.35)	(0:11.27)	(0:10.87)		
4	2	NEOCLASSICISM	5	68.0	0:10.67	1:20.35 [4]	1:09.34 [2]	0:58.67 [2]	0:47.04 [2]	0:34.80 [2]	0:23.37 [2]	0:34.80	-3
		Blake Spriggs		Overall	1200m	(0:11.01)	(0:10.67)	(0:11.63)	(0:12.24)	(0:11.43)	(0:11.14)		
5	8	FAIRWAY CHOICE	3	67.2	0:10.86	1:20.37 [5]	1:08.94 [5]	0:58.08 [6]	0:46.66 [6]	0:34.37 [5]	0:22.81 [7]	0:34.37	+4
		Bailey Wheeler		1200m	1200m	(0:11.43)	(0:10.86)	(0:11.42)	(0:12.29)	(0:11.56)	(0:10.97)		
6	3	JACKSON ON TIME	4	68.6	0:10.68	1:20.39 [6]	1:09.31 [3]	0:58.63 [3]	0:46.85 [3]	0:34.56 [3]	0:23.07 [3]	0:34.56	-4
		Ryan Wiggins		1200m	1200m	(0:11.08)	(0:10.68)	(0:11.78)	(0:12.29)	(0:11.49)	(0:11.08)		
7	1	HEADLOCK	2	68.4	0:10.61	1:20.64 [7]	1:09.18 [6]	0:58.57 [5]	0:47.03 [4]	0:34.77 [4]	0:23.21 [6]	0:34.77	-1
		Angela Jones		1200m	1200m	(0:11.46)	(0:10.61)	(0:11.54)	(0:12.26)	(0:11.56)	(0:11.23)		
8	12	JESTER STATEMENT	8	66.7	0:10.99	1:20.71 [8]	1:08.94 [9]	0:57.95 [9]	0:46.58 [9]	0:34.22 [9]	0:22.95 [8]	0:34.22	-4
		Karl Zechner		1200m	1200m	(0:11.77)	(0:10.99)	(0:11.37)	(0:12.36)	(0:11.27)	(0:11.05)		
9	11	SHOWDRA	7	67.6	0:10.99	1:20.93 [9]	1:09.37 [7]	0:58.38 [8]	0:46.81 [8]	0:34.50 [8]	0:23.05 [9]	0:34.50	+0
		Kyle Wilson-Taylor		1200m	1200m	(0:11.56)	(0:10.99)	(0:11.57)	(0:12.31)	(0:11.45)	(0:11.29)		

Scratched: Fighting Idol (#9), Daring Diego (#5), Northern Pride (#4)

Report Created: Wed 13 September 2023 15:33 G (Note: Timing is based on position data)

[] Ranking at each section and finish .:-..- No data available at this section

NA

No data available at this section. No data available

SCN Saddle cloth number
DNF Did not finish
DNT Did not track





# Race 4: TURNER FREEMAN LAWYERS Class 1 Handicap (THE SHIRLEY WHITE CUP) - 1350m

13 September 2023 - 14:53



Track Rating: Good 4, Weather: Fine, Rail Position: +7.5m Entire Course

Section	200m	Last 600m
Field Times	0:11.83	0:34.51
	(0:11.83)	

						,			
Rank	TAE	3 Horse/Jockey	Barrier	Top Speed [km/h]	Fastest Section		Margin		Distance Travelled [m]
1	6	MAID TO FIT	1	67.6	0:10.85	0:11.73 [3]	1:19.90	0:33.81	
		James Orman		400m	400m	(0:11.73)			
2	7	LI'L WONDER	6	69.0	0:10.63	0:11.84 [1]	0.08L	0:34.52	-6
		Cejay Graham		1200m	1200m	(0:11.84)			
3	10	WISH I HAD	12	67.5	0:10.87	0:11.71 [4]	0.48L	0:33.85	-1
		Samantha Collett		1200m	400m	(0:11.71)			
4	2	NEOCLASSICISM	5	68.0	0:10.67	0:12.23 [2]	2.66L	0:34.80	-3
		Blake Spriggs		Overall	1200m	(0:12.23)			
5	8	FAIRWAY CHOICE	3	67.2	0:10.86	0:11.84 [6]	2.73L	0:34.37	+4
		Bailey Wheeler		1200m	1200m	(0:11.84)			
6	3	JACKSON ON TIME	4	68.6	0:10.68	0:11.99 [5]	2.86L	0:34.56	-4
		Ryan Wiggins		1200m	1200m	(0:11.99)			
7	1	HEADLOCK	2	68.4	0:10.61	0:11.98 [7]	4.35L	0:34.77	-1
		Angela Jones		1200m	1200m	(0:11.98)			
8	12	JESTER STATEMENT	8	66.7	0:10.99	0:11.90 [8]	4.74L	0:34.22	-4
		Karl Zechner		1200m	1200m	(0:11.90)			
9	11	SHOWDRA	7	67.6	0:10.99	0:11.76 [9]	6.04L	0:34.50	+0
		Kyle Wilson-Taylor		1200m	1200m	(0:11.76)			

Scratched: Fighting Idol (#9), Daring Diego (#5), Northern Pride (#4)

Report Created: Wed 13 September 2023 15:33 G (Note: Timing is based on position data)

[] Ranking at each section and finish
---- No data available at this section

NA

No data available at this section No data available SCN Saddle cloth number
DNF Did not finish
DNT Did not track





Horse/Jockey Name	Maid To Fit				
Final Rank	1				
Fastest Section Time (Section)	0:10.85 (400m)				
Top Speed [km/h] (Section)	67.6 (400m)				
Race State	Finished				



### Race 4: TURNER FREEMAN LAWYERS Class 1 Handicap (THE SHIRLEY WHITE CUP) - 1350m

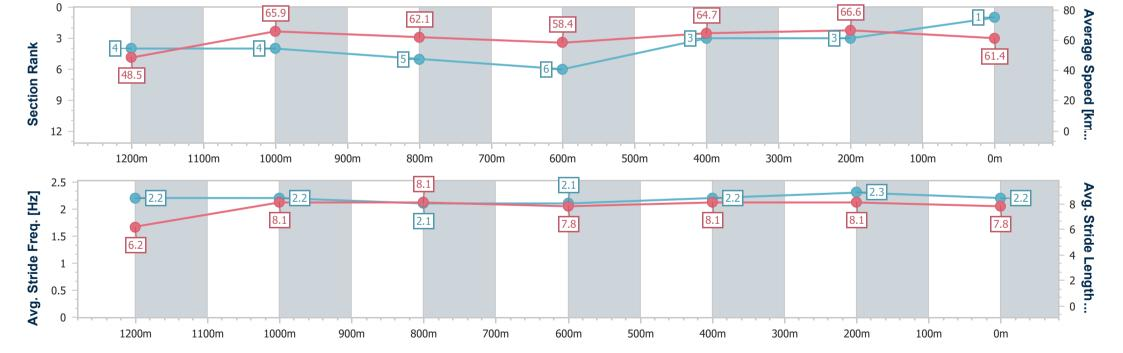


13 September 2023 - 14:53

RACING CLUB

Track Rating: Good 4, Weather: Fine, Rail Position: +7.5m Entire Course

Section	Overall	1200m	1000m	800m	600m	400m	200m	
Section Times	1:19.90 [1] (0:11.14)	1:08.76 [4] (0:10.91)	0:57.85 [4] (0:11.63)	0:46.22 [5] (0:12.41)	0:33.81 [6] (0:11.23)	0:22.58 [3] (0:10.85)	0:11.73 [3] (0:11.73)	
Average Speed [km/h]	48.5	65.9	62.1	58.4	64.7	66.6	61.4	
Top Speed [km/h]	65.6	66.8	65.6	61.1	66.5	67.6	66.6	
Avg. Dist. to Rail [m]	1.4	0.2	0.5	1.2	1.5	2.2	2.2	
Avg. Stride Freq. [Hz]	2.2	2.2	2.1	2.1	2.2	2.3	2.2	
Avg. Stride Length [m]	6.2	8.1	8.1	7.8	8.1	8.1	7.8	



Report Created: Wed 13 September 2023 15:33 GMT+10

[] Ranking at each section and finish

No data available at this section -0----

No data available NA



Page 3/11



Horse/Jockey Name	Li'l Wonder
Final Rank	2
Fastest Section Time (Section)	0:10.63 (1200m)
Top Speed [km/h] (Section)	69.0 (1200m)
Race State	Finished

900m

800m

700m



#### Doomben QLD Professional

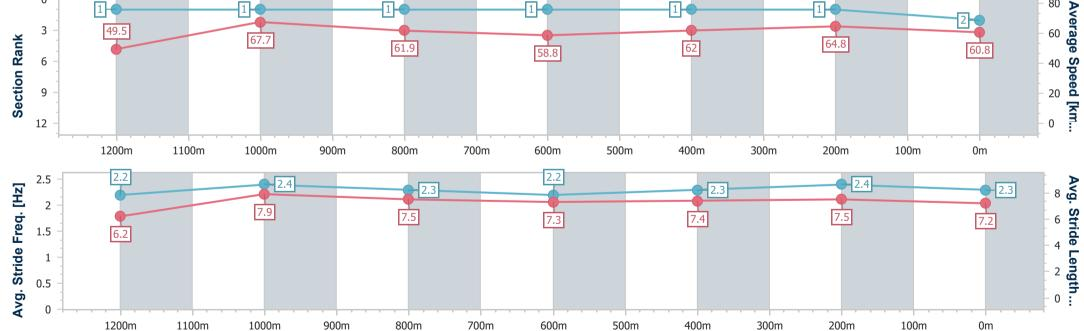
### Race 4: TURNER FREEMAN LAWYERS Class 1 Handicap (THE SHIRLEY WHITE CUP) - 1350m

BRISBANE

13 September 2023 - 14:53

ack Rating: Good 4, Weather: Fine, Rail Position: +7.5m Entire	RACING CLUB
Course	





600m

Report Created: Wed 13 September 2023 15:33 GMT+10

1100m

[] Ranking at each section and finish

No data available at this section -:----

NA No data available



0m

Page 4/11

100m



Avg. Stride Length [m]

5.8

7.1

Horse/Jockey Name	Wish I Had				
Final Rank	3				
	_				
Fastest Section Time (Section)	0:10.87 (400m)				
Top Speed [km/h] (Section)	67.5 (1200m)				
Race State	Finished				

7.0

6.7

6.9



6.7

### Doomben QLD Professional

# Race 4: TURNER FREEMAN LAWYERS Class 1 Handicap (THE SHIRLEY WHITE CUP) - 1350m

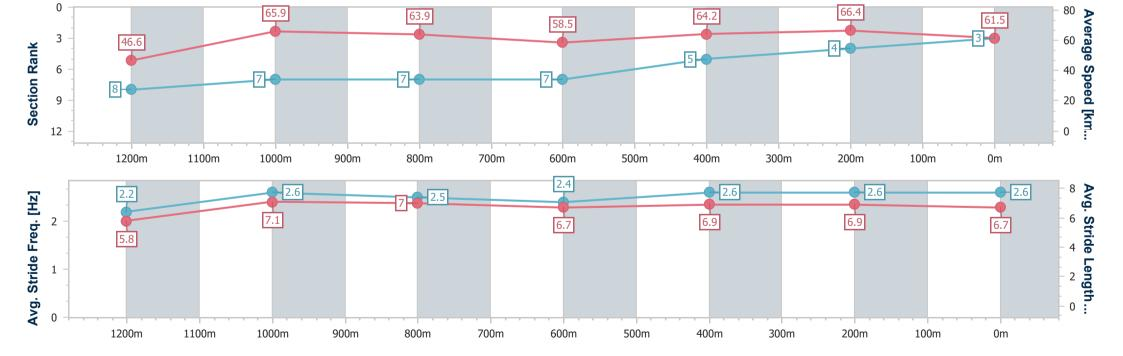


13 September 2023 - 14:53

Track Rating: Good 4, Weather: Fine, Rail Position: +7.5m Entire RACING CLUB
Course

Section	Overall	1200m	1000m	800m	600m	400m	200m
Section Times	1:19.98 [3] (0:11.57)	1:08.41 [8] (0:10.93)	0:57.48 [7] (0:11.28)	0:46.20 [7] (0:12.35)	0:33.85 [7] (0:11.27)	0:22.58 [5] (0:10.87)	0:11.71 [4] (0:11.71)
Average Speed [km/h]	46.6	65.9	63.9	58.5	64.2	66.4	61.5
Top Speed [km/h]	63.8	67.5	67.1	60.0	66.5	67.4	65.7
Avg. Dist. to Rail [m]	5.4	1.2	0.4	0.8	0.9	3.5	4.4
Avg. Stride Freq. [Hz]	2.2	2.6	2.5	2.4	2.6	2.6	2.6

6.9



Report Created: Wed 13 September 2023 15:33 GMT+10

[] Ranking at each section and finish

-:--- No data available at this section

NA No data available



Page 5/11



Horse/Jockey Name	Neoclassicism
Final Rank	4
Fastest Section Time (Section)	0:10.67 (1200m)
Top Speed [km/h] (Section)	68.0 (Overall)
Race State	Finished



# Race 4: TURNER FREEMAN LAWYERS Class 1 Handicap (THE SHIRLEY WHITE CUP) - 1350m

13 September 2023 - 14:53

Track Rating: Good 4, Weather: Fine, Rail Position: +7.5m Entire  $\overline{R\ A\ C\ I}$  Course

BRISBANE RACING CLUB

Section	Overall	1200m	1000m	800m	600m	400m	200m
Section Times	1:20.35 [4] (0:11.01)	1:09.34 [2] (0:10.67)	0:58.67 [2] (0:11.63)	0:47.04 [2] (0:12.24)	0:34.80 [2] (0:11.43)	0:23.37 [2] (0:11.14)	0:12.23 [2] (0:12.23)
Average Speed [km/h]	49.1	67.4	62.2	58.9	62.9	64.6	58.8
Top Speed [km/h]	68.0	67.9	67.0	60.8	64.9	65.9	63.1
Avg. Dist. to Rail [m]	4.6	2.2	1.4	0.4	0.5	0.8	0.5
Avg. Stride Freq. [Hz]	2.3	2.5	2.3	2.3	2.3	2.4	2.3
Avg. Stride Length [m]	6.0	7.5	7.4	7.2	7.4	7.5	7.2



Report Created: Wed 13 September 2023 15:33 GMT+10

[] Ranking at each section and finish

-:--- No data available at this section

NA No data available



Page 6/11



Horse/Jockey Name	Fairway Choice
Final Rank	5
Fastest Section Time (Section)	0:10.86 (1200m)
Top Speed [km/h] (Section)	67.2 (1200m)
Pace State	Finished



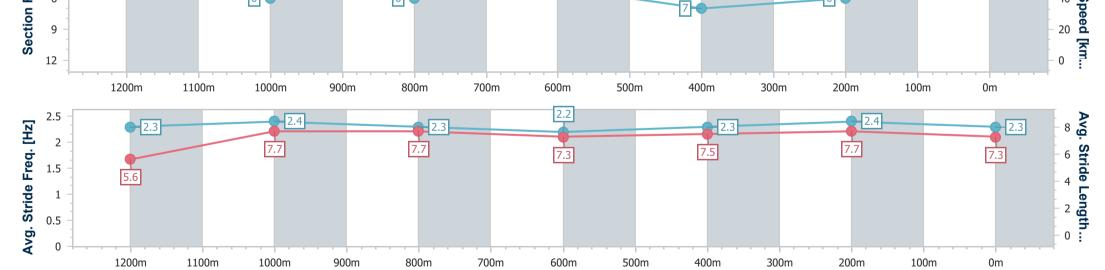
# Race 4: TURNER FREEMAN LAWYERS Class 1 Handicap (THE SHIRLEY WHITE CUP) - 1350m

13 September 2023 - 14:53

Track Rating: Good 4, Weather: Fine, Rail Position: +7.5m Entire
Course

BRISBANE RACING CLUB

									Course		
Section	Overall	1200m	1000m	800m	600m	400m	200m				
Section Times	1:20.37 [5] (0:11.43)	1:08.94 [5] (0:10.86)	0:58.08 [6] (0:11.42)	0:46.66 [6] (0:12.29)	0:34.37 [5] (0:11.56)	0:22.81 [7] (0:10.97)	0:11.84 [6] (0:11.84)				
Average Speed [km/h]	47.3	66.3	63.2	59.2	63.6	66.0	60.9				
Top Speed [km/h]	65.7	67.2	66.3	62.1	65.4	66.6	64.4				
Avg. Dist. to Rail [m]	2.3	0.5	1.0	2.1	3.4	5.0	6.0				
Avg. Stride Freq. [Hz]	2.3	2.4	2.3	2.2	2.3	2.4	2.3				
Avg. Stride Length [m]	5.6	7.7	7.7	7.3	7.5	7.7	7.3				
3 47.3 5		66.3		63.2		59.2		63.6	66	60.9	80 Average Sp - 40 Sp



Report Created: Wed 13 September 2023 15:33 GMT+10

[] Ranking at each section and finish

-:--- No data available at this section

NA No data available



Page 7/11



Horse/Jockey Name	Jackson On Time
Final Rank	6
Fastest Section Time (Section)	0:10.68 (1200m)
Top Speed [km/h] (Section)	68.6 (1200m)
Race State	Finished



# Race 4: TURNER FREEMAN LAWYERS Class 1 Handicap (THE SHIRLEY WHITE CUP) - 1350m

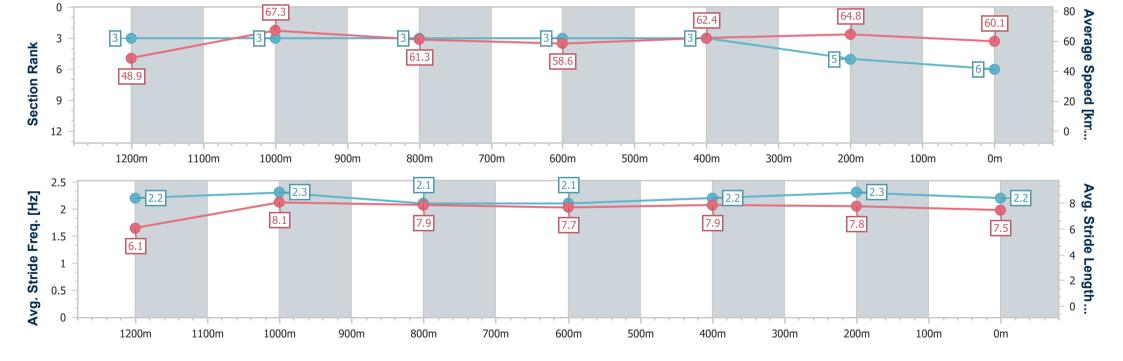
RDICRANE

13 September 2023 - 14:53

Track Rating: Good 4, Weather: Fine, Rail Position: +7.5m Entire Course

	D	1	I	J	D	Λ	IN	Ľ
m Entire	R	A C	CI	Ν	G	С	LU	J B

Section	Overall	1200m	1000m	800m	600m	400m	200m			
Section Times	1:20.39 [6] (0:11.08)	1:09.31 [3] (0:10.68)	0:58.63 [3] (0:11.78)	0:46.85 [3] (0:12.29)	0:34.56 [3] (0:11.49)	0:23.07 [3] (0:11.08)	0:11.99 [5] (0:11.99)			
Average Speed [km/h]	48.9	67.3	61.3	58.6	62.4	64.8	60.1			
Top Speed [km/h]	67.6	68.6	64.9	60.3	64.2	66.2	63.5			
Avg. Dist. to Rail [m]	3.7	0.4	0.6	0.4	1.0	1.3	3.4			
Avg. Stride Freq. [Hz]	2.2	2.3	2.1	2.1	2.2	2.3	2.2			
Avg. Stride Length [m]	6.1	8.1	7.9	7.7	7.9	7.8	7.5			



Report Created: Wed 13 September 2023 15:33 GMT+10

[] Ranking at each section and finish

-:--- No data available at this section

NA No data available



Page 8/11



Horse/Jockey Name	Headlock
Final Rank	7
Fastest Section Time (Section)	0:10.61 (1200m)
Top Speed [km/h] (Section)	68.4 (1200m)
Race State	Finished



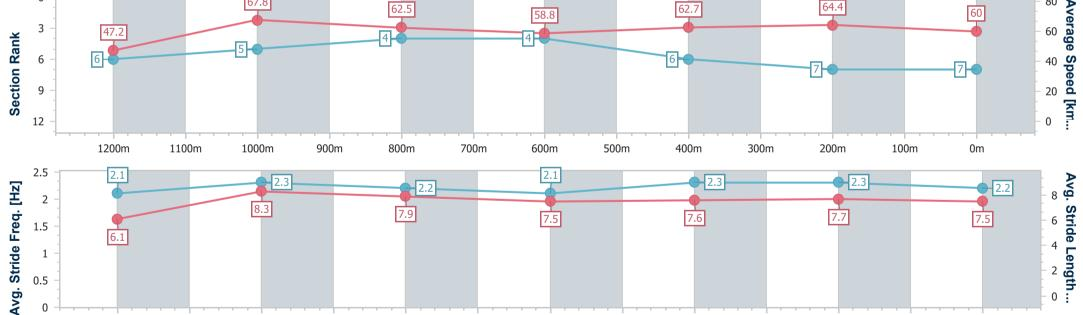
### Race 4: TURNER FREEMAN LAWYERS Class 1 Handicap (THE SHIRLEY WHITE CUP) - 1350m

RPICRANIE

Track Course

13 September 2023 - 14:53	DKISDKINL
Rating: Good 4, Weather: Fine, Rail Position: +7.5m Entire	RACING CLUB

Section	Overall	1200m	1000m	800m	600m	400m	200m				
Section Times	1:20.64 [7] (0:11.46)	1:09.18 [6] (0:10.61)	0:58.57 [5] (0:11.54)	0:47.03 [4] (0:12.26)	0:34.77 [4] (0:11.56)	0:23.21 [6] (0:11.23)	0:11.98 [7] (0:11.98)				
Average Speed [km/h]	47.2	67.8	62.5	58.8	62.7	64.4	60.0				
Top Speed [km/h]	65.8	68.4	66.8	60.5	64.7	65.4	63.5				
Avg. Dist. to Rail [m]	2.7	1.1	0.5	0.3	1.3	3.3	4.2				
Avg. Stride Freq. [Hz]	2.1	2.3	2.2	2.1	2.3	2.3	2.2				
Avg. Stride Length [m]	6.1	8.3	7.9	7.5	7.6	7.7	7.5				
0											
0		67.8		62.5		58.8		62.7	64.4	60	



600m

500m

400m

300m

200m

Report Created: Wed 13 September 2023 15:33 GMT+10

1100m

1000m

900m

800m

700m

[] Ranking at each section and finish

No data available at this section -:----

1200m

No data available NA



0m

Page 9/11

100m



Horse/Jockey Name	Jester Statement
Final Rank	8
Fastest Section Time (Section)	0:10.99 (1200m)
Top Speed [km/h] (Section)	66.7 (1200m)
Paca Stata	Finished



# Race 4: TURNER FREEMAN LAWYERS Class 1 Handicap (THE SHIRLEY WHITE CUP) - 1350m



13 September 2023 - 14:53

Track Rating: Good 4, Weather: Fine, Rail Position: +7.5m Entire Course

RACING CLUB

										Course			
Section	Overall	1200m	1000m	800m	600m	400m	200m						
Section Times	1:20.71 [8] (0:11.77)	1:08.94 [9] (0:10.99)	0:57.95 [9] (0:11.37)	0:46.58 [9] (0:12.36)	0:34.22 [9] (0:11.27)	0:22.95 [8] (0:11.05)	0:11.90 [8] (0:11.90)						
Average Speed [km/h]	45.9	65.5	63.6	58.2	63.7	65.2	60.5						
Top Speed [km/h]	63.8	66.7	66.6	61.3	65.0	65.9	63.1						
Avg. Dist. to Rail [m]	6.1	1.9	1.9	0.5	0.4	0.9	1.9						
Avg. Stride Freq. [Hz]	2.2	2.3	2.2	2.1	2.3	2.3	2.2						
vg. Stride Length [m]	5.9	7.9	7.8	7.6	7.8	7.9	7.7						
0 3 - 45.9 6 - 9 - 9		9		9		9		8		8		8	- 80 - 60 - 40 - 20
1200m	1100m	1000m	900m	800m	700m	600m	500m	400m	300m	200m	100m	0m	
2.5 2 1.5 1 0.5		7.9		7.8		7.6		7.8		7.9		7.7	- 8 - 6 - 4 - 2
0 1200m	1100m	1000m	900m	800m	700m	600m	500m	400m	300m	200m	100m	0m	

Report Created: Wed 13 September 2023 15:33 GMT+10

[] Ranking at each section and finish

-:--- No data available at this section

NA No data available





Horse/Jockey Name	Showdra
Final Rank	9
Fastest Section Time (Section)	0:10.99 (1200m)
Top Speed [km/h] (Section)	67.6 (1200m)
Race State	Finished



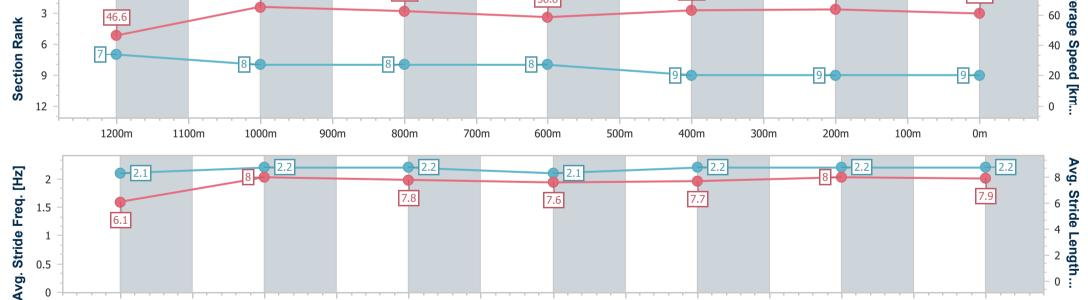
# Race 4: TURNER FREEMAN LAWYERS Class 1 Handicap (THE SHIRLEY WHITE CUP) - 1350m

13 September 2023 - 14:53

Track Rating: Good 4, Weather: Fine, Rail Position: +7.5m Entire Course

BRISBANE RACING CLUB

Section	Overall	1200m	1000m	800m	600m	400m	200m				
Section Times	1:20.93 [9] (0:11.56)	1:09.37 [7] (0:10.99)	0:58.38 [8] (0:11.57)	0:46.81 [8] (0:12.31)	0:34.50 [8] (0:11.45)	0:23.05 [9] (0:11.29)	0:11.76 [9] (0:11.76)				
Average Speed [km/h]	46.6	65.6	62.8	58.8	63.3	63.9	61.2				
Top Speed [km/h]	62.8	67.6	67.1	62.3	64.6	65.0	63.3				
Avg. Dist. to Rail [m]	5.4	2.4	2.8	1.3	0.9	1.7	3.1				
Avg. Stride Freq. [Hz]	2.1	2.2	2.2	2.1	2.2	2.2	2.2				
Avg. Stride Length [m]	6.1	8.0	7.8	7.6	7.7	8.0	7.9				
0											- 00
3		65.6		62.8		58.8		63.3	63.9	61.2	80 Aver



600m

500m

400m

300m

200m

Report Created: Wed 13 September 2023 15:33 GMT+10

1100m

1000m

900m

800m

700m

[] Ranking at each section and finish

-:--- No data available at this section

1200m

NA No data available



0m

100m