

Race 4: Alder Constructions BenchMark 58 Handicap - 1200m

14 October 2023 - 14:55



Track Rating: Synthetic, Weather: Fine, Rail Position: True

Section Field		5				Overall 1:10.62 (0:13.42)	1000m 0:57.20 (0:11.10)	800m 0:46.10 (0:11.09)	600m 0:35.01 (0:11.19)	400m 0:23.82 (0:11.53)	200m 0:12.29 (0:12.29)		Last 600m 0:35.01	
Rank	TAE	B Horse/Jockey	Barrier	Top Speed [km/h]	Fastest Section							Margin		Distance Travelled [m]
1	2	DATA PATCH	10	66.8	0:11.09	1:10.62 [1]	0:57.20 [1]	0:46.10 [1]	0:35.01 [1]	0:23.82 [1]	0:12.29 [1]	1:10.62	0:35.01	
		Emily Lang		1000m	800m	(0:13.42)	(0:11.10)	(0:11.09)	(0:11.19)	(0:11.53)	(0:12.29)			
2	4	ALMIGHTY RISING	4	67.4	0:10.96	1:11.26 [2]	0:57.14 [8]	0:46.18 [8]	0:35.14 [6]	0:23.85 [7]	0:12.23 [4]	3.8L	0:35.14	+1
		Michael Cahill		1000m	1000m	(0:14.12)	(0:10.96)	(0:11.04)	(0:11.29)	(0:11.62)	(0:12.23)			
3	10	SHOTGUN DIVA	2	66.4	0:11.14	1:11.38 [3]	0:57.91 [2]	0:46.77 [2]	0:35.54 [4]	0:24.36 [2]	0:12.49 [2]	4.3L	0:35.54	-3
		Girish Goomany		Overall	1000m	(0:13.47)	(0:11.14)	(0:11.23)	(0:11.18)	(0:11.87)	(0:12.49)			
4	1	ASTERN MAGIC	6	67.0	0:11.01	1:11.42 [4]	0:57.76 [3]	0:46.75 [4]	0:35.63 [3]	0:24.35 [3]	0:12.48 [3]	4.5L	0:35.63	+4
		Jasper Franklin		1000m	1000m	(0:13.66)	(0:11.01)	(0:11.12)	(0:11.28)	(0:11.87)	(0:12.48)			
5	9	MILLIFFE	5	66.6	0:11.10	1:11.72 [5]	0:57.88 [6]	0:46.78 [6]	0:35.59 [7]	0:24.29 [8]	0:12.61 [6]	6.3L	0:35.59	+7
		Stacey Callow		Overall	1000m	(0:13.84)	(0:11.10)	(0:11.19)	(0:11.30)	(0:11.68)	(0:12.61)			
6	3	SHINSHINTO	8	67.1	0:10.90	1:11.75 [6]	0:58.04 [4]	0:47.14 [3]	0:35.99 [2]	0:24.63 [4]	0:12.72 [5]	6.4L	0:35.99	+6
		Jag Guthmann-Chester		1000m	1000m	(0:13.71)	(0:10.90)	(0:11.15)	(0:11.36)	(0:11.91)	(0:12.72)			
7	7	ARCHER'S GAME	3	67.4	0:11.03	1:11.87 [7]	0:58.09 [5]	0:47.06 [5]	0:35.93 [5]	0:24.51 [5]	0:12.48 [8]	6.9L	0:35.93	-3
		Jai Williams		1000m	1000m	(0:13.78)	(0:11.03)	(0:11.13)	(0:11.42)	(0:12.03)	(0:12.48)			
8	8	GHOST HUNTER	9	68.0	0:11.02	1:12.31 [8]	0:58.36 [7]	0:47.34 [7]	0:36.14 [8]	0:24.92 [6]	0:13.05 [7]	9.4L	0:36.14	+10
		Wanderson D'Avila		600m	1000m	(0:13.95)	(0:11.02)	(0:11.20)	(0:11.22)	(0:11.87)	(0:13.05)			

Scratched: Freedom Avenue (#5), Affinity Flyer (#6)

Report Created: Sat 14 October 2023 15:42 GMT+1 (Note: Timing is based on position data)

- [] Ranking at each section and finish
- -:--- No data available at this section

NA No data available

SCN Saddle cloth number DNF Did not finish

DNT Did not track



Page 1/9

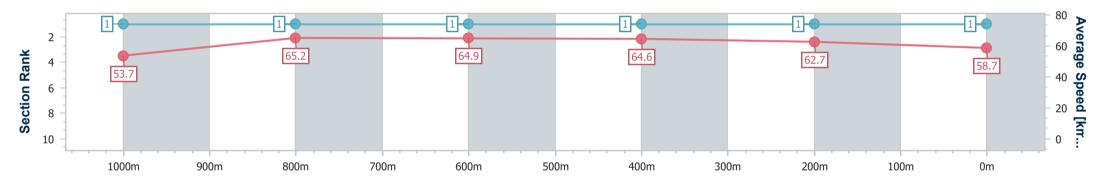
Horse/Jockey Name	Data Patch
Final Rank	1
Fastest Section Time (Section)	0:11.09 (800m)
Top Speed [km/h] (Section)	66.8 (1000m)
Race State	Finished

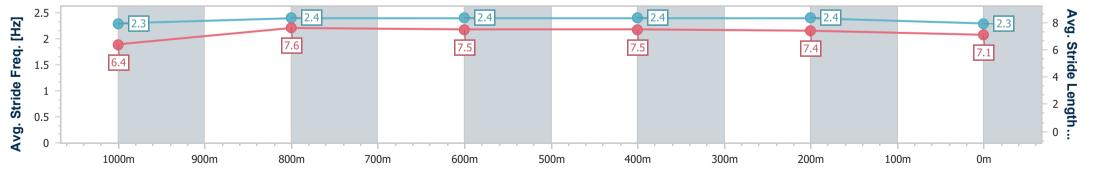
Race 4: Alder Constructions BenchMark 58 Handicap - 1200m



14 October 2023 - 14:55 Track Rating: Synthetic, Weather: Fine, Rail Position: True

Section	Overall	1000m	800m	600m	400m	200m				
Section Times	1:10.62 [1] (0:13.42)	0:57.20 [1] (0:11.10)	0:46.10 [1] (0:11.09)	0:35.01 [1] (0:11.19)	0:23.82 [1] (0:11.53)	0:12.29 [1] (0:12.29)				
Average Speed [km/h]	53.7	65.2	64.9	64.6	62.7	58.7				
Top Speed [km/h]	66.1	66.8	66.1	66.2	64.7	61.2				
Avg. Dist. to Rail [m]	4.4	1.0	0.6	1.1	2.2	2.8				
Avg. Stride Freq. [Hz]	2.3	2.4	2.4	2.4	2.4	2.3				
Avg. Stride Length [m]	6.4	7.6	7.5	7.5	7.4	7.1				





Report Created: Sat 14 October 2023 15:42 GMT+10

[] Ranking at each section and finish

-:--- No data available at this section

NA No data available



Page 2/9

Horse/Jockey Name	Almighty Rising
Final Rank	2
Fastest Section Time (Section)	0:10.96 (1000m)
Top Speed [km/h] (Section)	67.4 (1000m)
Race State	Finished

Race 4: Alder Constructions BenchMark 58 Handicap - 1200m



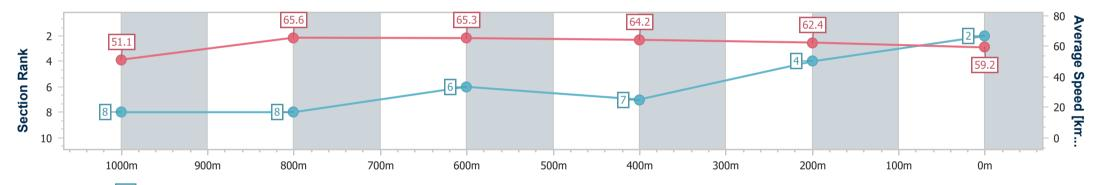
Page 3/9

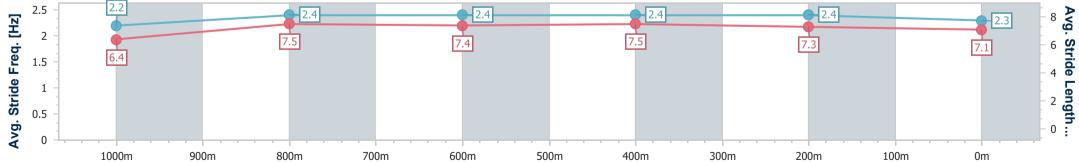
TRIPLESDATA

data processed by

14 October 2023 - 14:55 Track Rating: Synthetic, Weather: Fine, Rail Position: True

Section	Overall	1000m	800m	600m	400m	200m				
Section Times	1:11.26 [2] (0:14.12)	0:57.14 [8] (0:10.96)	0:46.18 [8] (0:11.04)	0:35.14 [6] (0:11.29)	0:23.85 [7] (0:11.62)	0:12.23 [4] (0:12.23)				
Average Speed [km/h]	51.1	65.6	65.3	64.2	62.4	59.2				
Top Speed [km/h]	66.8	67.4	66.5	66.0	63.5	61.1				
Avg. Dist. to Rail [m]	1.4	0.2	0.6	1.8	2.4	3.3				
Avg. Stride Freq. [Hz]	2.2	2.4	2.4	2.4	2.4	2.3				
Avg. Stride Length [m]	6.4	7.5	7.4	7.5	7.3	7.1				





Report Created: Sat 14 October 2023 15:42 GMT+10

[] Ranking at each section and finish

-:--- No data available at this section

NA No data available

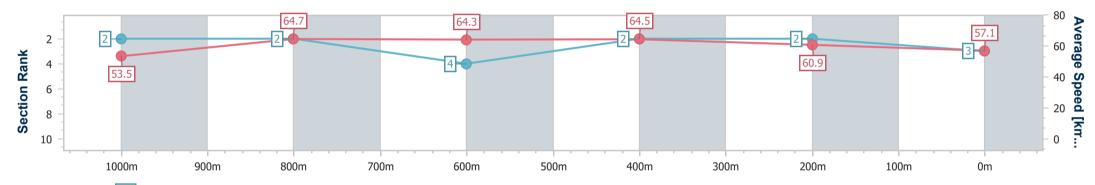
Horse/Jockey Name	Shotgun Diva
Final Rank	3
Fastest Section Time (Section)	0:11.14 (1000m)
Гор Speed [km/h] (Section)	66.4 (Overall)
Race State	Finished

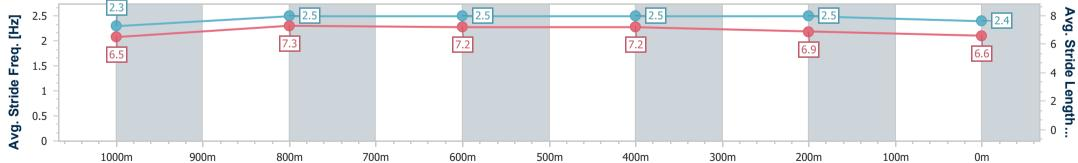
Race 4: Alder Constructions BenchMark 58 Handicap - 1200m



14 October 2023 - 14:55 Track Rating: Synthetic, Weather: Fine, Rail Position: True

Section	Overall	1000m	800m	600m	400m	200m				
Section Times	1:11.38 [3] (0:13.47)	0:57.91 [2] (0:11.14)	0:46.77 [2] (0:11.23)	0:35.54 [4] (0:11.18)	0:24.36 [2] (0:11.87)	0:12.49 [2] (0:12.49)				
Average Speed [km/h]	53.5	64.7	64.3	64.5	60.9	57.1				
Top Speed [km/h]	66.4	65.9	65.4	66.0	61.8	59.9				
Avg. Dist. to Rail [m]	0.7	0.4	0.9	0.9	1.4	2.2				
Avg. Stride Freq. [Hz]	2.3	2.5	2.5	2.5	2.5	2.4				
Avg. Stride Length [m]	6.5	7.3	7.2	7.2	6.9	6.6				





Report Created: Sat 14 October 2023 15:42 GMT+10

[] Ranking at each section and finish

-:--- No data available at this section

NA No data available



Page 4/9

E

Т

Horse/Jockey Name	Astern Magic
Final Rank	4
Fastest Section Time (Section)	0:11.01 (1000m)
Top Speed [km/h] (Section)	67.0 (1000m)
Race State	Finished

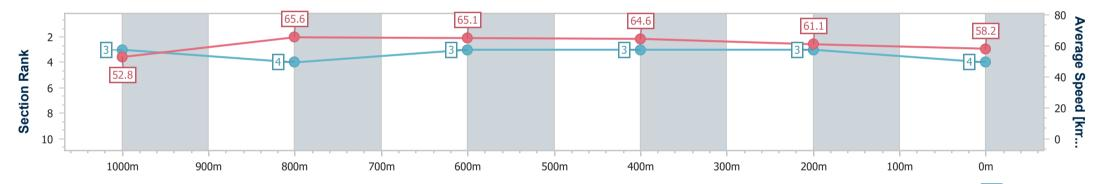
Aquis Park Gold Coast Poly QLD Professional

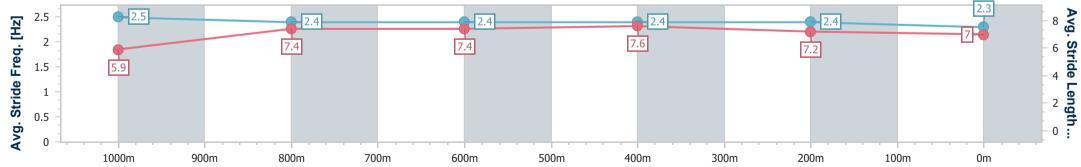
Race 4: Alder Constructions BenchMark 58 Handicap - 1200m



14 October 2023 - 14:55 Track Rating: Synthetic, Weather: Fine, Rail Position: True

Section	Overall	1000m	800m	600m	400m	200m				
Section Times	1:11.42 [4] (0:13.66)	0:57.76 [3] (0:11.01)	0:46.75 [4] (0:11.12)	0:35.63 [3] (0:11.28)	0:24.35 [3] (0:11.87)	0:12.48 [3] (0:12.48)				
Average Speed [km/h]	52.8	65.6	65.1	64.6	61.1	58.2				
Top Speed [km/h]	65.6	67.0	65.7	65.9	63.1	60.7				
Avg. Dist. to Rail [m]	2.8	0.9	1.2	2.3	5.2	6.8				
Avg. Stride Freq. [Hz]	2.5	2.4	2.4	2.4	2.4	2.3				
Avg. Stride Length [m]	5.9	7.4	7.4	7.6	7.2	7.0				





Report Created: Sat 14 October 2023 15:42 GMT+10

[] Ranking at each section and finish

-:--- No data available at this section

NA No data available



Page 5/9

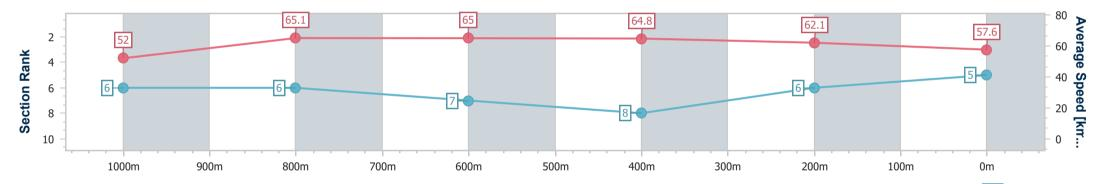
Horse/Jockey Name	Milliffe
Final Rank	5
Fastest Section Time (Section)	0:11.10 (1000m)
Top Speed [km/h] (Section)	66.6 (Overall)
Race State	Finished

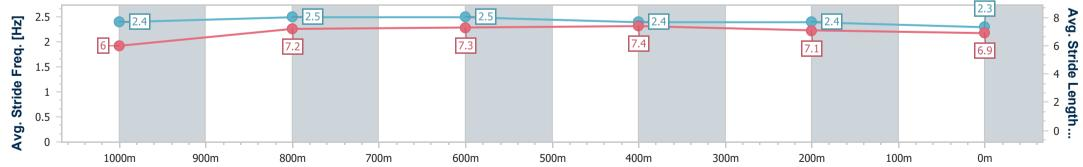
Race 4: Alder Constructions BenchMark 58 Handicap - 1200m



14 October 2023 - 14:55 Track Rating: Synthetic, Weather: Fine, Rail Position: True

Section	Overall	1000m	800m	600m	400m	200m				
Section Times	1:11.72 [5] (0:13.84)	0:57.88 [6] (0:11.10)	0:46.78 [6] (0:11.19)	0:35.59 [7] (0:11.30)	0:24.29 [8] (0:11.68)	0:12.61 [6] (0:12.61)				
Average Speed [km/h]	52.0	65.1	65.0	64.8	62.1	57.6				
Top Speed [km/h]	66.6	66.6	65.9	66.3	64.2	59.8				
Avg. Dist. to Rail [m]	2.7	1.2	2.1	3.3	3.5	4.8				
Avg. Stride Freq. [Hz]	2.4	2.5	2.5	2.4	2.4	2.3				
Avg. Stride Length [m]	6.0	7.2	7.3	7.4	7.1	6.9				





Report Created: Sat 14 October 2023 15:42 GMT+10

[] Ranking at each section and finish

-:--- No data available at this section

NA No data available



Page 6/9

Horse/Jockey Name	Shinshinto
Final Rank	6
Fastest Section Time (Section)	0:10.90 (1000m)
Top Speed [km/h] (Section)	67.1 (1000m)
Race State	Finished

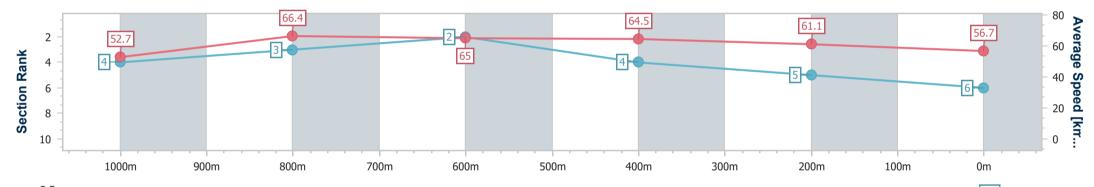


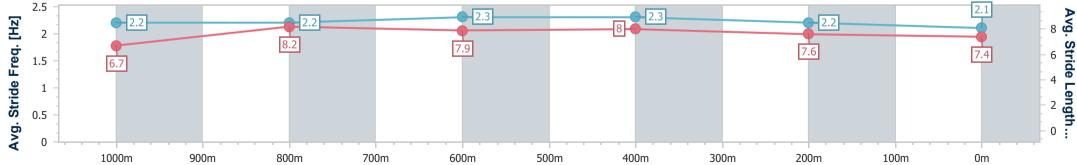
Race 4: Alder Constructions BenchMark 58 Handicap - 1200m



14 October 2023 - 14:55 Track Rating: Synthetic, Weather: Fine, Rail Position: True

Section	Overall	1000m	800m	600m	400m	200m				
Section Times	1:11.75 [6] (0:13.71)	0:58.04 [4] (0:10.90)	0:47.14 [3] (0:11.15)	0:35.99 [2] (0:11.36)	0:24.63 [4] (0:11.91)	0:12.72 [5] (0:12.72)				
Average Speed [km/h]	52.7	66.4	65.0	64.5	61.1	56.7				
Top Speed [km/h]	65.9	67.1	65.7	65.7	62.2	59.3				
Avg. Dist. to Rail [m]	4.5	1.8	1.6	3.4	6.5	9.2				
Avg. Stride Freq. [Hz]	2.2	2.2	2.3	2.3	2.2	2.1				
Avg. Stride Length [m]	6.7	8.2	7.9	8.0	7.6	7.4				





Report Created: Sat 14 October 2023 15:42 GMT+10

[] Ranking at each section and finish

-:--- No data available at this section

NA No data available



Page 7/9

Horse/Jockey Name	Archer's Game
Final Rank	7
Fastest Section Time (Section)	0:11.03 (1000m)
Top Speed [km/h] (Section)	67.4 (1000m)
Race State	Finished

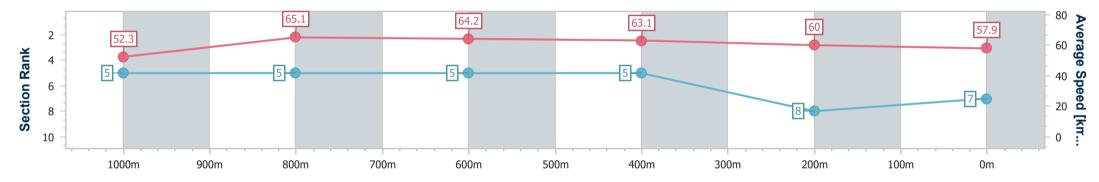


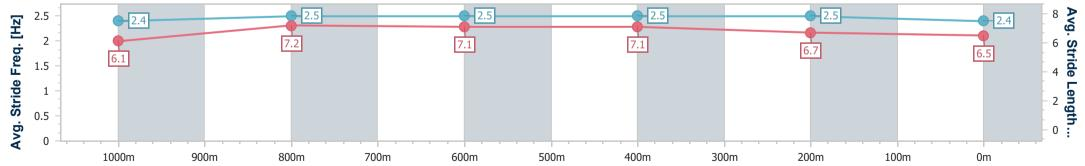
Race 4: Alder Constructions BenchMark 58 Handicap - 1200m



14 October 2023 - 14:55 Track Rating: Synthetic, Weather: Fine, Rail Position: True

Section	Overall	1000m	800m	600m	400m	200m				
Section Times	1:11.87 [7] (0:13.78)	0:58.09 [5] (0:11.03)	0:47.06 [5] (0:11.13)	0:35.93 [5] (0:11.42)	0:24.51 [5] (0:12.03)	0:12.48 [8] (0:12.48)				
Average Speed [km/h]	52.3	65.1	64.2	63.1	60.0	57.9				
Top Speed [km/h]	67.0	67.4	65.7	66.1	61.0	60.1				
Avg. Dist. to Rail [m]	1.2	0.5	1.2	0.5	0.8	2.4				
Avg. Stride Freq. [Hz]	2.4	2.5	2.5	2.5	2.5	2.4				
Avg. Stride Length [m]	6.1	7.2	7.1	7.1	6.7	6.5				





Report Created: Sat 14 October 2023 15:42 GMT+10

[] Ranking at each section and finish

-:--- No data available at this section

NA No data available



Page 8/9

Horse/Jockey Name	Ghost Hunter
Final Rank	8
Fastest Section Time (Section)	0:11.02 (1000m)
Гор Speed [km/h] (Section)	68.0 (600m)
Race State	Finished

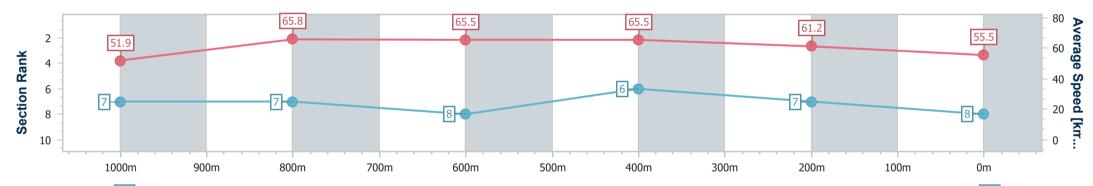


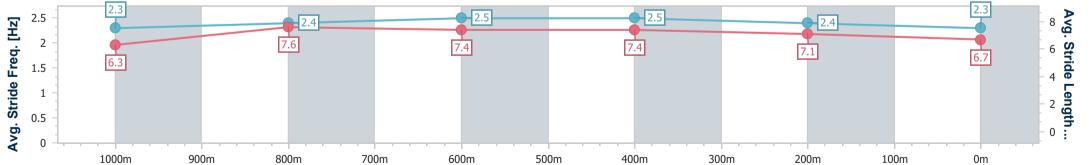
Race 4: Alder Constructions BenchMark 58 Handicap - 1200m



14 October 2023 - 14:55 Track Rating: Synthetic, Weather: Fine, Rail Position: True

Section	Overall	1000m	800m	600m	400m	200m				
Section Times	1:12.31 [8] (0:13.95)	0:58.36 [7] (0:11.02)	0:47.34 [7] (0:11.20)	0:36.14 [8] (0:11.22)	0:24.92 [6] (0:11.87)	0:13.05 [7] (0:13.05)				
Average Speed [km/h]	51.9	65.8	65.5	65.5	61.2	55.5				
Top Speed [km/h]	66.0	66.7	67.4	68.0	63.1	59.6				
Avg. Dist. to Rail [m]	4.7	2.6	3.9	4.0	5.1	8.7				
Avg. Stride Freq. [Hz]	2.3	2.4	2.5	2.5	2.4	2.3				
Avg. Stride Length [m]	6.3	7.6	7.4	7.4	7.1	6.7				





Report Created: Sat 14 October 2023 15:42 GMT+10

[] Ranking at each section and finish

-:--- No data available at this section

NA No data available



Page 9/9