

# Race 2: NOVA 106.9 QTIS Three-Year-Old Handicap - 1000m



14 October 2023 - 12:13

Track Rating: Good 4, Weather: Fine, Rail Position: +0.5m Entire Course

Section Field		s				Overall 0:56.28 (0:13.03)	800m 0:43.25 (0:10.58)	600m 0:32.67 (0:10.73)	400m 0:21.94 (0:10.48)	200m 0:11.46 (0:11.46)		Last 600m 0:32.67	
Rank	TAI	B Horse/Jockey	Barrier	Top Speed [km/h]	Fastest Section						Margin		Distance Travelled [m]
1	1	PARTY FOR TWO	3	71.6	0:10.48	0:56.28 [1]	0:43.25 [1]	0:32.67 [1]	0:21.94 [1]	0:11.46 [1]	0:56.28	0:32.67	
		Cejay Graham		800m	400m	(0:13.03)	(0:10.58)	(0:10.73)	(0:10.48)	(0:11.46)			
2	2	FLAG HALL	4	71.3	0:10.55	0:57.09 [2]	0:43.81 [4]	0:33.26 [2]	0:22.58 [2]	0:11.87 [2]	4.74L	0:33.26	+3
		Ryan Maloney		800m	800m	(0:13.28)	(0:10.55)	(0:10.68)	(0:10.71)	(0:11.87)			
3	5	SZABO	2	70.5	0:10.65	0:57.17 [3]	0:43.94 [3]	0:33.14 [4]	0:22.49 [3]	0:11.74 [4]	5.22L	0:33.14	+2
		Mark Du Plessis		800m	600m	(0:13.23)	(0:10.80)	(0:10.65)	(0:10.75)	(0:11.74)			
4	3	GOLDEN DECADE	5	71.4	0:10.48	0:57.28 [4]	0:43.69 [6]	0:33.21 [6]	0:22.59 [4]	0:11.86 [3]	5.84L	0:33.21	+5
		Damien Thornton		800m	800m	(0:13.59)	(0:10.48)	(0:10.62)	(0:10.73)	(0:11.86)			
5	4	UPSTART LEGEND	6	71.7	0:10.69	0:58.73 [5]	0:45.53 [2]	0:34.84 [3]	0:23.86 [5]	0:12.56 [5]	14.37L	0:34.84	+4
		Angela Jones		Overall	800m	(0:13.20)	(0:10.69)	(0:10.98)	(0:11.30)	(0:12.56)			
6	6	BENNU	1	70.0	0:10.49	0:59.51 [6]	0:45.93 [5]	0:35.44 [5]	0:24.42 [6]	0:12.97 [6]	18.97L	0:35.44	-2
		Samantha Collett		800m	800m	(0:13.58)	(0:10.49)	(0:11.02)	(0:11.45)	(0:12.97)			

Report Created: Sat 14 October 2023 12:23 GMT+1 (Note: Timing is based on position data)



Ranking at each section and finish No data available at this section

No data available

SCN DNF

Saddle cloth number

DNF Did not finishDNT Did not track





Horse/Jockey Name	Party For Two
Final Rank	1
Fastest Section Time (Section)	0:10.48 (400m)
Top Speed [km/h] (Section)	71.6 (800m)
Pace State	Finished



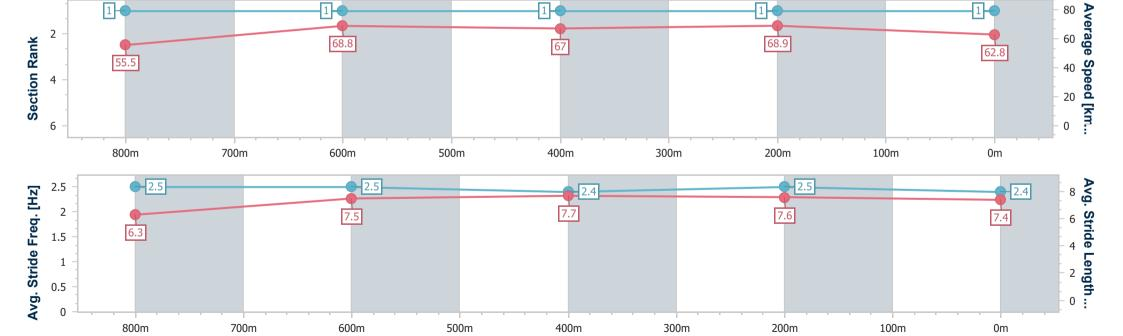
Race 2: NOVA 106.9 QTIS Three-Year-Old Handicap - 1000m

14 October 2023 - 12:13

BRISBANE

Track Rating: Good 4, Weather: Fine, Rail Position: +0.5m Entire  $$\overline{R}$ ACINGCLUB$$  Course

Section	Overall	800m	600m	400m	200m
Section Times	0:56.28 [1] (0:13.03)	0:43.25 [1] (0:10.58)	0:32.67 [1] (0:10.73)	0:21.94 [1] (0:10.48)	0:11.46 [1] (0:11.46)
Average Speed [km/h]	55.5	68.8	67.0	68.9	62.8
Top Speed [km/h]	71.6	71.6	69.4	69.5	67.1
Avg. Dist. to Rail [m]	4.4	1.9	0.5	0.4	2.4
Avg. Stride Freq. [Hz]	2.5	2.5	2.4	2.5	2.4
Avg. Stride Length [m]	6.3	7.5	7.7	7.6	7.4



Report Created: Sat 14 October 2023 12:23 GMT+10

[] Ranking at each section and finish

-:--- No data available at this section

NA No data available





Horse/Jockey Name	Flag Hall
Final Rank	2
Fastest Section Time (Section)	0:10.55 (800m)
Top Speed [km/h] (Section)	71.3 (800m)
Race State	Finished



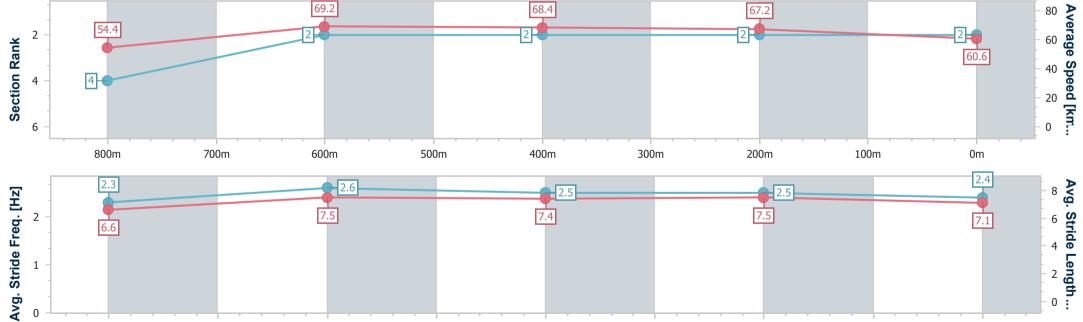
Race 2: NOVA 106.9 QTIS Three-Year-Old Handicap - 1000m

14 October 2023 - 12:13

BRISBANE

Track Rating: Good 4, Weather: Fine, Rail Position: +0.5m Entire  $$\overline{R}$ ACINGCLUB$$  Course

Top Speed [km/h] 70.1 71.3 69.6 69.7 65.0   vg. Dist. to Rail [m] 5.6 3.0 2.4 5.8 7.3   vg. Stride Freq. [Hz] 2.3 2.6 2.5 2.5 2.4	Section	Overall	800m	600m	400m	200m			
Top Speed [km/h] 70.1 71.3 69.6 69.7 65.0   vg. Dist. to Rail [m] 5.6 3.0 2.4 5.8 7.3   vg. Stride Freq. [Hz] 2.3 2.6 2.5 2.5 2.4	Section Times								
vg. Dist. to Rail [m] 5.6 3.0 2.4 5.8 7.3 vg. Stride Freq. [Hz] 2.3 2.6 2.5 2.5 2.4	verage Speed [km/h]	54.4	69.2	68.4	67.2	60.6			
vg. Stride Freq. [Hz] 2.3 2.6 2.5 2.5 2.4	Top Speed [km/h]	70.1	71.3	69.6	69.7	65.0			
	Avg. Dist. to Rail [m]	5.6	3.0	2.4	5.8	7.3			
g. Stride Length [m] 6.6 7.5 7.4 7.5 7.1	Avg. Stride Freq. [Hz]	2.3	2.6	2.5	2.5	2.4			
	Avg. Stride Length [m]	6.6	7.5	7.4	7.5	7.1			



400m

300m

200m

500m

600m

Report Created: Sat 14 October 2023 12:23 GMT+10

700m

[] Ranking at each section and finish

-:--- No data available at this section

800m

NA No data available



0m

Page 3/7

100m



Horse/Jockey Name	Szabo
Final Rank	3
Fastest Section Time (Section)	0:10.65 (600m)
Top Speed [km/h] (Section)	70.5 (800m)
Race State	Finished



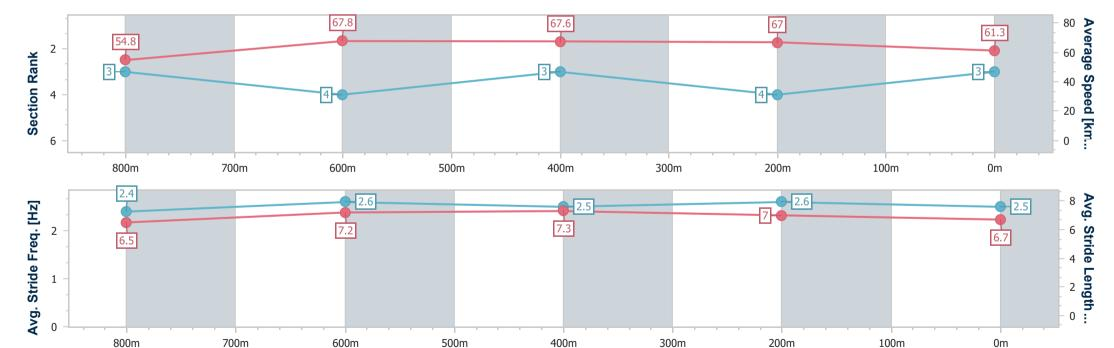
Race 2: NOVA 106.9 QTIS Three-Year-Old Handicap - 1000m

14 October 2023 - 12:13

BRISBANE

Track Rating: Good 4, Weather: Fine, Rail Position: +0.5m Entire  $$\overline{R}$ ACINGCLUB$$  Course

Section	Overall	800m	600m	400m	200m
Section Times	0:57.17 [3] (0:13.23)	0:43.94 [3] (0:10.80)	0:33.14 [4] (0:10.65)	0:22.49 [3] (0:10.75)	0:11.74 [4] (0:11.74)
Average Speed [km/h]	54.8	67.8	67.6	67.0	61.3
Top Speed [km/h]	69.0	70.5	68.9	69.2	63.7
Avg. Dist. to Rail [m]	4.1	3.5	0.6	2.6	4.1
Avg. Stride Freq. [Hz]	2.4	2.6	2.5	2.6	2.5
Avg. Stride Length [m]	6.5	7.2	7.3	7.0	6.7



Report Created: Sat 14 October 2023 12:23 GMT+10

[] Ranking at each section and finish

-:--- No data available at this section

NA No data available



Page 4/7



Horse/Jockey Name	Golden Decade
Final Rank	4
Fastest Section Time (Section)	0:10.48 (800m)
Top Speed [km/h] (Section)	71.4 (800m)
Race State	Finished



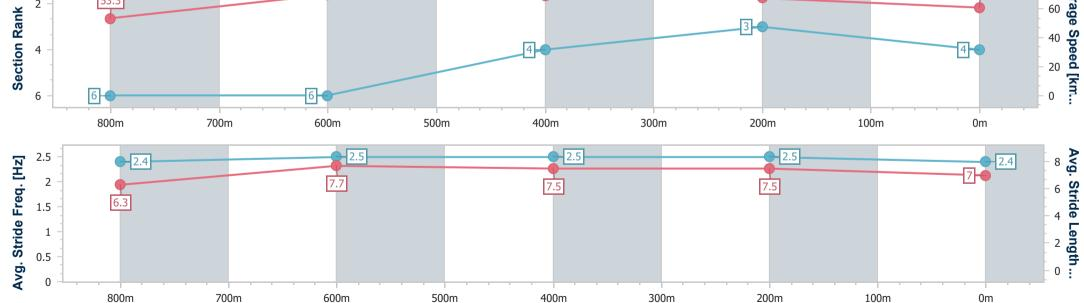
Race 2: NOVA 106.9 QTIS Three-Year-Old Handicap - 1000m

14 October 2023 - 12:13

BRISBANE

Track Rating: Good 4, Weather: Fine, Rail Position: +0.5m Entire  $$\overline{R\ A\ C\ I\ N\ G\ C\ L\ U\ B}$}$  Course

Section	Overall	800m	600m	400m	200m	
Section Times	0:57.28 [4] (0:13.59)	0:43.69 [6] (0:10.48)	0:33.21 [6] (0:10.62)	0:22.59 [4] (0:10.73)	0:11.86 [3] (0:11.86)	
Average Speed [km/h]	53.3	69.7	69.0	67.3	60.7	
Top Speed [km/h]	71.0	71.4	70.0	69.2	63.6	
Avg. Dist. to Rail [m]	5.7	2.8	4.2	8.0	7.9	
Avg. Stride Freq. [Hz]	2.4	2.5	2.5	2.5	2.4	
Avg. Stride Length [m]	6.3	7.7	7.5	7.5	7.0	
			60.7			
¥ 2 - 53.3			69.7			69 60.7 60.8



Report Created: Sat 14 October 2023 12:23 GMT+10

[] Ranking at each section and finish

-:--- No data available at this section

NA

No data available



Page 5/7



Horse/Jockey Name	Upstart Legend
Final Rank	5
Fastest Section Time (Section)	0:10.69 (800m)
Top Speed [km/h] (Section)	71.7 (Overall)
Race State	Finished



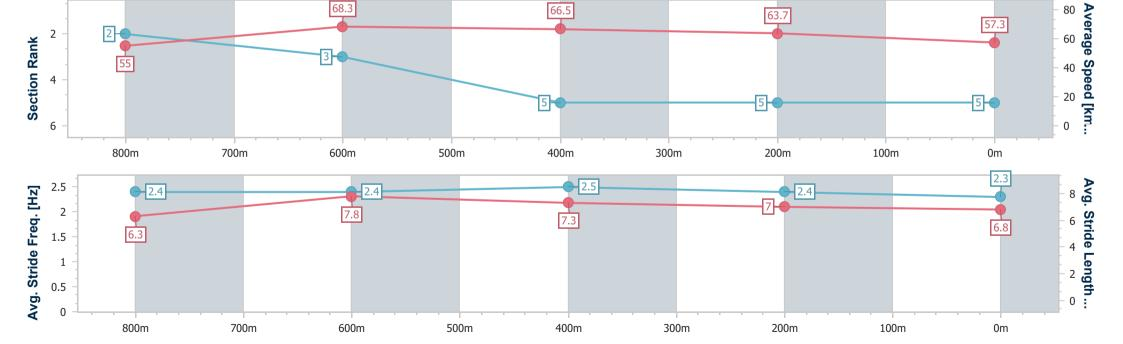
Race 2: NOVA 106.9 QTIS Three-Year-Old Handicap - 1000m

14 October 2023 - 12:13

BRISBANE

Track Rating: Good 4, Weather: Fine, Rail Position: +0.5m Entire  $$\overline{R\ A\ C\ I\ N\ G\ C\ L\ U\ B}$}$  Course

Section	Overall	800m	600m	400m	200m
Section Times	0:58.73 [5] (0:13.20)	0:45.53 [2] (0:10.69)	0:34.84 [3] (0:10.98)	0:23.86 [5] (0:11.30)	0:12.56 [5] (0:12.56)
Average Speed [km/h]	55.0	68.3	66.5	63.7	57.3
Top Speed [km/h]	71.7	71.6	67.5	66.4	62.4
Avg. Dist. to Rail [m]	7.5	2.9	2.6	2.1	3.9
Avg. Stride Freq. [Hz]	2.4	2.4	2.5	2.4	2.3
Avg. Stride Length [m]	6.3	7.8	7.3	7.0	6.8



Report Created: Sat 14 October 2023 12:23 GMT+10

Ranking at each section and finish []

No data available at this section -:----No data available

NA







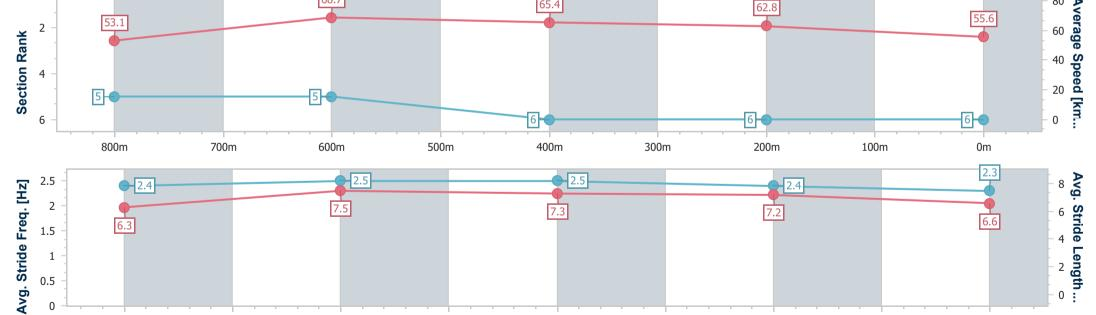
Horse/Jockey Name	Bennu
Final Rank	6
Fastest Section Time (Section)	0:10.49 (800m)
Top Speed [km/h] (Section)	70.0 (800m)
Race State	Finished



Race 2: NOVA 106.9 QTIS Three-Year-Old Handicap - 1000m

14 October 2023 - 12:13

BRISBANE



400m

300m

200m

Report Created: Sat 14 October 2023 12:23 GMT+10

700m

600m

500m

[] Ranking at each section and finish

-:--- No data available at this section

800m

NA No data available



0m

Page 7/7

100m