

Race 10: ROAD TO MAGIC MILLIONS ON SALE NOW BENCHMARK 80 Handicap - 1400m

14 October 2023 - 17:23



Track Rating: Good 3, Weather: Fine, Rail Position: +0.5m Entire Course

Section Field		5				Overall 1:22.84 (0:13.52)	1200m 1:09.32 (0:11.34)	1000m 0:57.98 (0:11.56)	800m 0:46.42 (0:11.41)	600m 0:35.01 (0:11.25)	400m 0:23.76 (0:11.46)	Last 600m 0:35.01	
Rank	TAB	Horse/Jockey	Barrier	Top Speed [km/h]	Fastest Section								Distance Travelled [m]
1	10	DARK HARMONY	7	66.0	0:11.25	1:22.84 [1]	1:09.32 [1]	0:57.98 [1]	0:46.42 [1]	0:35.01 [1]	0:23.76 [1]	0:35.01	
		Mark Du Plessis		Overall	600m	(0:13.52)	(0:11.34)	(0:11.56)	(0:11.41)	(0:11.25)	(0:11.46)		
2	8	OUR MAGNUS	1	67.2	0:11.01	1:22.86 [2]	1:08.71 [6]	0:57.59 [6]	0:45.93 [6]	0:34.44 [6]	0:23.43 [4]	0:34.44	+9
		Gary Geran		1200m	600m	(0:14.15)	(0:11.12)	(0:11.66)	(0:11.49)	(0:11.01)	(0:11.20)		
3	1	ROUSSEAU	2	67.5	0:10.99	1:23.04 [3]	1:08.51 [11]	0:57.38 [10]	0:45.56 [10]	0:34.15 [9]	0:23.16 [8]	0:34.15	+1
		Cejay Graham		400m	600m	(0:14.53)	(0:11.13)	(0:11.82)	(0:11.41)	(0:10.99)	(0:11.08)		
4	3	HEAD OF STATE	5	66.7	0:10.88	1:23.08 [4]	1:08.76 [8]	0:57.38 [11]	0:45.57 [11]	0:34.03 [10]	0:23.15 [9]	0:34.03	+5
		Jake Molloy		600m	600m	(0:14.32)	(0:11.38)	(0:11.81)	(0:11.54)	(0:10.88)	(0:11.12)		
5	14	KUDU	3	67.0	0:11.06	1:23.16 [5]	1:09.35 [3]	0:58.07 [3]	0:46.42 [3]	0:34.94 [4]	0:23.88 [2]	0:34.94	+4
		Angela Jones		600m	600m	(0:13.81)	(0:11.28)	(0:11.65)	(0:11.48)	(0:11.06)	(0:11.31)		
6	13	AQUA ALTA	11	66.0	0:11.34	1:23.41 [6]	1:09.80 [2]	0:58.46 [2]	0:46.93 [2]	0:35.43 [2]	0:24.01 [3]	0:35.43	+8
		Samantha Collett		Overall	1200m	(0:13.61)	(0:11.34)	(0:11.53)	(0:11.50)	(0:11.42)	(0:11.47)		
7	11	SWAMP NATION	6	64.8	0:11.32	1:23.77 [7]	1:09.87 [4]	0:58.55 [5]	0:46.91 [5]	0:35.38 [5]	0:24.05 [6]	0:35.38	+4
		Taylor Marshall		Overall	1200m	(0:13.90)	(0:11.32)	(0:11.64)	(0:11.53)	(0:11.33)	(0:11.55)		
8	2	SIR ROCKET	8	67.0	0:11.10	1:23.97 [8]	1:09.86 [5]	0:58.76 [4]	0:47.15 [4]	0:35.87 [3]	0:24.48 [5]	0:35.87	+10
		Ronald Simpson		1200m	1200m	(0:14.11)	(0:11.10)	(0:11.61)	(0:11.28)	(0:11.39)	(0:11.65)		
9	12	VETTA VELOCITA	9	66.0	0:11.14	1:24.09 [9]	1:09.66 [10]	0:58.52 [8]	0:46.95 [9]	0:35.50 [8]	0:24.24 [7]	0:35.50	+8
		Jake Bayliss		1200m	1200m	(0:14.43)	(0:11.14)	(0:11.57)	(0:11.45)	(0:11.26)	(0:11.50)		
10	5	MIYAKE	10	65.4	0:11.17	1:25.54 [10]	1:11.13 [9]	0:59.96 [9]	0:48.40 [8]	0:37.01 [7]	0:25.52 [10]	0:37.01	+7
Dist No	4 Fini	Casey Waddell		1200m	1200m	(0:14.41)	(0:11.17)	(0:11.56)	(0:11.39)	(0:11.49)	(0:11.99)		

Did Not Finish: Arnaqueur (#6)

NA

Scratched: O'mudgee (#4), Lord Markel (#7), Secret Tales (#9)

Report Created: Sat 14 October 2023 17:39 GMT+1 (Note: Timing is based on position data)

[] Ranking at each section and finish No data available at this section

No data available

SCN Saddle cloth number DNF Did not finish Did not track

DNT

Page 1/14



Race 10: ROAD TO MAGIC MILLIONS ON SALE NOW BENCHMARK 80 Handicap - 1400m

14 October 2023 - 17:23



Track Rating: Good 3, Weather: Fine, Rail Position: +0.5m Entire Course

Last 600m Section 200m 0:12.30 **Field Times** 0:35.01 (0:12.30)

Rank	TAB	Horse/Jockey	Barrier	Top Speed [km/h]	Fastest Section		Margin			Distance Travelled [m]
1	10	DARK HARMONY	7	66.0	0:11.25	0:12.30 [1]	1:22.84		0:35.01	
		Mark Du Plessis		Overall	600m	(0:12.30)				
2	8	OUR MAGNUS	1	67.2	0:11.01	0:12.23 [3]	0.09L		0:34.44	+9
		Gary Geran		1200m	600m	(0:12.23)				
3	1	ROUSSEAU	2	67.5	0:10.99	0:12.08 [5]	1.14L		0:34.15	+1
		Cejay Graham		400m	600m	(0:12.08)				
4	3	HEAD OF STATE	5	66.7	0:10.88	0:12.03 [6]	1.41L		0:34.03	+5
		Jake Molloy		600m	600m	(0:12.03)				
5	14	KUDU	3	67.0	0:11.06	0:12.57 [2]	1.89L		0:34.94	+4
		Angela Jones		600m	600m	(0:12.57)				
6	13	AQUA ALTA	11	66.0	0:11.34	0:12.54 [4]	3.31L	·	0:35.43	+8
		Samantha Collett		Overall	1200m	(0:12.54)				
7	11	SWAMP NATION	6	64.8	0:11.32	0:12.50 [8]	5.47L		0:35.38	+4
		Taylor Marshall		Overall	1200m	(0:12.50)				
8	2	SIR ROCKET	8	67.0	0:11.10	0:12.83 [7]	6.63L		0:35.87	+10
		Ronald Simpson		1200m	1200m	(0:12.83)				
9	12	VETTA VELOCITA	9	66.0	0:11.14	0:12.74 [9]	7.32L		0:35.50	+8
		Jake Bayliss		1200m	1200m	(0:12.74)				
10	5	MIYAKE	10	65.4	0:11.17	0:13.53 [10]	15.84L		0:37.01	+7
		Casey Waddell		1200m	1200m	(0:13.53)				

Did Not Finish: Arnaqueur (#6)

NA

Scratched: O'mudgee (#4), Lord Markel (#7), Secret Tales (#9)

Report Created: Sat 14 October 2023 17:39 GMT+1 (Note: Timing is based on position data)

[] Ranking at each section and finish No data available at this section

No data available

SCN Saddle cloth number DNF Did not finish DNT Did not track



Page 2/14



Horse/Jockey Name	Dark Harmony
Final Rank	1
Fastest Section Time (Section)	0:11.25 (600m)
Top Speed [km/h] (Section)	66.0 (Overall)
Race State	Finished



Race 10: ROAD TO MAGIC MILLIONS ON SALE NOW BENCHMARK 80 Handicap - 1400m

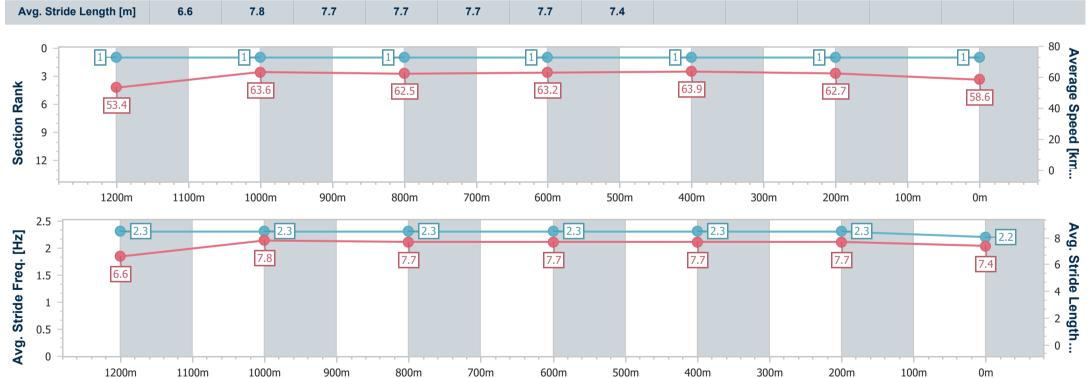


14 October 2023 - 17:23

Track Rating: Good 3, Weather: Fine, Rail Position: +0.5m Entire Course

RACING CLUB

Secti	ion	Overall	1200m	1000m	800m	600m	400m	200m			
Section ¹	Times	1:22.84 [1] (0:13.52)	1:09.32 [1] (0:11.34)	0:57.98 [1] (0:11.56)	0:46.42 [1] (0:11.41)	0:35.01 [1] (0:11.25)	0:23.76 [1] (0:11.46)	0:12.30 [1] (0:12.30)			
Average Spe	eed [km/h]	53.4	63.6	62.5	63.2	63.9	62.7	58.6			
Top Speed	d [km/h]	66.0	64.6	62.9	63.9	64.4	64.2	61.0			
Avg. Dist. to	o Rail [m]	3.4	1.3	1.0	0.6	0.5	2.9	3.9			
Avg. Stride	Freq. [Hz]	2.3	2.3	2.3	2.3	2.3	2.3	2.2			
Avg. Stride L	_ength [m]	6.6	7.8	7.7	7.7	7.7	7.7	7.4			



Report Created: Sat 14 October 2023 17:39 GMT+10

[] Ranking at each section and finish

-:--- No data available at this section

NA No data available



Page 3/14



Horse/Jockey Name	Our Magnus
Final Rank	2
Fastest Section Time (Section)	0:11.01 (600m)
Top Speed [km/h] (Section)	67.2 (1200m)
Pace State	Finished



Race 10: ROAD TO MAGIC MILLIONS ON SALE NOW BENCHMARK 80 Handicap - 1400m



14 October 2023 - 17:23

Track Rating: Good 3, Weather: Fine, Rail Position: +0.5m Entire Course

Section	Overall	1200m	1000m	800m	600m	400m	200m						
Section Times	1:22.86 [2] (0:14.15)	1:08.71 [6] (0:11.12)	0:57.59 [6] (0:11.66)	0:45.93 [6] (0:11.49)	0:34.44 [6] (0:11.01)	0:23.43 [4] (0:11.20)	0:12.23 [3] (0:12.23)						
Average Speed [km/h]	51.2	64.7	63.0	63.9	65.8	64.3	58.8						
Top Speed [km/h]	64.8	67.2	65.5	65.5	67.1	66.0	62.1						
Avg. Dist. to Rail [m]	1.2	3.8	4.2	4.0	1.7	9.4	9.6						
Avg. Stride Freq. [Hz]	2.2	2.4	2.4	2.4	2.4	2.4	2.3						
Avg. Stride Length [m]	6.5	7.4	7.5	7.5	7.5	7.4	7.1						
0		64.7		63		63.9		65.8		3		58.8	80 Average Speed [km
1200m	1100m	1000m	900m	800m	700m	600m	500m	400m	300m	200m	100m	0m	
2.5 - 2.2 Hz 2 - 2.2 Hz 3 - 2.5 - 2.2 Hz 3 - 2.5		7.4		7.5		7.5		7.5		7.4		7.1	Avg. Stride Length

600m

500m

400m

300m

200m

Report Created: Sat 14 October 2023 17:39 GMT+10

1100m

1000m

900m

800m

700m

[] Ranking at each section and finish

-:--- No data available at this section

1200m

NA No data available



0m

100m

Page 4/14



Horse/Jockey Name	Rousseau
Final Rank	3
Fastest Section Time (Section)	0:10.99 (600m)
Top Speed [km/h] (Section)	67.5 (400m)
Race State	Finished



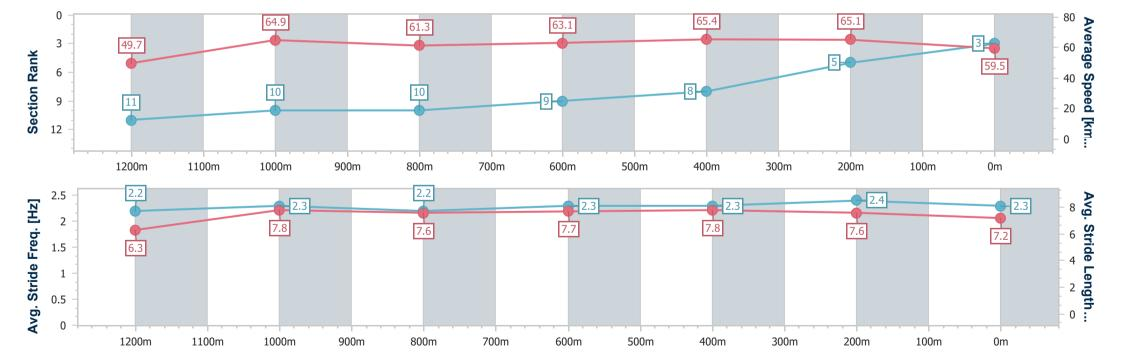
Race 10: ROAD TO MAGIC MILLIONS ON SALE NOW BENCHMARK 80 Handicap - 1400m



14 October 2023 - 17:23

Track Rating: Good 3, Weather: Fine, Rail Position: +0.5m Entire Course

Section	Overall	1200m	1000m	800m	600m	400m	200m
Section Times	1:23.04 [3] (0:14.53)	1:08.51 [11] (0:11.13)	0:57.38 [10] (0:11.82)	0:45.56 [10] (0:11.41)	0:34.15 [9] (0:10.99)	0:23.16 [8] (0:11.08)	0:12.08 [5] (0:12.08)
Average Speed [km/h]	49.7	64.9	61.3	63.1	65.4	65.1	59.5
Top Speed [km/h]	62.7	66.8	63.8	65.2	67.3	67.5	62.5
Avg. Dist. to Rail [m]	1.0	2.1	1.5	0.6	0.5	1.2	1.6
Avg. Stride Freq. [Hz]	2.2	2.3	2.2	2.3	2.3	2.4	2.3
Avg. Stride Length [m]	6.3	7.8	7.6	7.7	7.8	7.6	7.2



Report Created: Sat 14 October 2023 17:39 GMT+10

[] Ranking at each section and finish

-:--- No data available at this section

NA No data available



Page 5/14



Horse/Jockey Name	Head Of State	
Final Rank	4	
Fastest Section Time (Section)	0:10.88 (600m)	
Top Speed [km/h] (Section)	66.7 (600m)	
Race State	Finished	



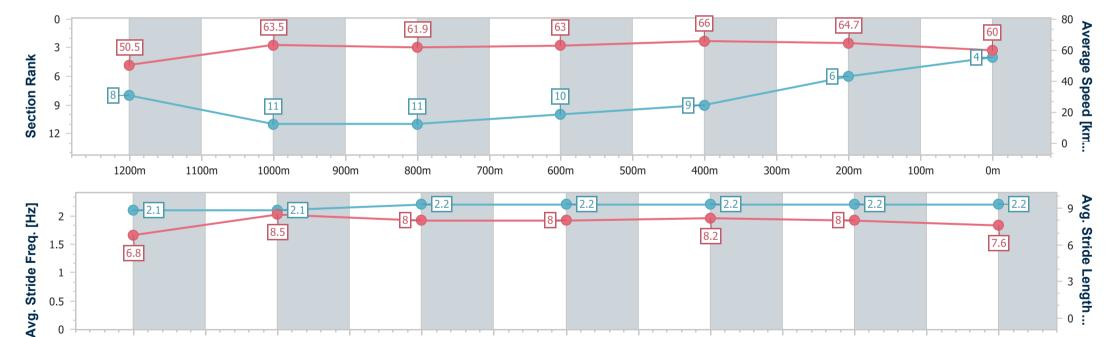
Race 10: ROAD TO MAGIC MILLIONS ON SALE NOW BENCHMARK 80 Handicap - 1400m



14 October 2023 - 17:23

Track Rating: Good 3, Weather: Fine, Rail Position: +0.5m Entire Course

Section	Overall	1200m	1000m	800m	600m	400m	200m
Section Times	1:23.08 [4] (0:14.32)	1:08.76 [8] (0:11.38)	0:57.38 [11] (0:11.81)	0:45.57 [11] (0:11.54)	0:34.03 [10] (0:10.88)	0:23.15 [9] (0:11.12)	0:12.03 [6] (0:12.03)
Average Speed [km/h]	50.5	63.5	61.9	63.0	66.0	64.7	60.0
Top Speed [km/h]	62.6	65.0	65.0	65.5	66.7	66.2	62.5
Avg. Dist. to Rail [m]	2.6	3.5	3.1	2.8	0.7	1.5	2.1
Avg. Stride Freq. [Hz]	2.1	2.1	2.2	2.2	2.2	2.2	2.2
Avg. Stride Length [m]	6.8	8.5	8.0	8.0	8.2	8.0	7.6



600m

500m

400m

300m

200m

Report Created: Sat 14 October 2023 17:39 GMT+10

1100m

1000m

900m

800m

700m

[] Ranking at each section and finish

No data available at this section -0----

1200m

No data available NA

0



0m

100m

Page 6/14



Horse/Jockey Name	Kudu
Final Rank	5
Fastest Section Time (Section)	0:11.06 (600m)
Top Speed [km/h] (Section)	67.0 (600m)
Race State	Finished



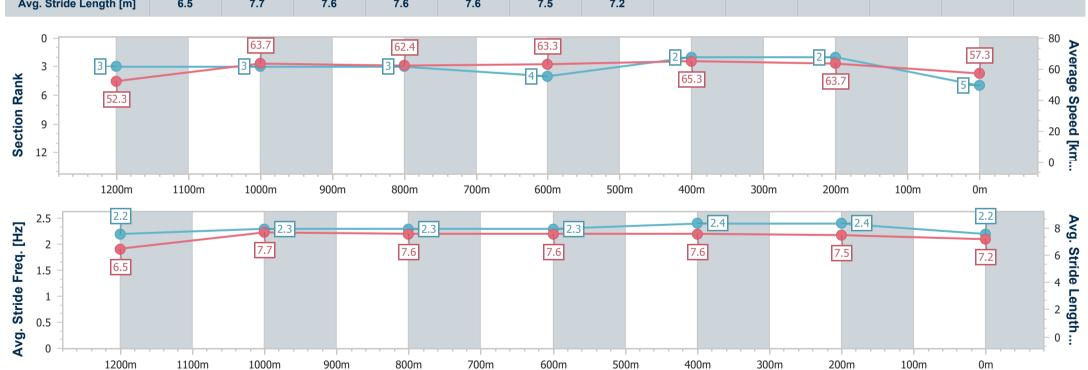
Race 10: ROAD TO MAGIC MILLIONS ON SALE NOW BENCHMARK 80 Handicap - 1400m



14 October 2023 - 17:23

Track Rating: Good 3, Weather: Fine, Rail Position: +0.5m Entire Course

Section	Overall	1200m	1000m	800m	600m	400m	200m	
Section Times	1:23.16 [5] (0:13.81)	1:09.35 [3] (0:11.28)	0:58.07 [3] (0:11.65)	0:46.42 [3] (0:11.48)	0:34.94 [4] (0:11.06)	0:23.88 [2] (0:11.31)	0:12.57 [2] (0:12.57)	
Average Speed [km/h]	52.3	63.7	62.4	63.3	65.3	63.7	57.3	
Top Speed [km/h]	65.5	64.9	64.1	64.0	67.0	66.0	62.0	
Avg. Dist. to Rail [m]	1.2	2.3	2.0	1.7	1.0	6.5	8.5	
Avg. Stride Freq. [Hz]	2.2	2.3	2.3	2.3	2.4	2.4	2.2	
Avg. Stride Length [m]	6.5	7.7	7.6	7.6	7.6	7.5	7.2	



Report Created: Sat 14 October 2023 17:39 GMT+10

[] Ranking at each section and finish

-:--- No data available at this section

NA No data available





Horse/Jockey Name	Aqua Alta
Final Rank	6
Fastest Section Time (Section)	0:11.34 (1200m)
Top Speed [km/h] (Section)	66.0 (Overall)
Race State	Finished



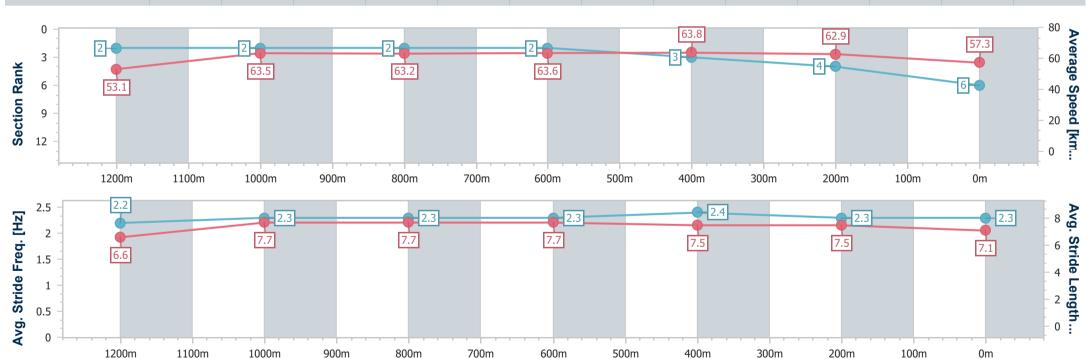
Race 10: ROAD TO MAGIC MILLIONS ON SALE NOW BENCHMARK 80 Handicap - 1400m



14 October 2023 - 17:23

Track Rating: Good 3, Weather: Fine, Rail Position: +0.5m Entire Course

Section	Overall	1200m	1000m	800m	600m	400m	200m	
Section Times	1:23.41 [6] (0:13.61)	1:09.80 [2] (0:11.34)	0:58.46 [2] (0:11.53)	0:46.93 [2] (0:11.50)	0:35.43 [2] (0:11.42)	0:24.01 [3] (0:11.47)	0:12.54 [4] (0:12.54)	
Average Speed [km/h]	53.1	63.5	63.2	63.6	63.8	62.9	57.3	
Top Speed [km/h]	66.0	64.6	64.6	64.3	64.8	64.4	60.9	
Avg. Dist. to Rail [m]	5.9	2.6	2.5	3.7	2.8	5.8	7.2	
Avg. Stride Freq. [Hz]	2.2	2.3	2.3	2.3	2.4	2.3	2.3	
Avg. Stride Length [m]	6.6	7.7	7.7	7.7	7.5	7.5	7.1	



Report Created: Sat 14 October 2023 17:39 GMT+10

[] Ranking at each section and finish

-:--- No data available at this section

NA No data available



Page 8/14



Horse/Jockey Name	Swamp Nation
Final Rank	7
Fastest Section Time (Section)	0:11.32 (1200m)
Top Speed [km/h] (Section)	64.8 (Overall)
Race State	Finished



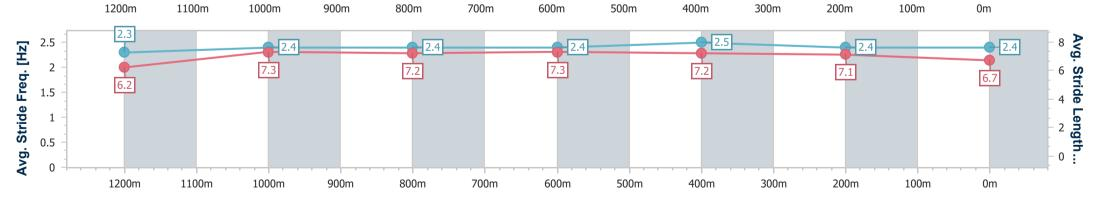
Race 10: ROAD TO MAGIC MILLIONS ON SALE NOW BENCHMARK 80 Handicap - 1400m



14 October 2023 - 17:23

Track Rating: Good 3, Weather: Fine, Rail Position: +0.5m Entire Course

Section	Overall	1200m	1000m	800m	600m	400m	200m				
Section Times	1:23.77 [7] (0:13.90)	1:09.87 [4] (0:11.32)	0:58.55 [5] (0:11.64)	0:46.91 [5] (0:11.53)	0:35.38 [5] (0:11.33)	0:24.05 [6] (0:11.55)	0:12.50 [8] (0:12.50)				
Average Speed [km/h]	51.8	63.8	62.4	63.2	63.7	62.4	57.6				
Top Speed [km/h]	64.8	64.8	63.8	64.2	64.5	63.1	61.4				
Avg. Dist. to Rail [m]	2.0	1.4	1.7	3.0	0.9	4.2	5.2				
Avg. Stride Freq. [Hz]	2.3	2.4	2.4	2.4	2.5	2.4	2.4				
Avg. Stride Length [m]	6.2	7.3	7.2	7.3	7.2	7.1	6.7				
0		63.8		5		5		63.7	62.4	7	Average Speed [km 40 20 0



Report Created: Sat 14 October 2023 17:39 GMT+10

[] Ranking at each section and finish

-:--- No data available at this section

NA No data available



Page 9/14



Horse/Jockey Name	Sir Rocket
Final Rank	8
Fastest Section Time (Section)	0:11.10 (1200m)
Top Speed [km/h] (Section)	67.0 (1200m)
Race State	Finished



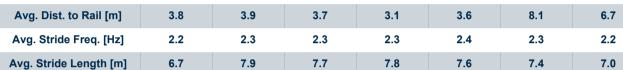
Race 10: ROAD TO MAGIC MILLIONS ON SALE NOW BENCHMARK 80 Handicap - 1400m

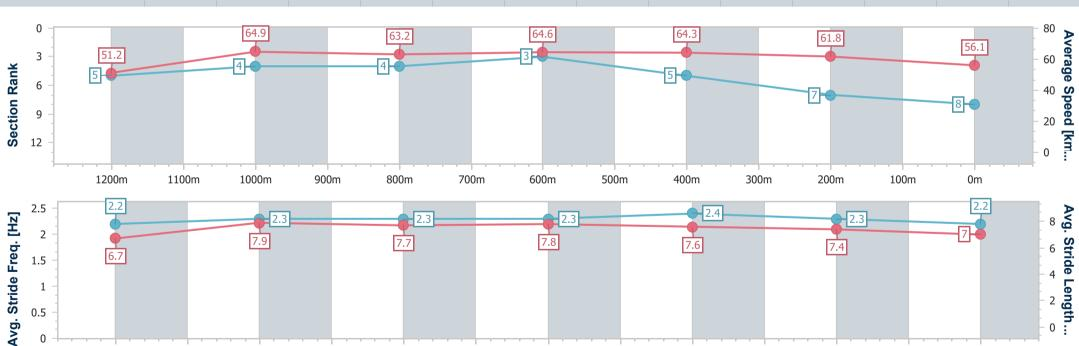


14 October 2023 - 17:23

Track Rating: Good 3, Weather: Fine, Rail Position: +0.5m Entire
Course

									Oourse		
Section	Overall	1200m	1000m	800m	600m	400m	200m				
Section Times	1:23.97 [8] (0:14.11)	1:09.86 [5] (0:11.10)	0:58.76 [4] (0:11.61)	0:47.15 [4] (0:11.28)	0:35.87 [3] (0:11.39)	0:24.48 [5] (0:11.65)	0:12.83 [7] (0:12.83)				
Average Speed [km/h]	51.2	64.9	63.2	64.6	64.3	61.8	56.1				
Top Speed [km/h]	66.2	67.0	64.8	65.5	65.2	64.3	58.8				





600m

500m

400m

300m

200m

Report Created: Sat 14 October 2023 17:39 GMT+10

1100m

1000m

900m

800m

700m

[] Ranking at each section and finish

No data available at this section -:----

1200m

NA No data available

0



0m

100m



Horse/Jockey Name	Vetta Velocita
Final Rank	9
Fastest Section Time (Section)	0:11.14 (1200m)
Top Speed [km/h] (Section)	66.0 (1200m)
Race State	Finished



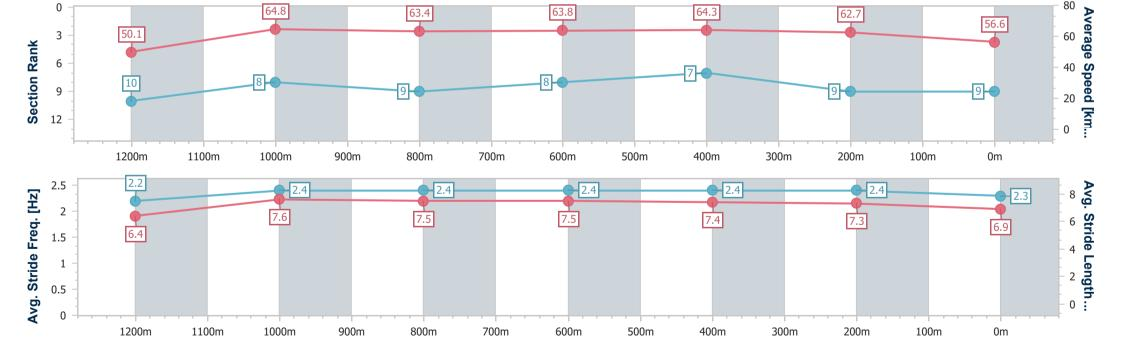
Race 10: ROAD TO MAGIC MILLIONS ON SALE NOW BENCHMARK 80 Handicap - 1400m



14 October 2023 - 17:23

Track Rating: Good 3, Weather: Fine, Rail Position: +0.5m Entire Course

Section	Overall	1200m	1000m	800m	600m	400m	200m
Section Times	1:24.09 [9] (0:14.43)	1:09.66 [10] (0:11.14)	0:58.52 [8] (0:11.57)	0:46.95 [9] (0:11.45)	0:35.50 [8] (0:11.26)	0:24.24 [7] (0:11.50)	0:12.74 [9] (0:12.74)
Average Speed [km/h]	50.1	64.8	63.4	63.8	64.3	62.7	56.6
Top Speed [km/h]	64.3	66.0	65.0	65.4	65.7	64.4	60.4
Avg. Dist. to Rail [m]	5.1	4.3	3.8	3.2	1.3	6.5	8.4
Avg. Stride Freq. [Hz]	2.2	2.4	2.4	2.4	2.4	2.4	2.3
Avg. Stride Length [m]	6.4	7.6	7.5	7.5	7.4	7.3	6.9



Report Created: Sat 14 October 2023 17:39 GMT+10

[] Ranking at each section and finish

-:--- No data available at this section

NA No data available



Page 11/14



Horse/Jockey Name	Miyake	
Final Rank	10	
Fastest Section Time (Section)	0:11.17 (1200m)	
Top Speed [km/h] (Section)	65.4 (1200m)	
Race State	Finished	



Race 10: ROAD TO MAGIC MILLIONS ON SALE NOW BENCHMARK 80 Handicap - 1400m



14 October 2023 - 17:23

Track Rating: Good 3, Weather: Fine, Rail Position: +0.5m Entire Course

	Section	Overall	1200m	1000m	800m	600m	400m	200m						
S	Section Times	1:25.54 [10] (0:14.41)	1:11.13 [9] (0:11.17)	0:59.96 [9] (0:11.56)	0:48.40 [8] (0:11.39)	0:37.01 [7] (0:11.49)	0:25.52 [10] (0:11.99)	0:13.53 [10] (0:13.53)						
Avera	age Speed [km/h]	50.3	64.4	63.3	63.8	63.4	60.1	53.2						
Тор	p Speed [km/h]	64.2	65.4	64.2	65.3	65.0	62.8	58.1						
Avg.	. Dist. to Rail [m]	5.8	5.1	2.8	1.9	2.0	1.8	0.8						
Avg.	Stride Freq. [Hz]	2.3	2.5	2.4	2.5	2.5	2.4	2.2						
Avg. S	Stride Length [m]	6.2	7.2	7.2	7.2	7.0	7.0	6.7						
Section Rank 9 12	50.3		9		63.3		63.8		63.4		10		10	Average Speed [km
	1200m	1100m	1000m	900m	800m	700m	600m	500m	400m	300m	200m	100m	0m	
rg. Stride Fred	5 6.2		7.2		7.2		7.2		7 2.5		7 2.4		6.7	Avg. Stride Length

600m

500m

400m

300m

200m

Report Created: Sat 14 October 2023 17:39 GMT+10

1100m

1000m

900m

800m

700m

[] Ranking at each section and finish

-:--- No data available at this section

1200m

NA No data available

0



0m

100m



Horse/Jockey Name	Arnaqueur
Final Rank	2147483647
Fastest Section Time (Section)	0:11.30 (1200m)
Top Speed [km/h] (Section)	65.1 (1200m)
Race State	DidNotFinish



Race 10: ROAD TO MAGIC MILLIONS ON SALE NOW BENCHMARK 80 Handicap - 1400m



14 October 2023 - 17:23

Track Rating: Good 3, Weather: Fine, Rail Position: +0.5m Entire Course

Section	Overall	1200m	1000m	800m	600m	400m	200m			
Section Times	0:00.00 [2147483647] (0:14.19)	0:00.00 [7] (0:11.30)	0:00.00 [7] (0:11.64)	-1	-:	-;,	-;,			
Average Speed [km/h]	50.7	63.7	62.4	0.0	0.0	0.0	0.0			
Top Speed [km/h]	65.0	65.1	64.2	,-						
Avg. Dist. to Rail [m]	1.1	2.4	1.1	0.0	0.0	0.0	0.0			
Avg. Stride Freq. [Hz]	2.2	2.3	2.3	,-						
Avg. Stride Length [m]	6.4	7.7	7.6			,-				

Report Created: Sat 14 October 2023 17:39 GMT+10

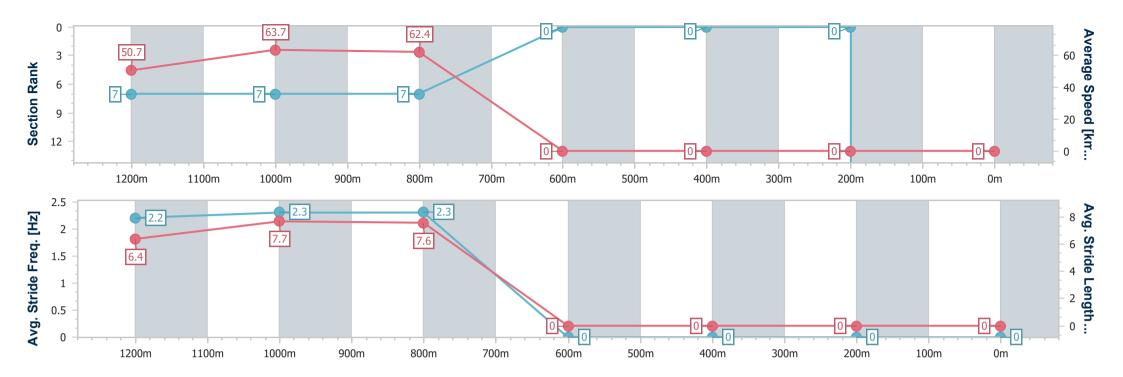
Ranking at each section and finish [] No data available at this section

No data available NA

-:----



Page 13/14



Page 14/14

Ranking at each section and finishNo data available at this section

NA No data available

