

Toowoomba QLD Professional

Race 3: Springs Early Education Class 3 Handicap - 1300m

21 October 2023 - 18:45

Track Rating: Good 3, Weather: Fine, Rail Position: +4m Entire



Section Field		3				Overall 1:19.40 (0:08.97)	1200m 1:10.43 (0:10.84)	1000m 0:59.59 (0:11.55)	800m 0:48.04 (0:11.98)	600m 0:36.06 (0:11.92)	400m 0:24.14 (0:12.12)	Last 600m 0:36.06	
Rank	TAB	Horse/Jockey	Barrier	Top Speed [km/h]	Fastest Section								Distance Travelled [m]
1	9	DAZZLING FLASH	5	66.6	0:09.20	1:19.40 [1]	1:10.20 [6]	0:59.17 [5]	0:47.39 [5]	0:35.34 [5]	0:23.53 [5]	0:35.34	
		Nozi Tomizawa		1200m	Overall	(0:09.20)	(0:11.03)	(0:11.78)	(0:12.05)	(0:11.81)	(0:11.73)		
2	4	WOWIT'S WILLYWONKA	3	67.9	0:09.07	1:19.54 [2]	1:10.47 [2]	0:59.73 [1]	0:48.18 [1]	0:36.20 [1]	0:24.28 [1]	0:36.20	-2
		Kenji Yoshida		1200m	Overall	(0:09.07)	(0:10.74)	(0:11.55)	(0:11.98)	(0:11.92)	(0:12.12)		
3	10	SCAPINI	2	65.9	0:08.97	1:19.62 [3]	1:10.65 [1]	0:59.60 [3]	0:47.98 [3]	0:36.10 [2]	0:24.06 [2]	0:36.10	+0
		Anthony Allen		1200m	Overall	(0:08.97)	(0:11.05)	(0:11.62)	(0:11.88)	(0:12.04)	(0:12.02)		
4	5	ALFA LILY	6	65.3	0:09.16	1:19.76 [4]	1:10.60 [5]	0:59.38 [6]	0:47.55 [6]	0:35.67 [6]	0:23.82 [6]	0:35.67	+6
		Chris Whiteley		1200m	Overall	(0:09.16)	(0:11.22)	(0:11.83)	(0:11.88)	(0:11.85)	(0:11.81)		
4	8	BEARHUG	7	65.9	0:09.38	1:19.76 [4]	1:10.38 [8]	0:59.31 [7]	0:47.50 [7]	0:35.59 [7]	0:23.74 [8]	0:35.59	+1
		Montanna Savva		1200m	Overall	(0:09.38)	(0:11.07)	(0:11.81)	(0:11.91)	(0:11.85)	(0:11.68)		
6	2	UNCOMMON VALOUR	11	65.0	0:09.75	1:19.80 [6]	1:10.05 [10]	0:58.82 [10]	0:47.02 [10]	0:35.16 [10]	0:23.68 [9]	0:35.16	-2
		Sariah Champkin		1000m	Overall	(0:09.75)	(0:11.23)	(0:11.80)	(0:11.86)	(0:11.48)	(0:11.63)		
7	1	TUHINGA	12	65.8	0:09.65	1:19.92 [7]	1:10.27 [9]	0:59.19 [9]	0:47.43 [9]	0:35.72 [8]	0:23.98 [7]	0:35.72	+4
		Michael Murphy		1200m	Overall	(0:09.65)	(0:11.08)	(0:11.76)	(0:11.71)	(0:11.74)	(0:11.87)		
8	6	GOING TO THE SUN	4	67.1	0:09.09	1:20.17 [8]	1:11.08 [3]	1:00.20 [2]	0:48.65 [2]	0:36.55 [3]	0:24.52 [4]	0:36.55	+9
		Alisha Donald		1200m	Overall	(0:09.09)	(0:10.88)	(0:11.55)	(0:12.10)	(0:12.03)	(0:12.05)		
9	7	TOMBOY'S SPIRIT	9	64.9	0:09.30	1:20.43 [9]	1:11.13 [7]	0:59.90 [8]	0:47.98 [8]	0:36.04 [9]	0:24.00 [10]	0:36.04	+10
		Olivia Webb		1200m	Overall	(0:09.30)	(0:11.23)	(0:11.92)	(0:11.94)	(0:12.04)	(0:11.74)		
10	3	IT'S A MISTAKE	13	66.9	0:09.15	1:20.51 [10]	1:11.36 [4]	1:00.40 [4]	0:48.63 [4]	0:36.73 [4]	0:24.86 [3]	0:36.73	+5
		Les Tilley		1200m	Overall	(0:09.15)	(0:10.96)	(0:11.77)	(0:11.90)	(0:11.87)	(0:12.11)		

Scratched: Roman Dagger (#12), Mandalong Flag (#13), True Patriot (#11)

Report Created: Sat 28 October 2023 21:58 GMT+1 (Note: Timing is based on position data)

[] Ranking at each section and finish :--.- No data available at this section

NA No data available

SCN Saddle cloth number
DNF Did not finish

DNT Did not track



Page 1/12



Toowoomba QLD Professional

Race 3: Springs Early Education Class 3 Handicap - 1300m

21 October 2023 - 18:45



Track Rating: Good 3, Weather: Fine, Rail Position: +4m Entire

Section	200m	Last 600m
Field Times	0:12.02	0:36.06
	(0:12.02)	

						,			
Rank	TAB	Horse/Jockey	Barrier	Top Speed [km/h]	Fastest Section		Margin		Distance Travelled [m]
1	9	DAZZLING FLASH	5	66.6	0:09.20	0:11.80 [3]	1:19.40	0:35.34	
		Nozi Tomizawa		1200m	Overall	(0:11.80)			
2	4	WOWIT'S WILLYWONKA	3	67.9	0:09.07	0:12.16 [1]	0.8L	0:36.20	-2
		Kenji Yoshida		1200m	Overall	(0:12.16)			
3	10	SCAPINI	2	65.9	0:08.97	0:12.04 [2]	1.2L	0:36.10	+0
		Anthony Allen		1200m	Overall	(0:12.04)			
4	5	ALFA LILY	6	65.3	0:09.16	0:12.01 [7]	2L	0:35.67	+6
		Chris Whiteley		1200m	Overall	(0:12.01)			
4	8	BEARHUG	7	65.9	0:09.38	0:12.06 [5]	2L	0:35.59	+1
		Montanna Savva		1200m	Overall	(0:12.06)			
6	2	UNCOMMON VALOUR	11	65.0	0:09.75	0:12.05 [6]	2.2L	0:35.16	-2
		Sariah Champkin		1000m	Overall	(0:12.05)			
7	1	TUHINGA	12	65.8	0:09.65	0:12.11 [9]	3L	0:35.72	+4
		Michael Murphy		1200m	Overall	(0:12.11)			
8	6	GOING TO THE SUN	4	67.1	0:09.09	0:12.47 [4]	4.3L	0:36.55	+9
		Alisha Donald		1200m	Overall	(0:12.47)			
9	7	TOMBOY'S SPIRIT	9	64.9	0:09.30	0:12.26 [10]	5.8L	0:36.04	+10
		Olivia Webb		1200m	Overall	(0:12.26)			
10	3	IT'S A MISTAKE	13	66.9	0:09.15	0:12.75 [8]	6.2L	0:36.73	+5
		Les Tilley		1200m	Overall	(0:12.75)			

Scratched: Roman Dagger (#12), Mandalong Flag (#13), True Patriot (#11)

Report Created: Sat 28 October 2023 21:58 GMT+1 (Note: Timing is based on position data)

[] Ranking at each section and finish
-:---- No data available at this section

NA

No data available at this secti No data available SCN Saddle cloth number
DNF Did not finish
DNT Did not track





Horse/Jockey Name Dazzling Flash Final Rank 1 Fastest Section Time (Section) Top Speed [km/h] (Section) Race State Dazzling Flash 6.6 (1200m) Finished



Toowoomba QLD Professional

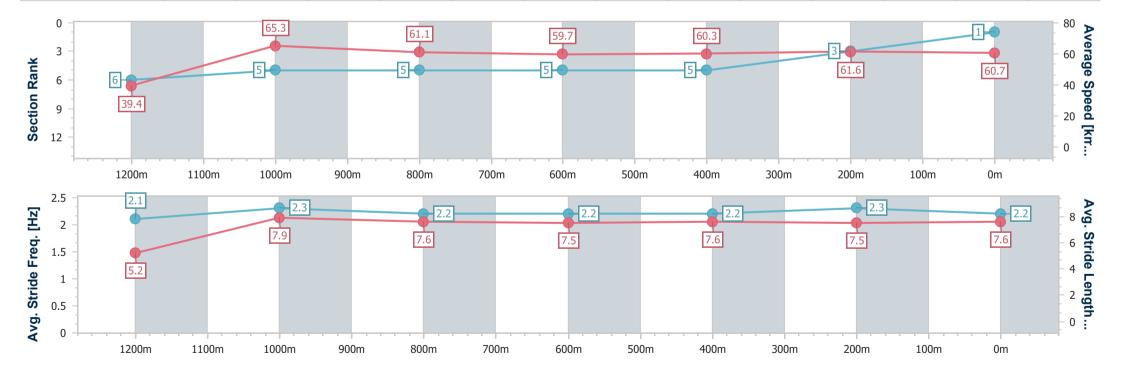
Race 3: Springs Early Education Class 3 Handicap - 1300m



21 October 2023 - 18:45

Track Rating: Good 3, Weather: Fine, Rail Position: +4m Entire

Section	Overall	1200m	1000m	800m	600m	400m	200m
Section Times	1:19.40 [1] (0:09.20)	1:10.20 [6] (0:11.03)	0:59.17 [5] (0:11.78)	0:47.39 [5] (0:12.05)	0:35.34 [5] (0:11.81)	0:23.53 [5] (0:11.73)	0:11.80 [3] (0:11.80)
Average Speed [km/h]	39.4	65.3	61.1	59.7	60.3	61.6	60.7
Top Speed [km/h]	44.2	66.6	66.0	61.3	61.5	62.3	62.1
Avg. Dist. to Rail [m]	9.2	0.7	0.8	0.6	1.4	1.5	1.6
Avg. Stride Freq. [Hz]	2.1	2.3	2.2	2.2	2.2	2.3	2.2
Avg. Stride Length [m]	5.2	7.9	7.6	7.5	7.6	7.5	7.6



Report Created: Sat 28 October 2023 21:58 GMT+10

[] Ranking at each section and finish

-:--- No data available at this section

NA No data available



Page 3/12



Horse/Jockey Name	Wowit's Willywonka
Final Rank	2
Fastest Section Time (Section)	0:09.07 (Overall)
Top Speed [km/h] (Section)	67.9 (1200m)
Race State	Finished



Toowoomba QLD Professional

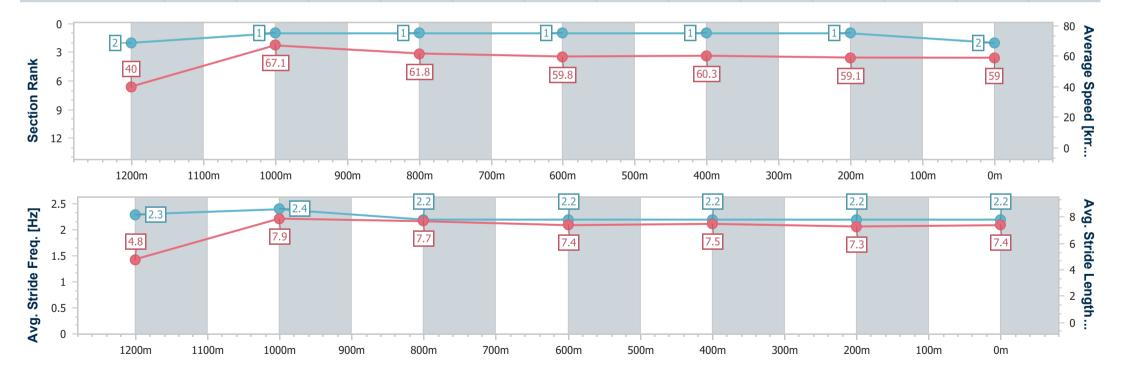
Race 3: Springs Early Education Class 3 Handicap - 1300m



21 October 2023 - 18:45

Track Rating: Good 3, Weather: Fine, Rail Position: +4m Entire

Section	Overall	1200m	1000m	800m	600m	400m	200m
Section Times	1:19.54 [2] (0:09.07)	1:10.47 [2] (0:10.74)	0:59.73 [1] (0:11.55)	0:48.18 [1] (0:11.98)	0:36.20 [1] (0:11.92)	0:24.28 [1] (0:12.12)	0:12.16 [1] (0:12.16)
Average Speed [km/h]	40.0	67.1	61.8	59.8	60.3	59.1	59.0
Top Speed [km/h]	44.8	67.9	67.7	62.2	61.1	60.6	59.8
Avg. Dist. to Rail [m]	5.8	1.9	2.6	1.0	1.0	1.1	1.9
Avg. Stride Freq. [Hz]	2.3	2.4	2.2	2.2	2.2	2.2	2.2
Avg. Stride Length [m]	4.8	7.9	7.7	7.4	7.5	7.3	7.4



Report Created: Sat 28 October 2023 21:58 GMT+10

[] Ranking at each section and finish

-:--- No data available at this section

NA No data available



Page 4/12



Horse/Jockey Name Final Rank Fastest Section Time (Section) Top Speed [km/h] (Section) Race State Scapini 0:08.97 (Overall) 65.9 (1200m) Finished



Toowoomba QLD Professional

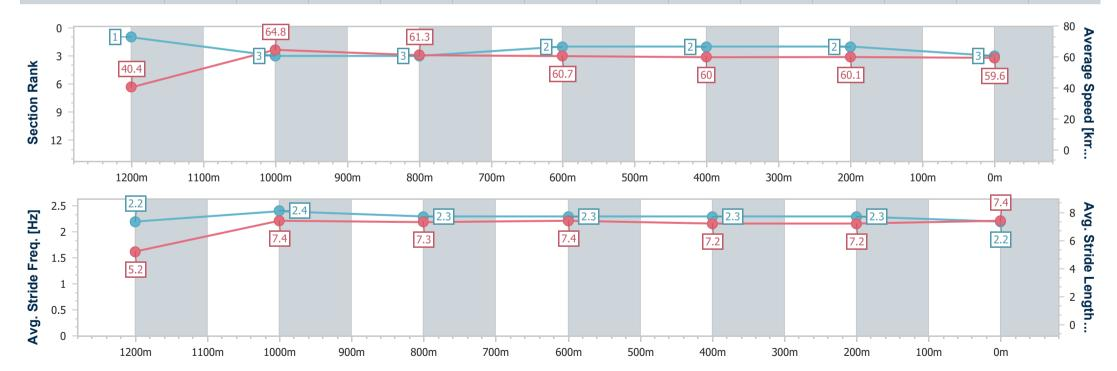
Race 3: Springs Early Education Class 3 Handicap - 1300m



21 October 2023 - 18:45

Track Rating: Good 3, Weather: Fine, Rail Position: +4m Entire

Section	Overall	1200m	1000m	800m	600m	400m	200m
Section Times	1:19.62 [3] (0:08.97)	1:10.65 [1] (0:11.05)	0:59.60 [3] (0:11.62)	0:47.98 [3] (0:11.88)	0:36.10 [2] (0:12.04)	0:24.06 [2] (0:12.02)	0:12.04 [2] (0:12.04)
Average Speed [km/h]	40.4	64.8	61.3	60.7	60.0	60.1	59.6
Top Speed [km/h]	43.7	65.9	65.8	61.8	61.5	61.0	60.4
Avg. Dist. to Rail [m]	6.8	2.7	2.3	1.0	0.3	0.8	1.3
Avg. Stride Freq. [Hz]	2.2	2.4	2.3	2.3	2.3	2.3	2.2
Avg. Stride Length [m]	5.2	7.4	7.3	7.4	7.2	7.2	7.4



Report Created: Sat 28 October 2023 21:58 GMT+10

[] Ranking at each section and finish

-:--- No data available at this section

NA No data available







Toowoomba QLD Professional

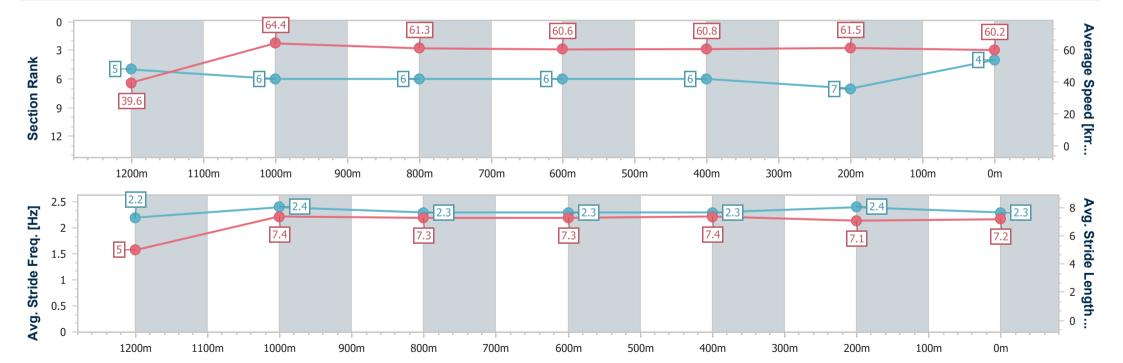
Race 3: Springs Early Education Class 3 Handicap - 1300m



21 October 2023 - 18:45

Track Rating: Good 3, Weather: Fine, Rail Position: +4m Entire

Section	Overall	1200m	1000m	800m	600m	400m	200m
Section Times	1:19.76 [4] (0:09.16)	1:10.60 [5] (0:11.22)	0:59.38 [6] (0:11.83)	0:47.55 [6] (0:11.88)	0:35.67 [6] (0:11.85)	0:23.82 [6] (0:11.81)	0:12.01 [7] (0:12.01)
Average Speed [km/h]	39.6	64.4	61.3	60.6	60.8	61.5	60.2
Top Speed [km/h]	43.2	65.3	65.2	61.7	62.1	62.2	62.1
Avg. Dist. to Rail [m]	8.9	1.8	1.1	0.3	0.4	2.9	4.0
Avg. Stride Freq. [Hz]	2.2	2.4	2.3	2.3	2.3	2.4	2.3
Avg. Stride Length [m]	5.0	7.4	7.3	7.3	7.4	7.1	7.2



Report Created: Sat 28 October 2023 21:58 GMT+10

[] Ranking at each section and finish

-:--- No data available at this section

NA No data available





Horse/Jockey Name Final Rank Fastest Section Time (Section) Top Speed [km/h] (Section) Race State Bearhug 4 0:09.38 (Overall) 65.9 (1200m) Finished



Toowoomba QLD Professional

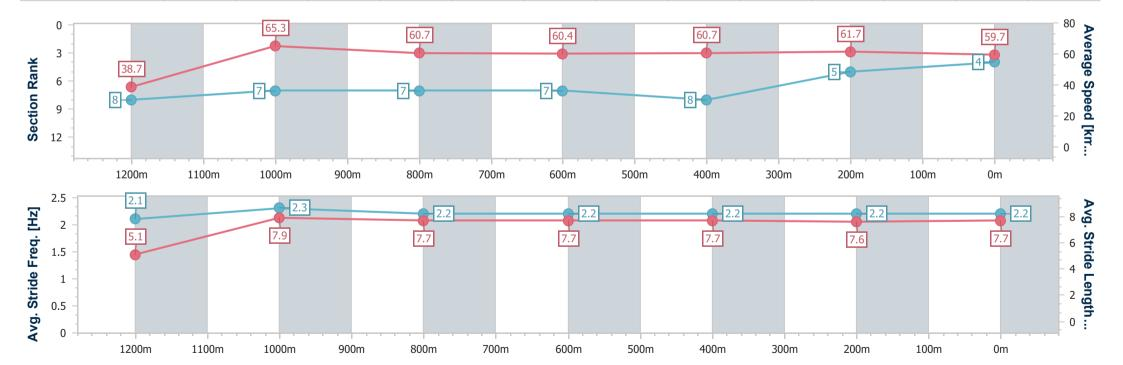
Race 3: Springs Early Education Class 3 Handicap - 1300m



21 October 2023 - 18:45

Track Rating: Good 3, Weather: Fine, Rail Position: +4m Entire

Section	Overall	1200m	1000m	800m	600m	400m	200m
Section Times	1:19.76 [4] (0:09.38)	1:10.38 [8] (0:11.07)	0:59.31 [7] (0:11.81)	0:47.50 [7] (0:11.91)	0:35.59 [7] (0:11.85)	0:23.74 [8] (0:11.68)	0:12.06 [5] (0:12.06)
Average Speed [km/h]	38.7	65.3	60.7	60.4	60.7	61.7	59.7
Top Speed [km/h]	42.9	65.9	65.7	61.1	62.1	62.4	62.5
Avg. Dist. to Rail [m]	8.0	0.8	1.1	0.6	0.3	0.5	0.8
Avg. Stride Freq. [Hz]	2.1	2.3	2.2	2.2	2.2	2.2	2.2
Avg. Stride Length [m]	5.1	7.9	7.7	7.7	7.7	7.6	7.7



Report Created: Sat 28 October 2023 21:58 GMT+10

[] Ranking at each section and finish

-:--- No data available at this section

NA No data available



Page 7/12





Toowoomba QLD Professional

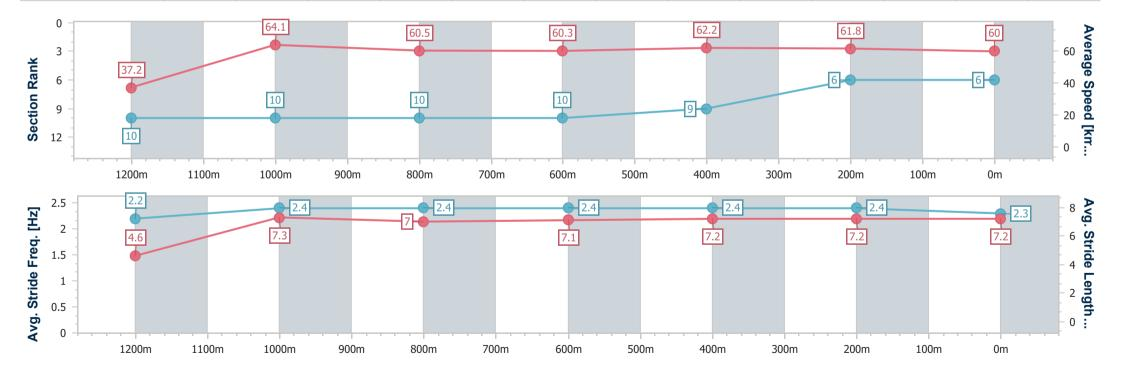
Race 3: Springs Early Education Class 3 Handicap - 1300m



21 October 2023 - 18:45

Track Rating: Good 3, Weather: Fine, Rail Position: +4m Entire

Section	Overall	1200m	1000m	800m	600m	400m	200m
Section Times	1:19.80 [6] (0:09.75)	1:10.05 [10] (0:11.23)	0:58.82 [10] (0:11.80)	0:47.02 [10] (0:11.86)	0:35.16 [10] (0:11.48)	0:23.68 [9] (0:11.63)	0:12.05 [6] (0:12.05)
Average Speed [km/h]	37.2	64.1	60.5	60.3	62.2	61.8	60.0
Top Speed [km/h]	43.2	64.9	65.0	60.9	62.6	62.9	62.6
Avg. Dist. to Rail [m]	8.2	1.4	2.4	2.5	2.5	0.7	0.6
Avg. Stride Freq. [Hz]	2.2	2.4	2.4	2.4	2.4	2.4	2.3
Avg. Stride Length [m]	4.6	7.3	7.0	7.1	7.2	7.2	7.2



Report Created: Sat 28 October 2023 21:58 GMT+10

[] Ranking at each section and finish

-:--- No data available at this section

NA No data available



Page 8/12



Horse/Jockey Name Tuhinga Final Rank 7 Fastest Section Time (Section) Top Speed [km/h] (Section) Race State Tuhinga 6.009.65 (Overall) 6.1200m) Finished



Toowoomba QLD Professional

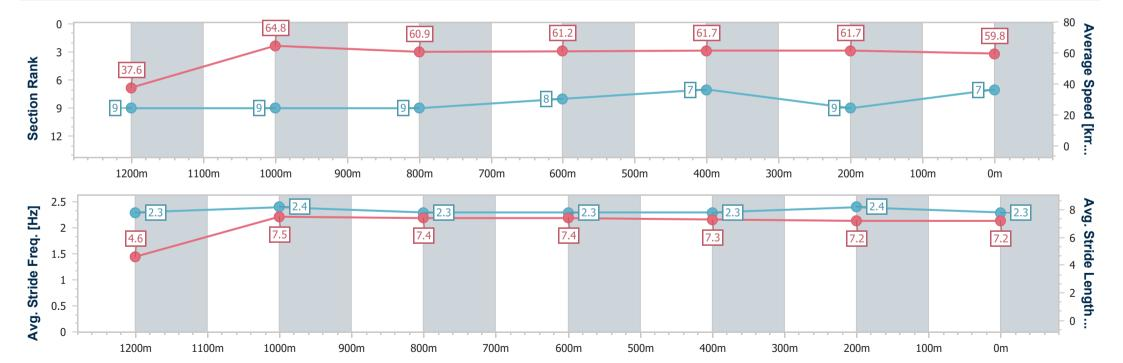
Race 3: Springs Early Education Class 3 Handicap - 1300m



21 October 2023 - 18:45

Track Rating: Good 3, Weather: Fine, Rail Position: +4m Entire

Section	Overall	1200m	1000m	800m	600m	400m	200m
Section Times	1:19.92 [7] (0:09.65)	1:10.27 [9] (0:11.08)	0:59.19 [9] (0:11.76)	0:47.43 [9] (0:11.71)	0:35.72 [8] (0:11.74)	0:23.98 [7] (0:11.87)	0:12.11 [9] (0:12.11)
Average Speed [km/h]	37.6	64.8	60.9	61.2	61.7	61.7	59.8
Top Speed [km/h]	43.5	65.8	65.8	62.1	62.2	62.4	62.2
Avg. Dist. to Rail [m]	7.4	1.5	1.6	0.9	0.7	4.5	5.8
Avg. Stride Freq. [Hz]	2.3	2.4	2.3	2.3	2.3	2.4	2.3
Avg. Stride Length [m]	4.6	7.5	7.4	7.4	7.3	7.2	7.2



Report Created: Sat 28 October 2023 21:58 GMT+10

[] Ranking at each section and finish

-:--- No data available at this section

NA No data available



Page 9/12



Horse/Jockey Name Final Rank Fastest Section Time (Section) Top Speed [km/h] (Section) Race State Going To The Sun 8 67.1 (1200m) Finished



Toowoomba QLD Professional

Race 3: Springs Early Education Class 3 Handicap - 1300m



21 October 2023 - 18:45

Track Rating: Good 3, Weather: Fine, Rail Position: +4m Entire

Section	Overall	1200m	1000m	800m	600m	400m	200m
Section Times	1:20.17 [8] (0:09.09)	1:11.08 [3] (0:10.88)	1:00.20 [2] (0:11.55)	0:48.65 [2] (0:12.10)	0:36.55 [3] (0:12.03)	0:24.52 [4] (0:12.05)	0:12.47 [4] (0:12.47)
Average Speed [km/h]	39.9	66.4	62.8	60.7	60.5	59.6	57.7
Top Speed [km/h]	43.9	67.1	66.9	63.3	61.3	61.0	60.6
Avg. Dist. to Rail [m]	5.5	1.4	2.8	3.7	1.5	1.1	1.8
Avg. Stride Freq. [Hz]	2.3	2.4	2.3	2.3	2.3	2.3	2.2
Avg. Stride Length [m]	4.8	7.6	7.5	7.3	7.2	7.1	7.2



Report Created: Sat 28 October 2023 21:58 GMT+10

[] Ranking at each section and finish

-:--- No data available at this section

NA No data available



Page 10/12



Horse/Jockey Name Final Rank 9 Fastest Section Time (Section) Top Speed [km/h] (Section) Race State Tomboy's Spirit 0:09.30 (Overall) 64.9 (1200m) Finished



Toowoomba QLD Professional

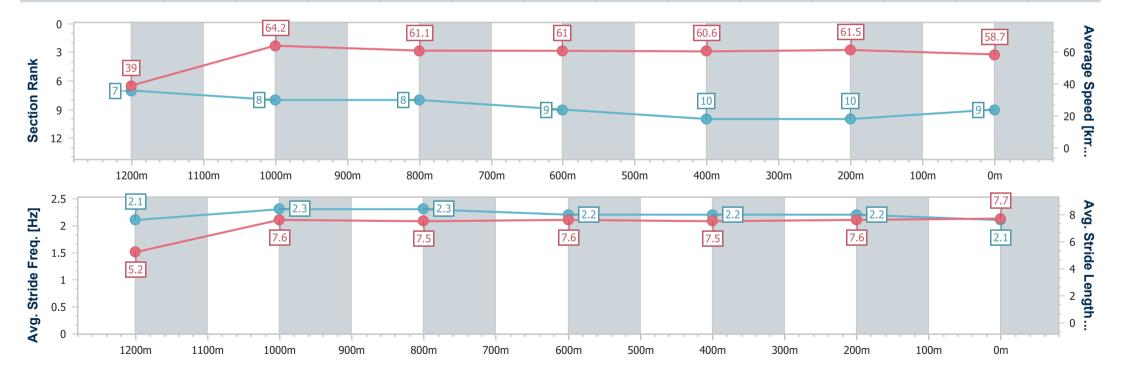
Race 3: Springs Early Education Class 3 Handicap - 1300m



21 October 2023 - 18:45

Track Rating: Good 3, Weather: Fine, Rail Position: +4m Entire

Section	Overall	1200m	1000m	800m	600m	400m	200m
Section Times	1:20.43 [9] (0:09.30)	1:11.13 [7] (0:11.23)	0:59.90 [8] (0:11.92)	0:47.98 [8] (0:11.94)	0:36.04 [9] (0:12.04)	0:24.00 [10] (0:11.74)	0:12.26 [10] (0:12.26)
Average Speed [km/h]	39.0	64.2	61.1	61.0	60.6	61.5	58.7
Top Speed [km/h]	43.4	64.9	64.9	62.2	61.6	62.1	62.0
Avg. Dist. to Rail [m]	8.9	1.2	1.7	3.8	1.9	0.8	3.3
Avg. Stride Freq. [Hz]	2.1	2.3	2.3	2.2	2.2	2.2	2.1
Avg. Stride Length [m]	5.2	7.6	7.5	7.6	7.5	7.6	7.7



Report Created: Sat 28 October 2023 21:58 GMT+10

[] Ranking at each section and finish

-:--- No data available at this section

NA No data available





Horse/Jockey Name It's A Mistake Final Rank 10 Fastest Section Time (Section) 0:09.15 (Overall) Top Speed [km/h] (Section) 66.9 (1200m) Race State Finished



Toowoomba QLD Professional

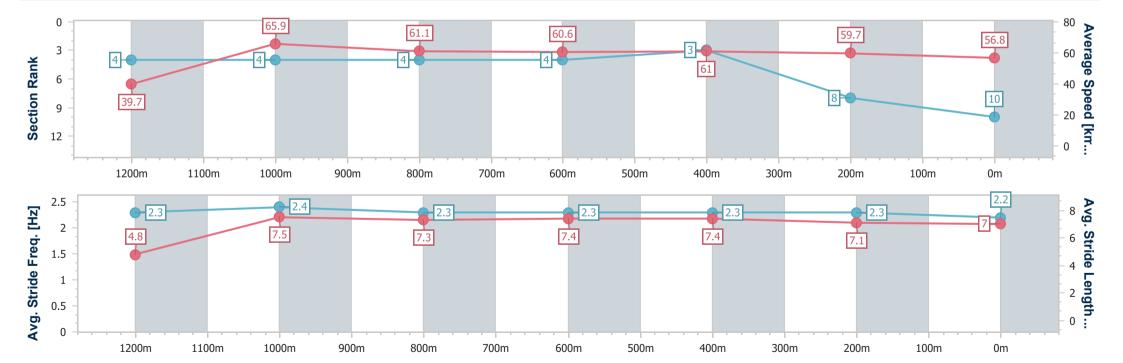
Race 3: Springs Early Education Class 3 Handicap - 1300m



21 October 2023 - 18:45

Track Rating: Good 3, Weather: Fine, Rail Position: +4m Entire

Section	Overall	1200m	1000m	800m	600m	400m	200m
Section Times	1:20.51 [10] (0:09.15)	1:11.36 [4] (0:10.96)	1:00.40 [4] (0:11.77)	0:48.63 [4] (0:11.90)	0:36.73 [4] (0:11.87)	0:24.86 [3] (0:12.11)	0:12.75 [8] (0:12.75)
Average Speed [km/h]	39.7	65.9	61.1	60.6	61.0	59.7	56.8
Top Speed [km/h]	43.6	66.9	66.6	61.7	62.2	61.2	60.5
Avg. Dist. to Rail [m]	10.8	2.1	0.2	0.2	0.5	2.5	2.6
Avg. Stride Freq. [Hz]	2.3	2.4	2.3	2.3	2.3	2.3	2.2
Avg. Stride Length [m]	4.8	7.5	7.3	7.4	7.4	7.1	7.0



Report Created: Sat 28 October 2023 21:58 GMT+10

[] Ranking at each section and finish

-:--- No data available at this section

NA No data available



Page 12/12