

Race 8: TERRY LUCAS REAL ESTATE Class 1 Handicap - 1000m

22 October 2023 - 17:07



#### Track Rating: Good 4, Weather: Fine, Rail Position: True

Section Field		5				Overall 0:57.50 (0:12.97)	800m 0:44.53 (0:10.07)	600m 0:34.46 (0:10.91)	400m 0:23.55 (0:11.22)	200m 0:12.33 (0:12.33)		Last 600m 0:34.46	
Rank	TAI	B Horse/Jockey	Barrier	Top Speed [km/h]	Fastest Section						Margin		Distance Travelled [m]
1	13	OUTWEIGHED	11	72.4	0:10.07	0:57.50 [1]	0:44.53 [1]	0:34.46 [1]	0:23.55 [1]	0:12.33 [1]	0:57.50	0:34.46	
		Sean Cormack		Overall	800m	(0:12.97)	(0:10.07)	(0:10.91)	(0:11.22)	(0:12.33)			
2	14	RAFALE JOLIE	3	72.0	0:10.14	0:57.68 [2]	0:44.69 [2]	0:34.55 [2]	0:23.52 [3]	0:12.28 [2]	1L	0:34.55	+0
		Cejay Graham		Overall	800m	(0:12.99)	(0:10.14)	(0:11.03)	(0:11.24)	(0:12.28)			
3	3	EVERLASTING STARS	6	70.8	0:10.38	0:57.80 [3]	0:44.70 [4]	0:34.32 [5]	0:23.45 [5]	0:12.32 [4]	1.5L	0:34.32	+3
		Mark Du Plessis		800m	800m	(0:13.10)	(0:10.38)	(0:10.87)	(0:11.13)	(0:12.32)			
4	8	SNOW BOUM	4	70.9	0:10.27	0:57.85 [4]	0:44.39 [9]	0:34.12 [8]	0:23.33 [6]	0:12.18 [6]	1.7L	0:34.12	-2
		Ben Thompson		800m	800m	(0:13.46)	(0:10.27)	(0:10.79)	(0:11.15)	(0:12.18)			
5	7	ARTIE PANTZ	13	72.1	0:10.27	0:57.99 [5]	0:44.71 [7]	0:34.44 [7]	0:23.28 [8]	0:12.27 [7]	2.5L	0:34.44	+7
		Damien Thornton		800m	800m	(0:13.28)	(0:10.27)	(0:11.16)	(0:11.01)	(0:12.27)			
6	16	TWOSEY	12	72.4	0:10.15	0:58.01 [6]	0:44.84 [5]	0:34.69 [3]	0:23.95 [2]	0:12.59 [3]	2.6L	0:34.69	+0
		Alexandra Bryan		800m	800m	(0:13.17)	(0:10.15)	(0:10.74)	(0:11.36)	(0:12.59)			
7	5	OCEAN ENDEAVOUR	5	71.7	0:10.22	0:58.12 [7]	0:44.85 [6]	0:34.63 [6]	0:23.80 [4]	0:12.58 [5]	3.1L	0:34.63	-4
		Emily Lang		800m	800m	(0:13.27)	(0:10.22)	(0:10.83)	(0:11.22)	(0:12.58)			
8	15	D'ESPRIT	10	70.3	0:10.71	0:58.74 [8]	0:45.38 [8]	0:34.67 [10]	0:23.53 [11]	0:12.23 [9]	6.6L	0:34.67	+3
		Tiffani Brooker		Overall	800m	(0:13.36)	(0:10.71)	(0:11.14)	(0:11.30)	(0:12.23)			
9	4	MARCH AS ONE	14	70.6	0:10.58	0:58.84 [9]	0:45.29 [11]	0:34.71 [11]	0:23.49 [12]	0:12.28 [10]	7.1L	0:34.71	+10
		Samantha Collett		800m	800m	(0:13.55)	(0:10.58)	(0:11.22)	(0:11.21)	(0:12.28)			
10	12	SCREAM QUEEN	8	71.7	0:10.37	0:59.13 [10]	0:46.10 [3]	0:35.73 [4]	0:24.52 [7]	0:12.90 [8]	8.6L	0:35.73	+2
		Karl Zechner		800m	800m	(0:13.03)	(0:10.37)	(0:11.21)	(0:11.62)	(0:12.90)			

Scratched: Super Zamboni (#2), Sooblond (#9), Voncostenuff (#10), It's Hells Bells (#11)

Report Created: Sun 22 October 2023 17:28 GMT+ (Note: Timing is based on position data)

- [] Ranking at each section and finish
- -:--.-- No data available at this section
- NA No data available

- SCN Saddle cloth number DNF Did not finish
- **DNT** Did not track



Page 1/14



#### Race 8: TERRY LUCAS REAL ESTATE Class 1 Handicap - 1000m

22 October 2023 - 17:07



#### Track Rating: Good 4, Weather: Fine, Rail Position: True

Secti Field		95				Overall 0:57.50 (0:12.97)	800m 0:44.53 (0:10.07)	600m 0:34.46 (0:10.91)	400m 0:23.55 (0:11.22)	200m 0:12.33 (0:12.33)		Last 600m 0:34.46	
Rank	α TA	B Horse/Jockey	Barrier	Top Speed [km/h]	Fastest Section						Margin		Distance Travelled [m]
11	1	NOTHING SILLY	1	70.3	0:10.42	0:59.54 [11]	0:45.77 [12]	0:35.35 [12]	0:24.51 [9]	0:12.92 [11]	10.9L	0:35.35	-5
		James Orman		Overall	800m	(0:13.77)	(0:10.42)	(0:10.84)	(0:11.59)	(0:12.92)			
12	6	SINGAPORE LADY	7	72.2	0:10.36	0:59.69 [12]	0:46.21 [10]	0:35.85 [9]	0:24.65 [10]	0:13.06 [12]	11.7L	0:35.85	+1
		Angela Jones		Overall	800m	(0:13.48)	(0:10.36)	(0:11.20)	(0:11.59)	(0:13.06)			

Scratched: Super Zamboni (#2), Sooblond (#9), Voncostenuff (#10), It's Hells Bells (#11)

Report Created: Sun 22 October 2023 17:28 GMT+ (Note: Timing is based on position data)

- [] Ranking at each section and finish
- -:--- No data available at this section

NA No data available

SCN Saddle cloth number DNF Did not finish

**DNT** Did not track



Page 2/14

	Horse/Jockey Name	Outweighed
	Final Rank	1
	Fastest Section Time (Section)	0:10.07 (800m)
	Top Speed [km/h] (Section)	72.4 (Overall)
	Race State	Finished

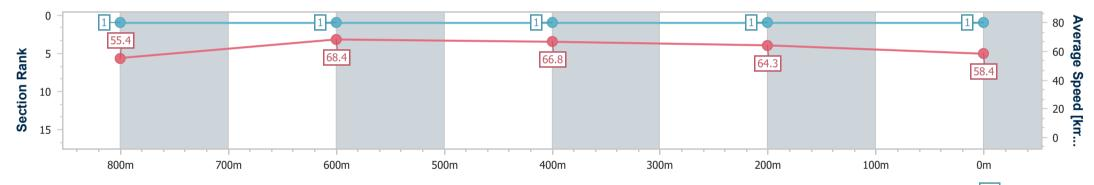


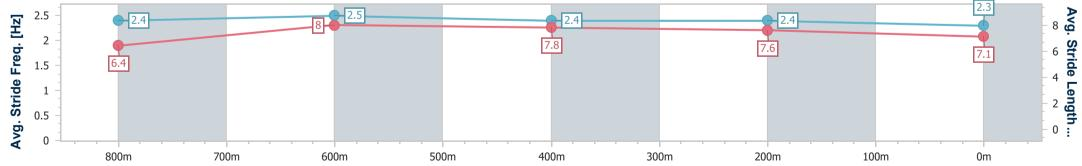
Race 8: TERRY LUCAS REAL ESTATE Class 1 Handicap -1000m 22 October 2023 - 17:07



Track Rating: Good 4, Weather: Fine, Rail Position: True

Section	Overall	800m	600m	400m	200m				
Section Times	0:57.50 [1] (0:12.97)	0:44.53 [1] (0:10.07)	0:34.46 [1] (0:10.91)	0:23.55 [1] (0:11.22)	0:12.33 [1] (0:12.33)				
Average Speed [km/h]	55.4	68.4	66.8	64.3	58.4				
Top Speed [km/h]	72.4	72.4	69.4	64.7	62.1				
Avg. Dist. to Rail [m]	8.1	2.1	2.1	5.5	6.3				
Avg. Stride Freq. [Hz]	2.4	2.5	2.4	2.4	2.3				
Avg. Stride Length [m]	6.4	8.0	7.8	7.6	7.1				





Report Created: Sun 22 October 2023 17:28 GMT+10

[] Ranking at each section and finish

-:--- No data available at this section

NA No data available



Page 3/14

Horse/Jockey Name	Rafale Jolie
Final Rank	2
Fastest Section Time (Section)	0:10.14 (800m)
Top Speed [km/h] (Section)	72.0 (Overall)
Race State	Finished

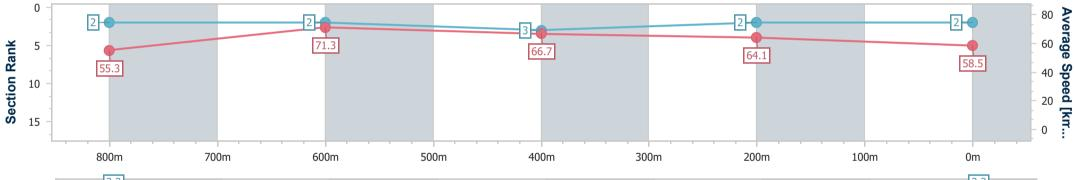


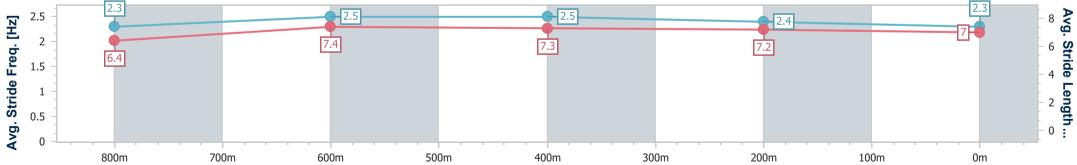
Race 8: TERRY LUCAS REAL ESTATE Class 1 Handicap -1000m 22 October 2023 - 17:07



Track Rating: Good 4, Weather: Fine, Rail Position: True

Section	Overall	800m	600m	400m	200m	
Section Times	0:57.68 [2] (0:12.99)	0:44.69 [2] (0:10.14)	0:34.55 [2] (0:11.03)	0:23.52 [3] (0:11.24)	0:12.28 [2] (0:12.28)	
Average Speed [km/h]	55.3	71.3	66.7	64.1	58.5	
Top Speed [km/h]	72.0	72.0	69.1	67.1	61.9	
Avg. Dist. to Rail [m]	1.8	1.2	3.6	5.7	5.4	
Avg. Stride Freq. [Hz]	2.3	2.5	2.5	2.4	2.3	
Avg. Stride Length [m]	6.4	7.4	7.3	7.2	7.0	





Report Created: Sun 22 October 2023 17:28 GMT+10

[] Ranking at each section and finish

-:--- No data available at this section

NA No data available



Page 4/14

Т

Horse/Jockey Name	Everlasting Stars
Final Rank	3
Fastest Section Time (Section)	0:10.38 (800m)
Top Speed [km/h] (Section)	70.8 (800m)
Race State	Finished



## Sunshine Coast QLD Professional

Race 8: TERRY LUCAS REAL ESTATE Class 1 Handicap -1000m 22 October 2023 - 17:07



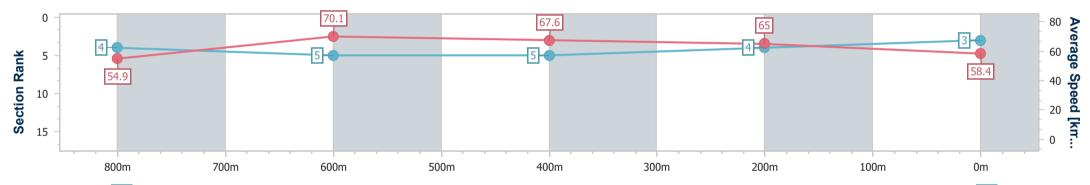
Page 5/14

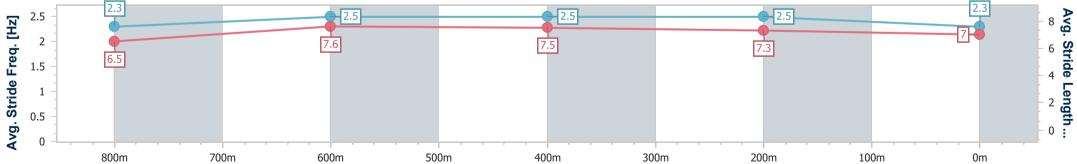
TRIPLESDATA

Track Rating: Good 4, Weather: Fine, Rail Position: True

data processed by

Section	Overall	800m	600m	400m	200m				
Section Times	0:57.80 [3] (0:13.10)	0:44.70 [4] (0:10.38)	0:34.32 [5] (0:10.87)	0:23.45 [5] (0:11.13)	0:12.32 [4] (0:12.32)				
Average Speed [km/h]	54.9	70.1	67.6	65.0	58.4				
Top Speed [km/h]	69.8	70.8	68.9	66.6	61.8				
Avg. Dist. to Rail [m]	5.8	2.8	3.8	9.0	10.0				
Avg. Stride Freq. [Hz]	2.3	2.5	2.5	2.5	2.3				
Avg. Stride Length [m]	6.5	7.6	7.5	7.3	7.0				





Report Created: Sun 22 October 2023 17:28 GMT+10

[] Ranking at each section and finish

-:--- No data available at this section

1	

Horse/Jockey Name	Snow Boum
Final Rank	4
Fastest Section Time (Section)	0:10.27 (800m)
Top Speed [km/h] (Section)	70.9 (800m)
Race State	Finished



Race 8: TERRY LUCAS REAL ESTATE Class 1 Handicap - 1000m



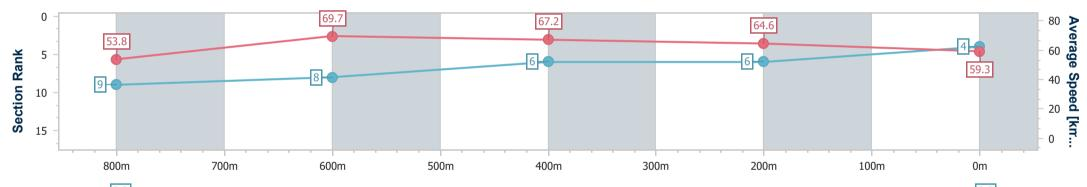
Page 6/14

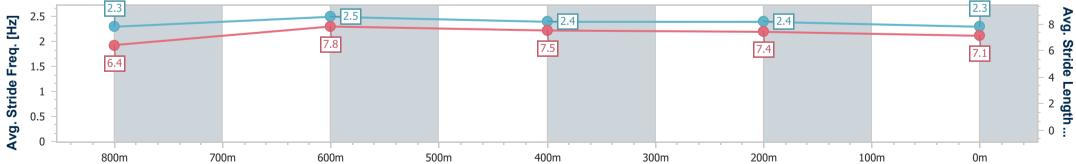
TRIPLESDATA

22 October 2023 - 17:07 Track Rating: Good 4, Weather: Fine, Rail Position: True

data processed by

Section	Overall	800m	600m	400m	200m				
Section Times	0:57.85 [4] (0:13.46)	0:44.39 [9] (0:10.27)	0:34.12 [8] (0:10.79)	0:23.33 [6] (0:11.15)	0:12.18 [6] (0:12.18)				
Average Speed [km/h]	53.8	69.7	67.2	64.6	59.3				
Top Speed [km/h]	69.7	70.9	68.9	66.2	63.4				
Avg. Dist. to Rail [m]	2.9	1.0	1.3	5.5	3.8				
Avg. Stride Freq. [Hz]	2.3	2.5	2.4	2.4	2.3				
Avg. Stride Length [m]	6.4	7.8	7.5	7.4	7.1				





#### Report Created: Sun 22 October 2023 17:28 GMT+10

[] Ranking at each section and finish

-:--- No data available at this section

1	

Artie Pantz
5
0:10.27 (800m)
72.1 (800m)
Finished



Race 8: TERRY LUCAS REAL ESTATE Class 1 Handicap -1000m 22 October 2023 - 17:07



Page 7/14

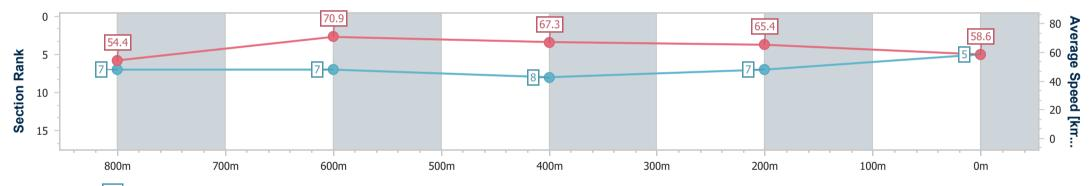
TRIPLESDATA

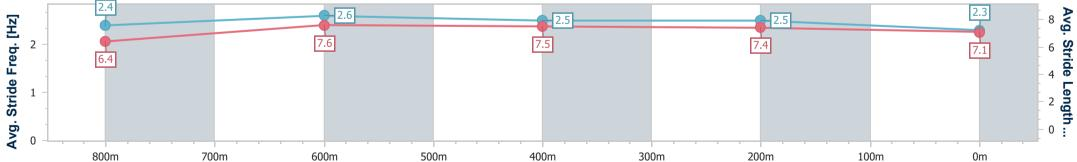
Track Rating: Good 4, Weather: Fine, Rail Position: True

data processed by

(1)

Section	Overall	800m	600m	400m	200m				
Section Times	0:57.99 [5] (0:13.28)	0:44.71 [7] (0:10.27)	0:34.44 [7] (0:11.16)	0:23.28 [8] (0:11.01)	0:12.27 [7] (0:12.27)				
Average Speed [km/h]	54.4	70.9	67.3	65.4	58.6				
Top Speed [km/h]	70.1	72.1	68.8	67.8	62.8				
Avg. Dist. to Rail [m]	10.4	4.1	6.5	12.4	12.6				
Avg. Stride Freq. [Hz]	2.4	2.6	2.5	2.5	2.3				
Avg. Stride Length [m]	6.4	7.6	7.5	7.4	7.1				





Report Created: Sun 22 October 2023 17:28 GMT+10

[] Ranking at each section and finish

-:--- No data available at this section

Horse/Jockey Name	Twosey
Final Rank	6
Fastest Section Time (Section)	0:10.15 (800m)
Top Speed [km/h] (Section)	72.4 (800m)
Race State	Finished

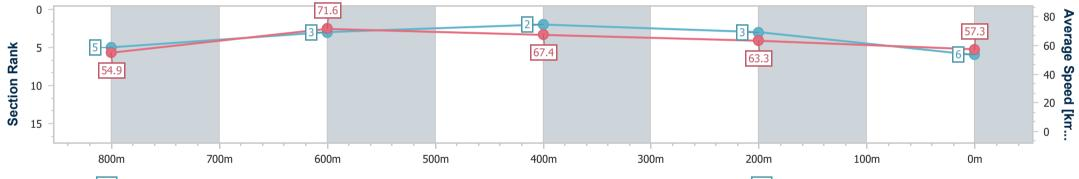


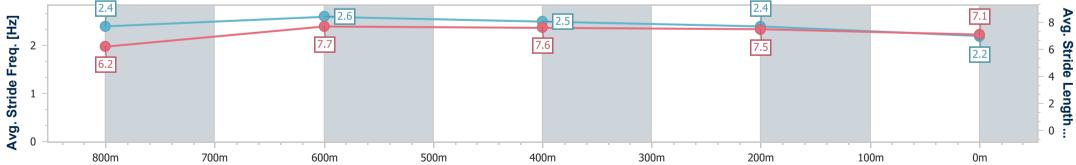
Race 8: TERRY LUCAS REAL ESTATE Class 1 Handicap -1000m 22 October 2023 - 17:07



Track Rating: Good 4, Weather: Fine, Rail Position: True

Section	Overall	800m	600m	400m	200m
Section Times	0:58.01 [6] (0:13.17)	0:44.84 [5] (0:10.15)	0:34.69 [3] (0:10.74)	0:23.95 [2] (0:11.36)	0:12.59 [3] (0:12.59)
Average Speed [km/h]	54.9	71.6	67.4	63.3	57.3
Top Speed [km/h]	71.9	72.4	70.3	65.0	61.2
Avg. Dist. to Rail [m]	9.7	3.4	1.1	5.8	6.1
Avg. Stride Freq. [Hz]	2.4	2.6	2.5	2.4	2.2
Avg. Stride Length [m]	6.2	7.7	7.6	7.5	7.1





Report Created: Sun 22 October 2023 17:28 GMT+10

[] Ranking at each section and finish

-:--- No data available at this section

NA No data available



Page 8/14

Horse/Jockey Name	Ocean Endeavour
Final Rank	7
Fastest Section Time (Section)	0:10.22 (800m)
Top Speed [km/h] (Section)	71.7 (800m)
Race State	Finished

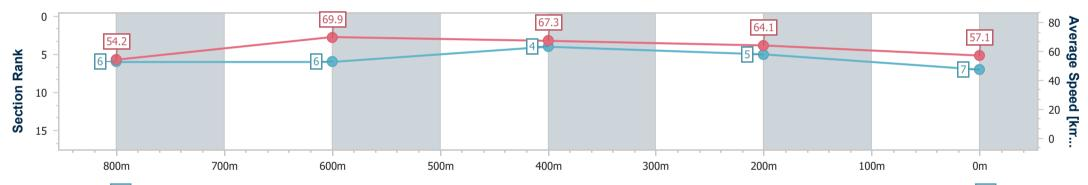


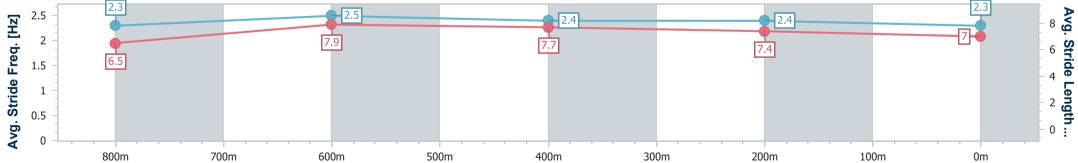
Race 8: TERRY LUCAS REAL ESTATE Class 1 Handicap -1000m 22 October 2023 - 17:07



Track Rating: Good 4, Weather: Fine, Rail Position: True

Section	Overall	800m	600m	400m	200m				
Section Times	0:58.12 [7] (0:13.27)	0:44.85 [6] (0:10.22)	0:34.63 [6] (0:10.83)	0:23.80 [4] (0:11.22)	0:12.58 [5] (0:12.58)				
Average Speed [km/h]	54.2	69.9	67.3	64.1	57.1				
Top Speed [km/h]	71.4	71.7	69.7	66.6	61.9				
Avg. Dist. to Rail [m]	2.3	1.1	1.8	4.2	3.3				
Avg. Stride Freq. [Hz]	2.3	2.5	2.4	2.4	2.3				
Avg. Stride Length [m]	6.5	7.9	7.7	7.4	7.0				





#### Report Created: Sun 22 October 2023 17:28 GMT+10

[] Ranking at each section and finish

-:--- No data available at this section

NA No data available



Page 9/14

Horse/Jockey Name	D'esprit
Final Rank	8
Fastest Section Time (Section)	0:10.71 (800m)
Top Speed [km/h] (Section)	70.3 (Overall)
Race State	Finished

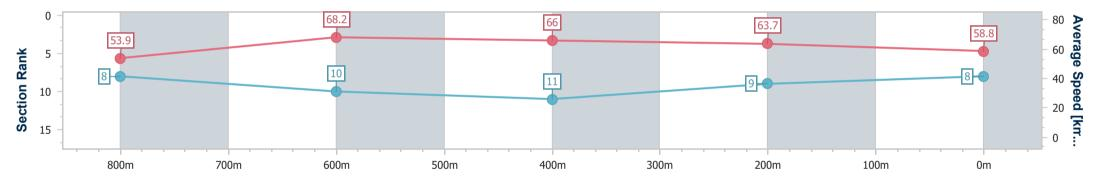


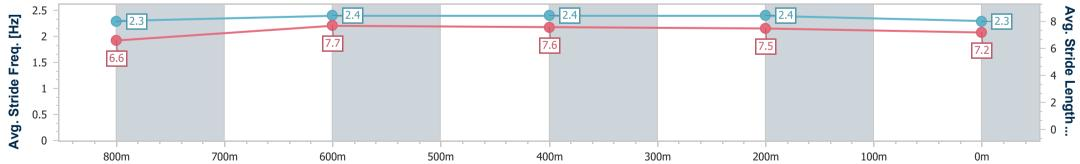
Race 8: TERRY LUCAS REAL ESTATE Class 1 Handicap - 1000m



22 October 2023 - 17:07 Track Rating: Good 4, Weather: Fine, Rail Position: True

Section	Overall	800m	600m	400m	200m				
Section Times	0:58.74 [8] (0:13.36)	0:45.38 [8] (0:10.71)	0:34.67 [10] (0:11.14)	0:23.53 [11] (0:11.30)	0:12.23 [9] (0:12.23)				
Average Speed [km/h]	53.9	68.2	66.0	63.7	58.8				
Top Speed [km/h]	70.3	69.5	67.9	65.7	61.2				
Avg. Dist. to Rail [m]	7.2	4.0	3.9	7.4	8.6				
Avg. Stride Freq. [Hz]	2.3	2.4	2.4	2.4	2.3				
Avg. Stride Length [m]	6.6	7.7	7.6	7.5	7.2				





Report Created: Sun 22 October 2023 17:28 GMT+10

[] Ranking at each section and finish

-:--- No data available at this section

NA No data available



Page 10/14

Horse/Jockey Name	March As One
Final Rank	9
Fastest Section Time (Section)	0:10.58 (800m)
Top Speed [km/h] (Section)	70.6 (800m)
Race State	Finished



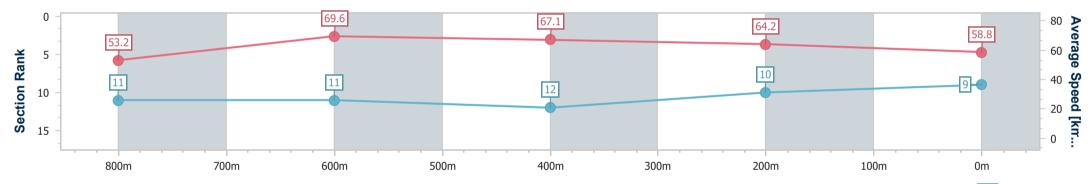
### Sunshine Coast QLD Professional

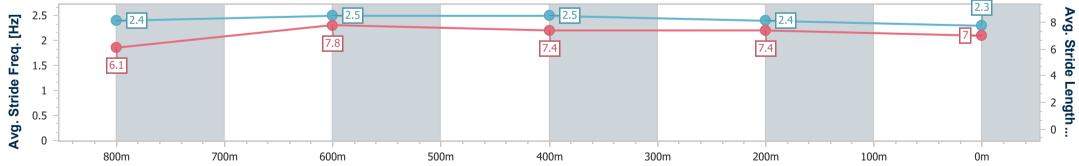
Race 8: TERRY LUCAS REAL ESTATE Class 1 Handicap -1000m



22 October 2023 - 17:07 Track Rating: Good 4, Weather: Fine, Rail Position: True

Section	Overall	800m	600m	400m	200m				
Section Times	0:58.84 [9] (0:13.55)	0:45.29 [11] (0:10.58)	0:34.71 [11] (0:11.22)	0:23.49 [12] (0:11.21)	0:12.28 [10] (0:12.28)				
Average Speed [km/h]	53.2	69.6	67.1	64.2	58.8				
Top Speed [km/h]	69.6	70.6	68.2	66.1	61.4				
Avg. Dist. to Rail [m]	12.9	5.5	8.0	12.4	13.5				
Avg. Stride Freq. [Hz]	2.4	2.5	2.5	2.4	2.3				
Avg. Stride Length [m]	6.1	7.8	7.4	7.4	7.0				





Report Created: Sun 22 October 2023 17:28 GMT+10

[] Ranking at each section and finish

No data available at this section -0----

NA No data available



Page 11/14

Horse/Jockey Name	Scream Queen
Final Rank	10
Fastest Section Time (Section)	0:10.37 (800m)
Top Speed [km/h] (Section)	71.7 (800m)
Race State	Finished

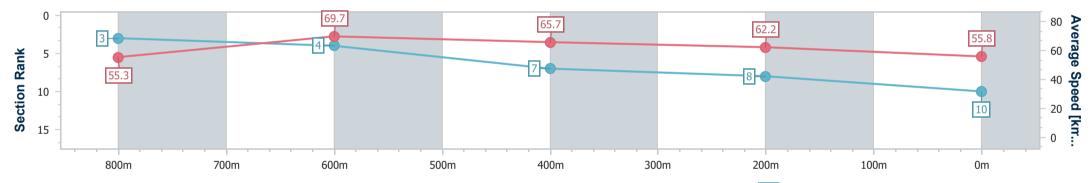


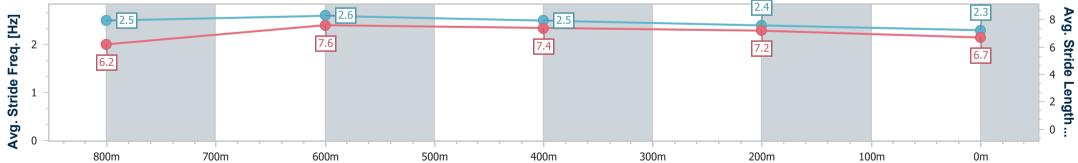
Race 8: TERRY LUCAS REAL ESTATE Class 1 Handicap -1000m 22 October 2023 - 17:07



Track Rating: Good 4, Weather: Fine, Rail Position: True

Section	Overall	800m	600m	400m	200m
Section Times	0:59.13 [10] (0:13.03)	0:46.10 [3] (0:10.37)	0:35.73 [4] (0:11.21)	0:24.52 [7] (0:11.62)	0:12.90 [8] (0:12.90)
Average Speed [km/h]	55.3	69.7	65.7	62.2	55.8
Top Speed [km/h]	71.5	71.7	68.9	64.0	60.0
Avg. Dist. to Rail [m]	7.1	2.7	3.9	7.9	8.2
Avg. Stride Freq. [Hz]	2.5	2.6	2.5	2.4	2.3
Avg. Stride Length [m]	6.2	7.6	7.4	7.2	6.7





Report Created: Sun 22 October 2023 17:28 GMT+10

[] Ranking at each section and finish

-:--- No data available at this section

NA No data available



Page 12/14

Horse/Jockey Name	Nothing Silly
Final Rank	11
Fastest Section Time (Section)	0:10.42 (800m)
Top Speed [km/h] (Section)	70.3 (Overall)
Race State	Finished



Race 8: TERRY LUCAS REAL ESTATE Class 1 Handicap -1000m 22 October 2023 - 17:07

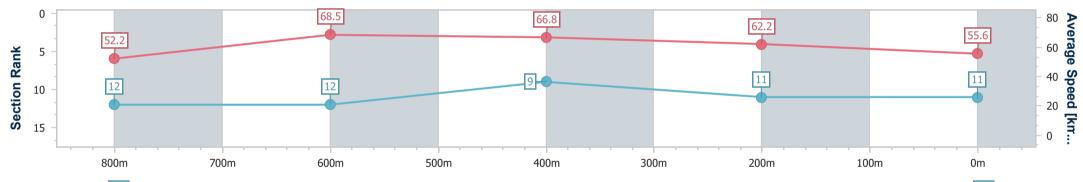


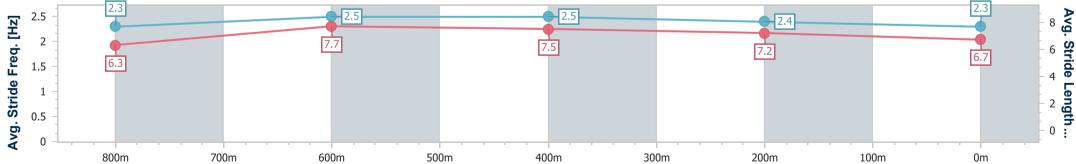
Page 13/14

data processed by

Track Rating: Good 4, Weather: Fine, Rail Position: True

Section	Overall	800m	600m	400m	200m				
Section Times	0:59.54 [11] (0:13.77)	0:45.77 [12] (0:10.42)	0:35.35 [12] (0:10.84)	0:24.51 [9] (0:11.59)	0:12.92 [11] (0:12.92)				
Average Speed [km/h]	52.2	68.5	66.8	62.2	55.6				
Top Speed [km/h]	70.3	70.2	68.5	65.7	59.5				
Avg. Dist. to Rail [m]	1.0	1.3	1.2	3.9	4.3				
Avg. Stride Freq. [Hz]	2.3	2.5	2.5	2.4	2.3				
Avg. Stride Length [m]	6.3	7.7	7.5	7.2	6.7				





#### Report Created: Sun 22 October 2023 17:28 GMT+10

[] Ranking at each section and finish

-:--- No data available at this section

Т

Horse/Jockey Name	Singapore Lady
Final Rank	12
Fastest Section Time (Section)	0:10.36 (800m)
Top Speed [km/h] (Section)	72.2 (Overall)
Race State	Finished



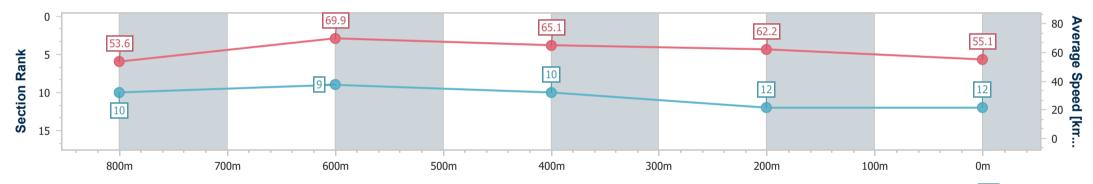
# Sunshine Coast QLD Professional

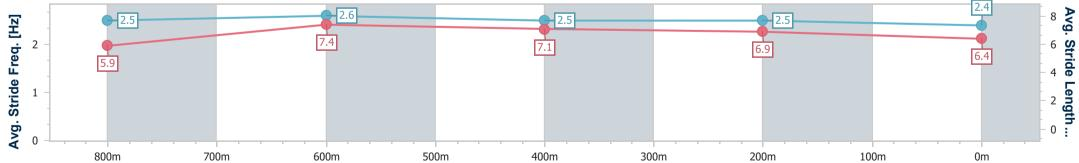
Race 8: TERRY LUCAS REAL ESTATE Class 1 Handicap -1000m 22 October 2023 - 17:07



Track Rating: Good 4, Weather: Fine, Rail Position: True

Section	Overall	800m	600m	400m	200m				
Section Times	0:59.69 [12] (0:13.48)	0:46.21 [10] (0:10.36)	0:35.85 [9] (0:11.20)	0:24.65 [10] (0:11.59)	0:13.06 [12] (0:13.06)				
Average Speed [km/h]	53.6	69.9	65.1	62.2	55.1				
Top Speed [km/h]	72.2	72.1	67.3	65.0	59.5				
Avg. Dist. to Rail [m]	4.5	1.3	2.5	5.6	6.6				
Avg. Stride Freq. [Hz]	2.5	2.6	2.5	2.5	2.4				
Avg. Stride Length [m]	5.9	7.4	7.1	6.9	6.4				





Report Created: Sun 22 October 2023 17:28 GMT+10

[] Ranking at each section and finish

-:--- No data available at this section

NA No data available



Page 14/14