

Sunshine Coast QLD Professional

Race 3: BOQ COOLUM BEACH Class 4 Handicap - 1300m



29 October 2023 - 14:23

Track Rating: Good 4, Weather: Fine, Rail Position: +3m Entire

Sectio Field 1		5				Overall 1:18.32 (0:08.01)	1200m 1:10.31 (0:11.79)	1000m 0:58.52 (0:12.15)	800m 0:46.37 (0:12.18)	600m 0:34.19 (0:11.70)	400m 0:22.49 (0:10.97)	Last 600m 0:34.19	
Rank	TAB	3 Horse/Jockey	Barrier	Top Speed [km/h]	Fastest Section								Distance Travelled [m]
1	5	ALLEZ ZOU	4	67.2	0:08.17	1:18.32 [1]	1:10.15 [3]	0:58.06 [4]	0:45.91 [4]	0:33.83 [4]	0:22.24 [3]	0:33.83	
		Robbie Dolan		400m	Overall	(0:08.17)	(0:12.09)	(0:12.15)	(0:12.08)	(0:11.59)	(0:10.89)		
2	6	BURNT BY BERNIE	5	66.4	0:08.01	1:18.48 [2]	1:10.47 [1]	0:58.68 [1]	0:46.53 [1]	0:34.35 [1]	0:22.65 [1]	0:34.35	-3
		Damien Thornton		400m	Overall	(0:08.01)	(0:11.79)	(0:12.15)	(0:12.18)	(0:11.70)	(0:10.99)		
3	7	HOOT 'N' HOLLER	6	66.6	0:08.10	1:18.53 [3]	1:10.43 [2]	0:58.50 [2]	0:46.40 [2]	0:34.26 [2]	0:22.61 [2]	0:34.26	-1
		Ben Thompson		400m	Overall	(0:08.10)	(0:11.93)	(0:12.10)	(0:12.14)	(0:11.65)	(0:10.88)		
4	4	HE KNOWS	9	67.0	0:08.61	1:18.79 [4]	1:10.18 [7]	0:58.32 [5]	0:46.23 [5]	0:34.21 [5]	0:22.57 [5]	0:34.21	-2
		Mark Du Plessis		400m	Overall	(0:08.61)	(0:11.86)	(0:12.09)	(0:12.02)	(0:11.64)	(0:10.95)		
5	3	TAVIS TOWN	7	66.2	0:08.25	1:18.80 [5]	1:10.55 [4]	0:58.31 [6]	0:46.11 [6]	0:34.10 [6]	0:22.48 [6]	0:34.10	+1
		Samantha Collett		400m	Overall	(0:08.25)	(0:12.24)	(0:12.20)	(0:12.01)	(0:11.62)	(0:10.93)		
6	9	ABOVE THE SKY	8	65.8	0:08.54	1:19.08 [6]	1:10.54 [6]	0:58.40 [7]	0:46.23 [7]	0:34.15 [7]	0:22.53 [7]	0:34.15	-1
		Jake Bayliss		400m	Overall	(0:08.54)	(0:12.14)	(0:12.17)	(0:12.08)	(0:11.62)	(0:11.00)		
7	8	LUCKY BEAN	2	65.4	0:08.45	1:19.14 [7]	1:10.69 [5]	0:58.89 [3]	0:46.84 [3]	0:34.74 [3]	0:23.04 [4]	0:34.74	-2
		Cejay Graham		400m	Overall	(0:08.45)	(0:11.80)	(0:12.05)	(0:12.10)	(0:11.70)	(0:11.13)		

Scratched: The Drover (#1), Vendidit (#2)

Report Created: Sun 29 October 2023 14:42 GMT+ (Note: Timing is based on position data)

[] Ranking at each section and finish:---- No data available at this sectionNo data available

SCN Saddle cloth number
DNF Did not finish
DNT Did not track





Sunshine Coast QLD Professional

Race 3: BOQ COOLUM BEACH Class 4 Handicap - 1300m



29 October 2023 - 14:23

Track Rating: Good 4, Weather: Fine, Rail Position: +3m Entire

Section Field		;				200m 0:11.52 (0:11.52)			Last 600n 0:34.19	1
Rank	TAB	Horse/Jockey	Barrier	Top Speed [km/h]	Fastest Section		Margin			Distance Travelled [m]
1	5	ALLEZ ZOU	4	67.2	0:08.17	0:11.35 [3]	1:18.32		0:33.83	
		Robbie Dolan		400m	Overall	(0:11.35)				
2	6	BURNT BY BERNIE	5	66.4	0:08.01	0:11.66 [2]	0.8L		0:34.35	-3
		Damien Thornton		400m	Overall	(0:11.66)				
3	7	HOOT 'N' HOLLER	6	66.6	0:08.10	0:11.73 [1]	1L		0:34.26	-1
		Ben Thompson		400m	Overall	(0:11.73)				
4	4	HE KNOWS	9	67.0	0:08.61	0:11.62 [4]	2.5L		0:34.21	-2
		Mark Du Plessis		400m	Overall	(0:11.62)				
5	3	TAVIS TOWN	7	66.2	0:08.25	0:11.55 [6]	2.6L		0:34.10	+1
		Samantha Collett		400m	Overall	(0:11.55)				
6	9	ABOVE THE SKY	8	65.8	0:08.54	0:11.53 [7]	4.1L		0:34.15	-1
		Jake Bayliss		400m	Overall	(0:11.53)				
7	8	LUCKY BEAN	2	65.4	0:08.45	0:11.91 [5]	4.3L		0:34.74	-2
		Cejay Graham		400m	Overall	(0:11.91)				

Scratched: The Drover (#1), Vendidit (#2)





SCN Saddle cloth number
DNF Did not finish
DNT Did not track





Horse/Jockey Name Allez Zou Final Rank 1 Fastest Section Time (Section) Top Speed [km/h] (Section) Race State Allez Zou 67.2 (400m) Finished



Sunshine Coast QLD Professional

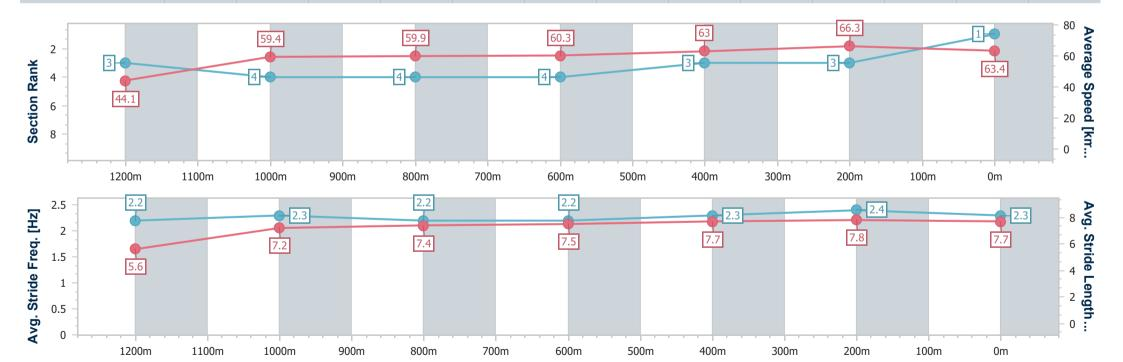
Race 3: BOQ COOLUM BEACH Class 4 Handicap - 1300m



29 October 2023 - 14:23

Track Rating: Good 4, Weather: Fine, Rail Position: +3m Entire

Section	Overall	1200m	1000m	800m	600m	400m	200m
Section Times	1:18.32 [1] (0:08.17)	1:10.15 [3] (0:12.09)	0:58.06 [4] (0:12.15)	0:45.91 [4] (0:12.08)	0:33.83 [4] (0:11.59)	0:22.24 [3] (0:10.89)	0:11.35 [3] (0:11.35)
Average Speed [km/h]	44.1	59.4	59.9	60.3	63.0	66.3	63.4
Top Speed [km/h]	57.7	60.2	60.5	61.4	65.3	67.2	65.7
Avg. Dist. to Rail [m]	5.2	3.8	2.9	2.2	2.4	6.0	6.4
Avg. Stride Freq. [Hz]	2.2	2.3	2.2	2.2	2.3	2.4	2.3
Avg. Stride Length [m]	5.6	7.2	7.4	7.5	7.7	7.8	7.7



Report Created: Sun 29 October 2023 14:42 GMT+10

[] Ranking at each section and finish

-:--- No data available at this section

NA No data available





Horse/Jockey Name Final Rank 2 Fastest Section Time (Section) Top Speed [km/h] (Section) Race State Burnt By Bernie 2 0:08.01 (Overall) 66.4 (400m) Finished



Sunshine Coast QLD Professional

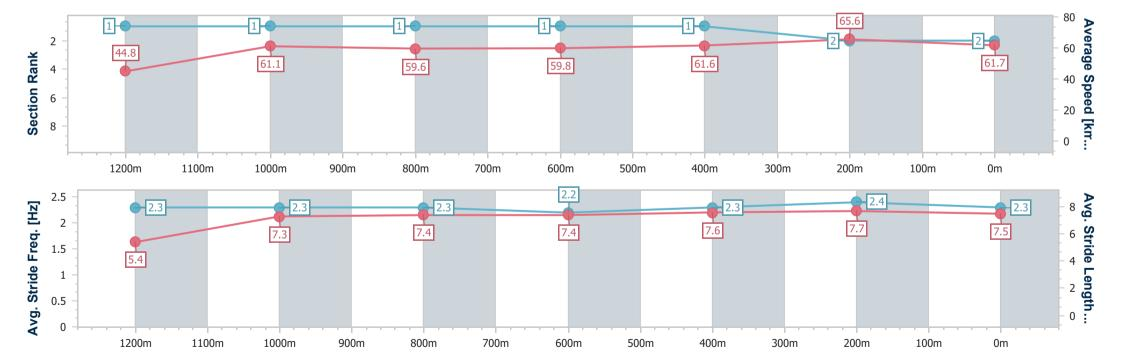
Race 3: BOQ COOLUM BEACH Class 4 Handicap - 1300m



29 October 2023 - 14:23

Track Rating: Good 4, Weather: Fine, Rail Position: +3m Entire

Section	Overall	1200m	1000m	800m	600m	400m	200m
Section Times	1:18.48 [2] (0:08.01)	1:10.47 [1] (0:11.79)	0:58.68 [1] (0:12.15)	0:46.53 [1] (0:12.18)	0:34.35 [1] (0:11.70)	0:22.65 [1] (0:10.99)	0:11.66 [2] (0:11.66)
Average Speed [km/h]	44.8	61.1	59.6	59.8	61.6	65.6	61.7
Top Speed [km/h]	60.1	61.6	60.5	60.5	64.0	66.4	64.5
Avg. Dist. to Rail [m]	6.6	4.5	2.6	1.7	0.4	2.6	2.5
Avg. Stride Freq. [Hz]	2.3	2.3	2.3	2.2	2.3	2.4	2.3
Avg. Stride Length [m]	5.4	7.3	7.4	7.4	7.6	7.7	7.5



Report Created: Sun 29 October 2023 14:42 GMT+10

[] Ranking at each section and finish

-:--- No data available at this section

NA No data available



Page 4/9



Horse/Jockey Name Final Rank Fastest Section Time (Section) Top Speed [km/h] (Section) Race State Hoot 'N' Holler 0:08.10 (Overall) 66.6 (400m) Finished



Sunshine Coast QLD Professional

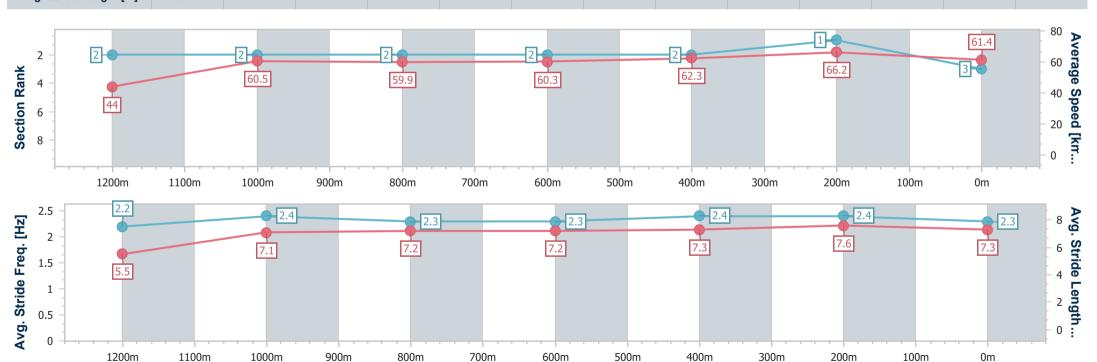
Race 3: BOQ COOLUM BEACH Class 4 Handicap - 1300m



29 October 2023 - 14:23

Track Rating: Good 4, Weather: Fine, Rail Position: +3m Entire

Section	Overall	1200m	1000m	800m	600m	400m	200m
Section Times	1:18.53 [3] (0:08.10)	1:10.43 [2] (0:11.93)	0:58.50 [2] (0:12.10)	0:46.40 [2] (0:12.14)	0:34.26 [2] (0:11.65)	0:22.61 [2] (0:10.88)	0:11.73 [1] (0:11.73)
Average Speed [km/h]	44.0	60.5	59.9	60.3	62.3	66.2	61.4
Top Speed [km/h]	59.4	60.8	60.6	60.9	64.8	66.6	64.6
Avg. Dist. to Rail [m]	7.3	5.3	3.3	2.5	1.7	4.3	4.8
Avg. Stride Freq. [Hz]	2.2	2.4	2.3	2.3	2.4	2.4	2.3
Avg. Stride Length [m]	5.5	7.1	7.2	7.2	7.3	7.6	7.3



Report Created: Sun 29 October 2023 14:42 GMT+10

[] Ranking at each section and finish

-:--- No data available at this section

NA No data available





Horse/Jockey Name Final Rank Fastest Section Time (Section) Top Speed [km/h] (Section) Race State He Knows 4 0:08.61 (Overall) 67.0 (400m) Finished



Sunshine Coast QLD Professional

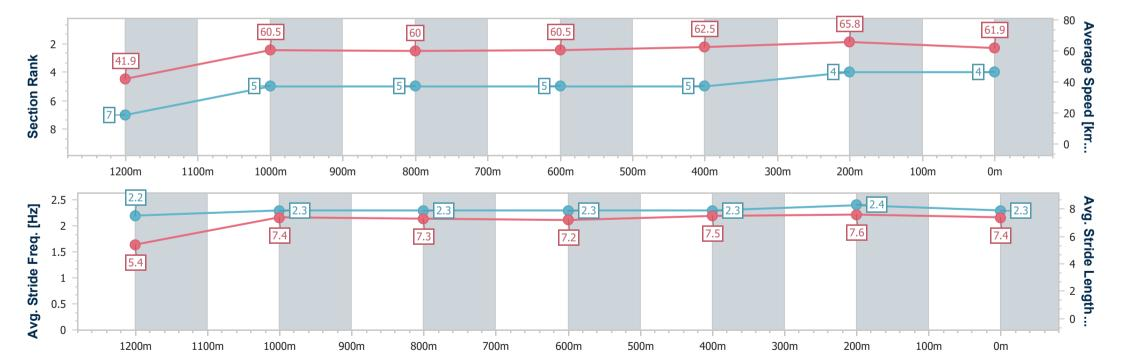
Race 3: BOQ COOLUM BEACH Class 4 Handicap - 1300m



29 October 2023 - 14:23

Track Rating: Good 4, Weather: Fine, Rail Position: +3m Entire

Section	Overall	1200m	1000m	800m	600m	400m	200m
Section Times	1:18.79 [4] (0:08.61)	1:10.18 [7] (0:11.86)	0:58.32 [5] (0:12.09)	0:46.23 [5] (0:12.02)	0:34.21 [5] (0:11.64)	0:22.57 [5] (0:10.95)	0:11.62 [4] (0:11.62)
Average Speed [km/h]	41.9	60.5	60.0	60.5	62.5	65.8	61.9
Top Speed [km/h]	59.5	62.0	61.4	61.8	64.9	67.0	64.5
Avg. Dist. to Rail [m]	7.3	2.9	2.2	1.5	2.0	5.2	4.7
Avg. Stride Freq. [Hz]	2.2	2.3	2.3	2.3	2.3	2.4	2.3
Avg. Stride Length [m]	5.4	7.4	7.3	7.2	7.5	7.6	7.4



Report Created: Sun 29 October 2023 14:42 GMT+10

[] Ranking at each section and finish

-:--- No data available at this section

NA No data available



Page 6/9



Horse/Jockey Name Final Rank Fastest Section Time (Section) Top Speed [km/h] (Section) Race State Tavis Town 5 0:08.25 (Overall) 66.2 (400m) Finished



Sunshine Coast QLD Professional

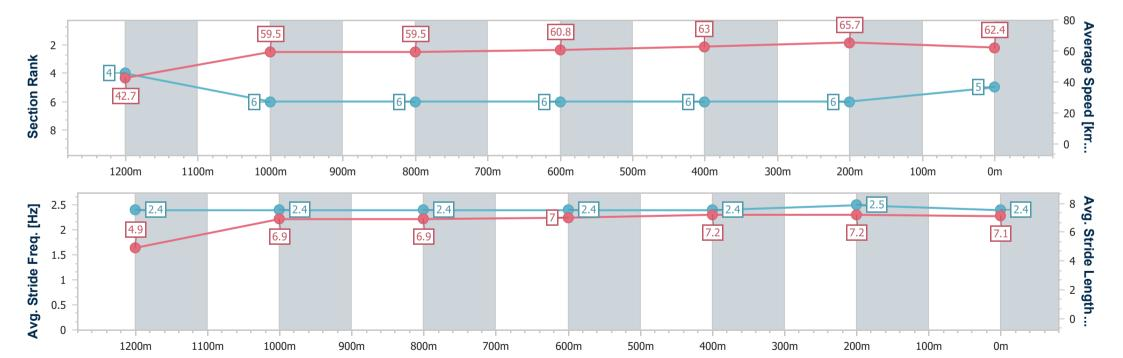
Race 3: BOQ COOLUM BEACH Class 4 Handicap - 1300m



29 October 2023 - 14:23

Track Rating: Good 4, Weather: Fine, Rail Position: +3m Entire

Section	Overall	1200m	1000m	800m	600m	400m	200m
Section Times	1:18.80 [5] (0:08.25)	1:10.55 [4] (0:12.24)	0:58.31 [6] (0:12.20)	0:46.11 [6] (0:12.01)	0:34.10 [6] (0:11.62)	0:22.48 [6] (0:10.93)	0:11.55 [6] (0:11.55)
Average Speed [km/h]	42.7	59.5	59.5	60.8	63.0	65.7	62.4
Top Speed [km/h]	61.0	61.2	60.8	62.0	65.4	66.2	64.8
Avg. Dist. to Rail [m]	8.3	4.6	3.3	2.5	2.5	5.0	6.2
Avg. Stride Freq. [Hz]	2.4	2.4	2.4	2.4	2.4	2.5	2.4
Avg. Stride Length [m]	4.9	6.9	6.9	7.0	7.2	7.2	7.1



Report Created: Sun 29 October 2023 14:42 GMT+10

[] Ranking at each section and finish

-:--- No data available at this section

NA No data available



Page 7/9





Sunshine Coast QLD Professional

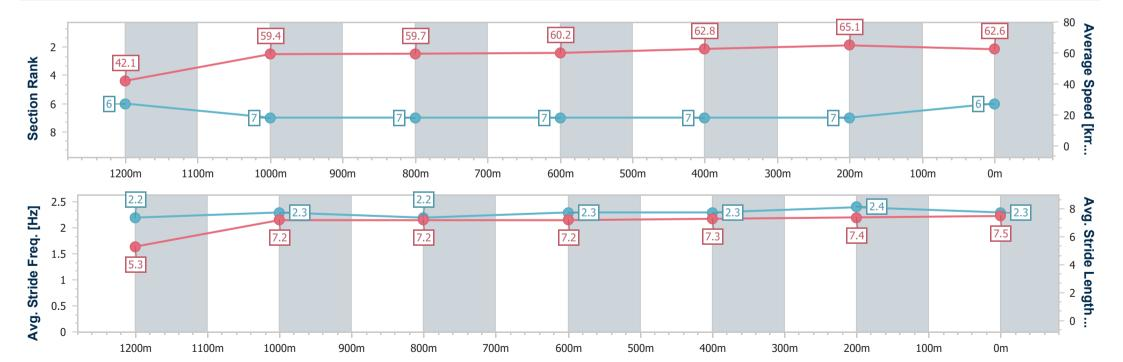
Race 3: BOQ COOLUM BEACH Class 4 Handicap - 1300m



29 October 2023 - 14:23

Track Rating: Good 4, Weather: Fine, Rail Position: +3m Entire

Section	Overall	1200m	1000m	800m	600m	400m	200m
Section Times	1:19.08 [6] (0:08.54)	1:10.54 [6] (0:12.14)	0:58.40 [7] (0:12.17)	0:46.23 [7] (0:12.08)	0:34.15 [7] (0:11.62)	0:22.53 [7] (0:11.00)	0:11.53 [7] (0:11.53)
Average Speed [km/h]	42.1	59.4	59.7	60.2	62.8	65.1	62.6
Top Speed [km/h]	58.4	60.3	60.1	62.0	65.2	65.8	64.7
Avg. Dist. to Rail [m]	8.9	4.0	2.6	1.9	1.7	5.5	6.8
Avg. Stride Freq. [Hz]	2.2	2.3	2.2	2.3	2.3	2.4	2.3
Avg. Stride Length [m]	5.3	7.2	7.2	7.2	7.3	7.4	7.5



Report Created: Sun 29 October 2023 14:42 GMT+10

[] Ranking at each section and finish

-:--- No data available at this section

NA No data available



Page 8/9



Horse/Jockey Name Final Rank 7 Fastest Section Time (Section) Top Speed [km/h] (Section) Race State Lucky Bean 7 6:0.08.45 (Overall) 65.4 (400m) Finished



Sunshine Coast QLD Professional

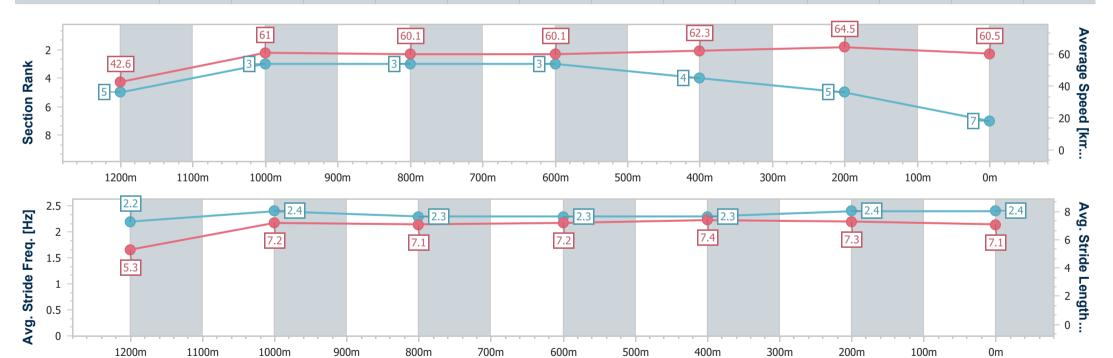
Race 3: BOQ COOLUM BEACH Class 4 Handicap - 1300m



29 October 2023 - 14:23

Track Rating: Good 4, Weather: Fine, Rail Position: +3m Entire

Section	Overall	1200m	1000m	800m	600m	400m	200m
Section Times	1:19.14 [7] (0:08.45)	1:10.69 [5] (0:11.80)	0:58.89 [3] (0:12.05)	0:46.84 [3] (0:12.10)	0:34.74 [3] (0:11.70)	0:23.04 [4] (0:11.13)	0:11.91 [5] (0:11.91)
Average Speed [km/h]	42.6	61.0	60.1	60.1	62.3	64.5	60.5
Top Speed [km/h]	58.4	62.4	62.3	61.2	64.5	65.4	63.6
Avg. Dist. to Rail [m]	3.7	2.5	2.1	2.0	1.6	2.9	2.7
Avg. Stride Freq. [Hz]	2.2	2.4	2.3	2.3	2.3	2.4	2.4
Avg. Stride Length [m]	5.3	7.2	7.1	7.2	7.4	7.3	7.1



Report Created: Sun 29 October 2023 14:42 GMT+10

[] Ranking at each section and finish

-:--- No data available at this section

NA No data available



Page 9/9