

# Race 3: MM ELECTRICAL Maiden Handicap - 1000m

04 November 2023 - 18:35



#### Track Rating: Good 4, Weather: Fine, Rail Position: True Entire

Section Field Times					Overall 0:59.66 (0:13.70)	800m 0:45.96 (0:11.32)	600m 0:34.64 (0:11.43)	400m 0:23.21 (0:11.49)	200m 0:11.72 (0:11.72)		Last 600m 0:34.64		
Rank	TAE	B Horse/Jockey	Barrier	Top Speed [km/h]	Fastest Section						Margin		Distance Travelled [m]
1	2	WHISKY DREAM	7	65.8	0:11.31	0:59.66 [1]	0:45.80 [3]	0:34.48 [3]	0:22.86 [4]	0:11.55 [3]	0:59.66	0:34.48	
		Emily Lang		Overall	400m	(0:13.86)	(0:11.32)	(0:11.62)	(0:11.31)	(0:11.55)			
2	3	FREAKSHAKE	8	65.9	0:11.30	0:59.80 [2]	0:46.08 [2]	0:34.78 [1]	0:23.35 [1]	0:11.86 [1]	0.8L	0:34.78	-5
		Michael Murphy		Overall	800m	(0:13.72)	(0:11.30)	(0:11.43)	(0:11.49)	(0:11.86)			
3	12	DUCHESS BREE	6	64.6	0:11.28	1:00.07 [3]	0:46.09 [5]	0:34.58 [5]	0:23.01 [5]	0:11.73 [5]	2.3L	0:34.58	-9
		Montanna Savva		Overall	400m	(0:13.98)	(0:11.51)	(0:11.57)	(0:11.28)	(0:11.73)			
4	10	LOST MY NIGHTIE	3	66.2	0:11.27	1:00.09 [4]	0:45.87 [8]	0:34.35 [8]	0:22.63 [8]	0:11.36 [6]	2.4L	0:34.35	-5
		Anthony Allen		800m	400m	(0:14.22)	(0:11.52)	(0:11.72)	(0:11.27)	(0:11.36)			
5	7	I WANT THAT MAN	2	64.7	0:11.40	1:00.18 [5]	0:46.23 [4]	0:34.83 [4]	0:23.39 [3]	0:11.86 [4]	2.9L	0:34.83	-14
		Sariah Champkin		Overall	800m	(0:13.95)	(0:11.40)	(0:11.44)	(0:11.53)	(0:11.86)			
6	5	RUSSIAN MINT	12	67.4	0:11.42	1:00.21 [6]	0:46.51 [1]	0:35.09 [2]	0:23.59 [2]	0:12.17 [2]	3.1L	0:35.09	+0
		Les Tilley		Overall	800m	(0:13.70)	(0:11.42)	(0:11.50)	(0:11.42)	(0:12.17)			
7	9	MAKE HASTE	9	65.2	0:11.39	1:00.88 [7]	0:46.73 [6]	0:35.34 [6]	0:23.46 [7]	0:11.89 [7]	6.9L	0:35.34	+0
		Kenji Yoshida		800m	800m	(0:14.15)	(0:11.39)	(0:11.88)	(0:11.57)	(0:11.89)			
8	1	TEXAS HEDGE	4	65.2	0:11.53	1:01.08 [8]	0:46.91 [7]	0:35.38 [7]	0:23.67 [6]	0:11.77 [8]	7.9L	0:35.38	-2
		Olivia Webb		800m	800m	(0:14.17)	(0:11.53)	(0:11.71)	(0:11.90)	(0:11.77)			
9	8	MADAM ROCK	10	65.6	0:11.45	1:01.75 [9]	0:47.42 [9]	0:35.97 [9]	0:24.24 [9]	0:12.34 [9]	11.7L	0:35.97	+0
		Nathan Evans		Overall	800m	(0:14.33)	(0:11.45)	(0:11.73)	(0:11.90)	(0:12.34)			
10	13	SIZZLELOVER	5	64.6	0:11.55	1:01.82 [10]	0:47.46 [10]	0:35.91 [10]	0:24.15 [10]	0:12.35 [10]	12L	0:35.91	-7
		Alisha Donald		800m	800m	(0:14.36)	(0:11.55)	(0:11.76)	(0:11.80)	(0:12.35)			

Scratched: Polens (#4), Runaround Sue (#6), Seiryu (#11)

Report Created: Sat 4 November 2023 20:53 GMT+ (Note: Timing is based on position data)

- [] Ranking at each section and finish
- -:--.- No data available at this section
- NA No data available

- SCN Saddle cloth number DNF Did not finish
- DNT Did not track

track



Page 1/11

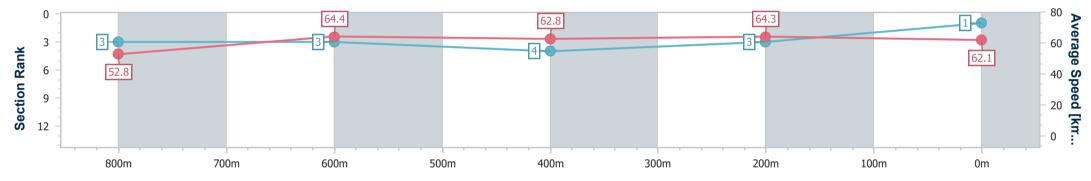
Horse/Jockey Name	Whisky Dream
Final Rank	1
Fastest Section Time (Section)	0:11.31 (400m)
Top Speed [km/h] (Section)	65.8 (Overall)
Race State	Finished

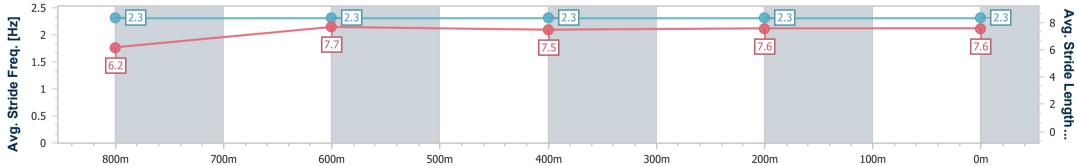
Race 3: MM ELECTRICAL Maiden Handicap - 1000m



04 November 2023 - 18:35 Track Rating: Good 4 , Weather: Fine, Rail Position: True Entire

Section	Overall	800m	600m	400m	200m
Section Times	0:59.66 [1] (0:13.86)	0:45.80 [3] (0:11.32)	0:34.48 [3] (0:11.62)	0:22.86 [4] (0:11.31)	0:11.55 [3] (0:11.55)
Average Speed [km/h]	52.8	64.4	62.8	64.3	62.1
Top Speed [km/h]	65.8	65.6	64.3	65.7	63.8
Avg. Dist. to Rail [m]	7.6	3.2	2.9	1.4	2.4
Avg. Stride Freq. [Hz]	2.3	2.3	2.3	2.3	2.3
Avg. Stride Length [m]	6.2	7.7	7.5	7.6	7.6





Report Created: Sat 4 November 2023 20:53 GMT+10

[] Ranking at each section and finish

-:--- No data available at this section

NA No data available



Page 2/11

Horse/Jockey Name	Freakshake
Final Rank	2
Fastest Section Time (Section)	0:11.30 (800m)
Top Speed [km/h] (Section)	65.9 (Overall)
Race State	Finished

Race 3: MM ELECTRICAL Maiden Handicap - 1000m



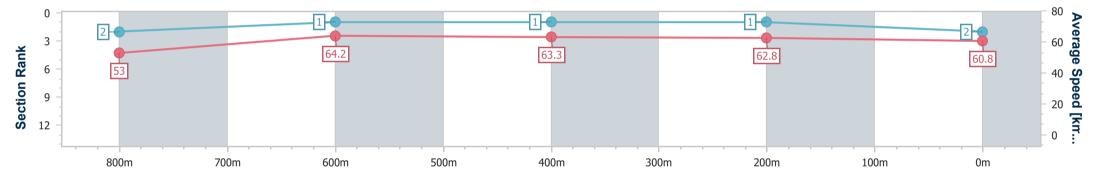
Page 3/11

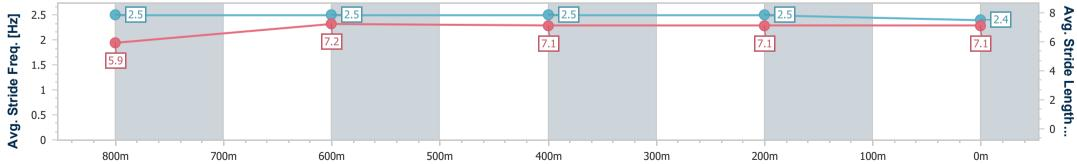
TRIPLESDATA

data processed by

04 November 2023 - 18:35 Track Rating: Good 4 , Weather: Fine, Rail Position: True Entire

Section	Overall	800m	600m	400m	200m
Section Times	0:59.80 [2] (0:13.72)	0:46.08 [2] (0:11.30)	0:34.78 [1] (0:11.43)	0:23.35 [1] (0:11.49)	0:11.86 [1] (0:11.86)
Average Speed [km/h]	53.0	64.2	63.3	62.8	60.8
Top Speed [km/h]	65.9	65.3	64.2	63.8	62.0
Avg. Dist. to Rail [m]	6.6	1.9	1.5	0.5	1.6
Avg. Stride Freq. [Hz]	2.5	2.5	2.5	2.5	2.4
Avg. Stride Length [m]	5.9	7.2	7.1	7.1	7.1





Report Created: Sat 4 November 2023 20:53 GMT+10

[] Ranking at each section and finish

-:--- No data available at this section

NA No data available

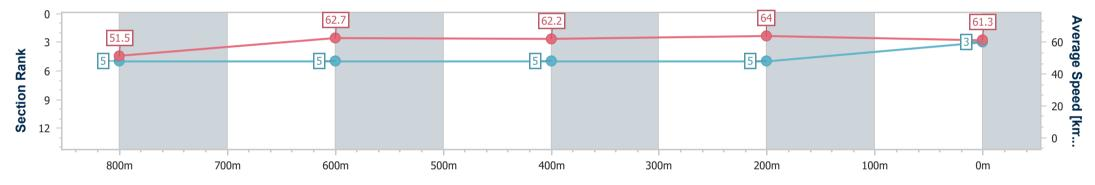
Duchess Bree
3
0:11.28 (400m)
64.6 (Overall)
Finished

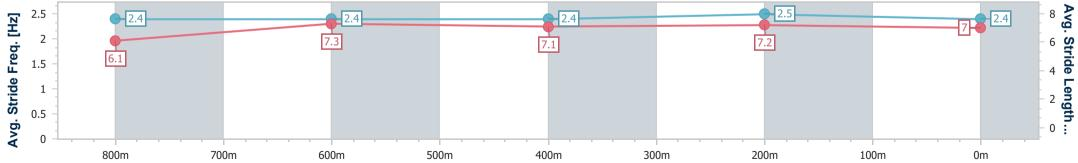
Race 3: MM ELECTRICAL Maiden Handicap - 1000m



04 November 2023 - 18:35 Track Rating: Good 4 , Weather: Fine, Rail Position: True Entire

Section	Overall	800m	600m	400m	200m
Section Times	1:00.07 [3] (0:13.98)	0:46.09 [5] (0:11.51)	0:34.58 [5] (0:11.57)	0:23.01 [5] (0:11.28)	0:11.73 [5] (0:11.73)
Average Speed [km/h]	51.5	62.7	62.2	64.0	61.3
Top Speed [km/h]	64.6	64.4	63.3	64.4	64.0
Avg. Dist. to Rail [m]	3.5	0.6	0.7	1.4	3.8
Avg. Stride Freq. [Hz]	2.4	2.4	2.4	2.5	2.4
Avg. Stride Length [m]	6.1	7.3	7.1	7.2	7.0





Report Created: Sat 4 November 2023 20:53 GMT+10

[] Ranking at each section and finish

-:--- No data available at this section

NA No data available



Page 4/11

Lost My Nightie
4
0:11.27 (400m)
66.2 (800m)
Finished

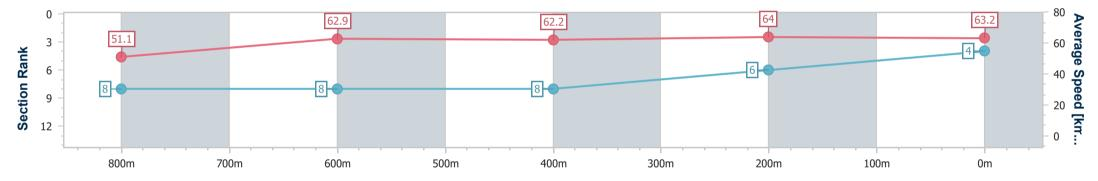
Race 3: MM ELECTRICAL Maiden Handicap - 1000m 04 November 2023 - 18:35

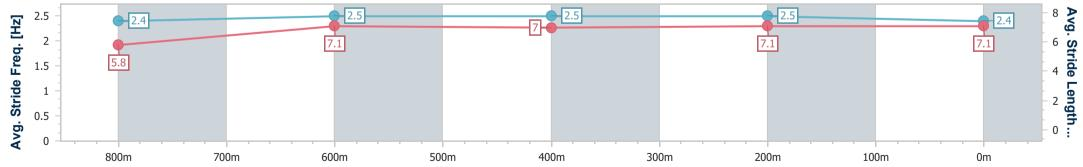


Track Rating: Good 4, Weather: Fine, Rail Position: True Entire

Section	Overall	800m	600m	400m	200m
Section Times	1:00.09 [4] (0:14.22)	0:45.87 [8] (0:11.52)	0:34.35 [8] (0:11.72)	0:22.63 [8] (0:11.27)	0:11.36 [6] (0:11.36)
Average Speed [km/h]	51.1	62.9	62.2	64.0	63.2
Top Speed [km/h]	65.5	66.2	63.2	64.6	65.1
Avg. Dist. to Rail [m]	5.0	1.6	2.5	1.0	0.2
Avg. Stride Freq. [Hz]	2.4	2.5	2.5	2.5	2.4
Avg. Stride Length [m]	5.8	7.1	7.0	7.1	7.1

RACING GUEENSLAND





Report Created: Sat 4 November 2023 20:53 GMT+10

[] Ranking at each section and finish

-:--- No data available at this section

**NA** No data available



Page 5/11

'	

E

Т

Horse/Jockey Name	I Want That Man
Final Rank	5
Fastest Section Time (Section)	0:11.40 (800m)
Top Speed [km/h] (Section)	64.7 (Overall)
Race State	Finished

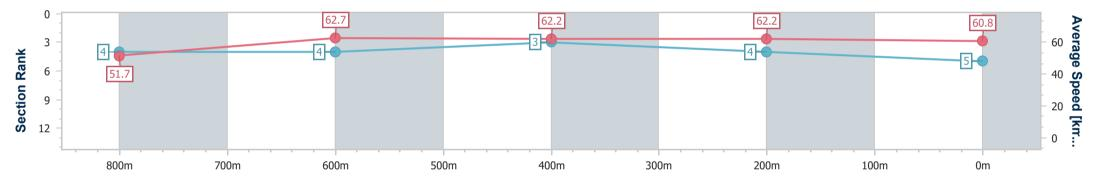
# Toowoomba QLD Professional

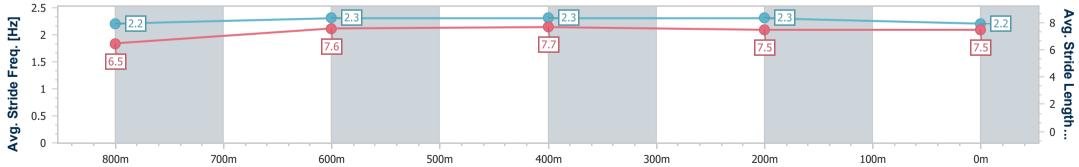
Race 3: MM ELECTRICAL Maiden Handicap - 1000m



04 November 2023 - 18:35 Track Rating: Good 4 , Weather: Fine, Rail Position: True Entire

Section	Overall	800m	600m	400m	200m
Section Times	1:00.18 [5] (0:13.95)	0:46.23 [4] (0:11.40)	0:34.83 [4] (0:11.44)	0:23.39 [3] (0:11.53)	0:11.86 [4] (0:11.86)
Average Speed [km/h]	51.7	62.7	62.2	62.2	60.8
Top Speed [km/h]	64.7	63.9	63.1	63.7	61.2
Avg. Dist. to Rail [m]	1.9	1.5	2.2	0.8	0.7
Avg. Stride Freq. [Hz]	2.2	2.3	2.3	2.3	2.2
Avg. Stride Length [m]	6.5	7.6	7.7	7.5	7.5





Report Created: Sat 4 November 2023 20:53 GMT+10

[] Ranking at each section and finish

-:--- No data available at this section

NA No data available



Page 6/11

Russian Mint
6
0:11.42 (800m)
67.4 (Overall)
Finished

Race 3: MM ELECTRICAL Maiden Handicap - 1000m 04 November 2023 - 18:35

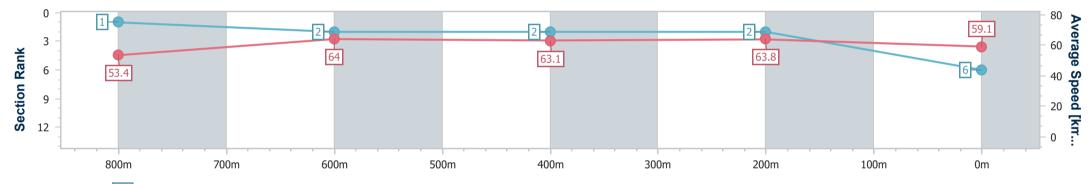


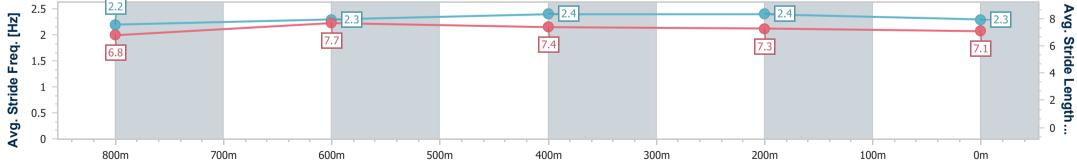
Page 7/11

data processed by

Track Rating: Good 4, Weather: Fine, Rail Position: True Entire

Section	Overall	800m	600m	400m	200m
Section Times	1:00.21 [6] (0:13.70)	0:46.51 [1] (0:11.42)	0:35.09 [2] (0:11.50)	0:23.59 [2] (0:11.42)	0:12.17 [2] (0:12.17)
Average Speed [km/h]	53.4	64.0	63.1	63.8	59.1
Top Speed [km/h]	67.4	65.9	64.6	64.9	62.5
Avg. Dist. to Rail [m]	9.5	3.0	2.5	2.6	3.0
Avg. Stride Freq. [Hz]	2.2	2.3	2.4	2.4	2.3
Avg. Stride Length [m]	6.8	7.7	7.4	7.3	7.1





Report Created: Sat 4 November 2023 20:53 GMT+10

[] Ranking at each section and finish

-:--- No data available at this section

NA No data available

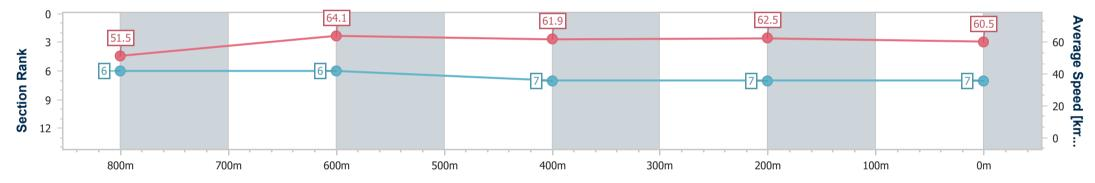
Horse/Jockey Name	Make Haste
Final Rank	7
Fastest Section Time (Section)	0:11.39 (800m)
Top Speed [km/h] (Section)	65.2 (800m)
Race State	Finished

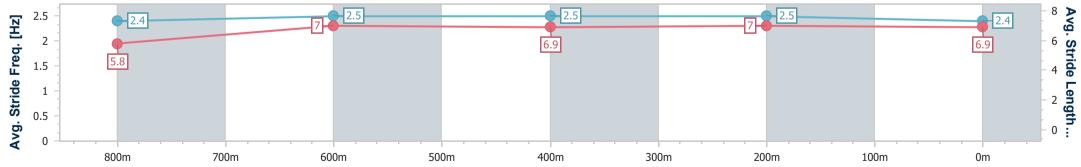
Race 3: MM ELECTRICAL Maiden Handicap - 1000m 04 November 2023 - 18:35



Track Rating: Good 4, Weather: Fine, Rail Position: True Entire

Section	Overall	800m	600m	400m	200m				
Section Times	1:00.88 [7] (0:14.15)	0:46.73 [6] (0:11.39)	0:35.34 [6] (0:11.88)	0:23.46 [7] (0:11.57)	0:11.89 [7] (0:11.89)				
Average Speed [km/h]	51.5	64.1	61.9	62.5	60.5				
Top Speed [km/h]	65.0	65.2	63.8	63.3	61.2				
Avg. Dist. to Rail [m]	6.7	3.9	4.2	0.7	1.7				
Avg. Stride Freq. [Hz]	2.4	2.5	2.5	2.5	2.4				
Avg. Stride Length [m]	5.8	7.0	6.9	7.0	6.9				





Report Created: Sat 4 November 2023 20:53 GMT+10

[] Ranking at each section and finish

-:--- No data available at this section

NA No data available



Page 8/11

'	

E

Т

Horse/Jockey Name	Texas Hedge
Final Rank	8
Fastest Section Time (Section)	0:11.53 (800m)
Top Speed [km/h] (Section)	65.2 (800m)
Race State	Finished

# Toowoomba QLD Professional

Race 3: MM ELECTRICAL Maiden Handicap - 1000m 04 November 2023 - 18:35



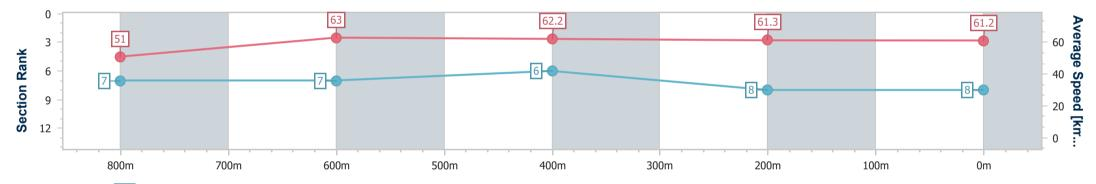
Page 9/11

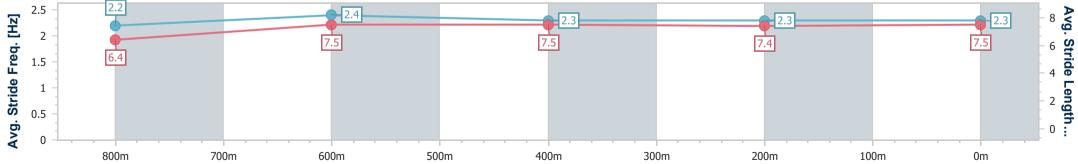
data processed by

Track Rating: Good 4, Weather: Fine, Rail Position: True Entire

Section	Overall	800m	600m	400m	200m
Section Times	1:01.08 [8] (0:14.17)	0:46.91 [7] (0:11.53)	0:35.38 [7] (0:11.71)	0:23.67 [6] (0:11.90)	0:11.77 [8] (0:11.77)
Average Speed [km/h]	51.0	63.0	62.2	61.3	61.2
Top Speed [km/h]	64.2	65.2	63.5	62.2	61.5
Avg. Dist. to Rail [m]	2.8	2.4	2.7	3.1	2.2
Avg. Stride Freq. [Hz]	2.2	2.4	2.3	2.3	2.3
Avg. Stride Length [m]	6.4	7.5	7.5	7.4	7.5

RACING GUEENSLAND





Report Created: Sat 4 November 2023 20:53 GMT+10

[] Ranking at each section and finish

-:--- No data available at this section

NA No data available

Madam Rock
9
0:11.45 (800m)
65.6 (Overall)
Finished

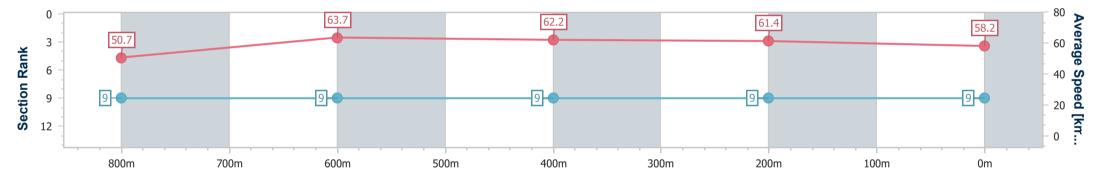
Race 3: MM ELECTRICAL Maiden Handicap - 1000m 04 November 2023 - 18:35

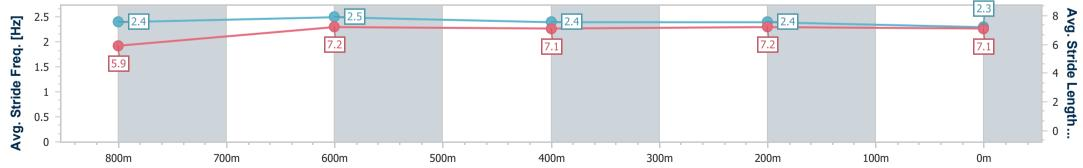


Track Rating: Good 4, Weather: Fine, Rail Position: True Entire

Section	Overall	800m	600m	400m	200m	
Section Times	1:01.75 [9] (0:14.33)	0:47.42 [9] (0:11.45)	0:35.97 [9] (0:11.73)	0:24.24 [9] (0:11.90)	0:12.34 [9] (0:12.34)	
Average Speed [km/h]	50.7	63.7	62.2	61.4	58.2	
Top Speed [km/h]	65.6	65.5	64.4	62.6	60.1	
Avg. Dist. to Rail [m]	8.6	2.5	2.4	4.0	4.4	
Avg. Stride Freq. [Hz]	2.4	2.5	2.4	2.4	2.3	
Avg. Stride Length [m]	5.9	7.2	7.1	7.2	7.1	

RACING GUEENSLAND





Report Created: Sat 4 November 2023 20:53 GMT+10

[] Ranking at each section and finish

-:--- No data available at this section

NA No data available



Page 10/11

Horse/Jockey Name	Sizzlelover
Final Rank	10
Fastest Section Time (Section)	0:11.55 (800m)
Top Speed [km/h] (Section)	64.6 (800m)
Race State	Finished

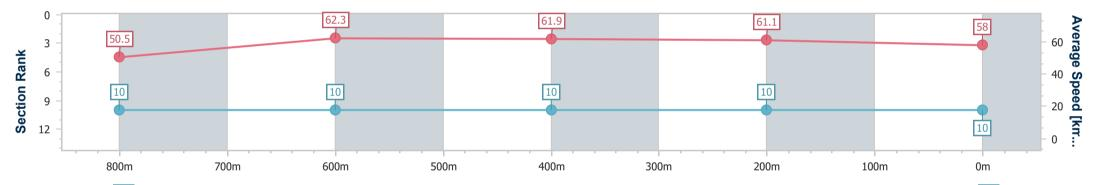
Race 3: MM ELECTRICAL Maiden Handicap - 1000m 04 November 2023 - 18:35

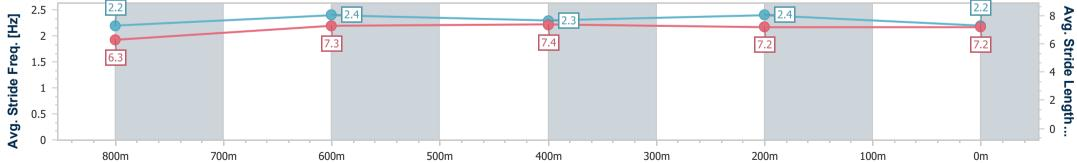


Track Rating: Good 4, Weather: Fine, Rail Position: True Entire

Section	Overall	800m	600m	400m	200m				
Section Times	1:01.82 [10] (0:14.36)	0:47.46 [10] (0:11.55)	0:35.91 [10] (0:11.76)	0:24.15 [10] (0:11.80)	0:12.35 [10] (0:12.35)				
Average Speed [km/h]	50.5	62.3	61.9	61.1	58.0				
Top Speed [km/h]	63.7	64.6	63.4	62.1	60.0				
Avg. Dist. to Rail [m]	3.6	1.0	1.5	0.2	1.1				
Avg. Stride Freq. [Hz]	2.2	2.4	2.3	2.4	2.2				
Avg. Stride Length [m]	6.3	7.3	7.4	7.2	7.2				

RACING GUEENSLAND





Report Created: Sat 4 November 2023 20:53 GMT+10

[] Ranking at each section and finish

-:--- No data available at this section

**NA** No data available



Page 11/11