

Race 6: BNB DEVELOPMENT CORPORATION Fillies and Mares BM65 Handicap - 1350m

Ipswichturfcl

09 November 2023 - 16:43

Track Rating: Good 4, Weather: Fine, Rail Position: +2m Entire

| Section Field | | | | | | Overall 1:20.70 (0:10.80) | 1200m 1:09.90 (0:11.10) | 1000m 0:58.80 (0:11.27) | 800m 0:47.53 (0:11.75) | 600m 0:35.78 (0:11.95) | 400m 0:23.83 (0:12.05) | Last 600m 0:35.78 | |
|---------------|-----|---------------------|---------|---------------------|--------------------|---------------------------------|-------------------------------|-------------------------------|------------------------------|------------------------------|------------------------------|----------------------|---------------------------|
| Rank | TAB | Horse/Jockey | Barrier | Top Speed [km/h] | Fastest Section | | | | | | | | Distance Travelled [m] |
| 1 | 5 | SLEIGH QUEEN | 9 | 65.7 | 0:10.99 | 1:20.70 [1] | 1:09.71 [2] | 0:58.60 [3] | 0:47.20 [3] | 0:35.36 [4] | 0:23.50 [4] | 0:35.36 | |
| | | Damien Thornton | | 1200m | Overall | (0:10.99) | (0:11.11) | (0:11.40) | (0:11.84) | (0:11.86) | (0:11.72) | | |
| 2 | 7 | JAC THE GREAT | 13 | 65.6 | 0:11.15 | 1:20.78 [2] | 1:09.10 [10] | 0:57.95 [10] | 0:46.64 [10] | 0:34.86 [10] | 0:23.01 [10] | 0:34.86 | +3 |
| | | Micheal Hellyer | | 1000m | 1200m | (0:11.68) | (0:11.15) | (0:11.31) | (0:11.78) | (0:11.85) | (0:11.40) | | |
| 3 | 9 | SPILLIFY | 4 | 65.9 | 0:11.08 | 1:20.84 [3] | 1:09.62 [5] | 0:58.54 [5] | 0:47.15 [5] | 0:35.36 [6] | 0:23.46 [5] | 0:35.36 | +0 |
| | | Ben Thompson | | 1200m | 1200m | (0:11.22) | (0:11.08) | (0:11.39) | (0:11.79) | (0:11.90) | (0:11.71) | | |
| 4 | 1 | PALATE | 10 | 66.8 | 0:10.94 | 1:21.13 [4] | 1:10.12 [3] | 0:59.18 [2] | 0:47.90 [2] | 0:36.04 [2] | 0:24.07 [2] | 0:36.04 | +0 |
| | | Zac Wadick | | 1200m | 1200m | (0:11.01) | (0:10.94) | (0:11.28) | (0:11.86) | (0:11.97) | (0:11.91) | | |
| 5 | 2 | SELLING SUNSET | 5 | 67.1 | 0:11.23 | 1:21.13 [5] | 1:09.76 [6] | 0:58.53 [7] | 0:47.26 [7] | 0:35.47 [7] | 0:23.49 [8] | 0:35.47 | +2 |
| | | Olivia Webb | | 1000m | 1200m | (0:11.37) | (0:11.23) | (0:11.27) | (0:11.79) | (0:11.98) | (0:11.59) | | |
| 6 | 8 | THEGIRLSGOTTHIS | 12 | 65.6 | 0:10.80 | 1:21.23 [6] | 1:10.43 [1] | 0:59.33 [1] | 0:48.06 [1] | 0:36.31 [1] | 0:24.36 [1] | 0:36.31 | -5 |
| | | Angela Jones | | 1200m | Overall | (0:10.80) | (0:11.10) | (0:11.27) | (0:11.75) | (0:11.95) | (0:12.07) | | |
| 7 | 11 | SKILLED ARTIST | 2 | 65.8 | 0:11.05 | 1:21.54 [7] | 1:10.11 [7] | 0:59.06 [6] | 0:47.81 [6] | 0:36.12 [5] | 0:24.14 [6] | 0:36.12 | -4 |
| | | Georgina Cartwright | | 1200m | 1200m | (0:11.43) | (0:11.05) | (0:11.25) | (0:11.69) | (0:11.98) | (0:11.91) | | |
| 8 | 12 | ABB ROY | 1 | 66.3 | 0:11.08 | 1:21.62 [8] | 1:10.47 [4] | 0:59.39 [4] | 0:48.07 [4] | 0:36.40 [3] | 0:24.43 [3] | 0:36.40 | -5 |
| | | Nozi Tomizawa | | 1200m | 1200m | (0:11.15) | (0:11.08) | (0:11.32) | (0:11.67) | (0:11.97) | (0:12.00) | | |
| 9 | 6 | STAR SEEKER | 3 | 66.0 | 0:11.22 | 1:21.88 [9] | 1:10.40 [8] | 0:59.13 [9] | 0:47.91 [9] | 0:36.15 [9] | 0:24.25 [7] | 0:36.15 | +0 |
| | | Michael Cahill | | 1000m | 1000m | (0:11.48) | (0:11.27) | (0:11.22) | (0:11.76) | (0:11.90) | (0:11.90) | | |
| 10 | 13 | ARQUERA | 6 | 65.5 | 0:11.18 | 1:22.16 [10] | 1:10.60 [9] | 0:59.42 [8] | 0:48.21 [8] | 0:36.47 [8] | 0:24.49 [9] | 0:36.47 | -5 |
| | | Mark Du Plessis | | 1200m | 1200m | (0:11.56) | (0:11.18) | (0:11.21) | (0:11.74) | (0:11.98) | (0:11.98) | | |

Scratched: Vetoed (#10), Sizzling Gal (#4), Winter Rain (#3)

Report Created: Thu 9 November 2023 17:04 GMT (Note: Timing is based on position data)

[] Ranking at each section and finish No data available at this section

No data available NA

SCN Saddle cloth number DNF Did not finish

DNT Did not track



Page 1/12



Race 6: BNB DEVELOPMENT CORPORATION Fillies and Mares BM65 Handicap - 1350m

2 Name - 2002 - 40:46



09 November 2023 - 16:43

Track Rating: Good 4, Weather: Fine, Rail Position: +2m Entire

| Section | 200m | Last 600m |
|-------------|----------------------|-----------|
| Field Times | 0:11.78 (0:11.78) | 0:35.78 |
| | (ciriis) | |

| | | | | | | (0.11.70) | | | |
|------|-----|---------------------|---------|---------------------|--------------------|--------------|---------|---------|---------------------------|
| Rank | TAE | 3 Horse/Jockey | Barrier | Top Speed [km/h] | Fastest Section | | Margin | | Distance Travelled [m] |
| 1 | 5 | SLEIGH QUEEN | 9 | 65.7 | 0:10.99 | 0:11.78 [1] | 1:20.70 | 0:35.36 | |
| | | Damien Thornton | | 1200m | Overall | (0:11.78) | | | |
| 2 | 7 | JAC THE GREAT | 13 | 65.6 | 0:11.15 | 0:11.61 [5] | 0.4L | 0:34.86 | +3 |
| | | Micheal Hellyer | | 1000m | 1200m | (0:11.61) | | | |
| 3 | 9 | SPILLIFY | 4 | 65.9 | 0:11.08 | 0:11.75 [4] | 0.7L | 0:35.36 | +0 |
| | | Ben Thompson | | 1200m | 1200m | (0:11.75) | | | |
| 4 | 1 | PALATE | 10 | 66.8 | 0:10.94 | 0:12.16 [3] | 2.2L | 0:36.04 | +0 |
| | | Zac Wadick | | 1200m | 1200m | (0:12.16) | | | |
| 5 | 2 | SELLING SUNSET | 5 | 67.1 | 0:11.23 | 0:11.90 [7] | 2.3L | 0:35.47 | +2 |
| | | Olivia Webb | | 1000m | 1200m | (0:11.90) | | | |
| 6 | 8 | THEGIRLSGOTTHIS | 12 | 65.6 | 0:10.80 | 0:12.29 [2] | 2.8L | 0:36.31 | -5 |
| | | Angela Jones | | 1200m | Overall | (0:12.29) | | | |
| 7 | 11 | SKILLED ARTIST | 2 | 65.8 | 0:11.05 | 0:12.23 [8] | 4.6L | 0:36.12 | -4 |
| | | Georgina Cartwright | | 1200m | 1200m | (0:12.23) | | | |
| 8 | 12 | ABB ROY | 1 | 66.3 | 0:11.08 | 0:12.43 [6] | 5L | 0:36.40 | -5 |
| | | Nozi Tomizawa | | 1200m | 1200m | (0:12.43) | | | |
| 9 | 6 | STAR SEEKER | 3 | 66.0 | 0:11.22 | 0:12.35 [9] | 6.3L | 0:36.15 | +0 |
| | | Michael Cahill | | 1000m | 1000m | (0:12.35) | | | |
| 10 | 13 | ARQUERA | 6 | 65.5 | 0:11.18 | 0:12.51 [10] | 7.8L | 0:36.47 | -5 |
| | | Mark Du Plessis | | 1200m | 1200m | (0:12.51) | | | |
| | | | | | | | | | |

Scratched: Vetoed (#10), Sizzling Gal (#4), Winter Rain (#3)

Report Created: Thu 9 November 2023 17:04 GMT (Note: Timing is based on position data)

[] Ranking at each section and finish .:-.- No data available at this section

NA

No data available at this section. No data available

SCN Saddle cloth number
DNF Did not finish
DNT Did not track



Page 2/12



Horse/Jockey Name Final Rank 1 Fastest Section Time (Section) Top Speed [km/h] (Section) Race State Sleigh Queen 0:10.99 (Overall) 65.7 (1200m) Finished



Ipswich QLD Professional

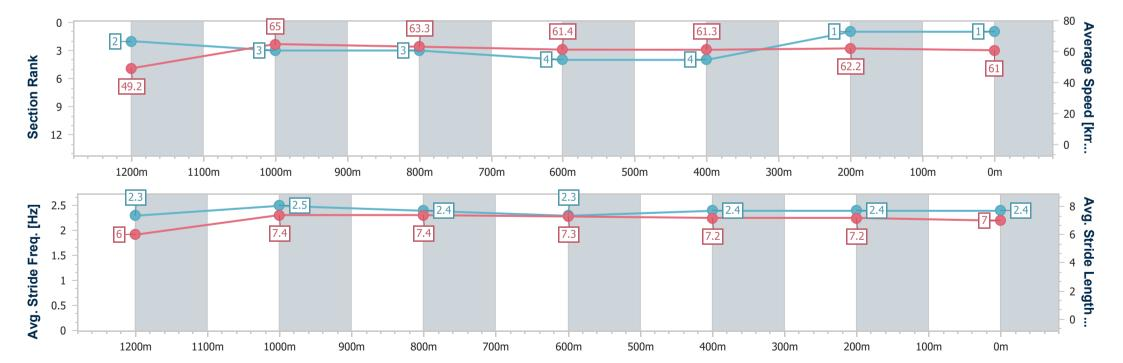
Race 6: BNB DEVELOPMENT CORPORATION Fillies and Mares BM65 Handicap - 1350m



09 November 2023 - 16:43

Track Rating: Good 4, Weather: Fine, Rail Position: +2m Entire

| Section | Overall | 1200m | 1000m | 800m | 600m | 400m | 200m | |
|------------------------|--------------------------|--------------------------|--------------------------|--------------------------|--------------------------|--------------------------|--------------------------|--|
| Section Times | 1:20.70 [1] (0:10.99) | 1:09.71 [2] (0:11.11) | 0:58.60 [3] (0:11.40) | 0:47.20 [3] (0:11.84) | 0:35.36 [4] (0:11.86) | 0:23.50 [4] (0:11.72) | 0:11.78 [1] (0:11.78) | |
| Average Speed [km/h] | 49.2 | 65.0 | 63.3 | 61.4 | 61.3 | 62.2 | 61.0 | |
| Top Speed [km/h] | 65.0 | 65.7 | 64.3 | 62.5 | 62.8 | 63.0 | 62.4 | |
| Avg. Dist. to Rail [m] | 4.5 | 2.5 | 1.4 | 2.1 | 2.4 | 4.1 | 4.5 | |
| Avg. Stride Freq. [Hz] | 2.3 | 2.5 | 2.4 | 2.3 | 2.4 | 2.4 | 2.4 | |
| Avg. Stride Length [m] | 6.0 | 7.4 | 7.4 | 7.3 | 7.2 | 7.2 | 7.0 | |



Report Created: Thu 9 November 2023 17:04 GMT+10

[] Ranking at each section and finish

-:--- No data available at this section





Horse/Jockey Name Jac The Great Final Rank 2 Fastest Section Time (Section) Top Speed [km/h] (Section) Race State Jac The Great 0:11.15 (1200m) Finished



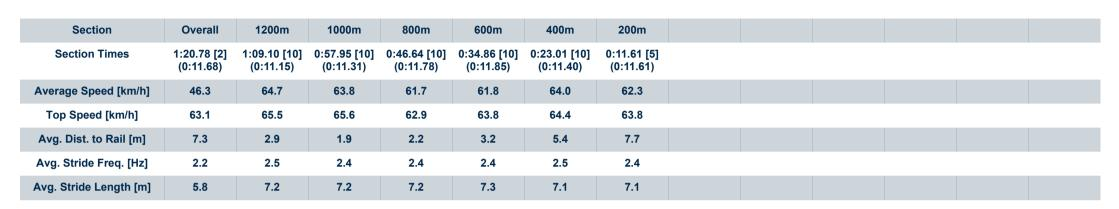
Ipswich QLD Professional

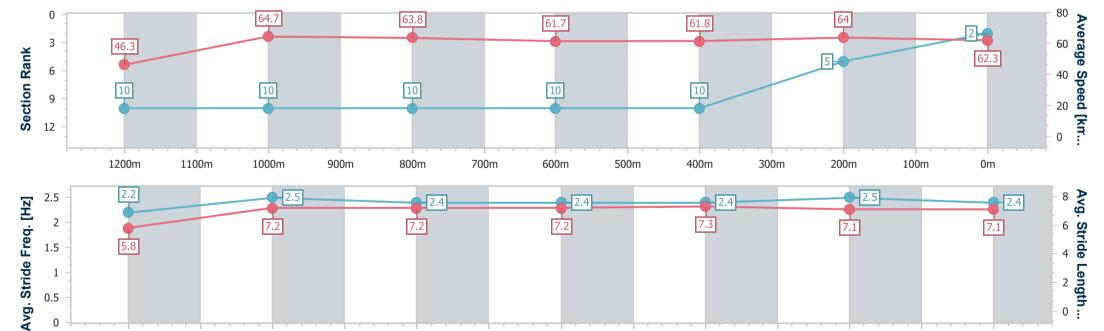
Race 6: BNB DEVELOPMENT CORPORATION Fillies and Mares BM65 Handicap - 1350m



09 November 2023 - 16:43

Track Rating: Good 4, Weather: Fine, Rail Position: +2m Entire





600m

500m

400m

300m

200m

Report Created: Thu 9 November 2023 17:04 GMT+10

1100m

1000m

900m

800m

700m

[] Ranking at each section and finish

-:--- No data available at this section

1200m

NA No data available



0m

100m



Horse/Jockey Name Spillify Final Rank 3 Fastest Section Time (Section) 0:11.08 (1200m) Top Speed [km/h] (Section) 65.9 (1200m) Race State Finished



Ipswich QLD Professional

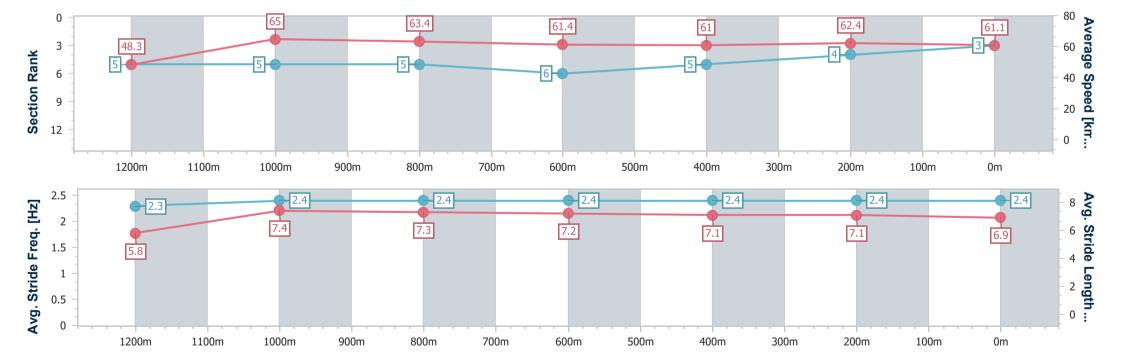
Race 6: BNB DEVELOPMENT CORPORATION Fillies and Mares BM65 Handicap - 1350m



09 November 2023 - 16:43

Track Rating: Good 4, Weather: Fine, Rail Position: +2m Entire

| Section | Overall | 1200m | 1000m | 800m | 600m | 400m | 200m | |
|------------------------|--------------------------|--------------------------|--------------------------|--------------------------|--------------------------|--------------------------|--------------------------|--|
| Section Times | 1:20.84 [3] (0:11.22) | 1:09.62 [5] (0:11.08) | 0:58.54 [5] (0:11.39) | 0:47.15 [5] (0:11.79) | 0:35.36 [6] (0:11.90) | 0:23.46 [5] (0:11.71) | 0:11.75 [4] (0:11.75) | |
| Average Speed [km/h] | 48.3 | 65.0 | 63.4 | 61.4 | 61.0 | 62.4 | 61.1 | |
| Top Speed [km/h] | 65.6 | 65.9 | 64.5 | 62.6 | 62.2 | 63.1 | 62.1 | |
| Avg. Dist. to Rail [m] | 3.7 | 3.3 | 1.4 | 1.9 | 2.3 | 3.9 | 6.3 | |
| Avg. Stride Freq. [Hz] | 2.3 | 2.4 | 2.4 | 2.4 | 2.4 | 2.4 | 2.4 | |
| Avg. Stride Length [m] | 5.8 | 7.4 | 7.3 | 7.2 | 7.1 | 7.1 | 6.9 | |



Report Created: Thu 9 November 2023 17:04 GMT+10

[] Ranking at each section and finish

-:--- No data available at this section





Horse/Jockey Name Palate Final Rank 4 Fastest Section Time (Section) 0:10.94 (1200m) Top Speed [km/h] (Section) 66.8 (1200m) Race State Finished



Ipswich QLD Professional

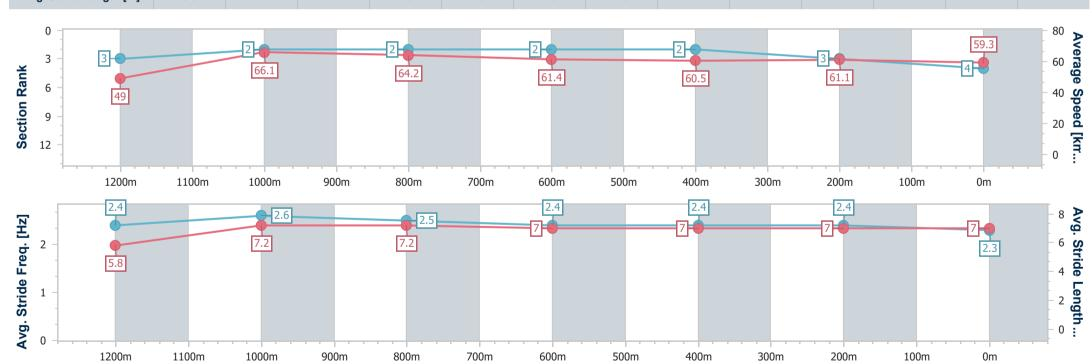
Race 6: BNB DEVELOPMENT CORPORATION Fillies and Mares BM65 Handicap - 1350m



09 November 2023 - 16:43

Track Rating: Good 4, Weather: Fine, Rail Position: +2m Entire

| Section | Overall | 1200m | 1000m | 800m | 600m | 400m | 200m |
|------------------------|--------------------------|--------------------------|--------------------------|--------------------------|--------------------------|--------------------------|--------------------------|
| Section Times | 1:21.13 [4] (0:11.01) | 1:10.12 [3] (0:10.94) | 0:59.18 [2] (0:11.28) | 0:47.90 [2] (0:11.86) | 0:36.04 [2] (0:11.97) | 0:24.07 [2] (0:11.91) | 0:12.16 [3] (0:12.16) |
| Average Speed [km/h] | 49.0 | 66.1 | 64.2 | 61.4 | 60.5 | 61.1 | 59.3 |
| Top Speed [km/h] | 65.1 | 66.8 | 65.3 | 61.8 | 61.9 | 61.4 | 60.5 |
| Avg. Dist. to Rail [m] | 5.9 | 4.2 | 2.6 | 2.2 | 2.1 | 2.7 | 2.9 |
| Avg. Stride Freq. [Hz] | 2.4 | 2.6 | 2.5 | 2.4 | 2.4 | 2.4 | 2.3 |
| Avg. Stride Length [m] | 5.8 | 7.2 | 7.2 | 7.0 | 7.0 | 7.0 | 7.0 |



Report Created: Thu 9 November 2023 17:04 GMT+10

[] Ranking at each section and finish

-:--- No data available at this section





Horse/Jockey Name Final Rank 5 Fastest Section Time (Section) Top Speed [km/h] (Section) Race State Selling Sunset 5 67.1 (1000m) Finished



Ipswich QLD Professional

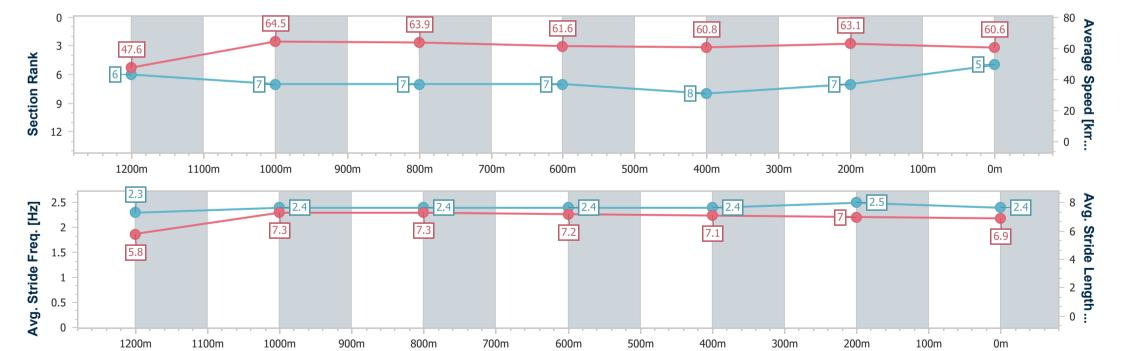
Race 6: BNB DEVELOPMENT CORPORATION Fillies and Mares BM65 Handicap - 1350m



09 November 2023 - 16:43

Track Rating: Good 4, Weather: Fine, Rail Position: +2m Entire

| Section | Overall | 1200m | 1000m | 800m | 600m | 400m | 200m |
|------------------------|--------------------------|--------------------------|--------------------------|--------------------------|--------------------------|--------------------------|--------------------------|
| Section Times | 1:21.13 [5] (0:11.37) | 1:09.76 [6] (0:11.23) | 0:58.53 [7] (0:11.27) | 0:47.26 [7] (0:11.79) | 0:35.47 [7] (0:11.98) | 0:23.49 [8] (0:11.59) | 0:11.90 [7] (0:11.90) |
| Average Speed [km/h] | 47.6 | 64.5 | 63.9 | 61.6 | 60.8 | 63.1 | 60.6 |
| Top Speed [km/h] | 62.6 | 67.0 | 67.1 | 62.8 | 62.7 | 63.8 | 62.3 |
| Avg. Dist. to Rail [m] | 4.3 | 4.3 | 1.9 | 2.4 | 3.1 | 4.8 | 5.7 |
| Avg. Stride Freq. [Hz] | 2.3 | 2.4 | 2.4 | 2.4 | 2.4 | 2.5 | 2.4 |
| Avg. Stride Length [m] | 5.8 | 7.3 | 7.3 | 7.2 | 7.1 | 7.0 | 6.9 |



Report Created: Thu 9 November 2023 17:04 GMT+10

[] Ranking at each section and finish

-:--- No data available at this section





Horse/Jockey Name Thegirlsgotthis Final Rank 6 Fastest Section Time (Section) Top Speed [km/h] (Section) Race State Thegirlsgotthis 6 0:10.80 (Overall) Finished



Ipswich QLD Professional

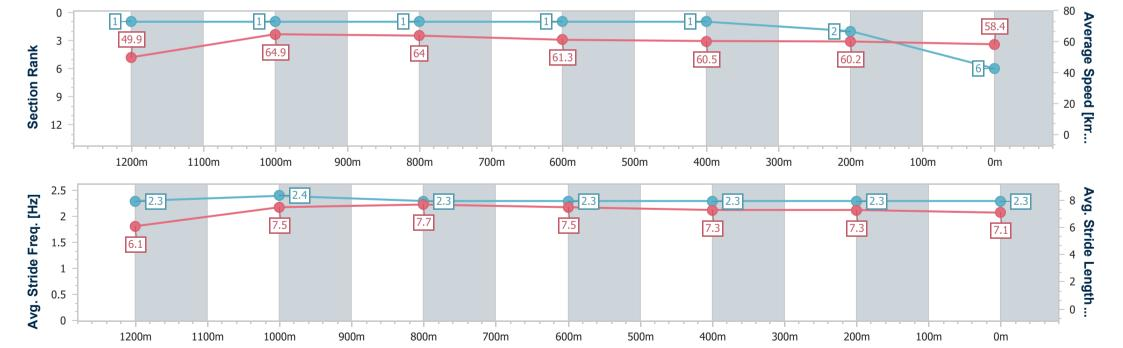
Race 6: BNB DEVELOPMENT CORPORATION Fillies and Mares BM65 Handicap - 1350m



09 November 2023 - 16:43

Track Rating: Good 4, Weather: Fine, Rail Position: +2m Entire

| Section | Overall | 1200m | 1000m | 800m | 600m | 400m | 200m | | | |
|------------------------|--------------------------|--------------------------|--------------------------|--------------------------|--------------------------|--------------------------|--------------------------|--|--|--|
| Section Times | 1:21.23 [6] (0:10.80) | 1:10.43 [1] (0:11.10) | 0:59.33 [1] (0:11.27) | 0:48.06 [1] (0:11.75) | 0:36.31 [1] (0:11.95) | 0:24.36 [1] (0:12.07) | 0:12.29 [2] (0:12.29) | | | |
| Average Speed [km/h] | 49.9 | 64.9 | 64.0 | 61.3 | 60.5 | 60.2 | 58.4 | | | |
| Top Speed [km/h] | 64.2 | 65.6 | 65.4 | 62.7 | 60.9 | 60.7 | 60.1 | | | |
| Avg. Dist. to Rail [m] | 5.9 | 1.8 | 0.6 | 0.6 | 1.4 | 1.9 | 1.5 | | | |
| Avg. Stride Freq. [Hz] | 2.3 | 2.4 | 2.3 | 2.3 | 2.3 | 2.3 | 2.3 | | | |
| Avg. Stride Length [m] | 6.1 | 7.5 | 7.7 | 7.5 | 7.3 | 7.3 | 7.1 | | | |



Report Created: Thu 9 November 2023 17:04 GMT+10

[] Ranking at each section and finish

-:--- No data available at this section





| Horse/Jockey Name | Skilled Artist |
|--------------------------------|-----------------|
| Final Rank | 7 |
| Fastest Section Time (Section) | 0:11.05 (1200m) |
| Top Speed [km/h] (Section) | 65.8 (1200m) |
| Race State | Finished |



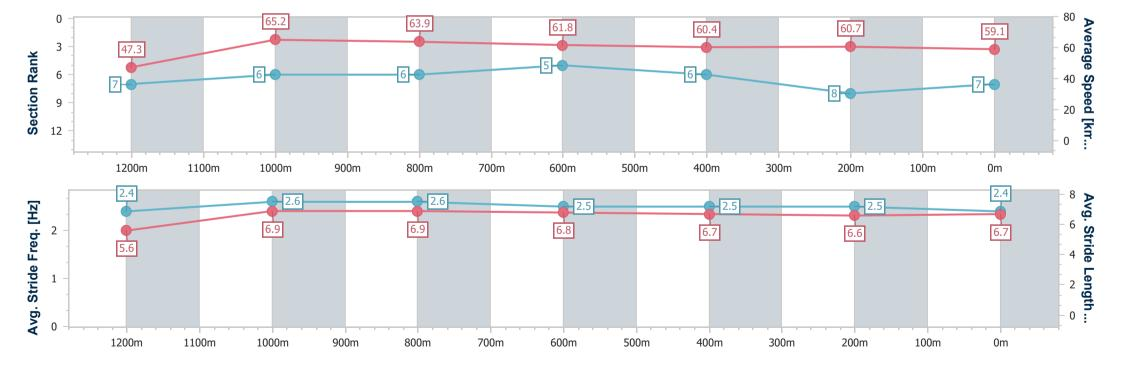
Race 6: BNB DEVELOPMENT CORPORATION Fillies and Mares BM65 Handicap - 1350m



09 November 2023 - 16:43

Track Rating: Good 4, Weather: Fine, Rail Position: +2m Entire

| Section | Overall | 1200m | 1000m | 800m | 600m | 400m | 200m | |
|------------------------|--------------------------|--------------------------|--------------------------|--------------------------|--------------------------|--------------------------|--------------------------|--|
| Section Times | 1:21.54 [7] (0:11.43) | 1:10.11 [7] (0:11.05) | 0:59.06 [6] (0:11.25) | 0:47.81 [6] (0:11.69) | 0:36.12 [5] (0:11.98) | 0:24.14 [6] (0:11.91) | 0:12.23 [8] (0:12.23) | |
| Average Speed [km/h] | 47.3 | 65.2 | 63.9 | 61.8 | 60.4 | 60.7 | 59.1 | |
| Top Speed [km/h] | 64.1 | 65.8 | 65.4 | 63.0 | 61.1 | 61.4 | 60.3 | |
| Avg. Dist. to Rail [m] | 0.8 | 1.5 | 0.4 | 1.0 | 1.2 | 2.1 | 2.9 | |
| Avg. Stride Freq. [Hz] | 2.4 | 2.6 | 2.6 | 2.5 | 2.5 | 2.5 | 2.4 | |
| Avg. Stride Length [m] | 5.6 | 6.9 | 6.9 | 6.8 | 6.7 | 6.6 | 6.7 | |



Report Created: Thu 9 November 2023 17:04 GMT+10

[] Ranking at each section and finish

-:--- No data available at this section

NA No data available



Page 9/12



Horse/Jockey Name Abb Roy Final Rank 8 Fastest Section Time (Section) Top Speed [km/h] (Section) Race State Abb Roy 6:11.08 (1200m) Finished



Ipswich QLD Professional

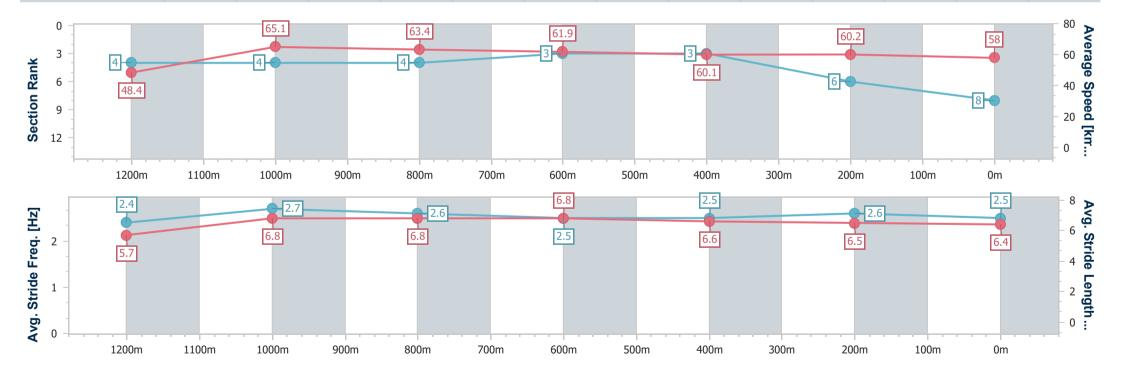
Race 6: BNB DEVELOPMENT CORPORATION Fillies and Mares BM65 Handicap - 1350m



09 November 2023 - 16:43

Track Rating: Good 4, Weather: Fine, Rail Position: +2m Entire

| Section | Overall | 1200m | 1000m | 800m | 600m | 400m | 200m | |
|------------------------|--------------------------|--------------------------|--------------------------|--------------------------|--------------------------|--------------------------|--------------------------|--|
| Section Times | 1:21.62 [8] (0:11.15) | 1:10.47 [4] (0:11.08) | 0:59.39 [4] (0:11.32) | 0:48.07 [4] (0:11.67) | 0:36.40 [3] (0:11.97) | 0:24.43 [3] (0:12.00) | 0:12.43 [6] (0:12.43) | |
| Average Speed [km/h] | 48.4 | 65.1 | 63.4 | 61.9 | 60.1 | 60.2 | 58.0 | |
| Top Speed [km/h] | 64.2 | 66.3 | 64.9 | 62.9 | 61.3 | 61.3 | 59.6 | |
| Avg. Dist. to Rail [m] | 0.3 | 1.4 | 0.5 | 0.6 | 0.6 | 1.0 | 0.6 | |
| Avg. Stride Freq. [Hz] | 2.4 | 2.7 | 2.6 | 2.5 | 2.5 | 2.6 | 2.5 | |
| Avg. Stride Length [m] | 5.7 | 6.8 | 6.8 | 6.8 | 6.6 | 6.5 | 6.4 | |



Report Created: Thu 9 November 2023 17:04 GMT+10

[] Ranking at each section and finish

-:--- No data available at this section

NA No data available



Page 10/12



Horse/Jockey Name Final Rank 9 Fastest Section Time (Section) Top Speed [km/h] (Section) Race State Star Seeker 0:11.22 (1000m) Finished



Ipswich QLD Professional

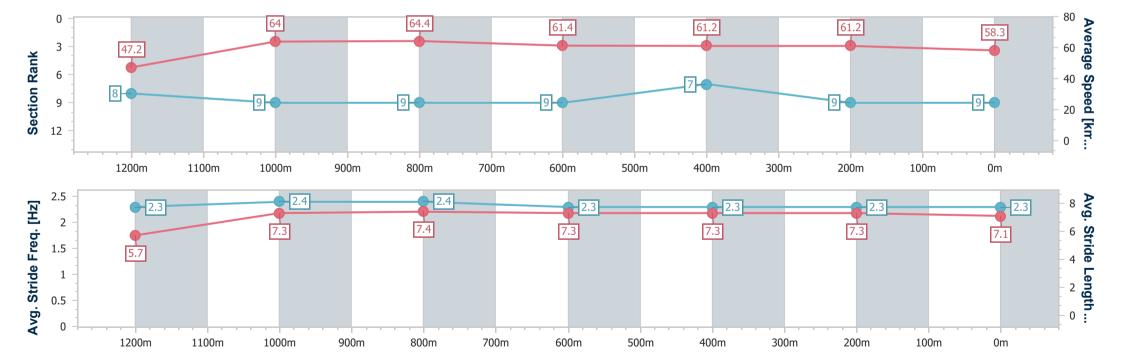
Race 6: BNB DEVELOPMENT CORPORATION Fillies and Mares BM65 Handicap - 1350m



09 November 2023 - 16:43

Track Rating: Good 4, Weather: Fine, Rail Position: +2m Entire

| Section | Overall | 1200m | 1000m | 800m | 600m | 400m | 200m |
|------------------------|--------------------------|--------------------------|--------------------------|--------------------------|--------------------------|--------------------------|--------------------------|
| Section Times | 1:21.88 [9] (0:11.48) | 1:10.40 [8] (0:11.27) | 0:59.13 [9] (0:11.22) | 0:47.91 [9] (0:11.76) | 0:36.15 [9] (0:11.90) | 0:24.25 [7] (0:11.90) | 0:12.35 [9] (0:12.35) |
| Average Speed [km/h] | 47.2 | 64.0 | 64.4 | 61.4 | 61.2 | 61.2 | 58.3 |
| Top Speed [km/h] | 62.7 | 65.5 | 66.0 | 62.9 | 62.2 | 62.3 | 59.3 |
| Avg. Dist. to Rail [m] | 3.2 | 3.7 | 1.6 | 1.5 | 1.9 | 3.5 | 3.9 |
| Avg. Stride Freq. [Hz] | 2.3 | 2.4 | 2.4 | 2.3 | 2.3 | 2.3 | 2.3 |
| Avg. Stride Length [m] | 5.7 | 7.3 | 7.4 | 7.3 | 7.3 | 7.3 | 7.1 |



Report Created: Thu 9 November 2023 17:04 GMT+10

[] Ranking at each section and finish

-:--- No data available at this section





| Horse/Jockey Name | Arquera |
|--------------------------------|-----------------|
| Final Rank | 10 |
| Fastest Section Time (Section) | 0:11.18 (1200m) |
| Top Speed [km/h] (Section) | 65.5 (1200m) |
| Race State | Finished |



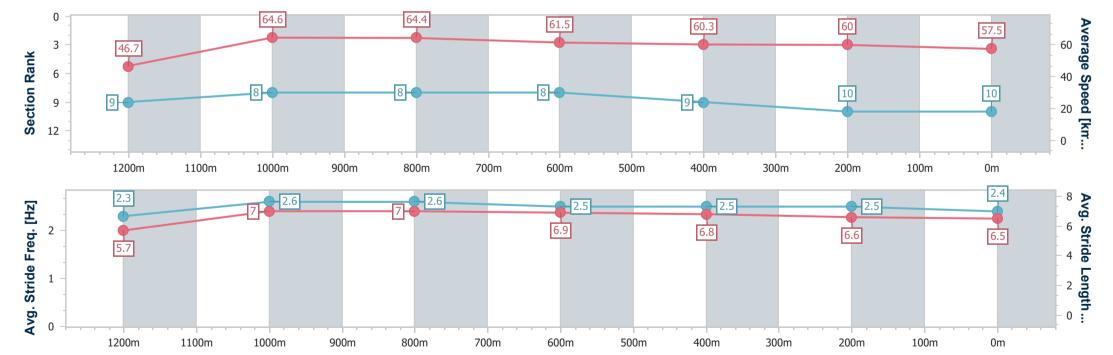
Race 6: BNB DEVELOPMENT CORPORATION Fillies and Mares BM65 Handicap - 1350m



09 November 2023 - 16:43

Track Rating: Good 4, Weather: Fine, Rail Position: +2m Entire

| Section | Overall | 1200m | 1000m | 800m | 600m | 400m | 200m | |
|------------------------|---------------------------|--------------------------|--------------------------|--------------------------|--------------------------|--------------------------|---------------------------|--|
| Section Times | 1:22.16 [10] (0:11.56) | 1:10.60 [9] (0:11.18) | 0:59.42 [8] (0:11.21) | 0:48.21 [8] (0:11.74) | 0:36.47 [8] (0:11.98) | 0:24.49 [9] (0:11.98) | 0:12.51 [10] (0:12.51) | |
| Average Speed [km/h] | 46.7 | 64.6 | 64.4 | 61.5 | 60.3 | 60.0 | 57.5 | |
| Top Speed [km/h] | 63.2 | 65.5 | 65.3 | 62.5 | 61.4 | 61.3 | 60.3 | |
| Avg. Dist. to Rail [m] | 4.0 | 1.8 | 0.5 | 0.8 | 0.7 | 0.7 | 0.7 | |
| Avg. Stride Freq. [Hz] | 2.3 | 2.6 | 2.6 | 2.5 | 2.5 | 2.5 | 2.4 | |
| Avg. Stride Length [m] | 5.7 | 7.0 | 7.0 | 6.9 | 6.8 | 6.6 | 6.5 | |



Report Created: Thu 9 November 2023 17:04 GMT+10

[] Ranking at each section and finish

-:--- No data available at this section

NA No data available



Page 12/12