

Race 5: ORRCON STEEL QTIS Three-Year-Old Maiden Handicap - 950m

24 November 2023 - 15:26



Track Rating: Soft 6, Weather: Overcast, Rail Position: +1.5M 1000M-350M True REM

Section Field		5				Overall 0:56.52 (0:10.30)	800m 0:46.22 (0:10.49)	600m 0:35.73 (0:11.11)	400m 0:24.62 (0:11.95)	200m 0:12.67 (0:12.67)		Last 600m 0:35.73	
Rank	TAE	B Horse/Jockey	Barrier	Top Speed [km/h]	Fastest Section						Margin		Distance Travelled [m]
1	5	SHERE KHAN	12	69.6	0:10.43	0:56.52 [1]	0:46.09 [4]	0:35.61 [2]	0:24.61 [2]	0:12.67 [1]	0:56.52	0:35.61	
		Scott Sheargold		800m	Overall	(0:10.43)	(0:10.48)	(0:11.00)	(0:11.94)	(0:12.67)			
2	2	HE CAN JAJA	15	68.6	0:10.47	0:56.72 [2]	0:46.25 [5]	0:35.56 [5]	0:24.04 [5]	0:12.18 [5]	1L	0:35.56	-1
		Jenna Edwards		800m	Overall	(0:10.47)	(0:10.69)	(0:11.52)	(0:11.86)	(0:12.18)			
3	7	JUST SMILE	3	68.5	0:10.30	0:56.97 [3]	0:46.67 [1]	0:36.05 [3]	0:24.56 [3]	0:12.48 [3]	2.3L	0:36.05	-3
		Lacey Morrison		800m	Overall	(0:10.30)	(0:10.62)	(0:11.49)	(0:12.08)	(0:12.48)			
4	11	PENNY'S INTENT	17	68.6	0:10.70	0:57.15 [4]	0:46.45 [6]	0:35.69 [6]	0:24.24 [6]	0:12.41 [6]	3.3L	0:35.69	+0
		Amanda Thomson		800m	Overall	(0:10.70)	(0:10.76)	(0:11.45)	(0:11.83)	(0:12.41)			
5	9	YANIT	6	68.7	0:10.31	0:57.29 [5]	0:46.98 [2]	0:36.36 [4]	0:24.65 [4]	0:12.76 [4]	4.1L	0:36.36	-1
		Stephen Wilson		800m	Overall	(0:10.31)	(0:10.62)	(0:11.71)	(0:11.89)	(0:12.76)			
6	6	EXO SPLASH	11	69.9	0:10.31	0:57.35 [6]	0:47.04 [3]	0:36.56 [1]	0:25.45 [1]	0:13.17 [2]	4.3L	0:36.56	-2
		Ryan Wiggins		800m	Overall	(0:10.31)	(0:10.48)	(0:11.11)	(0:12.28)	(0:13.17)			
7	8	MISSY LYN	14	67.8	0:10.86	0:57.47 [7]	0:46.26 [8]	0:35.40 [8]	0:24.07 [9]	0:12.38 [8]	4.8L	0:35.40	+1
		Adrian Layt		800m	800m	(0:11.21)	(0:10.86)	(0:11.33)	(0:11.69)	(0:12.38)			
8	1	BOOM SEE	5	67.2	0:10.84	0:57.74 [8]	0:46.72 [7]	0:35.88 [7]	0:24.65 [7]	0:12.82 [7]	6.3L	0:35.88	-3
		Morgan Butler		800m	800m	(0:11.02)	(0:10.84)	(0:11.23)	(0:11.83)	(0:12.82)			
9	3	JACK BE WICKED	8	67.0	0:10.88	0:57.90 [9]	0:46.60 [9]	0:35.72 [9]	0:24.51 [8]	0:12.54 [9]	7.1L	0:35.72	-2
		Masayuki Abe		800m	800m	(0:11.30)	(0:10.88)	(0:11.21)	(0:11.97)	(0:12.54)			
10	4	NEON WONDER	13	67.4	0:10.87	0:58.23 [10]	0:46.86 [10]	0:35.99 [10]	0:24.75 [10]	0:12.43 [10]	8.9L	0:35.99	+0
		Denicious Smith		800m	800m	(0:11.37)	(0:10.87)	(0:11.24)	(0:12.32)	(0:12.43)			

Scratched: Casual (#17), Free Lady (#10), Shiho (#12), Little Lover (#13), Calm Is Power (#14), Airborne Hotdog (#15), False Story (#16)

Report Created: Fri 24 November 2023 16:17 GMT (Note: Timing is based on position data)

- [] Ranking at each section and finish
- -:--- No data available at this section
- NA No data available

- SCN Saddle cloth number DNF Did not finish
 - NF Did not imisi
- **DNT** Did not track



Page 1/11

Horse/Jockey Name	Shere Khan
Final Rank	1
Fastest Section Time (Section)	0:10.43 (Overall)
Top Speed [km/h] (Section)	69.6 (800m)
Race State	Finished

Race 5: ORRCON STEEL QTIS Three-Year-Old Maiden Handicap - 950m 24 November 2023 - 15:26



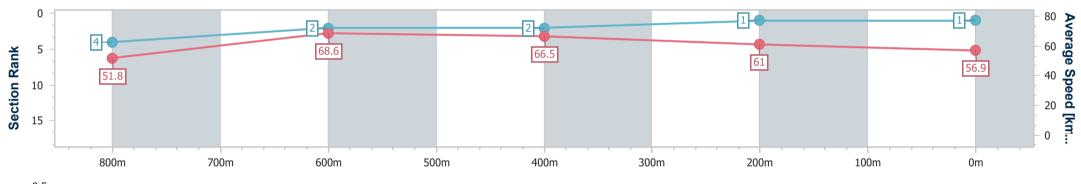
Page 2/11

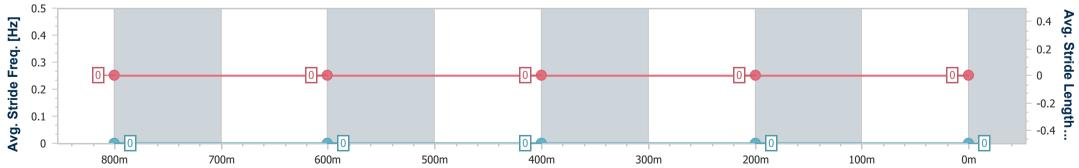
TRIPLESDATA

Track Rating: Soft 6, Weather: Overcast, Rail Position: +1.5M 1000M-350M True REM

data processed by

Section	Overall	800m	600m	400m	200m				
Section Times	0:56.52 [1] (0:10.43)	0:46.09 [4] (0:10.48)	0:35.61 [2] (0:11.00)	0:24.61 [2] (0:11.94)	0:12.67 [1] (0:12.67)				
Average Speed [km/h]	51.8	68.6	66.5	61.0	56.9				
Top Speed [km/h]	69.2	69.6	69.0	63.7	59.8				
Avg. Dist. to Rail [m]	6.1	5.0	3.1	5.1	4.9				
Avg. Stride Freq. [Hz]									
Avg. Stride Length [m]									





Report Created: Fri 24 November 2023 16:17 GMT+10

[] Ranking at each section and finish

-:--- No data available at this section

NA No data available

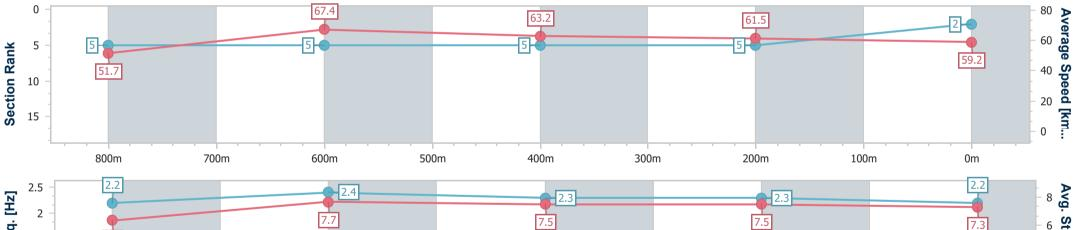
Horse/Jockey Name	He Can Jaja
Final Rank	2
Fastest Section Time (Section)	0:10.47 (Overall)
Top Speed [km/h] (Section)	68.6 (800m)
Race State	Finished

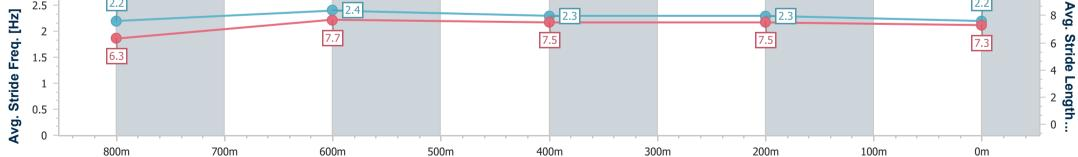
Race 5: ORRCON STEEL QTIS Three-Year-Old Maiden Handicap - 950m 24 November 2023 - 15:26



Track Rating: Soft 6, Weather: Overcast, Rail Position: +1.5M 1000M-350M True REM

Section	Overall	800m	600m	400m	200m				
Section Times	0:56.72 [2] (0:10.47)	0:46.25 [5] (0:10.69)	0:35.56 [5] (0:11.52)	0:24.04 [5] (0:11.86)	0:12.18 [5] (0:12.18)				
Average Speed [km/h]	51.7	67.4	63.2	61.5	59.2				
Top Speed [km/h]	68.1	68.6	66.8	62.4	60.9				
Avg. Dist. to Rail [m]	7.2	4.6	2.6	6.6	7.0				
Avg. Stride Freq. [Hz]	2.2	2.4	2.3	2.3	2.2				
Avg. Stride Length [m]	6.3	7.7	7.5	7.5	7.3				





Report Created: Fri 24 November 2023 16:17 GMT+10

[] Ranking at each section and finish

-:--- No data available at this section

NA No data available



Page 3/11

1	

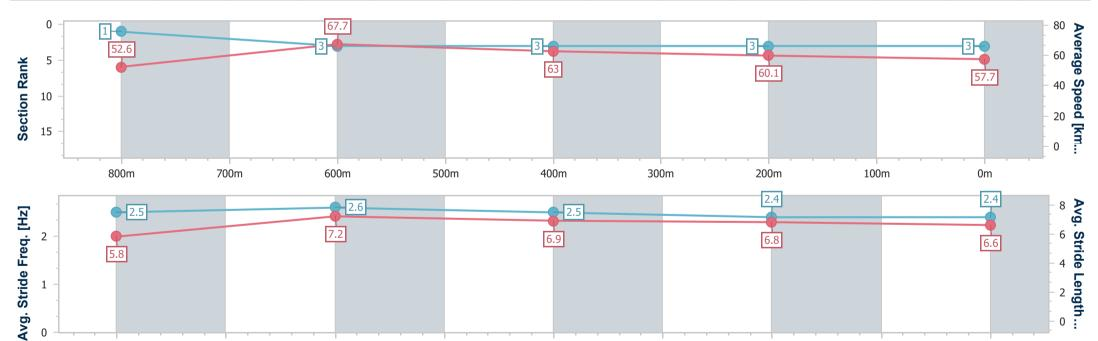
Horse/Jockey Name	Just Smile
Final Rank	3
Fastest Section Time (Section)	0:10.30 (Overall)
Top Speed [km/h] (Section)	68.5 (800m)
Race State	Finished

Race 5: ORRCON STEEL QTIS Three-Year-Old Maiden Handicap - 950m 24 November 2023 - 15:26



Track Rating: Soft 6, Weather: Overcast, Rail Position: +1.5M 1000M-350M True REM

Section	Overall	800m	600m	400m	200m				
Section Times	0:56.97 [3] (0:10.30)	0:46.67 [1] (0:10.62)	0:36.05 [3] (0:11.49)	0:24.56 [3] (0:12.08)	0:12.48 [3] (0:12.48)				
Average Speed [km/h]	52.6	67.7	63.0	60.1	57.7				
Top Speed [km/h]	66.6	68.5	68.1	61.9	60.1				
Avg. Dist. to Rail [m]	1.5	0.8	0.8	4.3	5.5				
Avg. Stride Freq. [Hz]	2.5	2.6	2.5	2.4	2.4				
Avg. Stride Length [m]	5.8	7.2	6.9	6.8	6.6				



400m

300m

200m

100m

data processed by

0m

Page 4/11

Report Created: Fri 24 November 2023 16:17 GMT+10

700m

600m

500m

Ranking at each section and finish []

No data available at this section -0----

No data available NA

800m

0

Horse/Jockey Name	Penny's Intent
Final Rank	4
Fastest Section Time (Section)	0:10.70 (Overall)
Top Speed [km/h] (Section)	68.6 (800m)
Race State	Finished

Race 5: ORRCON STEEL QTIS Three-Year-Old Maiden Handicap - 950m 24 November 2023 - 15:26



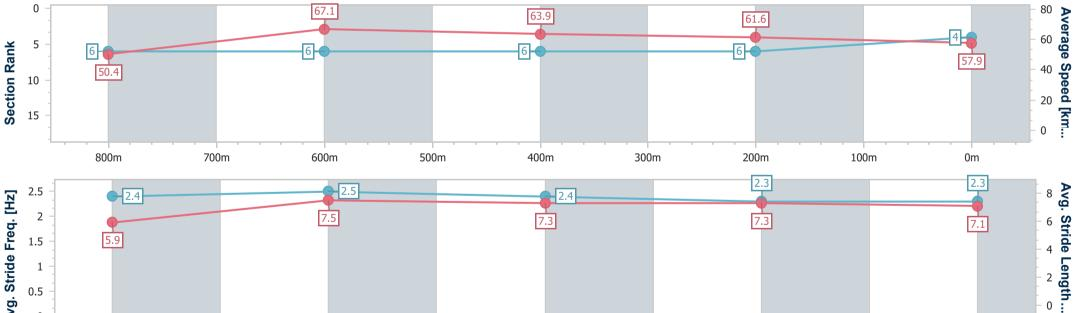
Page 5/11

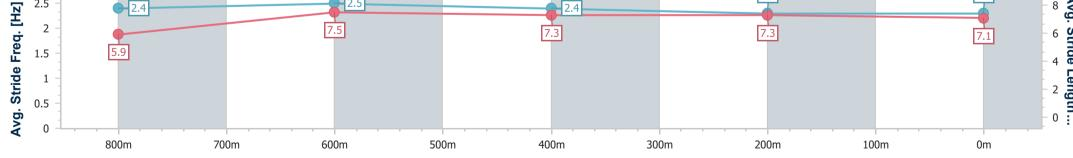
TRIPLESDATA

Track Rating: Soft 6, Weather: Overcast, Rail Position: +1.5M 1000M-350M True REM

data processed by

Section	Overall	800m	600m	400m	200m				
Section Times	0:57.15 [4] (0:10.70)	0:46.45 [6] (0:10.76)	0:35.69 [6] (0:11.45)	0:24.24 [6] (0:11.83)	0:12.41 [6] (0:12.41)				
Average Speed [km/h]	50.4	67.1	63.9	61.6	57.9				
Top Speed [km/h]	66.9	68.6	68.4	62.9	60.7				
Avg. Dist. to Rail [m]	8.8	3.9	2.9	5.7	6.7				
Avg. Stride Freq. [Hz]	2.4	2.5	2.4	2.3	2.3				
Avg. Stride Length [m]	5.9	7.5	7.3	7.3	7.1				





Report Created: Fri 24 November 2023 16:17 GMT+10

[] Ranking at each section and finish

No data available at this section -0----

No data available NA

1	

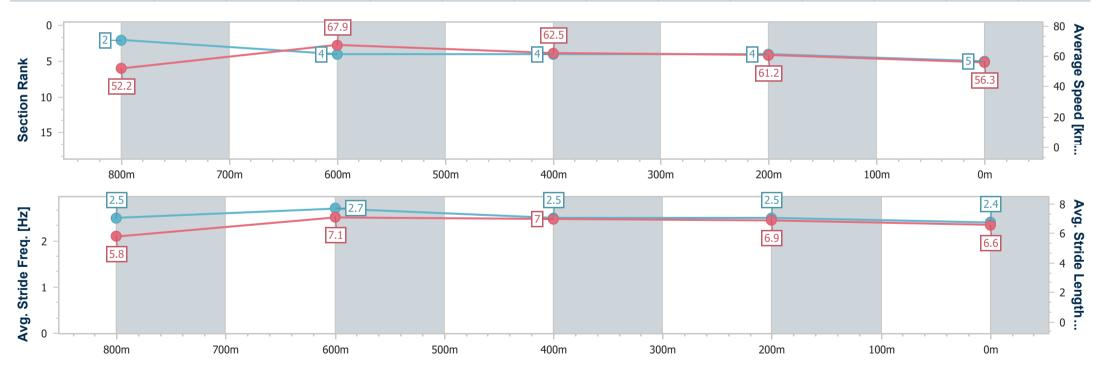
Horse/Jockey Name	Yanit
Final Rank	5
Fastest Section Time (Section)	0:10.31 (Overall)
Top Speed [km/h] (Section)	68.7 (800m)
Race State	Finished

Race 5: ORRCON STEEL QTIS Three-Year-Old Maiden Handicap - 950m 24 November 2023 - 15:26



Track Rating: Soft 6, Weather: Overcast, Rail Position: +1.5M 1000M-350M True REM

Section	Overall	800m	600m	400m	200m				
Section Times	0:57.29 [5] (0:10.31)	0:46.98 [2] (0:10.62)	0:36.36 [4] (0:11.71)	0:24.65 [4] (0:11.89)	0:12.76 [4] (0:12.76)				
Average Speed [km/h]	52.2	67.9	62.5	61.2	56.3				
Top Speed [km/h]	66.9	68.7	66.7	62.8	60.4				
Avg. Dist. to Rail [m]	2.7	2.0	2.5	5.1	6.8				
Avg. Stride Freq. [Hz]	2.5	2.7	2.5	2.5	2.4				
Avg. Stride Length [m]	5.8	7.1	7.0	6.9	6.6				



Report Created: Fri 24 November 2023 16:17 GMT+10

[] Ranking at each section and finish

-:--- No data available at this section

NA No data available



Page 6/11

1	

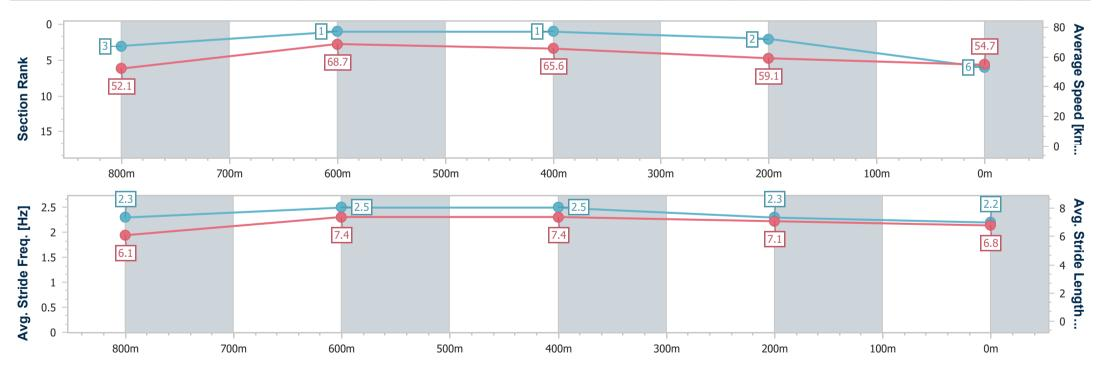
Horse/Jockey Name	Exo Splash
Final Rank	6
Fastest Section Time (Section)	0:10.31 (Overall)
Top Speed [km/h] (Section)	69.9 (800m)
Race State	Finished

Race 5: ORRCON STEEL QTIS Three-Year-Old Maiden Handicap - 950m 24 November 2023 - 15:26



Track Rating: Soft 6, Weather: Overcast, Rail Position: +1.5M 1000M-350M True REM

Section	Overall	800m	600m	400m	200m				
Section Times	0:57.35 [6] (0:10.31)	0:47.04 [3] (0:10.48)	0:36.56 [1] (0:11.11)	0:25.45 [1] (0:12.28)	0:13.17 [2] (0:13.17)				
Average Speed [km/h]	52.1	68.7	65.6	59.1	54.7				
Top Speed [km/h]	67.7	69.9	68.1	63.9	56.3				
Avg. Dist. to Rail [m]	4.0	2.9	1.6	3.5	3.9				
Avg. Stride Freq. [Hz]	2.3	2.5	2.5	2.3	2.2				
Avg. Stride Length [m]	6.1	7.4	7.4	7.1	6.8				



Report Created: Fri 24 November 2023 16:17 GMT+10

[] Ranking at each section and finish

-:--- No data available at this section

NA No data available



Page 7/11

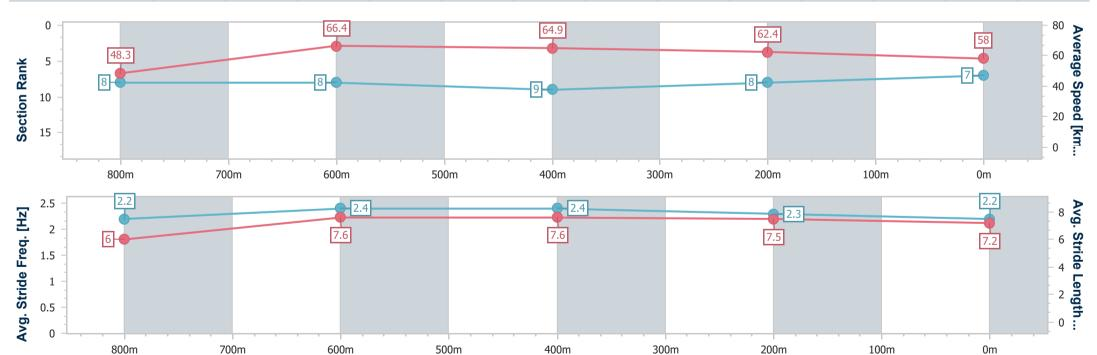
Horse/Jockey Name	Missy Lyn
Final Rank	7
Fastest Section Time (Section)	0:10.86 (800m)
Top Speed [km/h] (Section)	67.8 (800m)
Race State	Finished

Race 5: ORRCON STEEL QTIS Three-Year-Old Maiden Handicap - 950m 24 November 2023 - 15:26



Track Rating: Soft 6, Weather: Overcast, Rail Position: +1.5M 1000M-350M True REM

Section	Overall	800m	600m	400m	200m				
Section Times	0:57.47 [7] (0:11.21)	0:46.26 [8] (0:10.86)	0:35.40 [8] (0:11.33)	0:24.07 [9] (0:11.69)	0:12.38 [8] (0:12.38)				
Average Speed [km/h]	48.3	66.4	64.9	62.4	58.0				
Top Speed [km/h]	65.9	67.8	66.9	64.5	60.1				
Avg. Dist. to Rail [m]	6.8	3.9	3.7	6.3	8.0				
Avg. Stride Freq. [Hz]	2.2	2.4	2.4	2.3	2.2				
Avg. Stride Length [m]	6.0	7.6	7.6	7.5	7.2				



Report Created: Fri 24 November 2023 16:17 GMT+10

[] Ranking at each section and finish

-:--- No data available at this section

NA No data available



Page 8/11

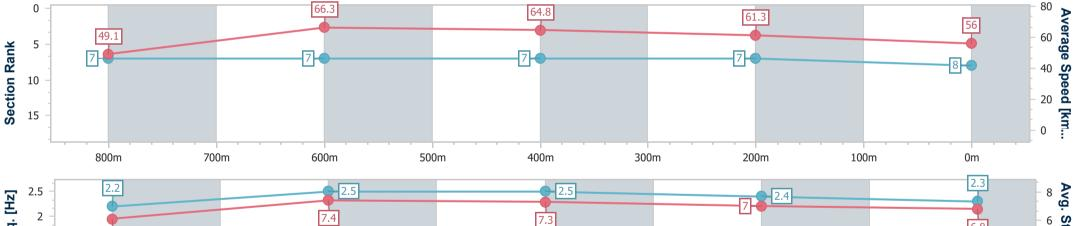
Horse/Jockey Name	Boom See
Final Rank	8
Fastest Section Time (Section)	0:10.84 (800m)
Top Speed [km/h] (Section)	67.2 (800m)
Race State	Finished

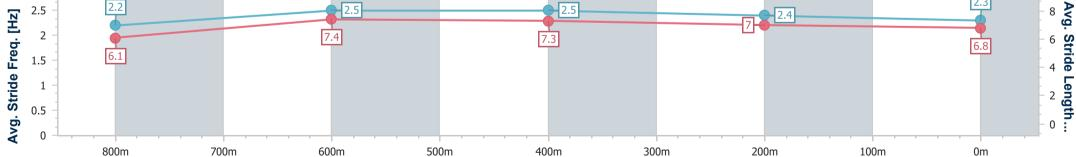
Race 5: ORRCON STEEL QTIS Three-Year-Old Maiden Handicap - 950m 24 November 2023 - 15:26



Track Rating: Soft 6, Weather: Overcast, Rail Position: +1.5M 1000M-350M True REM

Section	Overall	800m	600m	400m	200m				
Section Times	0:57.74 [8] (0:11.02)	0:46.72 [7] (0:10.84)	0:35.88 [7] (0:11.23)	0:24.65 [7] (0:11.83)	0:12.82 [7] (0:12.82)				
Average Speed [km/h]	49.1	66.3	64.8	61.3	56.0				
Top Speed [km/h]	65.5	67.2	66.8	63.0	59.6				
Avg. Dist. to Rail [m]	2.0	1.3	1.1	4.1	4.2				
Avg. Stride Freq. [Hz]	2.2	2.5	2.5	2.4	2.3				
Avg. Stride Length [m]	6.1	7.4	7.3	7.0	6.8				





Report Created: Fri 24 November 2023 16:17 GMT+10

[] Ranking at each section and finish

-:--- No data available at this section

NA No data available



Page 9/11

Horse/Jockey Name	Jack Be Wicked
Final Rank	9
Fastest Section Time (Section)	0:10.88 (800m)
Top Speed [km/h] (Section)	67.0 (800m)
Race State	Finished

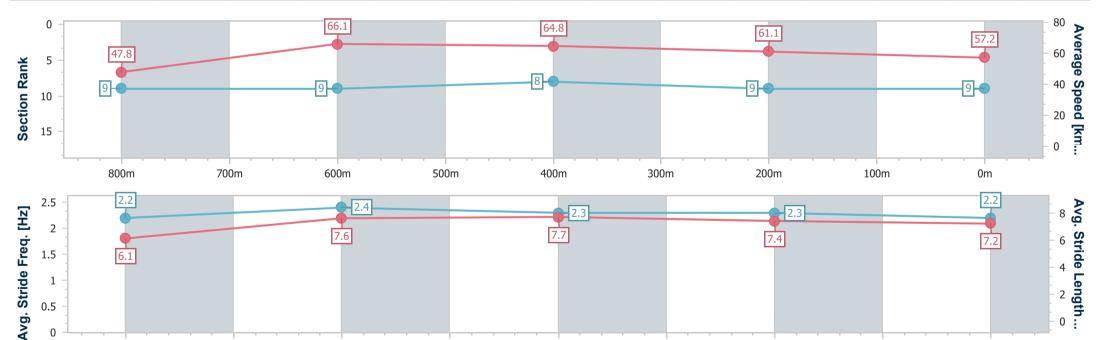
Race 5: ORRCON STEEL QTIS Three-Year-Old Maiden Handicap - 950m 24 November 2023 - 15:26



Track Rating: Soft 6, Weather: Overcast, Rail Position: +1.5M 1000M-350M True REM

Section	Overall	800m	600m	400m	200m				
Section Times	0:57.90 [9] (0:11.30)	0:46.60 [9] (0:10.88)	0:35.72 [9] (0:11.21)	0:24.51 [8] (0:11.97)	0:12.54 [9] (0:12.54)				
Average Speed [km/h]	47.8	66.1	64.8	61.1	57.2				
Top Speed [km/h]	65.7	67.0	67.0	63.7	58.5				
Avg. Dist. to Rail [m]	3.2	0.8	1.4	5.3	8.6				
Avg. Stride Freq. [Hz]	2.2	2.4	2.3	2.3	2.2				
Avg. Stride Length [m]	6.1	7.6	7.7	7.4	7.2				

RACING



400m

300m

200m

100m

data processed by

0m

TRIPLESDATA

Page 10/11

Report Created: Fri 24 November 2023 16:17 GMT+10

700m

600m

500m

[] Ranking at each section and finish

800m

No data available at this section -0----

No data available NA

0

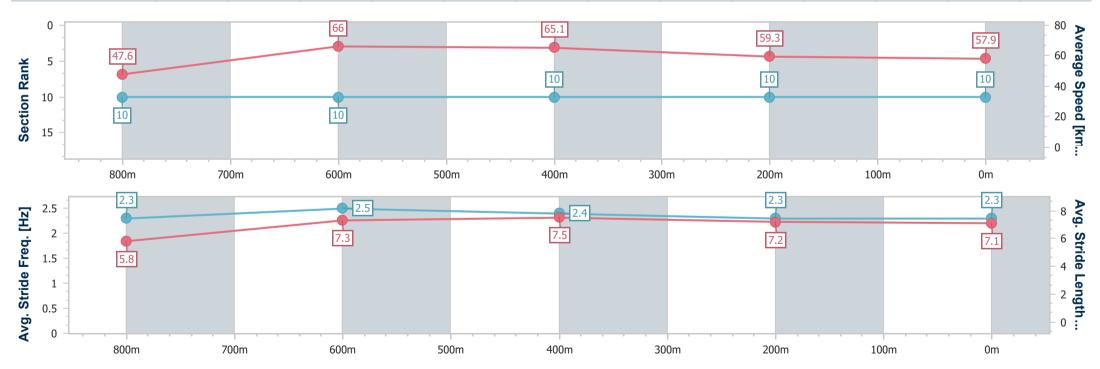
Horse/Jockey Name	Neon Wonder
Final Rank	10
Fastest Section Time (Section)	0:10.87 (800m)
Top Speed [km/h] (Section)	67.4 (800m)
Race State	Finished

Race 5: ORRCON STEEL QTIS Three-Year-Old Maiden Handicap - 950m 24 November 2023 - 15:26



Track Rating: Soft 6, Weather: Overcast, Rail Position: +1.5M 1000M-350M True REM

Section	Overall	800m	600m	400m	200m				
Section Times	0:58.23 [10] (0:11.37)	0:46.86 [10] (0:10.87)	0:35.99 [10] (0:11.24)	0:24.75 [10] (0:12.32)	0:12.43 [10] (0:12.43)				
Average Speed [km/h]	47.6	66.0	65.1	59.3	57.9				
Top Speed [km/h]	66.2	67.4	66.8	63.2	60.5				
Avg. Dist. to Rail [m]	4.5	1.4	1.9	7.0	8.5				
Avg. Stride Freq. [Hz]	2.3	2.5	2.4	2.3	2.3				
Avg. Stride Length [m]	5.8	7.3	7.5	7.2	7.1				



Report Created: Fri 24 November 2023 16:17 GMT+10

[] Ranking at each section and finish

-:--- No data available at this section

NA No data available



Page 11/11