

Ladbrokes Cannon Park QLD Professional Race 3: GATA PLASTERING QTIS Three-Year-Old Maiden Handicap -1250m 07 December 2023 - 13:46



Track Rating: Soft 5, Weather: Overcast, Rail Position: 1.5m 1000m-350m

Section Field		5				Overall 1:15.62 (0:15.96)	1000m 0:59.66 (0:10.70)	800m 0:48.96 (0:11.50)	600m 0:37.46 (0:12.10)	400m 0:25.36 (0:12.64)	200m 0:12.72 (0:12.72)		Last 600m 0:37.46	
Rank	TAE	B Horse/Jockey	Barrier	Top Speed [km/h]	Fastest Section							Margin		Distance Travelled [m]
1	9	MISHANI TWILIGHT	6	65.8	0:10.99	1:15.62 [1]	0:58.34 [8]	0:47.35 [7]	0:36.05 [7]	0:24.29 [6]	0:12.38 [4]	1:15.62	0:36.05	
		Jason Taylor		1000m	1000m	(0:17.28)	(0:10.99)	(0:11.30)	(0:11.76)	(0:11.91)	(0:12.38)			
2	1	HE CAN JAJA	4	68.1	0:11.19	1:15.81 [2]	0:59.47 [2]	0:48.28 [2]	0:36.86 [2]	0:24.92 [2]	0:12.71 [3]	1L	0:36.86	+0
		Jenna Edwards		Overall	1000m	(0:16.34)	(0:11.19)	(0:11.42)	(0:11.94)	(0:12.21)	(0:12.71)			
3	2	MISHANI CRUISE	1	66.1	0:11.20	1:15.84 [3]	0:59.29 [3]	0:48.09 [3]	0:36.73 [3]	0:24.94 [3]	0:12.94 [1]	1.2L	0:36.73	-6
		Scott Sheargold		Overall	1000m	(0:16.55)	(0:11.20)	(0:11.36)	(0:11.79)	(0:12.00)	(0:12.94)			
4	3	EXO SPLASH	8	70.0	0:10.70	1:16.13 [4]	1:00.17 [1]	0:49.47 [1]	0:37.97 [1]	0:25.87 [1]	0:13.15 [2]	2.7L	0:37.97	-4
		Ryan Wiggins		Overall	1000m	(0:15.96)	(0:10.70)	(0:11.50)	(0:12.10)	(0:12.72)	(0:13.15)			
5	4	NEON WONDER	3	66.4	0:11.15	1:16.14 [5]	0:59.11 [6]	0:47.96 [6]	0:36.72 [5]	0:24.92 [4]	0:12.71 [5]	2.8L	0:36.72	-2
		Adrian Layt		Overall	1000m	(0:17.03)	(0:11.15)	(0:11.24)	(0:11.80)	(0:12.21)	(0:12.71)			
6	5	JUST SMILE	9	66.0	0:11.24	1:16.23 [6]	0:59.04 [7]	0:47.80 [8]	0:36.54 [8]	0:24.54 [8]	0:12.53 [7]	3.3L	0:36.54	+2
		Lacey Morrison		1000m	1000m	(0:17.19)	(0:11.24)	(0:11.26)	(0:12.00)	(0:12.01)	(0:12.53)			
7	7	FALSE STORY	2	66.3	0:11.11	1:16.51 [7]	0:59.81 [4]	0:48.70 [4]	0:37.19 [4]	0:25.26 [5]	0:12.97 [6]	4.8L	0:37.19	+0
		Nor Yadi		1000m	1000m	(0:16.70)	(0:11.11)	(0:11.51)	(0:11.93)	(0:12.29)	(0:12.97)			
8	6	MISHANI EAGLE	7	65.8	0:11.17	1:17.65 [8]	1:00.82 [5]	0:49.65 [5]	0:38.21 [6]	0:26.19 [7]	0:13.55 [8]	11.3L	0:38.21	+5
		Nathan Thomas		Overall	1000m	(0:16.83)	(0:11.17)	(0:11.44)	(0:12.02)	(0:12.64)	(0:13.55)			

Scratched: Steel Grit (#8)

Report Created: Thu 7 December 2023 14:16 GMT (Note: Timing is based on position data)

- [] Ranking at each section and finish
- -:--- No data available at this section

NA No data available

SCN Saddle cloth number

DNF Did not finish

DNT Did not track



Page 1/9

Horse/Jockey Name	Mishani Twilight
Final Rank	1
Fastest Section Time (Section)	0:10.99 (1000m)
Top Speed [km/h] (Section)	65.8 (1000m)
Race State	Finished



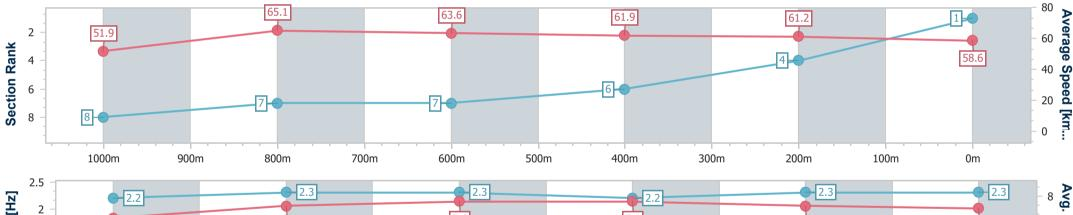
Page 2/9

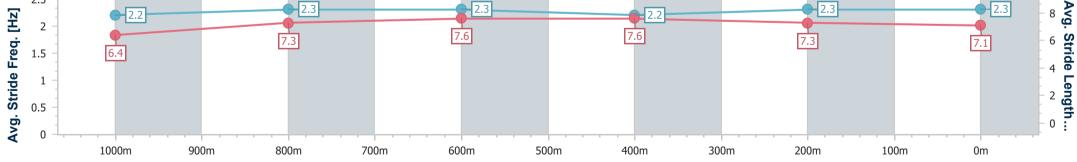
TRIPLESDATA

07 December 2023 - 13:46 Track Rating: Soft 5, Weather: Overcast, Rail Position: 1.5m 1000m-350m

data processed by

Section	Overall	1000m	800m	600m	400m	200m			
Section Times	1:15.62 [1] (0:17.28)	0:58.34 [8] (0:10.99)	0:47.35 [7] (0:11.30)	0:36.05 [7] (0:11.76)	0:24.29 [6] (0:11.91)	0:12.38 [4] (0:12.38)			
Average Speed [km/h]	51.9	65.1	63.6	61.9	61.2	58.6			
Top Speed [km/h]	64.7	65.8	64.6	62.4	62.6	61.4			
Avg. Dist. to Rail [m]	1.5	0.9	0.7	1.5	6.6	9.3			
Avg. Stride Freq. [Hz]	2.2	2.3	2.3	2.2	2.3	2.3			
Avg. Stride Length [m]	6.4	7.3	7.6	7.6	7.3	7.1			





Report Created: Thu 7 December 2023 14:16 GMT+10

[] Ranking at each section and finish

-:--- No data available at this section

Horse/Jockey Name	He Can Jaja
Final Rank	2
Fastest Section Time (Section)	0:11.19 (1000m)
Top Speed [km/h] (Section)	68.1 (Overall)
Race State	Finished



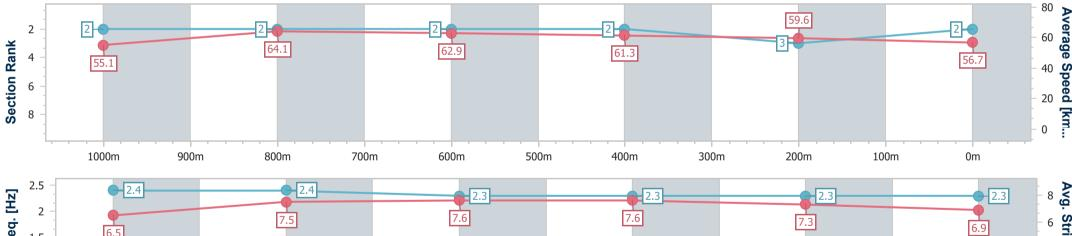
Page 3/9

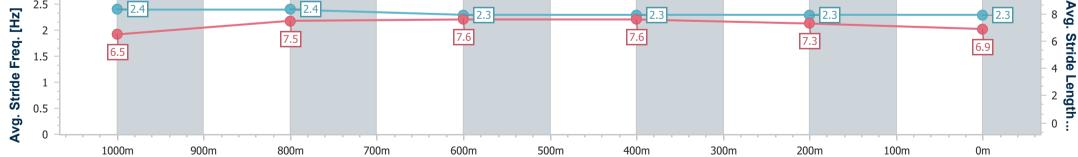
TRIPLESDATA

07 December 2023 - 13:46 Track Rating: Soft 5, Weather: Overcast, Rail Position: 1.5m 1000m-350m

data processed by

Section	Overall	1000m	800m	600m	400m	200m				
Section Times	1:15.81 [2] (0:16.34)	0:59.47 [2] (0:11.19)	0:48.28 [2] (0:11.42)	0:36.86 [2] (0:11.94)	0:24.92 [2] (0:12.21)	0:12.71 [3] (0:12.71)				
Average Speed [km/h]	55.1	64.1	62.9	61.3	59.6	56.7				
Top Speed [km/h]	68.1	66.8	63.5	63.0	60.3	58.6				
Avg. Dist. to Rail [m]	0.9	0.7	1.2	2.4	5.4	6.5				
Avg. Stride Freq. [Hz]	2.4	2.4	2.3	2.3	2.3	2.3				
Avg. Stride Length [m]	6.5	7.5	7.6	7.6	7.3	6.9				





Report Created: Thu 7 December 2023 14:16 GMT+10

[] Ranking at each section and finish

-:--- No data available at this section

Horse/Jockey Name	Mishani Cruise
Final Rank	3
Fastest Section Time (Section)	0:11.20 (1000m)
Top Speed [km/h] (Section)	66.1 (Overall)
Race State	Finished
Fastest Section Time (Section) Top Speed [km/h] (Section)	66.1 (Overall)

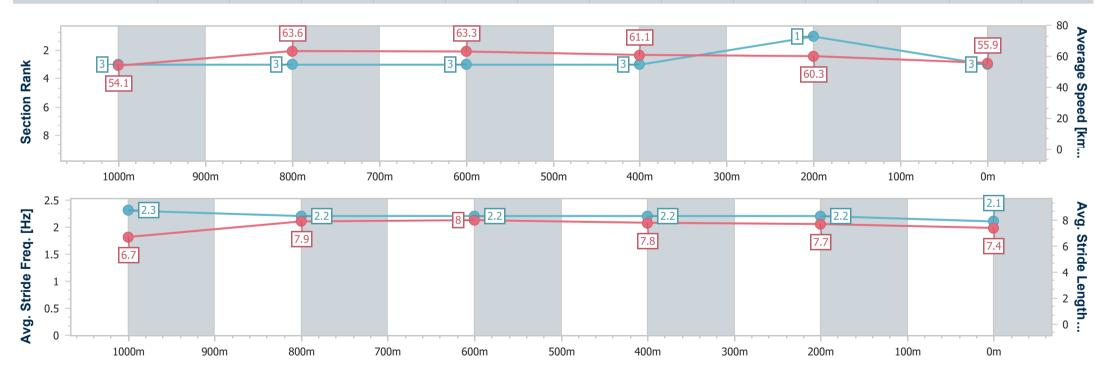


Page 4/9

07 December 2023 - 13:46 Track Rating: Soft 5, Weather: Overcast, Rail Position: 1.5m 1000m-350m

data processed by

Section	Overall	1000m	800m	600m	400m	200m				
Section Times	1:15.84 [3] (0:16.55)	0:59.29 [3] (0:11.20)	0:48.09 [3] (0:11.36)	0:36.73 [3] (0:11.79)	0:24.94 [3] (0:12.00)	0:12.94 [1] (0:12.94)				
Average Speed [km/h]	54.1	63.6	63.3	61.1	60.3	55.9				
Top Speed [km/h]	66.1	64.8	63.9	63.2	61.1	58.3				
Avg. Dist. to Rail [m]	1.5	1.3	0.3	0.4	3.0	4.5				
Avg. Stride Freq. [Hz]	2.3	2.2	2.2	2.2	2.2	2.1				
Avg. Stride Length [m]	6.7	7.9	8.0	7.8	7.7	7.4				



Report Created: Thu 7 December 2023 14:16 GMT+10

[] Ranking at each section and finish

-:--- No data available at this section

Horse/Jockey Name	Exo Splash
Final Rank	4
Fastest Section Time (Section)	0:10.70 (1000m)
Top Speed [km/h] (Section)	70.0 (Overall)
Race State	Finished
Top Speed [km/h] (Section) Race State	



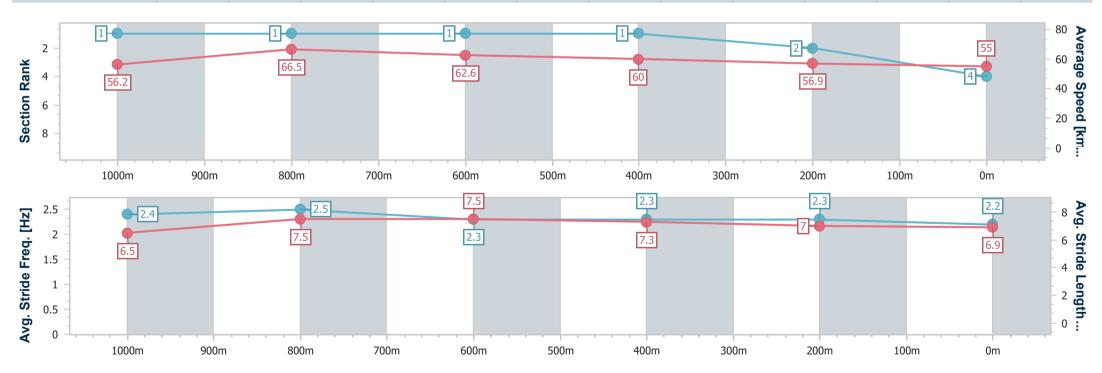


Page 5/9

07 December 2023 - 13:46 Track Rating: Soft 5, Weather: Overcast, Rail Position: 1.5m 1000m-350m

data processed by

Section	Overall	1000m	800m	600m	400m	200m			
Section Times	1:16.13 [4] (0:15.96)	1:00.17 [1] (0:10.70)	0:49.47 [1] (0:11.50)	0:37.97 [1] (0:12.10)	0:25.87 [1] (0:12.72)	0:13.15 [2] (0:13.15)			
Average Speed [km/h]	56.2	66.5	62.6	60.0	56.9	55.0			
Top Speed [km/h]	70.0	68.1	64.9	61.2	58.8	56.8			
Avg. Dist. to Rail [m]	2.6	1.8	0.2	1.2	2.9	3.4			
Avg. Stride Freq. [Hz]	2.4	2.5	2.3	2.3	2.3	2.2			
Avg. Stride Length [m]	6.5	7.5	7.5	7.3	7.0	6.9			



Report Created: Thu 7 December 2023 14:16 GMT+10

[] Ranking at each section and finish

-:--- No data available at this section

Horse/Jockey Name	Neon Wonder
Final Rank	5
Fastest Section Time (Section)	0:11.15 (1000m)
Top Speed [km/h] (Section)	66.4 (Overall)
Race State	Finished

Ladbrokes Cannon Park QLD Professional Race 3: GATA PLASTERING QTIS Three-Year-Old Maiden Handicap - 1250m

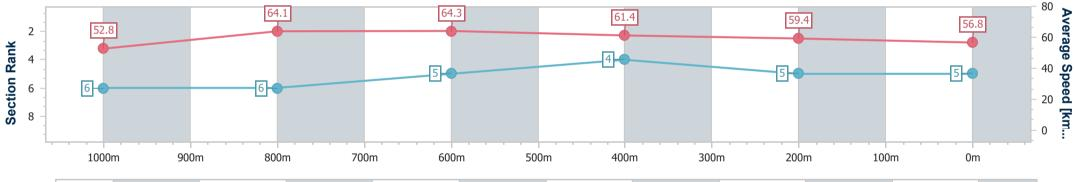


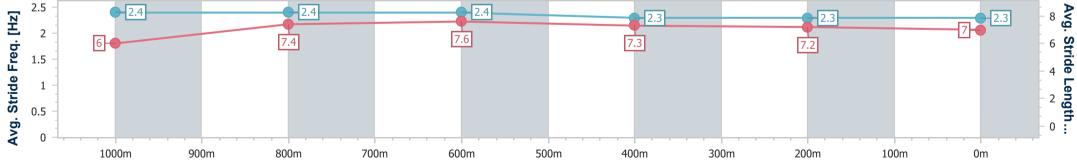
Page 6/9

07 December 2023 - 13:46 Track Rating: Soft 5, Weather: Overcast, Rail Position: 1.5m 1000m-350m

data processed by

Section	Overall	1000m	800m	600m	400m	200m				
Section Times	1:16.14 [5] (0:17.03)	0:59.11 [6] (0:11.15)	0:47.96 [6] (0:11.24)	0:36.72 [5] (0:11.80)	0:24.92 [4] (0:12.21)	0:12.71 [5] (0:12.71)				
Average Speed [km/h]	52.8	64.1	64.3	61.4	59.4	56.8				
Top Speed [km/h]	66.4	65.0	64.8	64.1	60.0	59.4				
Avg. Dist. to Rail [m]	1.3	1.0	0.5	1.3	2.4	5.7				
Avg. Stride Freq. [Hz]	2.4	2.4	2.4	2.3	2.3	2.3				
Avg. Stride Length [m]	6.0	7.4	7.6	7.3	7.2	7.0				





Report Created: Thu 7 December 2023 14:16 GMT+10

[] Ranking at each section and finish

No data available at this section $\{a_i^*\}_{i=1,\dots,n-1}$

No data available NA

Horse/Jockey Name	Just Smile
Final Rank	6
Fastest Section Time (Section)	0:11.24 (1000m)
Top Speed [km/h] (Section)	66.0 (1000m)
Race State	Finished



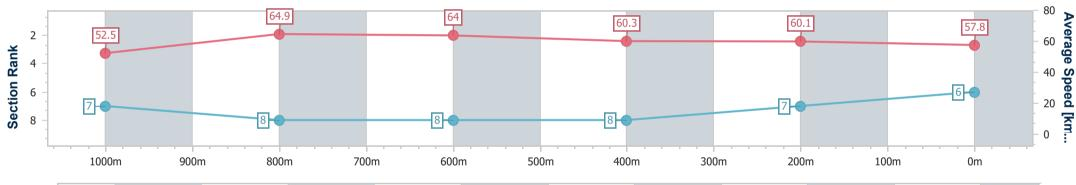
Page 7/9

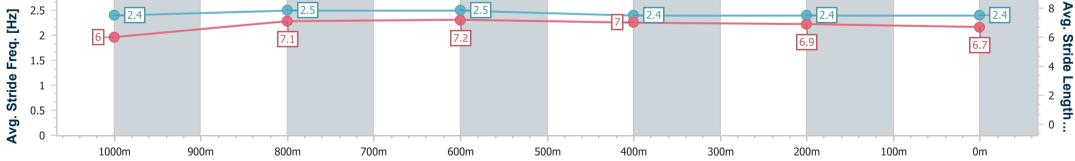
TRIPLESDATA

07 December 2023 - 13:46 Track Rating: Soft 5, Weather: Overcast, Rail Position: 1.5m 1000m-350m

data processed by

Section	Overall	1000m	800m	600m	400m	200m			
Section Times	1:16.23 [6] (0:17.19)	0:59.04 [7] (0:11.24)	0:47.80 [8] (0:11.26)	0:36.54 [8] (0:12.00)	0:24.54 [8] (0:12.01)	0:12.53 [7] (0:12.53)			
Average Speed [km/h]	52.5	64.9	64.0	60.3	60.1	57.8			
Top Speed [km/h]	65.2	66.0	65.5	61.6	61.8	59.7			
Avg. Dist. to Rail [m]	3.3	1.7	1.9	1.3	1.7	3.3			
Avg. Stride Freq. [Hz]	2.4	2.5	2.5	2.4	2.4	2.4			
Avg. Stride Length [m]	6.0	7.1	7.2	7.0	6.9	6.7			





Report Created: Thu 7 December 2023 14:16 GMT+10

[] Ranking at each section and finish

-:--- No data available at this section

E

Т

Horse/Jockey Name	False Story
Final Rank	7
Fastest Section Time (Section)	0:11.11 (1000m)
Top Speed [km/h] (Section)	66.3 (1000m)
Race State	Finished

Ladbrokes Cannon Park QLD Professional Race 3: GATA PLASTERING QTIS Three-Year-Old Maiden

Handicap - 1250m 07 December 2023 - 13:46

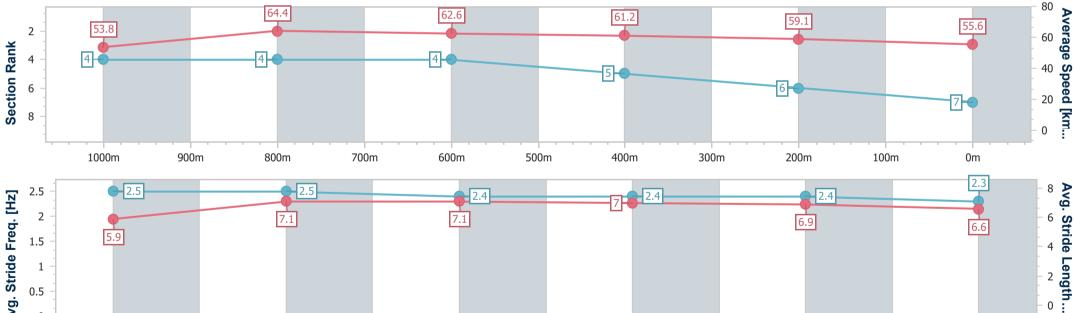


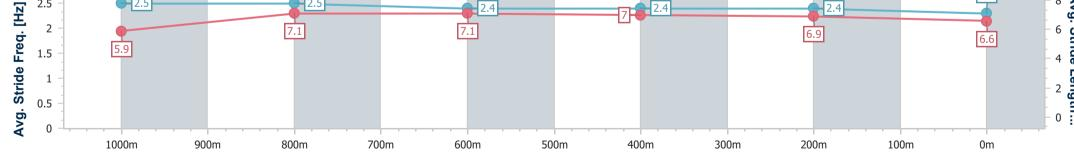
Page 8/9

data processed by

Track Rating: Soft 5, Weather: Overcast, Rail Position: 1.5m 1000m-350m

Section	Overall	1000m	800m	600m	400m	200m
Section Times	1:16.51 [7] (0:16.70)	0:59.81 [4] (0:11.11)	0:48.70 [4] (0:11.51)	0:37.19 [4] (0:11.93)	0:25.26 [5] (0:12.29)	0:12.97 [6] (0:12.97)
Average Speed [km/h]	53.8	64.4	62.6	61.2	59.1	55.6
Top Speed [km/h]	66.1	66.3	64.1	62.5	60.0	58.2
Avg. Dist. to Rail [m]	0.8	0.8	1.7	2.3	3.7	5.5
Avg. Stride Freq. [Hz]	2.5	2.5	2.4	2.4	2.4	2.3
Avg. Stride Length [m]	5.9	7.1	7.1	7.0	6.9	6.6





Report Created: Thu 7 December 2023 14:16 GMT+10

[] Ranking at each section and finish

No data available at this section $\{a_i^*\}_{i=1,\dots,n-1}$

No data available NA

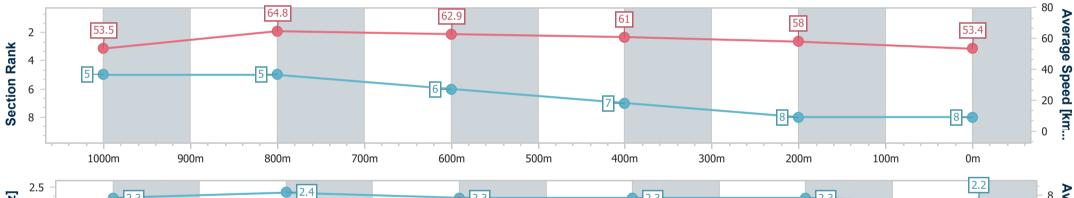
Horse/Jockey Name	Mishani Eagle
Final Rank	8
Fastest Section Time (Section)	0:11.17 (1000m)
Top Speed [km/h] (Section)	65.8 (Overall)
Race State	Finished

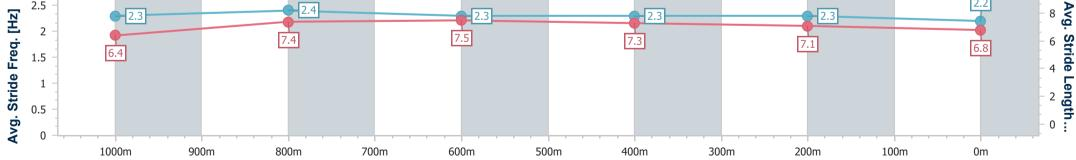
Ladbrokes Cannon Park QLD Professional Race 3: GATA PLASTERING QTIS Three-Year-Old Maiden Handicap - 1250m



07 December 2023 - 13:46 Track Rating: Soft 5, Weather: Overcast, Rail Position: 1.5m 1000m-350m

Section	Overall	1000m	800m	600m	400m	200m			
Section Times	1:17.65 [8] (0:16.83)	1:00.82 [5] (0:11.17)	0:49.65 [5] (0:11.44)	0:38.21 [6] (0:12.02)	0:26.19 [7] (0:12.64)	0:13.55 [8] (0:13.55)			
Average Speed [km/h]	53.5	64.8	62.9	61.0	58.0	53.4			
Top Speed [km/h]	65.8	65.7	63.9	61.6	59.2	57.0			
Avg. Dist. to Rail [m]	1.9	1.1	2.4	3.0	6.0	5.9			
Avg. Stride Freq. [Hz]	2.3	2.4	2.3	2.3	2.3	2.2			
Avg. Stride Length [m]	6.4	7.4	7.5	7.3	7.1	6.8			





Report Created: Thu 7 December 2023 14:16 GMT+10

[] Ranking at each section and finish

No data available at this section $\{a_i^*\}_{i=1,\dots,n-1}$

No data available NA



Page 9/9