

Race 6: HLB MANN JUDD BENCHMARK 68 Handicap - 1400m

10 December 2023 - 15:52



Track Rating: Good 4, Weather: Fine, Rail Position: +8m Entire

Sectio Field 1		i -				Overall 1:24.41 (0:14.01)	1200m 1:10.40 (0:11.18)	1000m 0:59.22 (0:11.99)	800m 0:47.23 (0:12.31)	600m 0:34.92 (0:11.80)	400m 0:23.12 (0:11.21)	Last 600m 0:34.92	
Rank	TAB	Horse/Jockey	Barrier	Top Speed [km/h]	Fastest Section								Distance Travelled [m]
1	10	CRAZY BRAVE	3	67.1	0:10.99	1:24.41 [1]	1:10.17 [5]	0:58.72 [5]	0:46.80 [4]	0:34.49 [4]	0:22.88 [4]	0:34.49	
		James Orman		400m	400m	(0:14.24)	(0:11.45)	(0:11.92)	(0:12.31)	(0:11.61)	(0:10.99)		
2	6	HE KNOWS	1	66.0	0:11.07	1:24.43 [2]	1:10.26 [4]	0:58.75 [4]	0:46.81 [5]	0:34.45 [5]	0:22.85 [5]	0:34.45	+2
		Damien Thornton		400m	400m	(0:14.17)	(0:11.51)	(0:11.94)	(0:12.36)	(0:11.60)	(0:11.07)		
3	7	YANGARI	10	66.3	0:11.16	1:24.54 [3]	1:10.51 [3]	0:59.35 [1]	0:47.31 [2]	0:34.94 [2]	0:23.25 [1]	0:34.94	+1
		Boris Thornton		1200m	1200m	(0:14.03)	(0:11.16)	(0:12.04)	(0:12.37)	(0:11.69)	(0:11.21)		
4	11	ULTIMATE OUTCOME	9	66.1	0:10.99	1:24.56 [4]	1:09.96 [8]	0:58.39 [8]	0:46.61 [7]	0:34.23 [7]	0:22.61 [8]	0:34.23	+5
		Ben Thompson		400m	400m	(0:14.60)	(0:11.57)	(0:11.78)	(0:12.38)	(0:11.62)	(0:10.99)		
5	8	SHOPPING WISE	2	67.0	0:11.02	1:24.70 [5]	1:10.32 [6]	0:58.69 [7]	0:46.70 [8]	0:34.30 [8]	0:22.78 [7]	0:34.30	-1
		Justin Huxtable		400m	400m	(0:14.38)	(0:11.63)	(0:11.99)	(0:12.40)	(0:11.52)	(0:11.02)		
6	5	GENTLE PRINCE	4	65.1	0:11.21	1:24.83 [6]	1:10.82 [1]	0:59.42 [3]	0:47.39 [3]	0:35.07 [3]	0:23.31 [3]	0:35.07	+0
		Shania Willis		400m	400m	(0:14.01)	(0:11.40)	(0:12.03)	(0:12.32)	(0:11.76)	(0:11.21)		
7	1	LAUNCH PAD	6	65.4	0:11.31	1:25.08 [7]	1:10.70 [7]	0:59.20 [6]	0:47.38 [6]	0:34.97 [6]	0:23.27 [6]	0:34.97	+3
		Jasper Franklin		400m	400m	(0:14.38)	(0:11.50)	(0:11.82)	(0:12.41)	(0:11.70)	(0:11.31)		
8	14	COURT WHISPERS	7	67.7	0:11.28	1:25.13 [8]	1:11.11 [2]	0:59.83 [2]	0:47.95 [1]	0:35.64 [1]	0:23.84 [1]	0:35.64	+2
		Jim Byrne		1200m	1200m	(0:14.02)	(0:11.28)	(0:11.88)	(0:12.31)	(0:11.80)	(0:11.44)		

Scratched: Already A Star (#9), Palate (#4), Disputed River (#12), Hulkamania (#13), Le Heros (#2), Sheza Firecracker (#3)

Report Created: Sun 10 December 2023 16:15 GM (Note: Timing is based on position data)

- [] Ranking at each section and finish
- -:--- No data available at this section

NA No data available

SCN Saddle cloth number

DNF Did not finish

DNT Did not track



Page 1/10



Race 6: HLB MANN JUDD BENCHMARK 68 Handicap - 1400m

10 December 2023 - 15:52



Track Rating: Good 4, Weather: Fine, Rail Position: +8m Entire

Section Field Times				200m 0:11.91 (0:11.91)	Last 600n 0:34.92	1			
Rank	TAB	Horse/Jockey	Barrier	Top Speed [km/h]	Fastest Section		Margin		Distance Travelled [m]
1	10	CRAZY BRAVE	3	67.1	0:10.99	0:11.89 [2]	1:24.41	0:34.49	
		James Orman		400m	400m	(0:11.89)			
2	6	HE KNOWS	1	66.0	0:11.07	0:11.78 [3]	0.1L	0:34.45	+2
		Damien Thornton		400m	400m	(0:11.78)			
3	7	YANGARI	10	66.3	0:11.16	0:12.04 [1]	0.6L	0:34.94	+1
		Boris Thornton		1200m	1200m	(0:12.04)			
4	11	ULTIMATE OUTCOME	9	66.1	0:10.99	0:11.62 [7]	0.7L	0:34.23	+5
		Ben Thompson		400m	400m	(0:11.62)			
5	8	SHOPPING WISE	2	67.0	0:11.02	0:11.76 [6]	1.5L	0:34.30	-1
		Justin Huxtable		400m	400m	(0:11.76)			
6	5	GENTLE PRINCE	4	65.1	0:11.21	0:12.10 [5]	2.3L	0:35.07	+0
		Shania Willis		400m	400m	(0:12.10)			
7	1	LAUNCH PAD	6	65.4	0:11.31	0:11.96 [8]	3.6L	0:34.97	+3
		Jasper Franklin		400m	400m	(0:11.96)			
8	14	COURT WHISPERS	7	67.7	0:11.28	0:12.40 [4]	3.8L	0:35.64	+2
		Jim Byrne		1200m	1200m	(0:12.40)			

Scratched: Already A Star (#9), Palate (#4), Disputed River (#12), Hulkamania (#13), Le Heros (#2), Sheza Firecracker (#3)

Report Created: Sun 10 December 2023 16:15 GM (Note: Timing is based on position data)

- [] Ranking at each section and finish
- -:--- No data available at this section

NA No data available

SCN Saddle cloth number

DNF Did not finish

DNT Did not track



Page 2/10

Horse/Jockey Name	Crazy Brave
Final Rank	1
Fastest Section Time (Section)	0:10.99 (400m)
Top Speed [km/h] (Section)	67.1 (400m)
Race State	Finished

Race 6: HLB MANN JUDD BENCHMARK 68 Handicap - 1400m



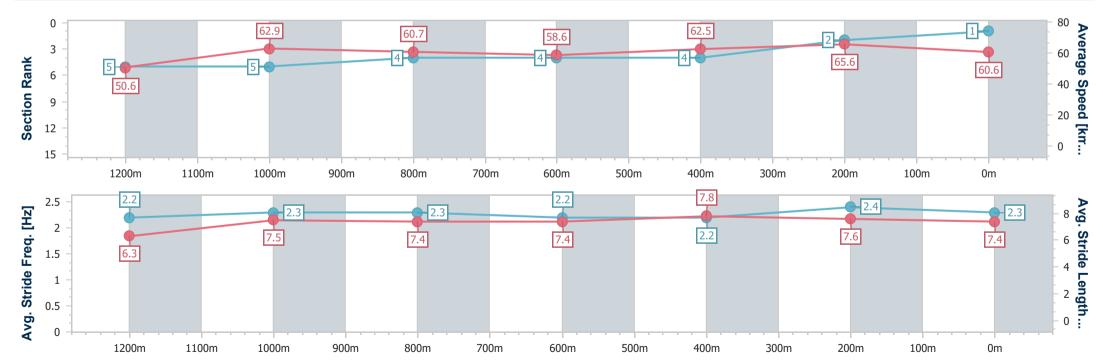
Page 3/10

data processed by

10 December 2023 - 15:52 Track Rating: Good 4, Weather: Fine, Rail Position: +8m Entire

Section	Overall	1200m	1000m	800m	600m	400m	200m
Section Times	1:24.41 [1] (0:14.24)	1:10.17 [5] (0:11.45)	0:58.72 [5] (0:11.92)	0:46.80 [4] (0:12.31)	0:34.49 [4] (0:11.61)	0:22.88 [4] (0:10.99)	0:11.89 [2] (0:11.89)
Average Speed [km/h]	50.6	62.9	60.7	58.6	62.5	65.6	60.6
Top Speed [km/h]	61.8	63.6	63.1	59.7	65.0	67.1	64.1
Avg. Dist. to Rail [m]	4.5	3.4	2.6	0.5	1.3	1.8	1.7
Avg. Stride Freq. [Hz]	2.2	2.3	2.3	2.2	2.2	2.4	2.3
Avg. Stride Length [m]	6.3	7.5	7.4	7.4	7.8	7.6	7.4

RACING



Report Created: Sun 10 December 2023 16:15 GMT+10

[] Ranking at each section and finish

-:--- No data available at this section

NA No data available

Horse/Jockey Name	He Knows
Final Rank	2
Fastest Section Time (Section)	0:11.07 (400m)
Гор Speed [km/h] (Section)	66.0 (400m)
Race State	Finished

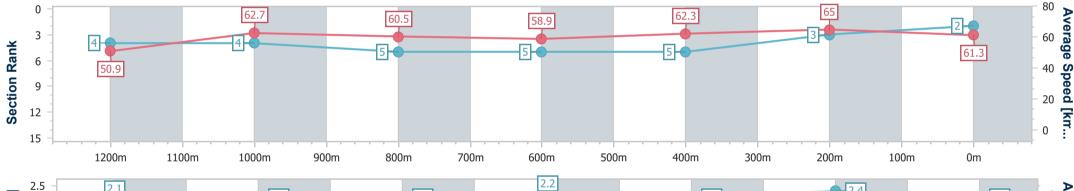
Race 6: HLB MANN JUDD BENCHMARK 68 Handicap - 1400m 10 December 2023 - 15:52

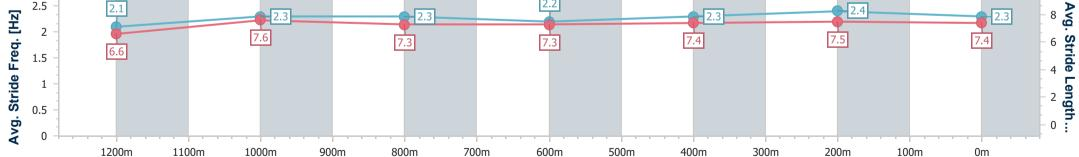


Track Rating: Good 4, Weather: Fine, Rail Position: +8m Entire

Section	Overall	1200m	1000m	800m	600m	400m	200m
Section Times	1:24.43 [2] (0:14.17)	1:10.26 [4] (0:11.51)	0:58.75 [4] (0:11.94)	0:46.81 [5] (0:12.36)	0:34.45 [5] (0:11.60)	0:22.85 [5] (0:11.07)	0:11.78 [3] (0:11.78)
Average Speed [km/h]	50.9	62.7	60.5	58.9	62.3	65.0	61.3
Top Speed [km/h]	61.6	63.4	62.2	59.4	65.3	66.0	63.8
Avg. Dist. to Rail [m]	3.1	2.5	2.2	1.4	0.9	4.3	4.7
Avg. Stride Freq. [Hz]	2.1	2.3	2.3	2.2	2.3	2.4	2.3
Avg. Stride Length [m]	6.6	7.6	7.3	7.3	7.4	7.5	7.4

RACING





Report Created: Sun 10 December 2023 16:15 GMT+10

[] Ranking at each section and finish

-:--- No data available at this section

NA No data available



Page 4/10

Horse/Jockey Name	Yangari
Final Rank	3
Fastest Section Time (Section)	0:11.16 (1200m)
Top Speed [km/h] (Section)	66.3 (1200m)
Race State	Finished

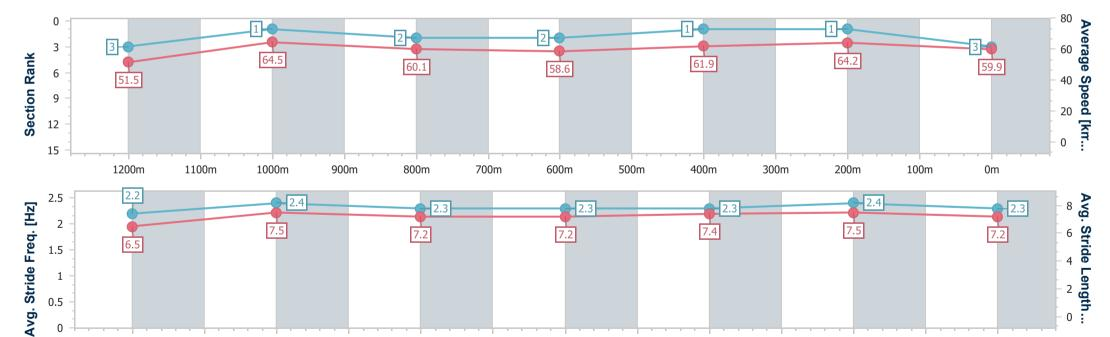
Race 6: HLB MANN JUDD BENCHMARK 68 Handicap - 1400m 10 December 2023 - 15:52



Track Rating: Good 4, Weather: Fine, Rail Position: +8m Entire

Section	Overall	1200m	1000m	800m	600m	400m	200m			
Section Times	1:24.54 [3] (0:14.03)	1:10.51 [3] (0:11.16)	0:59.35 [1] (0:12.04)	0:47.31 [2] (0:12.37)	0:34.94 [2] (0:11.69)	0:23.25 [1] (0:11.21)	0:12.04 [1] (0:12.04)			
Average Speed [km/h]	51.5	64.5	60.1	58.6	61.9	64.2	59.9			
Top Speed [km/h]	64.1	66.3	61.7	60.2	64.2	65.3	63.1			
Avg. Dist. to Rail [m]	9.1	4.8	1.9	1.3	1.0	0.7	0.7			
Avg. Stride Freq. [Hz]	2.2	2.4	2.3	2.3	2.3	2.4	2.3			
Avg. Stride Length [m]	6.5	7.5	7.2	7.2	7.4	7.5	7.2			

RACING



600m

500m

400m

300m

200m

data processed by

100m

0m

Page 5/10

Report Created: Sun 10 December 2023 16:15 GMT+10

1100m

1000m

900m

800m

700m

[] Ranking at each section and finish

No data available at this section -0----

1200m

NA No data available

0

	Horse/Jockey Name	Ultimate Outcome				
	Final Rank	4				
	Fastest Section Time (Section)	0:10.99 (400m)				
	Top Speed [km/h] (Section)	66.1 (400m)				
	Race State	Finished				

Race 6: HLB MANN JUDD BENCHMARK 68 Handicap - 1400m



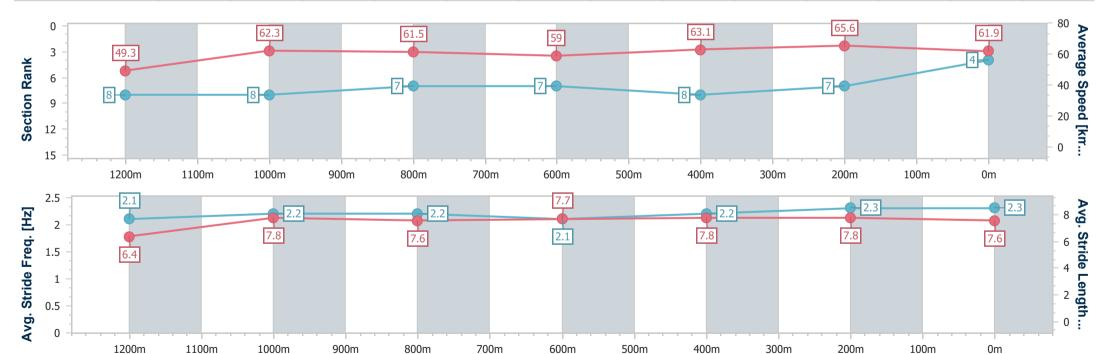
Page 6/10

TRIPLESDATA

data processed by

10 December 2023 - 15:52 Track Rating: Good 4, Weather: Fine, Rail Position: +8m Entire

Section	Overall	1200m	1000m	800m	600m	400m	200m			
Section Times	1:24.56 [4] (0:14.60)	1:09.96 [8] (0:11.57)	0:58.39 [8] (0:11.78)	0:46.61 [7] (0:12.38)	0:34.23 [7] (0:11.62)	0:22.61 [8] (0:10.99)	0:11.62 [7] (0:11.62)			
Average Speed [km/h]	49.3	62.3	61.5	59.0	63.1	65.6	61.9			
Top Speed [km/h]	63.2	63.2	63.2	59.9	64.5	66.1	64.5			
Avg. Dist. to Rail [m]	7.2	4.2	3.3	2.5	2.9	5.3	5.0			
Avg. Stride Freq. [Hz]	2.1	2.2	2.2	2.1	2.2	2.3	2.3			
Avg. Stride Length [m]	6.4	7.8	7.6	7.7	7.8	7.8	7.6			



Report Created: Sun 10 December 2023 16:15 GMT+10

[] Ranking at each section and finish

-:--- No data available at this section

NA No data available

_	

Horse/Jockey Name	Shopping Wise
Final Rank	5
Fastest Section Time (Section)	0:11.02 (400m)
Top Speed [km/h] (Section)	67.0 (400m)
Race State	Finished

Sunshine Coast QLD Professional

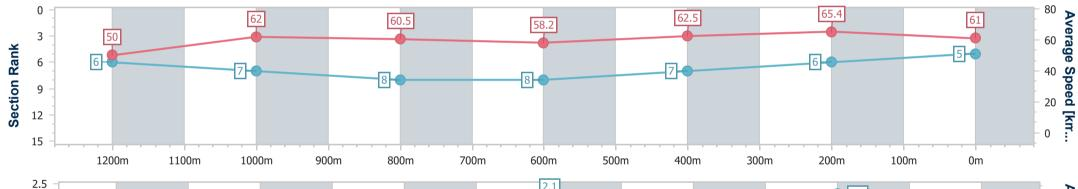
Race 6: HLB MANN JUDD BENCHMARK 68 Handicap - 1400m 10 December 2023 - 15:52

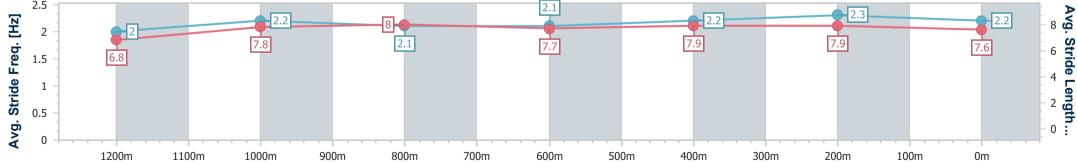


Track Rating: Good 4, Weather: Fine, Rail Position: +8m Entire

	Section	Overall	1200m	1000m	800m	600m	400m	200m	
	Section Times	1:24.70 [5] (0:14.38)	1:10.32 [6] (0:11.63)	0:58.69 [7] (0:11.99)	0:46.70 [8] (0:12.40)	0:34.30 [8] (0:11.52)	0:22.78 [7] (0:11.02)	0:11.76 [6] (0:11.76)	
A	verage Speed [km/h]	50.0	62.0	60.5	58.2	62.5	65.4	61.0	
	Top Speed [km/h]	61.5	63.6	62.8	58.7	66.0	67.0	65.2	
	Avg. Dist. to Rail [m]	3.6	2.1	1.9	0.4	0.4	2.4	3.2	
	vg. Stride Freq. [Hz]	2.0	2.2	2.1	2.1	2.2	2.3	2.2	
A	vg. Stride Length [m]	6.8	7.8	8.0	7.7	7.9	7.9	7.6	

RACING





Report Created: Sun 10 December 2023 16:15 GMT+10

[] Ranking at each section and finish

No data available at this section -0----

No data available NA



Page 7/10

Horse/Jockey Name	Gentle Prince
Final Rank	6
Fastest Section Time (Section)	0:11.21 (400m)
Top Speed [km/h] (Section)	65.1 (400m)
Race State	Finished

Sunshine Coast QLD Professional

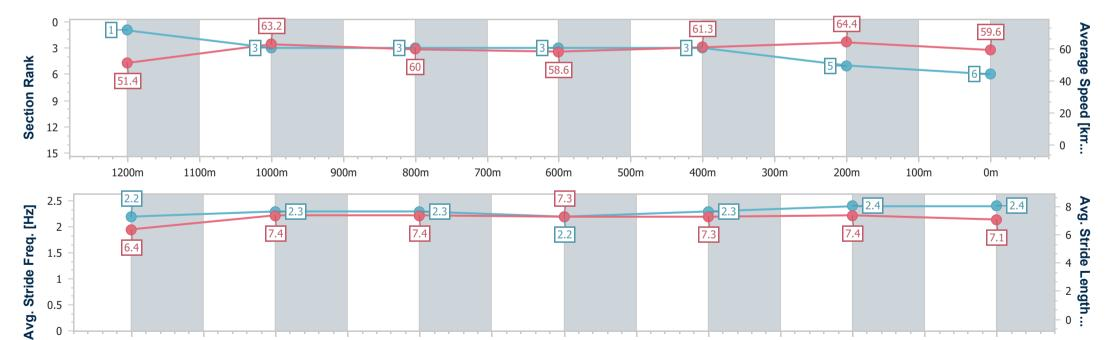
Race 6: HLB MANN JUDD BENCHMARK 68 Handicap - 1400m 10 December 2023 - 15:52



Track Rating: Good 4, Weather: Fine, Rail Position: +8m Entire

Section	Overall	1200m	1000m	800m	600m	400m	200m
Section Times	1:24.83 [6] (0:14.01)	1:10.82 [1] (0:11.40)	0:59.42 [3] (0:12.03)	0:47.39 [3] (0:12.32)	0:35.07 [3] (0:11.76)	0:23.31 [3] (0:11.21)	0:12.10 [5] (0:12.10)
Average Speed [km/h]	51.4	63.2	60.0	58.6	61.3	64.4	59.6
Top Speed [km/h]	64.6	64.8	61.9	59.5	62.9	65.1	62.8
Avg. Dist. to Rail [m]	5.1	2.4	2.0	0.5	0.5	1.4	0.9
Avg. Stride Freq. [Hz]	2.2	2.3	2.3	2.2	2.3	2.4	2.4
Avg. Stride Length [m]	6.4	7.4	7.4	7.3	7.3	7.4	7.1

RACING



600m

500m

400m

300m

200m

100m

data processed by

0m

Page 8/10

Report Created: Sun 10 December 2023 16:15 GMT+10

1100m

1000m

900m

800m

700m

[] Ranking at each section and finish

1200m

No data available at this section -0----

NA No data available

|--|

Horse/Jockey Name	Launch Pad
Final Rank	7
Fastest Section Time (Section)	0:11.31 (400m)
Top Speed [km/h] (Section)	65.4 (400m)
Race State	Finished

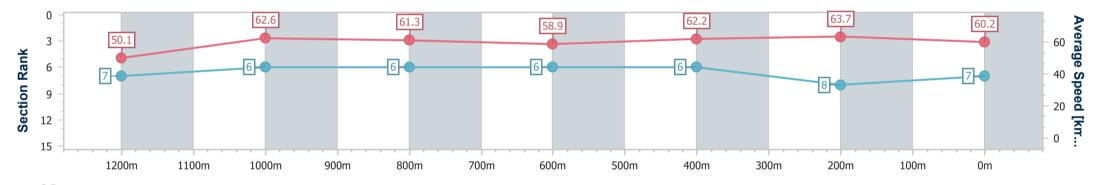
Race 6: HLB MANN JUDD BENCHMARK 68 Handicap - 1400m

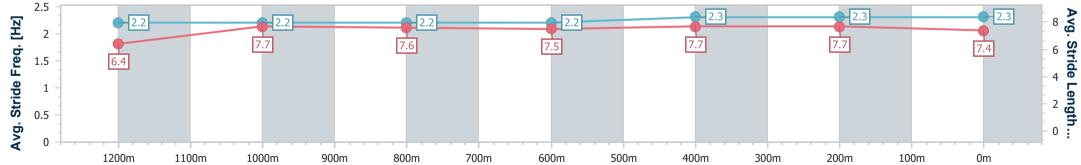


10 December 2023 - 15:52 Track Rating: Good 4, Weather: Fine, Rail Position: +8m Entire

Section	Overall	1200m	1000m	800m	600m	400m	200m
Section Times	1:25.08 [7] (0:14.38)	1:10.70 [7] (0:11.50)	0:59.20 [6] (0:11.82)	0:47.38 [6] (0:12.41)	0:34.97 [6] (0:11.70)	0:23.27 [6] (0:11.31)	0:11.96 [8] (0:11.96)
Average Speed [km/h]	50.1	62.6	61.3	58.9	62.2	63.7	60.2
Top Speed [km/h]	62.5	65.1	63.4	60.1	64.0	65.4	62.5
Avg. Dist. to Rail [m]	6.3	3.5	3.3	2.2	2.2	4.2	4.9
Avg. Stride Freq. [Hz]	2.2	2.2	2.2	2.2	2.3	2.3	2.3
Avg. Stride Length [m]	6.4	7.7	7.6	7.5	7.7	7.7	7.4

RACING





Report Created: Sun 10 December 2023 16:15 GMT+10

[] Ranking at each section and finish

-:--- No data available at this section

NA No data available



Page 9/10

	Horse/Jockey Name
	Final Rank
	Fastest Section Time (Section
	Top Speed [km/h] (Section)
	Race State

orse/Jockey Name	Court Whispers
nal Rank	8
stest Section Time (Section)	0:11.28 (1200m)
op Speed [km/h] (Section)	67.7 (1200m)
ace State	Finished

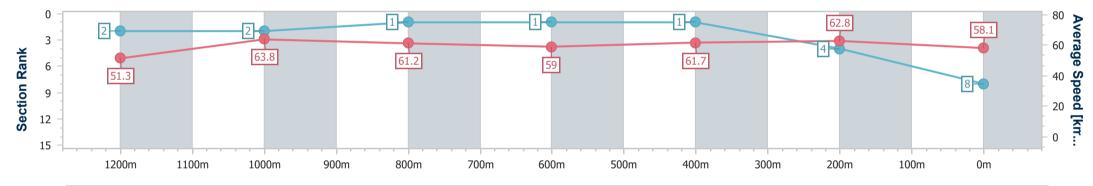
Race 6: HLB MANN JUDD BENCHMARK 68 Handicap - 1400m 10 December 2023 - 15:52

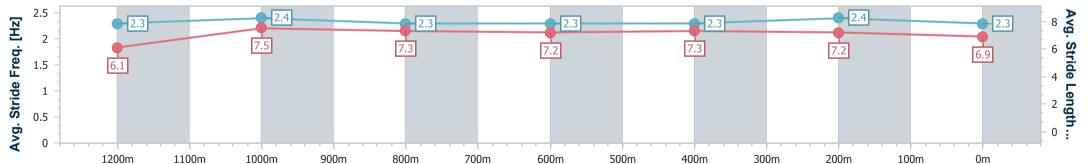


Track Rating: Good 4, Weather: Fine, Rail Position: +8m Entire

Section	Overall	1200m	1000m	800m	600m	400m	200m			
Section Times	1:25.13 [8] (0:14.02)	1:11.11 [2] (0:11.28)	0:59.83 [2] (0:11.88)	0:47.95 [1] (0:12.31)	0:35.64 [1] (0:11.80)	0:23.84 [1] (0:11.44)	0:12.40 [4] (0:12.40)			
Average Speed [km/h]	51.3	63.8	61.2	59.0	61.7	62.8	58.1			
Top Speed [km/h]	63.7	67.7	63.1	60.3	63.4	64.9	61.1			
Avg. Dist. to Rail [m]	5.9	3.3	3.0	1.5	1.8	2.2	1.7			
Avg. Stride Freq. [Hz]	2.3	2.4	2.3	2.3	2.3	2.4	2.3			
Avg. Stride Length [m]	6.1	7.5	7.3	7.2	7.3	7.2	6.9			

RACING





Report Created: Sun 10 December 2023 16:15 GMT+10

[] Ranking at each section and finish

-:--- No data available at this section

NA No data available



Page 10/10