

#### Race 3: LADBROKES CITY TO SURF PLATE - 1600m





Track Rating: Good 4, Weather: Fine, Rail Position: +4m Entire

| Section Field |     | s              |         |                     |                    | Overall<br>1:35.67<br>(0:13.45) | 1400m<br>1:22.22<br>(0:11.43) | 1200m<br>1:10.79<br>(0:11.94) | 1000m<br>0:58.85<br>(0:12.27) | 800m<br>0:46.58<br>(0:12.02) | 600m<br>0:34.56<br>(0:11.27) | 400m<br>0:23.29<br>(0:11.18) | Last 600m<br>0:34.56 |                           |
|---------------|-----|----------------|---------|---------------------|--------------------|---------------------------------|-------------------------------|-------------------------------|-------------------------------|------------------------------|------------------------------|------------------------------|----------------------|---------------------------|
| Rank          | TAB | 3 Horse/Jockey | Barrier | Top Speed<br>[km/h] | Fastest<br>Section |                                 |                               |                               |                               |                              |                              |                              |                      | Distance<br>Travelled [m] |
| 1             | 5   | TRIFLING       | 2       | 67.1                | 0:11.06            | 1:35.67 [1]                     | 1:21.85 [4]                   | 1:10.25 [5]                   | 0:58.26 [6]                   | 0:46.01 [6]                  | 0:34.23 [5]                  | 0:23.02 [5]                  | 0:34.23              |                           |
|               |     | Michael Rodd   |         | 400m                | 400m               | (0:13.82)                       | (0:11.60)                     | (0:11.99)                     | (0:12.25)                     | (0:11.78)                    | (0:11.21)                    | (0:11.06)                    |                      |                           |
| 2             | 1   | WEIGALL TIGER  | 1       | 67.1                | 0:11.18            | 1:35.87 [2]                     | 1:22.35 [2]                   | 1:10.74 [3]                   | 0:58.76 [3]                   | 0:46.46 [3]                  | 0:34.72 [2]                  | 0:23.49 [1]                  | 0:34.72              | +3                        |
|               |     | Cejay Graham   |         | 400m                | 400m               | (0:13.52)                       | (0:11.61)                     | (0:11.98)                     | (0:12.30)                     | (0:11.74)                    | (0:11.23)                    | (0:11.18)                    |                      |                           |
| 3             | 6   | EXOTIQUE MISS  | 5       | 65.6                | 0:11.31            | 1:36.14 [3]                     | 1:22.38 [3]                   | 1:11.07 [2]                   | 0:59.19 [2]                   | 0:47.05 [1]                  | 0:35.03 [1]                  | 0:23.67 [2]                  | 0:35.03              | +6                        |
|               |     | Robbie Dolan   |         | 1400m               | 1400m              | (0:13.76)                       | (0:11.31)                     | (0:11.88)                     | (0:12.14)                     | (0:12.02)                    | (0:11.36)                    | (0:11.32)                    |                      |                           |
| 4             | 4   | WHAT A WEEKEND | 3       | 65.7                | 0:11.24            | 1:36.34 [4]                     | 1:22.31 [7]                   | 1:10.74 [7]                   | 0:58.77 [7]                   | 0:46.46 [7]                  | 0:34.74 [7]                  | 0:23.46 [6]                  | 0:34.74              | +3                        |
|               |     | Blake Shinn    |         | 400m                | 400m               | (0:14.03)                       | (0:11.57)                     | (0:11.97)                     | (0:12.31)                     | (0:11.72)                    | (0:11.28)                    | (0:11.24)                    |                      |                           |
| 5             | 2   | MASTERPLAN     | 6       | 66.7                | 0:11.34            | 1:36.55 [5]                     | 1:23.10 [1]                   | 1:11.67 [1]                   | 0:59.73 [1]                   | 0:47.42 [2]                  | 0:35.40 [3]                  | 0:24.06 [3]                  | 0:35.40              | +9                        |
|               |     | Sean Cormack   |         | Overall             | 600m               | (0:13.45)                       | (0:11.43)                     | (0:11.94)                     | (0:12.31)                     | (0:12.02)                    | (0:11.34)                    | (0:11.38)                    |                      |                           |
| 6             | 7   | COOL MUSIC     | 7       | 66.5                | 0:11.34            | 1:36.62 [6]                     | 1:22.64 [6]                   | 1:11.08 [6]                   | 0:59.24 [5]                   | 0:46.97 [5]                  | 0:35.12 [6]                  | 0:23.73 [7]                  | 0:35.12              | +9                        |
|               |     | Luke Tarrant   |         | 600m                | 400m               | (0:13.98)                       | (0:11.56)                     | (0:11.84)                     | (0:12.27)                     | (0:11.85)                    | (0:11.39)                    | (0:11.34)                    |                      |                           |
| 7             | 3   | VICTORY WIN    | 4       | 66.7                | 0:11.33            | 1:36.64 [7]                     | 1:22.67 [5]                   | 1:11.34 [4]                   | 0:59.46 [4]                   | 0:47.21 [4]                  | 0:35.43 [4]                  | 0:24.03 [4]                  | 0:35.43              | +8                        |
|               |     | Bailey Wheeler |         | Overall             | 1400m              | (0:13.97)                       | (0:11.33)                     | (0:11.88)                     | (0:12.25)                     | (0:11.78)                    | (0:11.40)                    | (0:11.41)                    |                      |                           |
|               |     |                |         |                     |                    |                                 |                               |                               |                               |                              |                              |                              |                      |                           |

Report Created: Sat 23 December 2023 14:12 GMT (Note: Timing is based on position data)



Ranking at each section and finish No data available at this section

SCN Saddle cloth number Did not finish

DNF DNT Did not track





#### Race 3: LADBROKES CITY TO SURF PLATE - 1600m



23 December 2023 - 13:25

Track Rating: Good 4, Weather: Fine, Rail Position: +4m Entire

Section 200m Last 600m **Field Times** 0:12.11 0:34.56 (0:12.11)

|      |     |                |         |                     |                    | (0.12.11)   |         |      |                           |
|------|-----|----------------|---------|---------------------|--------------------|-------------|---------|------|---------------------------|
| Rank | TAB | Horse/Jockey   | Barrier | Top Speed<br>[km/h] | Fastest<br>Section |             | Margin  |      | Distance<br>Travelled [m] |
| 1    | 5   | TRIFLING       | 2       | 67.1                | 0:11.06            | 0:11.96 [2] | 1:35.67 | 0:34 | .23                       |
|      |     | Michael Rodd   |         | 400m                | 400m               | (0:11.96)   |         |      |                           |
| 2    | 1   | WEIGALL TIGER  | 1       | 67.1                | 0:11.18            | 0:12.31 [1] | 1.21L   | 0:34 | .72 +3                    |
|      |     | Cejay Graham   |         | 400m                | 400m               | (0:12.31)   |         |      |                           |
| 3    | 6   | EXOTIQUE MISS  | 5       | 65.6                | 0:11.31            | 0:12.35 [3] | 2.77L   | 0:38 | .03 +6                    |
|      |     | Robbie Dolan   |         | 1400m               | 1400m              | (0:12.35)   |         |      |                           |
| 4    | 4   | WHAT A WEEKEND | 3       | 65.7                | 0:11.24            | 0:12.22 [6] | 3.96L   | 0:34 | .74 +3                    |
|      |     | Blake Shinn    |         | 400m                | 400m               | (0:12.22)   |         |      |                           |
| 5    | 2   | MASTERPLAN     | 6       | 66.7                | 0:11.34            | 0:12.68 [4] | 5.22L   | 0:38 | .40 +9                    |
|      |     | Sean Cormack   |         | Overall             | 600m               | (0:12.68)   |         |      |                           |
| 6    | 7   | COOL MUSIC     | 7       | 66.5                | 0:11.34            | 0:12.39 [7] | 5.62L   | 0:38 | .12 +9                    |
|      |     | Luke Tarrant   |         | 600m                | 400m               | (0:12.39)   |         |      |                           |
| 7    | 3   | VICTORY WIN    | 4       | 66.7                | 0:11.33            | 0:12.62 [5] | 5.72L   | 0:38 | .43 +8                    |
|      |     | Bailey Wheeler |         | Overall             | 1400m              | (0:12.62)   |         |      |                           |

Report Created: Sat 23 December 2023 14:12 GMT (Note: Timing is based on position data)



Ranking at each section and finish No data available at this section No data available

SCN DNF

Saddle cloth number Did not finish DNT Did not track





| Horse/Jockey Name              | Trifling       |
|--------------------------------|----------------|
| Final Rank                     | 1              |
| Fastest Section Time (Section) | 0:11.06 (400m) |
| Top Speed [km/h] (Section)     | 67.1 (400m)    |
| Race State                     | Finished       |



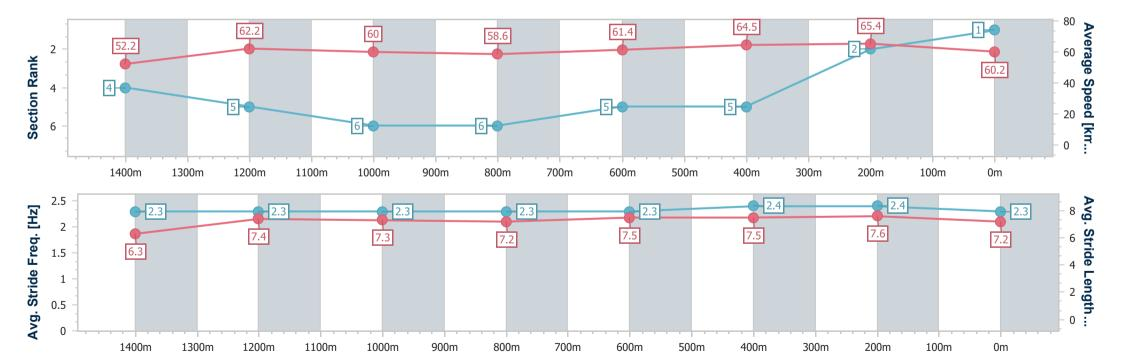
#### Race 3: LADBROKES CITY TO SURF PLATE - 1600m



23 December 2023 - 13:25

Track Rating: Good 4, Weather: Fine, Rail Position: +4m Entire

| Section                | Overall                  | 1400m                    | 1200m                    | 1000m                    | 800m                     | 600m                     | 400m                     | 200m                     |  |  |
|------------------------|--------------------------|--------------------------|--------------------------|--------------------------|--------------------------|--------------------------|--------------------------|--------------------------|--|--|
| Section Times          | 1:35.67 [1]<br>(0:13.82) | 1:21.85 [4]<br>(0:11.60) | 1:10.25 [5]<br>(0:11.99) | 0:58.26 [6]<br>(0:12.25) | 0:46.01 [6]<br>(0:11.78) | 0:34.23 [5]<br>(0:11.21) | 0:23.02 [5]<br>(0:11.06) | 0:11.96 [2]<br>(0:11.96) |  |  |
| Average Speed [km/h]   | 52.2                     | 62.2                     | 60.0                     | 58.6                     | 61.4                     | 64.5                     | 65.4                     | 60.2                     |  |  |
| Top Speed [km/h]       | 64.4                     | 64.4                     | 61.2                     | 59.7                     | 62.8                     | 66.4                     | 67.1                     | 64.3                     |  |  |
| Avg. Dist. to Rail [m] | 5.3                      | 1.4                      | 1.0                      | 0.2                      | 0.5                      | 1.3                      | 5.1                      | 4.3                      |  |  |
| Avg. Stride Freq. [Hz] | 2.3                      | 2.3                      | 2.3                      | 2.3                      | 2.3                      | 2.4                      | 2.4                      | 2.3                      |  |  |
| Avg. Stride Length [m] | 6.3                      | 7.4                      | 7.3                      | 7.2                      | 7.5                      | 7.5                      | 7.6                      | 7.2                      |  |  |



Report Created: Sat 23 December 2023 14:12 GMT+10

[] Ranking at each section and finish

-:--- No data available at this section

NA No data available





| Horse/Jockey Name              | Weigall Tiger  |
|--------------------------------|----------------|
| Final Rank                     | 2              |
| Fastest Section Time (Section) | 0:11.18 (400m) |
| Top Speed [km/h] (Section)     | 67.1 (400m)    |
| Race State                     | Finished       |



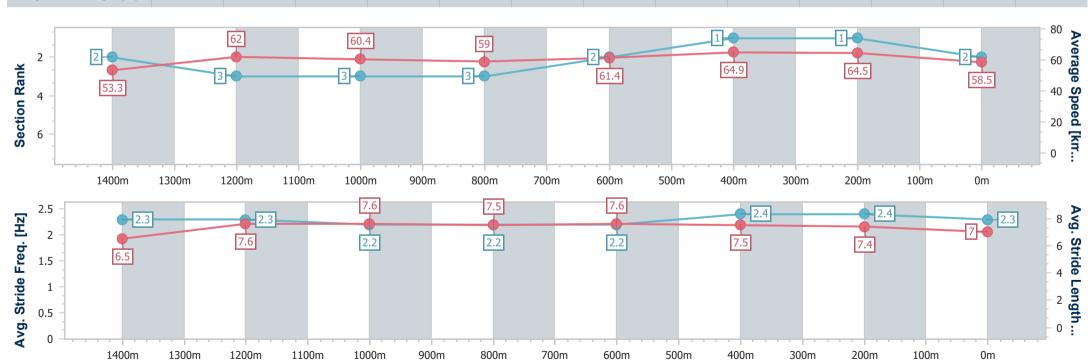
#### Race 3: LADBROKES CITY TO SURF PLATE - 1600m



23 December 2023 - 13:25

Track Rating: Good 4, Weather: Fine, Rail Position: +4m Entire

| Section                | Overall                  | 1400m                    | 1200m                    | 1000m                    | 800m                     | 600m                     | 400m                     | 200m                     |  |  |
|------------------------|--------------------------|--------------------------|--------------------------|--------------------------|--------------------------|--------------------------|--------------------------|--------------------------|--|--|
| Section Times          | 1:35.87 [2]<br>(0:13.52) | 1:22.35 [2]<br>(0:11.61) | 1:10.74 [3]<br>(0:11.98) | 0:58.76 [3]<br>(0:12.30) | 0:46.46 [3]<br>(0:11.74) | 0:34.72 [2]<br>(0:11.23) | 0:23.49 [1]<br>(0:11.18) | 0:12.31 [1]<br>(0:12.31) |  |  |
| Average Speed [km/h]   | 53.3                     | 62.0                     | 60.4                     | 59.0                     | 61.4                     | 64.9                     | 64.5                     | 58.5                     |  |  |
| Top Speed [km/h]       | 64.1                     | 63.1                     | 61.9                     | 60.7                     | 64.2                     | 66.3                     | 67.1                     | 61.7                     |  |  |
| Avg. Dist. to Rail [m] | 5.0                      | 2.3                      | 2.1                      | 1.8                      | 1.1                      | 2.3                      | 4.0                      | 1.7                      |  |  |
| Avg. Stride Freq. [Hz] | 2.3                      | 2.3                      | 2.2                      | 2.2                      | 2.2                      | 2.4                      | 2.4                      | 2.3                      |  |  |
| Avg. Stride Length [m] | 6.5                      | 7.6                      | 7.6                      | 7.5                      | 7.6                      | 7.5                      | 7.4                      | 7.0                      |  |  |



Report Created: Sat 23 December 2023 14:12 GMT+10

[] Ranking at each section and finish

-:--- No data available at this section

NA No data available



Page 4/9



# Horse/Jockey Name Exotique Miss Final Rank 3 Fastest Section Time (Section) 0:11.31 (1400m) Top Speed [km/h] (Section) 65.6 (1400m) Race State Finished



## Eagle Farm QLD Professional

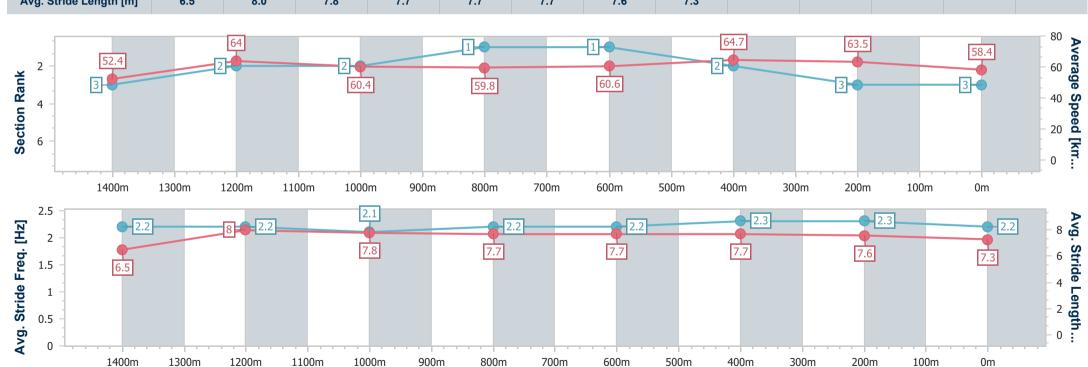
#### Race 3: LADBROKES CITY TO SURF PLATE - 1600m



23 December 2023 - 13:25

Track Rating: Good 4, Weather: Fine, Rail Position: +4m Entire

|                        |                          |                          |                          |                          |                          |                          |                          |                          |  | _ |
|------------------------|--------------------------|--------------------------|--------------------------|--------------------------|--------------------------|--------------------------|--------------------------|--------------------------|--|---|
| Section                | Overall                  | 1400m                    | 1200m                    | 1000m                    | 800m                     | 600m                     | 400m                     | 200m                     |  |   |
| Section Times          | 1:36.14 [3]<br>(0:13.76) | 1:22.38 [3]<br>(0:11.31) | 1:11.07 [2]<br>(0:11.88) | 0:59.19 [2]<br>(0:12.14) | 0:47.05 [1]<br>(0:12.02) | 0:35.03 [1]<br>(0:11.36) | 0:23.67 [2]<br>(0:11.32) | 0:12.35 [3]<br>(0:12.35) |  |   |
| Average Speed [km/h]   | 52.4                     | 64.0                     | 60.4                     | 59.8                     | 60.6                     | 64.7                     | 63.5                     | 58.4                     |  |   |
| Top Speed [km/h]       | 65.1                     | 65.6                     | 61.8                     | 60.8                     | 62.8                     | 65.5                     | 65.3                     | 61.4                     |  |   |
| Avg. Dist. to Rail [m] | 7.3                      | 3.1                      | 1.8                      | 1.4                      | 2.8                      | 3.9                      | 4.2                      | 1.2                      |  |   |
| Avg. Stride Freq. [Hz] | 2.2                      | 2.2                      | 2.1                      | 2.2                      | 2.2                      | 2.3                      | 2.3                      | 2.2                      |  |   |
| Avg. Stride Length [m] | 6.5                      | 8.0                      | 7.8                      | 7.7                      | 7.7                      | 7.7                      | 7.6                      | 7.3                      |  |   |



Report Created: Sat 23 December 2023 14:12 GMT+10

[] Ranking at each section and finish

-:--- No data available at this section

NA No data available





## Horse/Jockey Name What A Weekend Final Rank 4 Fastest Section Time (Section) 0:11.24 (400m) Top Speed [km/h] (Section) 65.7 (400m) Race State Finished



## Eagle Farm QLD Professional

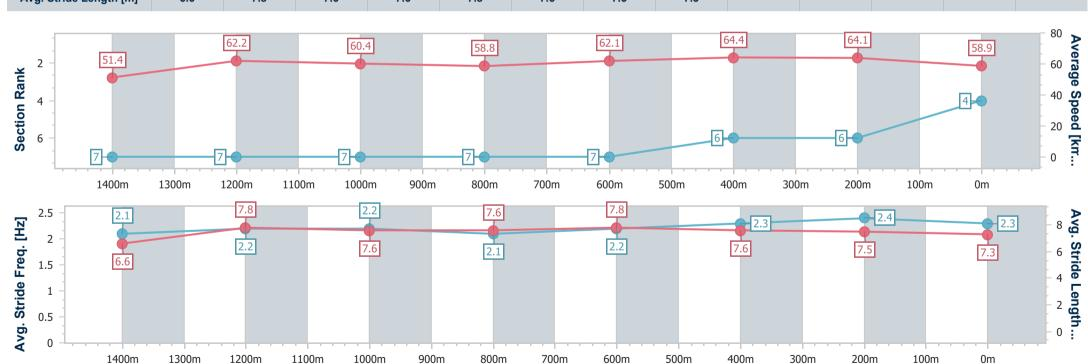
#### Race 3: LADBROKES CITY TO SURF PLATE - 1600m



23 December 2023 - 13:25

Track Rating: Good 4, Weather: Fine, Rail Position: +4m Entire

|                        |                          |                          |                          |                          |                          |                          |                          |                          |  |  | _ |
|------------------------|--------------------------|--------------------------|--------------------------|--------------------------|--------------------------|--------------------------|--------------------------|--------------------------|--|--|---|
| Section                | Overall                  | 1400m                    | 1200m                    | 1000m                    | 800m                     | 600m                     | 400m                     | 200m                     |  |  |   |
| Section Times          | 1:36.34 [4]<br>(0:14.03) | 1:22.31 [7]<br>(0:11.57) | 1:10.74 [7]<br>(0:11.97) | 0:58.77 [7]<br>(0:12.31) | 0:46.46 [7]<br>(0:11.72) | 0:34.74 [7]<br>(0:11.28) | 0:23.46 [6]<br>(0:11.24) | 0:12.22 [6]<br>(0:12.22) |  |  |   |
| Average Speed [km/h]   | 51.4                     | 62.2                     | 60.4                     | 58.8                     | 62.1                     | 64.4                     | 64.1                     | 58.9                     |  |  |   |
| Top Speed [km/h]       | 64.5                     | 64.8                     | 60.8                     | 60.1                     | 63.6                     | 65.6                     | 65.7                     | 61.7                     |  |  |   |
| Avg. Dist. to Rail [m] | 6.2                      | 2.4                      | 2.4                      | 1.8                      | 1.4                      | 1.9                      | 4.8                      | 4.2                      |  |  |   |
| Avg. Stride Freq. [Hz] | 2.1                      | 2.2                      | 2.2                      | 2.1                      | 2.2                      | 2.3                      | 2.4                      | 2.3                      |  |  |   |
| Avg. Stride Length [m] | 6.6                      | 7.8                      | 7.6                      | 7.6                      | 7.8                      | 7.6                      | 7.5                      | 7.3                      |  |  |   |



Report Created: Sat 23 December 2023 14:12 GMT+10

[] Ranking at each section and finish

-:--- No data available at this section

NA No data available





## Horse/Jockey Name Masterplan Final Rank 5 Fastest Section Time (Section) 0:11.34 (600m) Top Speed [km/h] (Section) 66.7 (Overall) Race State Finished



## Eagle Farm QLD Professional

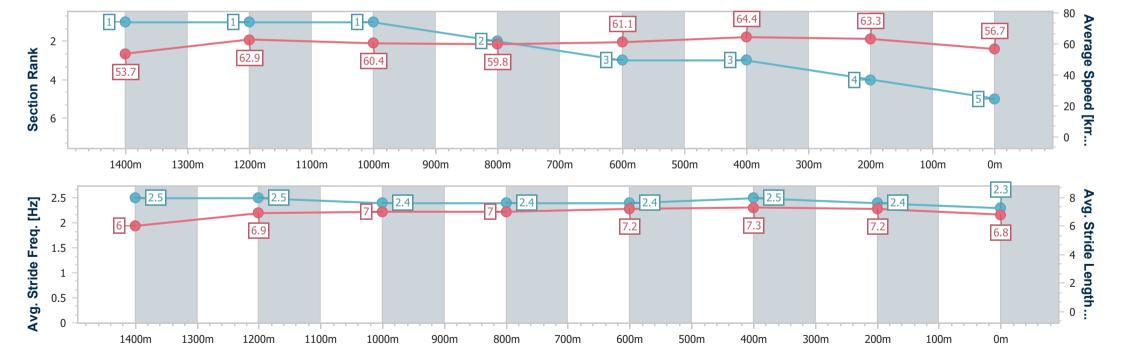
#### Race 3: LADBROKES CITY TO SURF PLATE - 1600m



23 December 2023 - 13:25

Track Rating: Good 4, Weather: Fine, Rail Position: +4m Entire

|                        |                          |                          |                          |                          |                          |                          |                          |                          |  |  | _ |
|------------------------|--------------------------|--------------------------|--------------------------|--------------------------|--------------------------|--------------------------|--------------------------|--------------------------|--|--|---|
| Section                | Overall                  | 1400m                    | 1200m                    | 1000m                    | 800m                     | 600m                     | 400m                     | 200m                     |  |  |   |
| Section Times          | 1:36.55 [5]<br>(0:13.45) | 1:23.10 [1]<br>(0:11.43) | 1:11.67 [1]<br>(0:11.94) | 0:59.73 [1]<br>(0:12.31) | 0:47.42 [2]<br>(0:12.02) | 0:35.40 [3]<br>(0:11.34) | 0:24.06 [3]<br>(0:11.38) | 0:12.68 [4]<br>(0:12.68) |  |  |   |
| Average Speed [km/h]   | 53.7                     | 62.9                     | 60.4                     | 59.8                     | 61.1                     | 64.4                     | 63.3                     | 56.7                     |  |  |   |
| Top Speed [km/h]       | 66.7                     | 65.7                     | 62.7                     | 60.8                     | 62.9                     | 65.6                     | 64.5                     | 60.0                     |  |  |   |
| Avg. Dist. to Rail [m] | 7.5                      | 2.2                      | 3.0                      | 3.6                      | 5.0                      | 2.7                      | 3.0                      | 1.3                      |  |  |   |
| Avg. Stride Freq. [Hz] | 2.5                      | 2.5                      | 2.4                      | 2.4                      | 2.4                      | 2.5                      | 2.4                      | 2.3                      |  |  |   |
| Avg. Stride Length [m] | 6.0                      | 6.9                      | 7.0                      | 7.0                      | 7.2                      | 7.3                      | 7.2                      | 6.8                      |  |  |   |



Report Created: Sat 23 December 2023 14:12 GMT+10

[] Ranking at each section and finish

-:--- No data available at this section

NA No data available



Page 7/9



# Horse/Jockey Name Cool Music Final Rank 6 Fastest Section Time (Section) Top Speed [km/h] (Section) Race State Cool Music 6 6 6 6 6 6 Finished



## Eagle Farm QLD Professional

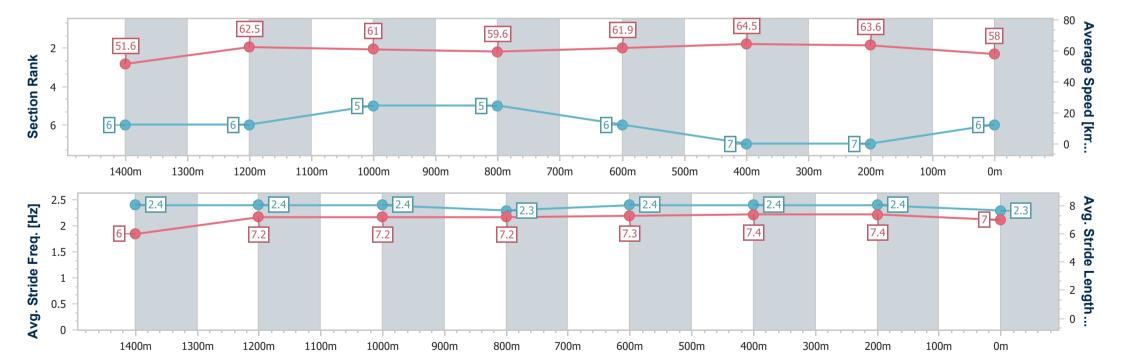
#### Race 3: LADBROKES CITY TO SURF PLATE - 1600m



23 December 2023 - 13:25

Track Rating: Good 4, Weather: Fine, Rail Position: +4m Entire

| Section                | Overall                  | 1400m                    | 1200m                    | 1000m                    | 800m                     | 600m                     | 400m                     | 200m                     |  |
|------------------------|--------------------------|--------------------------|--------------------------|--------------------------|--------------------------|--------------------------|--------------------------|--------------------------|--|
| Section Times          | 1:36.62 [6]<br>(0:13.98) | 1:22.64 [6]<br>(0:11.56) | 1:11.08 [6]<br>(0:11.84) | 0:59.24 [5]<br>(0:12.27) | 0:46.97 [5]<br>(0:11.85) | 0:35.12 [6]<br>(0:11.39) | 0:23.73 [7]<br>(0:11.34) | 0:12.39 [7]<br>(0:12.39) |  |
| Average Speed [km/h]   | 51.6                     | 62.5                     | 61.0                     | 59.6                     | 61.9                     | 64.5                     | 63.6                     | 58.0                     |  |
| Top Speed [km/h]       | 65.8                     | 64.3                     | 62.3                     | 60.5                     | 63.9                     | 66.5                     | 66.0                     | 60.7                     |  |
| Avg. Dist. to Rail [m] | 8.8                      | 3.8                      | 2.9                      | 2.7                      | 4.1                      | 4.1                      | 5.4                      | 6.3                      |  |
| Avg. Stride Freq. [Hz] | 2.4                      | 2.4                      | 2.4                      | 2.3                      | 2.4                      | 2.4                      | 2.4                      | 2.3                      |  |
| Avg. Stride Length [m] | 6.0                      | 7.2                      | 7.2                      | 7.2                      | 7.3                      | 7.4                      | 7.4                      | 7.0                      |  |



Report Created: Sat 23 December 2023 14:12 GMT+10

[] Ranking at each section and finish

-:--- No data available at this section

NA No data available



Page 8/9



## Horse/Jockey Name Final Rank 7 Fastest Section Time (Section) Top Speed [km/h] (Section) Race State Victory Win 7 66.7 (Overall) Finished



## Eagle Farm QLD Professional

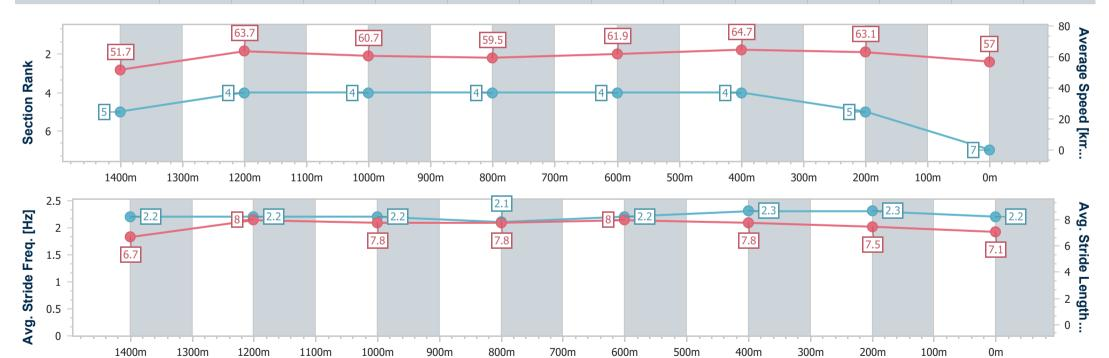
#### Race 3: LADBROKES CITY TO SURF PLATE - 1600m



23 December 2023 - 13:25

Track Rating: Good 4, Weather: Fine, Rail Position: +4m Entire

| Section                | Overall                  | 1400m                    | 1200m                    | 1000m                    | 800m                     | 600m                     | 400m                     | 200m                     |  |  |  |
|------------------------|--------------------------|--------------------------|--------------------------|--------------------------|--------------------------|--------------------------|--------------------------|--------------------------|--|--|--|
| Section Times          | 1:36.64 [7]<br>(0:13.97) | 1:22.67 [5]<br>(0:11.33) | 1:11.34 [4]<br>(0:11.88) | 0:59.46 [4]<br>(0:12.25) | 0:47.21 [4]<br>(0:11.78) | 0:35.43 [4]<br>(0:11.40) | 0:24.03 [4]<br>(0:11.41) | 0:12.62 [5]<br>(0:12.62) |  |  |  |
| Average Speed [km/h]   | 51.7                     | 63.7                     | 60.7                     | 59.5                     | 61.9                     | 64.7                     | 63.1                     | 57.0                     |  |  |  |
| Top Speed [km/h]       | 66.7                     | 65.4                     | 62.1                     | 60.5                     | 63.3                     | 65.2                     | 65.1                     | 60.4                     |  |  |  |
| Avg. Dist. to Rail [m] | 8.0                      | 4.1                      | 3.2                      | 2.1                      | 2.4                      | 4.9                      | 8.2                      | 8.0                      |  |  |  |
| Avg. Stride Freq. [Hz] | 2.2                      | 2.2                      | 2.2                      | 2.1                      | 2.2                      | 2.3                      | 2.3                      | 2.2                      |  |  |  |
| Avg. Stride Length [m] | 6.7                      | 8.0                      | 7.8                      | 7.8                      | 8.0                      | 7.8                      | 7.5                      | 7.1                      |  |  |  |



Report Created: Sat 23 December 2023 14:12 GMT+10

[] Ranking at each section and finish

-:--- No data available at this section

NA No data available



Page 9/9