



# Ladbrokes Cannon Park QLD Professional

## Race 6: LADBROKE IT! BENCHMARK 60 Handicap - 1250m

08 January 2024 - 16:17



Track Rating: Soft 5, Weather: Fine, Rail Position: True

Section		Overall	1000m	800m	600m	400m	200m	Last 600m					
Field Times		1:13.72 (0:15.79)	0:57.93 (0:11.03)	0:46.90 (0:11.77)	0:35.13 (0:11.75)	0:23.38 (0:11.54)	0:11.84 (0:11.84)	0:35.13					
Rank	TAB Horse/Jockey	Barrier	Top Speed [km/h]	Fastest Section							Margin	Distance Travelled [m]	
1	1 <b>STORMY LEGEND</b> Ryan Wiggins	5	66.9	0:11.06	1:13.72 [1] (0:16.42)	0:57.30 [5] (0:11.06)	0:46.24 [6] (0:11.55)	0:34.69 [6] (0:11.52)	0:23.17 [3] (0:11.33)	0:11.84 [1] (0:11.84)	1:13.72	0:34.69	
2	3 <b>COUNTER COMMAND</b> Gabrielle Semmens	7	67.2	0:11.08	1:14.15 [2] (0:16.06)	0:58.09 [3] (0:11.08)	0:47.01 [3] (0:11.71)	0:35.30 [3] (0:11.71)	0:23.59 [4] (0:11.55)	0:12.04 [2] (0:12.04)	2.5L	0:35.30	+6
3	2 <b>BARMERA</b> Graham Kliese	11	68.7	0:11.00	1:14.70 [3] (0:16.44)	0:58.26 [6] (0:11.00)	0:47.26 [5] (0:11.53)	0:35.73 [5] (0:11.88)	0:23.85 [5] (0:11.75)	0:12.10 [6] (0:12.10)	5.8L	0:35.73	+10
4	4 <b>STARFILLY</b> Jason Taylor	8	67.3	0:10.99	1:14.90 [4] (0:16.65)	0:58.25 [7] (0:10.99)	0:47.26 [7] (0:11.59)	0:35.67 [8] (0:11.63)	0:24.04 [6] (0:11.69)	0:12.35 [5] (0:12.35)	6.8L	0:35.67	+4
5	6 <b>GUAPO</b> Jenna Edwards	2	68.2	0:11.00	1:14.94 [5] (0:15.96)	0:58.98 [2] (0:11.00)	0:47.98 [2] (0:11.67)	0:36.31 [2] (0:11.77)	0:24.54 [2] (0:11.84)	0:12.70 [3] (0:12.70)	7L	0:36.31	-2
6	7 <b>MR KOBO</b> Nathan Thomas	4	69.2	0:11.03	1:15.01 [6] (0:15.79)	0:59.22 [1] (0:11.03)	0:48.19 [1] (0:11.77)	0:36.42 [1] (0:11.75)	0:24.67 [1] (0:11.90)	0:12.77 [4] (0:12.77)	7.3L	0:36.42	-3
7	5 <b>DISONEY</b> Adam Sewell	9	68.6	0:11.02	1:15.04 [7] (0:16.73)	0:58.31 [8] (0:11.02)	0:47.29 [9] (0:11.54)	0:35.75 [9] (0:12.10)	0:23.65 [9] (0:11.76)	0:11.89 [9] (0:11.89)	7.4L	0:35.75	+10
8	10 <b>PLUCKERCARN</b> Amanda Thomson	3	67.0	0:10.87	1:15.25 [8] (0:16.78)	0:58.47 [9] (0:10.87)	0:47.60 [8] (0:11.53)	0:36.07 [7] (0:11.98)	0:24.09 [8] (0:11.67)	0:12.42 [7] (0:12.42)	8.7L	0:36.07	-2
9	8 <b>RED LANTERN</b> Tessa Townsend	1	66.1	0:11.24	1:15.65 [9] (0:16.10)	0:59.55 [4] (0:11.24)	0:48.31 [4] (0:11.58)	0:36.73 [4] (0:11.99)	0:24.74 [7] (0:12.09)	0:12.65 [8] (0:12.65)	11L	0:36.73	-2

Scratched: Divine Wit (#11), Mishani Menace (#9)

[ ] Ranking at each section and finish  
 -:-:- No data available at this section  
 NA No data available

SCN Saddle cloth number  
 DNF Did not finish  
 DNT Did not track



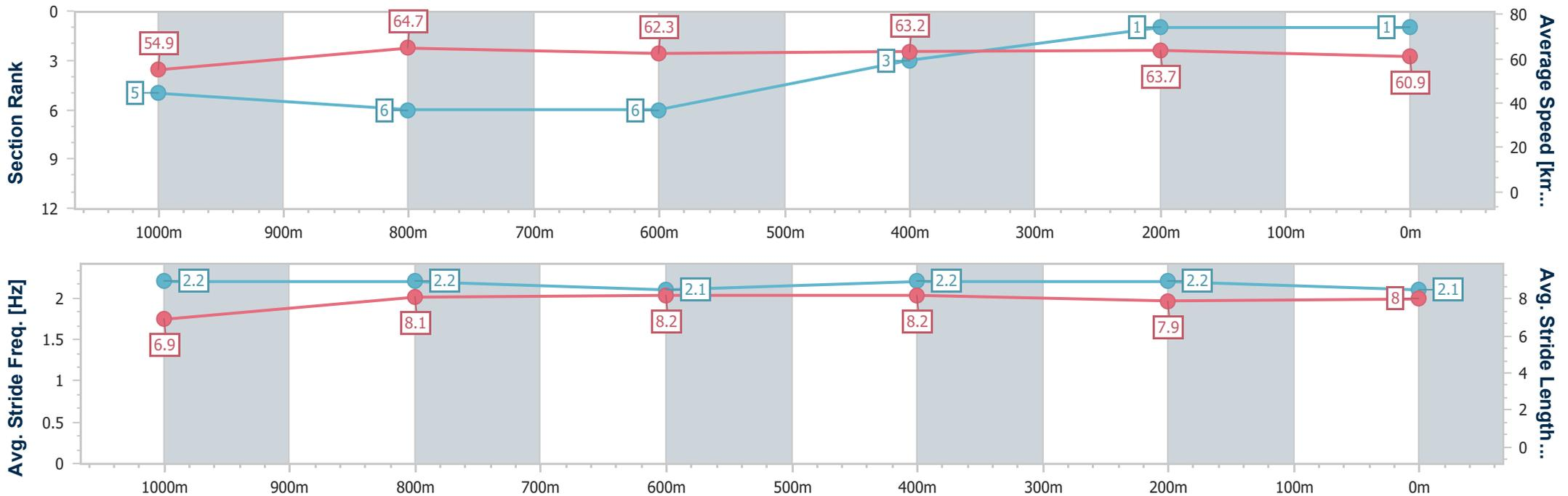
Horse/Jockey Name	Stormy Legend
Final Rank	1
Fastest Section Time (Section)	0:11.06 (1000m)
Top Speed [km/h] (Section)	66.9 (1000m)
Race State	Finished



Ladbrokes Cannon Park QLD Professional  
 Race 6: LADBROKE IT! BENCHMARK 60 Handicap - 1250m  
 08 January 2024 - 16:17  
 Track Rating: Soft 5, Weather: Fine, Rail Position: True



Section	Overall	1000m	800m	600m	400m	200m
Section Times	1:13.72 [1] (0:16.42)	0:57.30 [5] (0:11.06)	0:46.24 [6] (0:11.55)	0:34.69 [6] (0:11.52)	0:23.17 [3] (0:11.33)	0:11.84 [1] (0:11.84)
Average Speed [km/h]	54.9	64.7	62.3	63.2	63.7	60.9
Top Speed [km/h]	65.8	66.9	63.6	64.7	65.0	63.5
Avg. Dist. to Rail [m]	1.8	1.0	1.7	1.5	3.4	6.0
Avg. Stride Freq. [Hz]	2.2	2.2	2.1	2.2	2.2	2.1
Avg. Stride Length [m]	6.9	8.1	8.2	8.2	7.9	8.0



- [ ] Ranking at each section and finish
- .-.- No data available at this section
- NA No data available



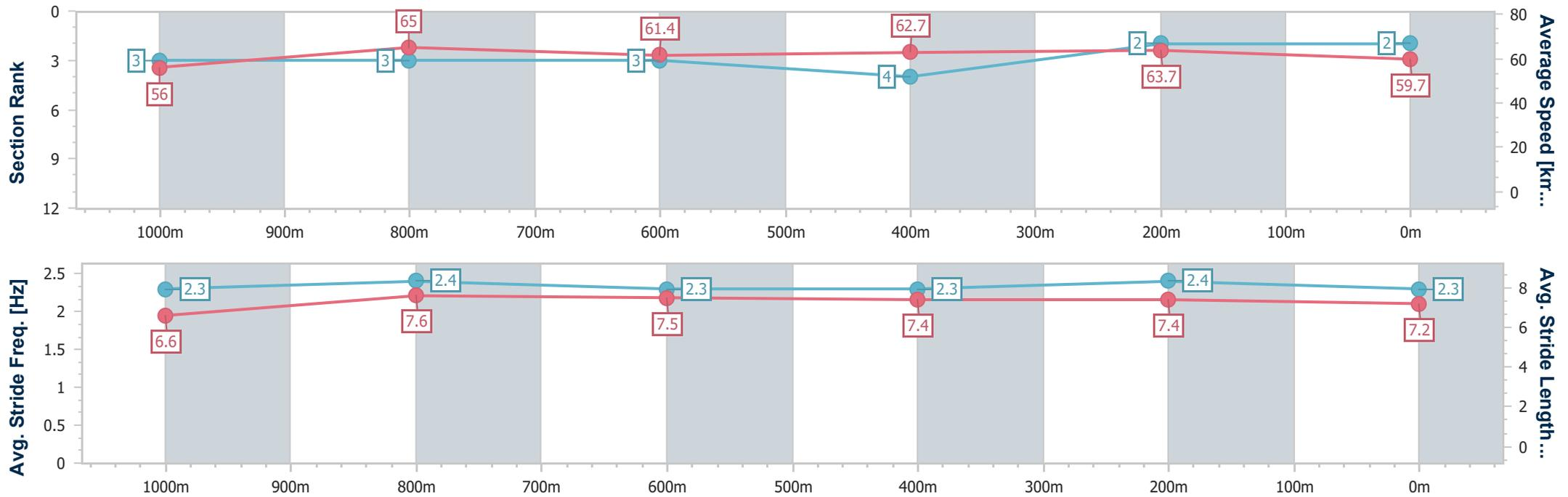
Horse/Jockey Name	Counter Command
Final Rank	2
Fastest Section Time (Section)	0:11.08 (1000m)
Top Speed [km/h] (Section)	67.2 (1000m)
Race State	Finished



Ladbrokes Cannon Park QLD Professional  
 Race 6: LADBROKE IT! BENCHMARK 60 Handicap - 1250m  
 08 January 2024 - 16:17  
 Track Rating: Soft 5, Weather: Fine, Rail Position: True



Section	Overall	1000m	800m	600m	400m	200m
Section Times	1:14.15 [2] (0:16.06)	0:58.09 [3] (0:11.08)	0:47.01 [3] (0:11.71)	0:35.30 [3] (0:11.71)	0:23.59 [4] (0:11.55)	0:12.04 [2] (0:12.04)
Average Speed [km/h]	56.0	65.0	61.4	62.7	63.7	59.7
Top Speed [km/h]	67.2	67.2	63.7	64.5	64.5	62.3
Avg. Dist. to Rail [m]	2.4	1.1	2.1	3.2	7.2	6.8
Avg. Stride Freq. [Hz]	2.3	2.4	2.3	2.3	2.4	2.3
Avg. Stride Length [m]	6.6	7.6	7.5	7.4	7.4	7.2



- [ ] Ranking at each section and finish
- .-.- No data available at this section
- NA No data available



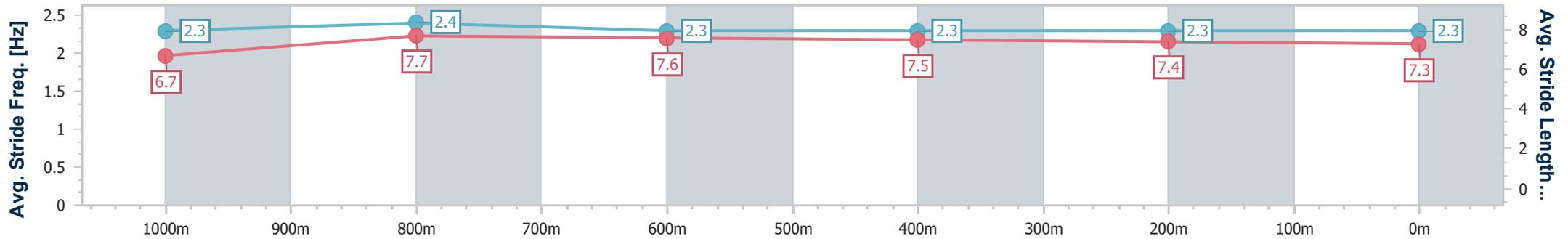
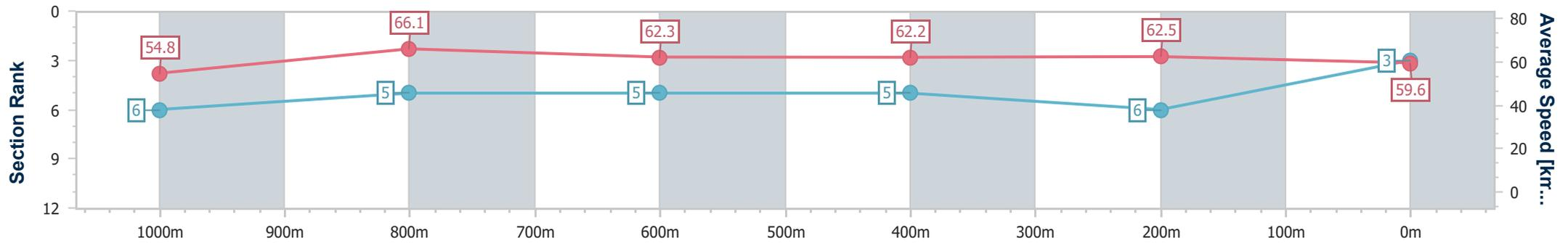
Horse/Jockey Name	Barmera
Final Rank	3
Fastest Section Time (Section)	0:11.00 (1000m)
Top Speed [km/h] (Section)	68.7 (1000m)
Race State	Finished



Ladbrokes Cannon Park QLD Professional  
 Race 6: LADBROKE IT! BENCHMARK 60 Handicap - 1250m  
 08 January 2024 - 16:17  
 Track Rating: Soft 5, Weather: Fine, Rail Position: True



Section	Overall	1000m	800m	600m	400m	200m
Section Times	1:14.70 [3] (0:16.44)	0:58.26 [6] (0:11.00)	0:47.26 [5] (0:11.53)	0:35.73 [5] (0:11.88)	0:23.85 [5] (0:11.75)	0:12.10 [6] (0:12.10)
Average Speed [km/h]	54.8	66.1	62.3	62.2	62.5	59.6
Top Speed [km/h]	67.9	68.7	64.9	64.1	64.1	61.6
Avg. Dist. to Rail [m]	4.6	2.0	4.5	4.5	7.0	8.5
Avg. Stride Freq. [Hz]	2.3	2.4	2.3	2.3	2.3	2.3
Avg. Stride Length [m]	6.7	7.7	7.6	7.5	7.4	7.3



- [ ] Ranking at each section and finish
- .-.- No data available at this section
- NA No data available



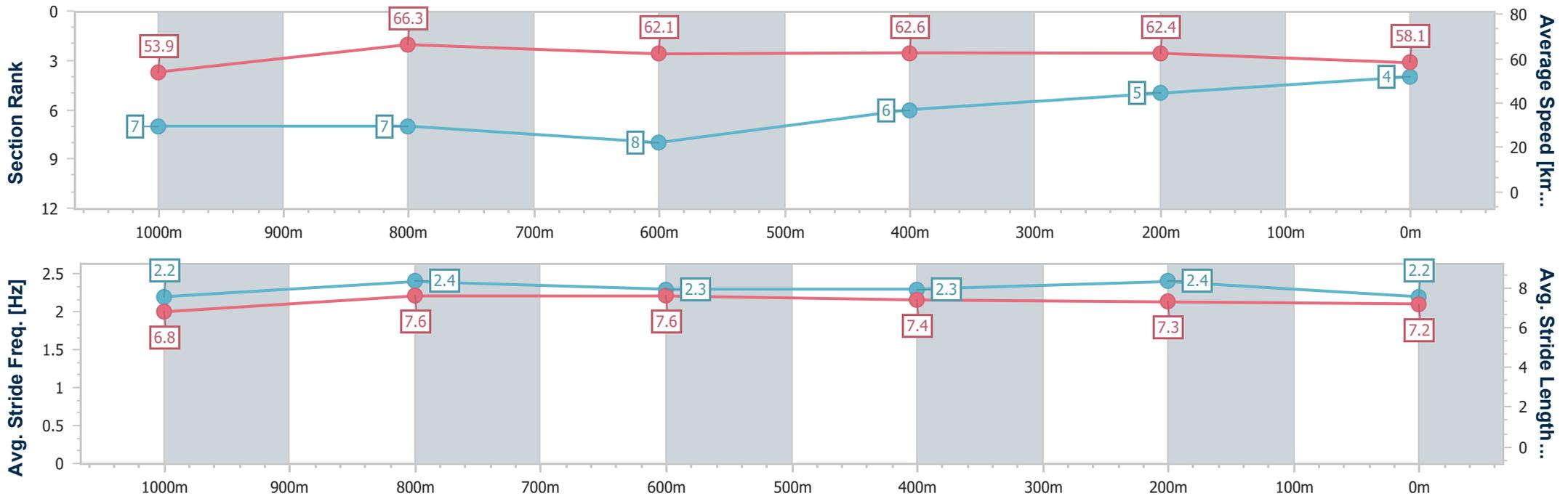
Horse/Jockey Name	Starfilly
Final Rank	4
Fastest Section Time (Section)	0:10.99 (1000m)
Top Speed [km/h] (Section)	67.3 (1000m)
Race State	Finished



Ladbrokes Cannon Park QLD Professional  
 Race 6: LADBROKE IT! BENCHMARK 60 Handicap - 1250m  
 08 January 2024 - 16:17  
 Track Rating: Soft 5, Weather: Fine, Rail Position: True



Section	Overall	1000m	800m	600m	400m	200m
Section Times	1:14.90 [4] (0:16.65)	0:58.25 [7] (0:10.99)	0:47.26 [7] (0:11.59)	0:35.67 [8] (0:11.63)	0:24.04 [6] (0:11.69)	0:12.35 [5] (0:12.35)
Average Speed [km/h]	53.9	66.3	62.1	62.6	62.4	58.1
Top Speed [km/h]	66.3	67.3	64.1	65.0	63.5	60.6
Avg. Dist. to Rail [m]	1.9	1.7	2.3	1.9	5.1	6.9
Avg. Stride Freq. [Hz]	2.2	2.4	2.3	2.3	2.4	2.2
Avg. Stride Length [m]	6.8	7.6	7.6	7.4	7.3	7.2



- [ ] Ranking at each section and finish
- .-.- No data available at this section
- NA No data available



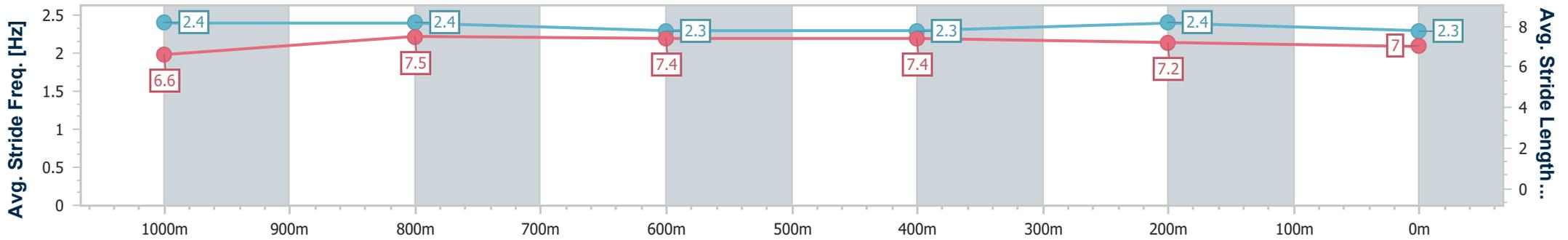
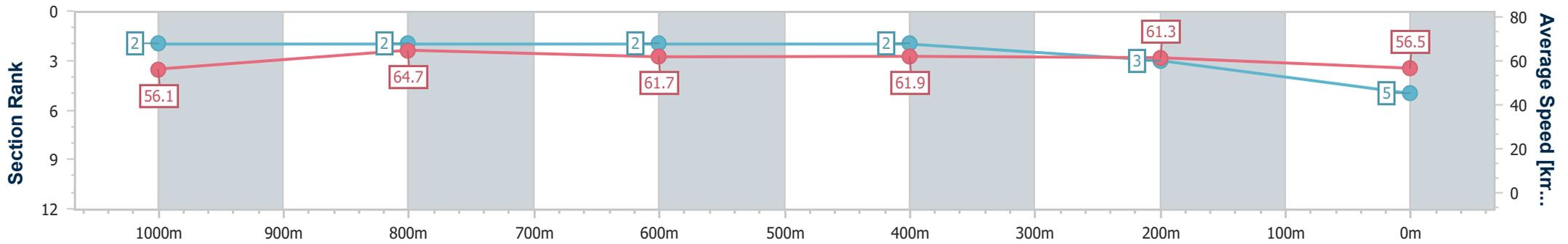
Horse/Jockey Name	Guapo
Final Rank	5
Fastest Section Time (Section)	0:11.00 (1000m)
Top Speed [km/h] (Section)	68.2 (Overall)
Race State	Finished



Ladbrokes Cannon Park QLD Professional  
 Race 6: LADBROKE IT! BENCHMARK 60 Handicap - 1250m  
 08 January 2024 - 16:17  
 Track Rating: Soft 5, Weather: Fine, Rail Position: True



Section	Overall	1000m	800m	600m	400m	200m
Section Times	1:14.94 [5] (0:15.96)	0:58.98 [2] (0:11.00)	0:47.98 [2] (0:11.67)	0:36.31 [2] (0:11.77)	0:24.54 [2] (0:11.84)	0:12.70 [3] (0:12.70)
Average Speed [km/h]	56.1	64.7	61.7	61.9	61.3	56.5
Top Speed [km/h]	68.2	66.8	63.4	62.6	62.3	58.8
Avg. Dist. to Rail [m]	1.2	1.7	1.4	2.1	3.5	5.5
Avg. Stride Freq. [Hz]	2.4	2.4	2.3	2.3	2.4	2.3
Avg. Stride Length [m]	6.6	7.5	7.4	7.4	7.2	7.0



- [ ] Ranking at each section and finish
- .-.-.- No data available at this section
- NA No data available



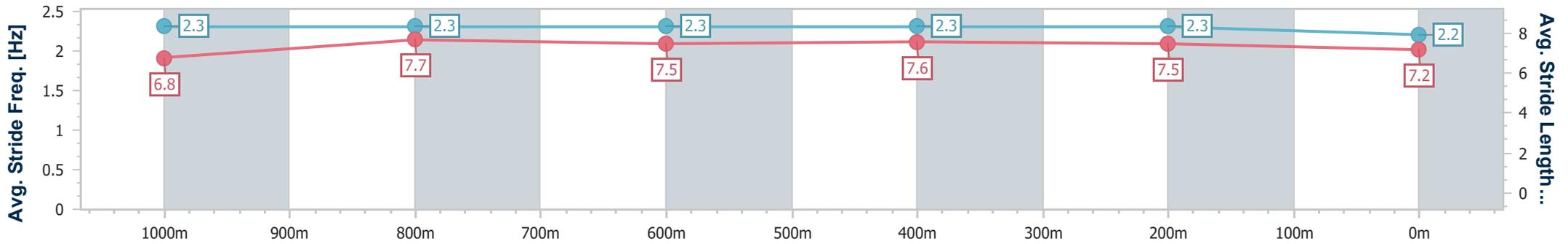
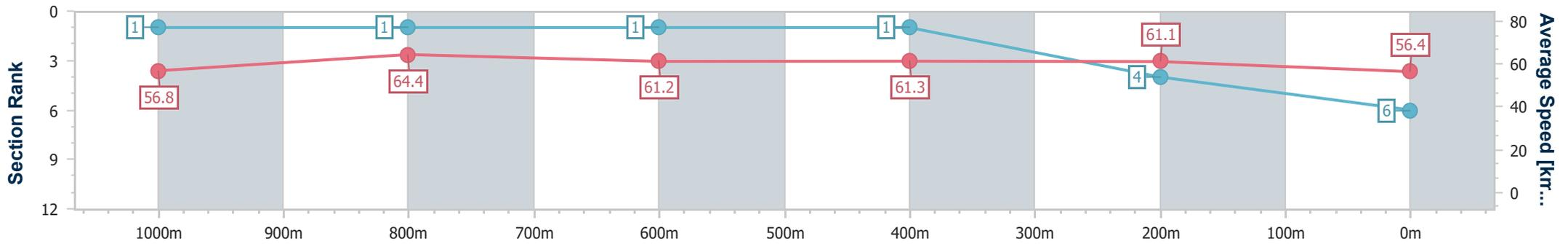
Horse/Jockey Name	Mr Kobo
Final Rank	6
Fastest Section Time (Section)	0:11.03 (1000m)
Top Speed [km/h] (Section)	69.2 (Overall)
Race State	Finished



Ladbrokes Cannon Park QLD Professional  
 Race 6: LADBROKE IT! BENCHMARK 60 Handicap - 1250m  
 08 January 2024 - 16:17  
 Track Rating: Soft 5, Weather: Fine, Rail Position: True



Section	Overall	1000m	800m	600m	400m	200m
Section Times	1:15.01 [6] (0:15.79)	0:59.22 [1] (0:11.03)	0:48.19 [1] (0:11.77)	0:36.42 [1] (0:11.75)	0:24.67 [1] (0:11.90)	0:12.77 [4] (0:12.77)
Average Speed [km/h]	56.8	64.4	61.2	61.3	61.1	56.4
Top Speed [km/h]	69.2	68.3	61.9	62.9	62.6	59.0
Avg. Dist. to Rail [m]	1.3	1.8	0.5	1.4	4.3	4.1
Avg. Stride Freq. [Hz]	2.3	2.3	2.3	2.3	2.3	2.2
Avg. Stride Length [m]	6.8	7.7	7.5	7.6	7.5	7.2



- [ ] Ranking at each section and finish
- .-.- No data available at this section
- NA No data available



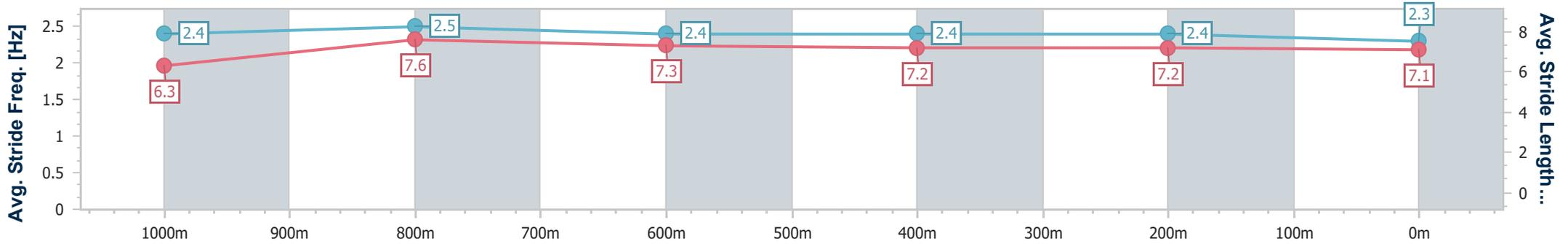
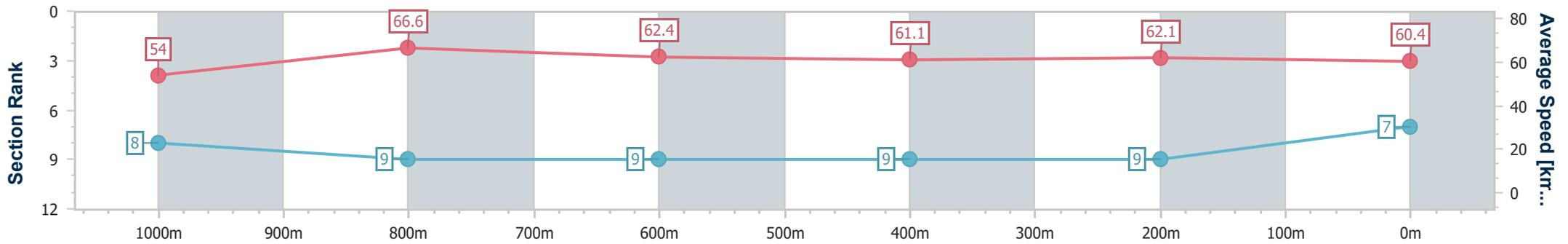
Horse/Jockey Name	Disoney
Final Rank	7
Fastest Section Time (Section)	0:11.02 (1000m)
Top Speed [km/h] (Section)	68.6 (1000m)
Race State	Finished



Ladbrokes Cannon Park QLD Professional  
 Race 6: LADBROKE IT! BENCHMARK 60 Handicap - 1250m  
 08 January 2024 - 16:17  
 Track Rating: Soft 5, Weather: Fine, Rail Position: True



Section	Overall	1000m	800m	600m	400m	200m
Section Times	1:15.04 [7] (0:16.73)	0:58.31 [8] (0:11.02)	0:47.29 [9] (0:11.54)	0:35.75 [9] (0:12.10)	0:23.65 [9] (0:11.76)	0:11.89 [9] (0:11.89)
Average Speed [km/h]	54.0	66.6	62.4	61.1	62.1	60.4
Top Speed [km/h]	65.5	68.6	64.7	63.5	63.6	62.4
Avg. Dist. to Rail [m]	3.3	3.4	6.4	5.0	4.8	9.1
Avg. Stride Freq. [Hz]	2.4	2.5	2.4	2.4	2.4	2.3
Avg. Stride Length [m]	6.3	7.6	7.3	7.2	7.2	7.1



- [ ] Ranking at each section and finish
- .-.- No data available at this section
- NA No data available



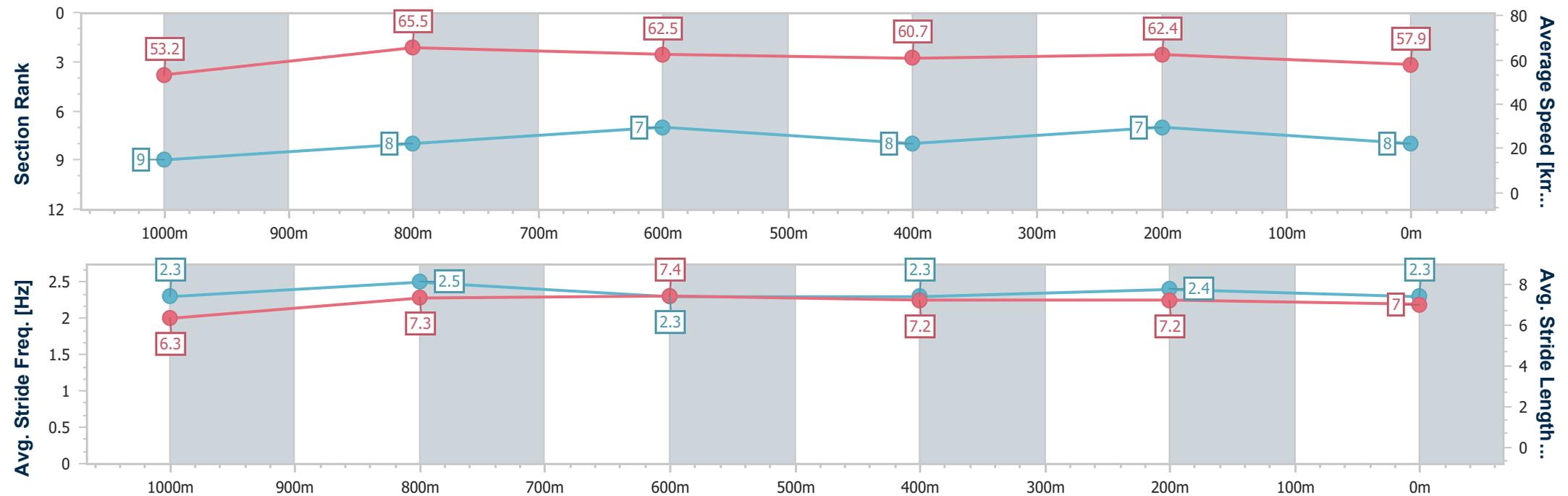
Horse/Jockey Name	Pluckercarn
Final Rank	8
Fastest Section Time (Section)	0:10.87 (1000m)
Top Speed [km/h] (Section)	67.0 (1000m)
Race State	Finished



Ladbrokes Cannon Park QLD Professional  
 Race 6: LADBROKE IT! BENCHMARK 60 Handicap - 1250m  
 08 January 2024 - 16:17  
 Track Rating: Soft 5, Weather: Fine, Rail Position: True



Section	Overall	1000m	800m	600m	400m	200m
Section Times	1:15.25 [8] (0:16.78)	0:58.47 [9] (0:10.87)	0:47.60 [8] (0:11.53)	0:36.07 [7] (0:11.98)	0:24.09 [8] (0:11.67)	0:12.42 [7] (0:12.42)
Average Speed [km/h]	53.2	65.5	62.5	60.7	62.4	57.9
Top Speed [km/h]	66.1	67.0	64.9	62.2	64.1	61.9
Avg. Dist. to Rail [m]	1.7	1.5	1.7	1.9	3.1	5.7
Avg. Stride Freq. [Hz]	2.3	2.5	2.3	2.3	2.4	2.3
Avg. Stride Length [m]	6.3	7.3	7.4	7.2	7.2	7.0



- [ ] Ranking at each section and finish
- .-.- No data available at this section
- NA No data available



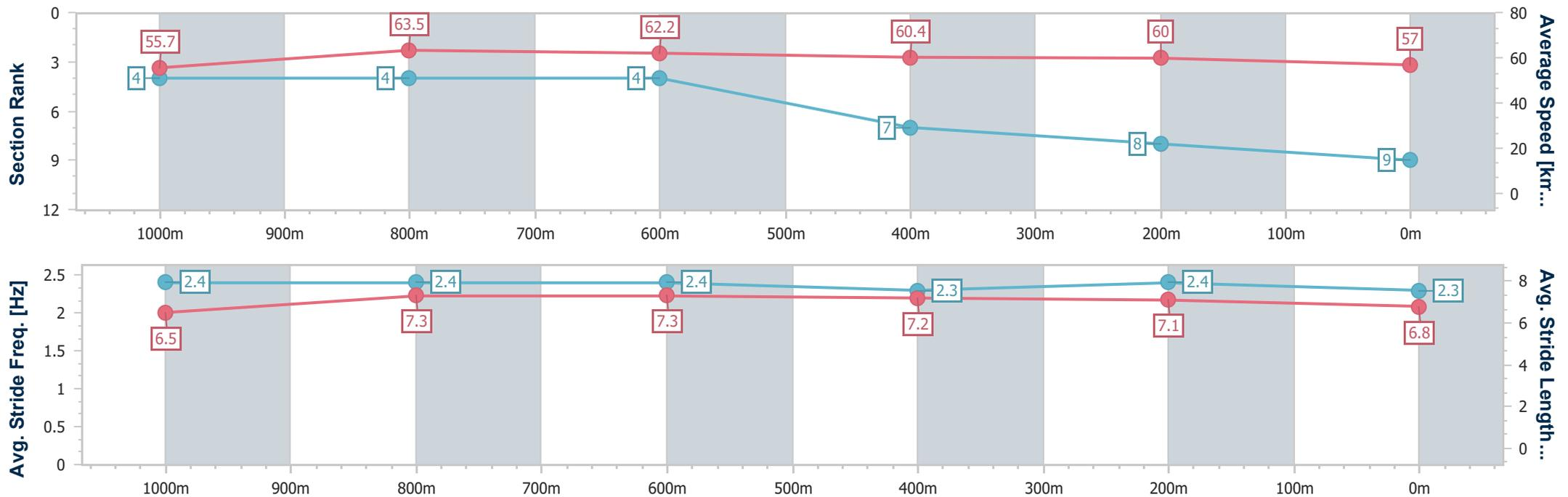
Horse/Jockey Name	Red Lantern
Final Rank	9
Fastest Section Time (Section)	0:11.24 (1000m)
Top Speed [km/h] (Section)	66.1 (Overall)
Race State	Finished



Ladbrokes Cannon Park QLD Professional  
 Race 6: LADBROKE IT! BENCHMARK 60 Handicap - 1250m  
 08 January 2024 - 16:17  
 Track Rating: Soft 5, Weather: Fine, Rail Position: True



Section	Overall	1000m	800m	600m	400m	200m
Section Times	1:15.65 [9] (0:16.10)	0:59.55 [4] (0:11.24)	0:48.31 [4] (0:11.58)	0:36.73 [4] (0:11.99)	0:24.74 [7] (0:12.09)	0:12.65 [8] (0:12.65)
Average Speed [km/h]	55.7	63.5	62.2	60.4	60.0	57.0
Top Speed [km/h]	66.1	64.9	64.0	62.4	60.9	58.6
Avg. Dist. to Rail [m]	1.4	1.2	0.1	1.0	2.7	4.0
Avg. Stride Freq. [Hz]	2.4	2.4	2.4	2.3	2.4	2.3
Avg. Stride Length [m]	6.5	7.3	7.3	7.2	7.1	6.8



- [ ] Ranking at each section and finish
- .-.- No data available at this section
- NA No data available