

Race 2: BECOME A BRC MEMBER Maiden Handicap - 1110m

10 January 2024 - 14:50



Track Rating: Slow 7, Weather: Overcast, Rail Position: +5.5m Entire

Section Field		5				Overall 1:05.11 (0:07.49)	1000m 0:57.62 (0:10.73)	800m 0:46.89 (0:11.63)	600m 0:35.26 (0:11.80)	400m 0:23.46 (0:11.33)	200m 0:12.13 (0:12.13)		Last 600m 0:35.26	
Rank	TAB	B Horse/Jockey	Barrier	Top Speed [km/h]	Fastest Section							Margin		Distance Travelled [m]
1	3	BLOODHAWKE	1	70.4	0:07.60	1:05.11 [1]	0:57.51 [4]	0:46.89 [1]	0:35.26 [1]	0:23.46 [1]	0:12.13 [1]	1:05.11	0:35.26	
		Martin Harley		1000m	Overall	(0:07.60)	(0:10.62)	(0:11.63)	(0:11.80)	(0:11.33)	(0:12.13)			
2	6	ARISPHERE	2	69.4	0:07.51	1:05.23 [2]	0:57.72 [2]	0:46.93 [2]	0:35.24 [2]	0:23.43 [2]	0:12.17 [2]	0.7L	0:35.24	+2
		Angela Jones		1000m	Overall	(0:07.51)	(0:10.79)	(0:11.69)	(0:11.81)	(0:11.26)	(0:12.17)			
3	11	PINK THUNDER	5	68.8	0:07.49	1:05.37 [3]	0:57.88 [1]	0:46.90 [4]	0:35.28 [3]	0:23.37 [4]	0:12.15 [3]	1.55L	0:35.28	+2
		Cejay Graham		1000m	Overall	(0:07.49)	(0:10.98)	(0:11.62)	(0:11.91)	(0:11.22)	(0:12.15)			
4	2	TEXAS FIREBALL	3	67.7	0:07.66	1:05.42 [4]	0:57.76 [5]	0:46.74 [5]	0:35.05 [7]	0:23.25 [6]	0:11.87 [5]	1.81L	0:35.05	-1
		Brodie Loy		1000m	Overall	(0:07.66)	(0:11.02)	(0:11.69)	(0:11.80)	(0:11.38)	(0:11.87)			
5	5	TO WISH	10	68.4	0:08.00	1:05.50 [5]	0:57.50 [11]	0:46.50 [10]	0:34.82 [10]	0:22.92 [10]	0:11.84 [7]	2.29L	0:34.82	+5
		James Orman		400m	Overall	(0:08.00)	(0:11.00)	(0:11.68)	(0:11.90)	(0:11.08)	(0:11.84)			
6	10	CAXTON LASS	9	68.0	0:07.67	1:05.59 [6]	0:57.92 [6]	0:46.85 [6]	0:35.29 [5]	0:23.44 [5]	0:12.25 [4]	2.85L	0:35.29	+4
		Robbie Dolan		800m	Overall	(0:07.67)	(0:11.07)	(0:11.56)	(0:11.85)	(0:11.19)	(0:12.25)			
7	12	DREAM SMART	15	67.1	0:07.81	1:05.61 [7]	0:57.80 [8]	0:46.51 [11]	0:34.68 [11]	0:22.82 [11]	0:11.60 [10]	2.97L	0:34.68	+6
		Michael Rodd		1000m	Overall	(0:07.81)	(0:11.29)	(0:11.83)	(0:11.86)	(0:11.22)	(0:11.60)			
8	1	SIR LEONIDAS	4	68.0	0:07.79	1:05.72 [8]	0:57.93 [7]	0:46.97 [7]	0:35.35 [6]	0:23.33 [7]	0:11.91 [9]	3.59L	0:35.35	+3
		Adin Thompson		1000m	Overall	(0:07.79)	(0:10.96)	(0:11.62)	(0:12.02)	(0:11.42)	(0:11.91)			
9	4	PRAIRIE LEGEND	6	67.8	0:07.89	1:05.78 [9]	0:57.89 [10]	0:46.87 [8]	0:35.16 [8]	0:23.34 [8]	0:12.02 [8]	3.93L	0:35.16	+0
		Ryan Maloney		1000m	Overall	(0:07.89)	(0:11.02)	(0:11.71)	(0:11.82)	(0:11.32)	(0:12.02)			
10	15	ABRACAZAM	7	68.7	0:07.58	1:05.84 [10]	0:58.26 [3]	0:47.42 [3]	0:35.73 [4]	0:23.86 [3]	0:12.29 [6]	4.32L	0:35.73	+5
		Damien Thornton		1000m	Overall	(0:07.58)	(0:10.84)	(0:11.69)	(0:11.87)	(0:11.57)	(0:12.29)			

Scratched: Ilfracombe Kid (#8), Win And Tonic (#7), Arenella (#9), Suncraft (#14)

Report Created: Wed 10 January 2024 15:16 GMT+ (Note: Timing is based on position data)

[] Ranking at each section and finish .:-..- No data available at this section

NA No data available

SCN Saddle cloth number
DNF Did not finish

DNF Did not finishDNT Did not track



Page 1/13



Race 2: BECOME A BRC MEMBER Maiden Handicap - 1110m



10 January 2024 - 14:50

Track Rating: Slow 7, Weather: Overcast, Rail Position: +5.5m Entire

Section Field Times				Overall 1:05.11 (0:07.49)	1000m 0:57.62 (0:10.73)	800m 0:46.89 (0:11.63)	600m 0:35.26 (0:11.80)	400m 0:23.46 (0:11.33)	200m 0:12.13 (0:12.13)		Last 600m 0:35.26	
Rank TAB Horse/Jockey	Barrier	Top Speed [km/h]	Fastest Section							Margin		Distance Travelled [m]
11 13 ENUFF STOP IT	13	66.7	0:07.83	1:06.99 [11]	0:59.16 [9]	0:47.99 [9]	0:36.35 [9]	0:24.50 [9]	0:12.73 [11]	11.09L	0:36.35	+5
Micheal Hellyer		1000m	Overall	(0:07.83)	(0:11.17)	(0:11.64)	(0:11.85)	(0:11.77)	(0:12.73)			

Scratched: Ilfracombe Kid (#8), Win And Tonic (#7), Arenella (#9), Suncraft (#14)





Horse/Jockey Name	Bloodhawke
Final Rank	1
Fastest Section Time (Section)	0:07.60 (Overall)
Top Speed [km/h] (Section)	70.4 (1000m)
Race State	Finished



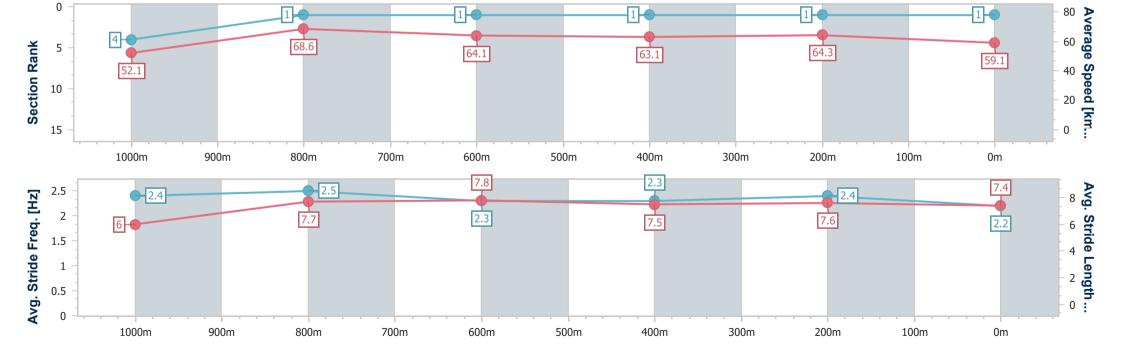
Race 2: BECOME A BRC MEMBER Maiden Handicap - 1110m

10 January 2024 - 14:50

BRISBANE RACING CLUB

Track Rating: Slow 7, Weather: Overcast, Rail Position: +5.5m

Section	Overall	1000m	800m	600m	400m	200m
Section Times	1:05.11 [1] (0:07.60)	0:57.51 [4] (0:10.62)	0:46.89 [1] (0:11.63)	0:35.26 [1] (0:11.80)	0:23.46 [1] (0:11.33)	0:12.13 [1] (0:12.13)
Average Speed [km/h]	52.1	68.6	64.1	63.1	64.3	59.1
Top Speed [km/h]	66.7	70.4	66.4	63.9	64.9	63.0
Avg. Dist. to Rail [m]	7.3	7.0	6.2	6.0	4.7	5.3
Avg. Stride Freq. [Hz]	2.4	2.5	2.3	2.3	2.4	2.2
Avg. Stride Length [m]	6.0	7.7	7.8	7.5	7.6	7.4



Report Created: Wed 10 January 2024 15:16 GMT+10

[] Ranking at each section and finish

-:--- No data available at this section

NA No data available



Page 3/13



Horse/Jockey Name	Arisphere
Final Rank	2
Fastest Section Time (Section)	0:07.51 (Overall)
Top Speed [km/h] (Section)	69.4 (1000m)
Race State	Finished



Race 2: BECOME A BRC MEMBER Maiden Handicap - 1110m



10 January 2024 - 14:50

Track Rating: Slow 7, Weather: Overcast, Rail Position: +5.5m

BRISBANE RACING CLUB

									Entire			
Section	Overall	1000m	800m	600m	400m	200m						
Section Times	1:05.23 [2] (0:07.51)	0:57.72 [2] (0:10.79)	0:46.93 [2] (0:11.69)	0:35.24 [2] (0:11.81)	0:23.43 [2] (0:11.26)	0:12.17 [2] (0:12.17)						
Average Speed [km/h]	52.7	67.8	63.7	63.2	64.7	59.3						
Top Speed [km/h]	65.5	69.4	66.3	64.5	66.8	62.4						
Avg. Dist. to Rail [m]	7.7	7.0	6.5	6.5	5.2	6.0						
Avg. Stride Freq. [Hz]	2.3	2.6	2.5	2.4	2.5	2.4						
Avg. Stride Length [m]	6.5	7.2	7.2	7.2	7.3	6.9						
5 - 52.7		67.			63.7		63.2		64.7		59.3	- 80 - 60 - 40 - 20
1000m	900m	800)m	700m	600m	500m	400m	300m	200m	100m	0m	
2 - 6.5		7.2	2.6		7.2		7.2		7.3		2.4	- 8

500m

400m

300m

200m

Report Created: Wed 10 January 2024 15:16 GMT+10

900m

800m

700m

600m

[] Ranking at each section and finish

-:--- No data available at this section

1000m

NA No data available



0m



Horse/Jockey Name	Pink Thunder
Final Rank	3
Fastest Section Time (Section)	0:07.49 (Overall)
Top Speed [km/h] (Section)	68.8 (1000m)
Race State	Finished



n 1110m

RACING CLUB

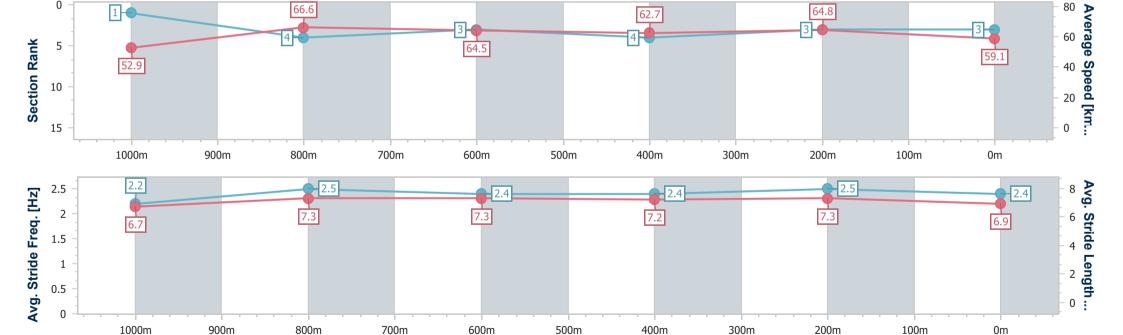
Race 2: BECOME A BRC MEMBER Maiden Handicap - 1110m

-14:50 B R I S B A N E

10 January 2024 - 14:50
Track Rating: Slow 7, Weather: Overcast, Rail Position: +5.5m

Entire

Section	Overall	1000m	800m	600m	400m	200m						
Section Times	1:05.37 [3] (0:07.49)	0:57.88 [1] (0:10.98)	0:46.90 [4] (0:11.62)	0:35.28 [3] (0:11.91)	0:23.37 [4] (0:11.22)	0:12.15 [3] (0:12.15)						
Average Speed [km/h]	52.9	66.6	64.5	62.7	64.8	59.1						
Top Speed [km/h]	64.1	68.8	67.3	64.4	65.7	63.6		·				
Avg. Dist. to Rail [m]	10.7	8.0	7.1	6.8	5.0	8.0						
Avg. Stride Freq. [Hz]	2.2	2.5	2.4	2.4	2.5	2.4						
Avg. Stride Length [m]	6.7	7.3	7.3	7.2	7.3	6.9						



Report Created: Wed 10 January 2024 15:16 GMT+10

[] Ranking at each section and finish

-:--- No data available at this section

NA No data available



Page 5/13



Horse/Jockey Name	Texas Fireball
Final Rank	4
Fastest Section Time (Section)	0:07.66 (Overall)
Top Speed [km/h] (Section)	67.7 (1000m)
Raco Stato	Finished



Race 2: BECOME A BRC MEMBER Maiden Handicap - 1110m



10 January 2024 - 14:50

Track Rating: Slow 7, Weather: Overcast, Rail Position: +5.5m

BRISBANE RACING CLUB

									Entire			
Section	Overall	1000m	800m	600m	400m	200m						
Section Times	1:05.42 [4] (0:07.66)	0:57.76 [5] (0:11.02)	0:46.74 [5] (0:11.69)	0:35.05 [7] (0:11.80)	0:23.25 [6] (0:11.38)	0:11.87 [5] (0:11.87)						
Average Speed [km/h]	51.9	66.0	63.7	62.5	64.0	60.7						
Top Speed [km/h]	62.9	67.7	66.4	63.6	64.8	64.6						
Avg. Dist. to Rail [m]	8.7	6.2	5.6	4.8	4.2	5.0						
Avg. Stride Freq. [Hz]	2.1	1.8	2.1	2.2	2.2	2.2						
Avg. Stride Length [m]	6.9	10.3	8.4	7.9	8.1	7.8						
5 - 51.9		5			63.7		62.5		5		4	- 40 CCCCCCCCCCCCCCCCCCCCCCCCCCCCCCCCCCC
1000m	900m	800	m :	700m	600m	500m	400m	300m	200m	100m	0m	
2 2.1 6.9 1.5 0.5		1.			8.4		7.9		8.1		7.8	9 Stride Length:

500m

600m

400m

300m

200m

Report Created: Wed 10 January 2024 15:16 GMT+10

900m

800m

700m

[] Ranking at each section and finish

-:--- No data available at this section

1000m

NA No data available



0m



Horse/Jockey Name	To Wish
Final Rank	5
Fastest Section Time (Section)	0:08.00 (Overall)
Top Speed [km/h] (Section)	68.4 (400m)
Race State	Finished



Race 2: BECOME A BRC MEMBER Maiden Handicap - 1110m

10 January 2024 - 14:50

BRISBANE RACING CLUB

Track Rating: Slow 7, Weather: Overcast, Rail Position: +5.5m Entire

Section	Overall	1000m	800m	600m	400m	200m						
Section Times	1:05.50 [5] (0:08.00)	0:57.50 [11] (0:11.00)	0:46.50 [10] (0:11.68)	0:34.82 [10] (0:11.90)	0:22.92 [10] (0:11.08)	0:11.84 [7] (0:11.84)						
Average Speed [km/h]	49.7	66.5	64.1	63.1	66.1	60.8						
Top Speed [km/h]	61.9	68.3	66.5	65.8	68.4	65.3						
Avg. Dist. to Rail [m]	13.5	7.4	7.2	7.4	7.0	9.2						
Avg. Stride Freq. [Hz]	2.2	2.4	2.3	2.3	2.4	2.3						
Avg. Stride Length [m]	6.2	7.6	7.7	7.6	7.7	7.3						
Section Rank 10 - 11 - 11 - 11 - 11 - 11 - 11 - 11 -		10			10		63.1		66.1		60.8	80 Average Speed [km
1000m	900m	800)m	700m	600m	500m	400m	300m	200m	100m	0m	
2.5 - 2.2 2.2		7	.6		7.7		7.6		7.7		7.3	8 6 4 2 0

500m

400m

300m

200m

Report Created: Wed 10 January 2024 15:16 GMT+10

900m

800m

700m

600m

[] Ranking at each section and finish

-:--- No data available at this section

1000m

NA No data available



0m

Page 7/13



Horse/Jockey Name	Caxton Lass
Final Rank	6
Fastest Section Time (Section)	0:07.67 (Overall)
Top Speed [km/h] (Section)	68.0 (800m)
Race State	Finished



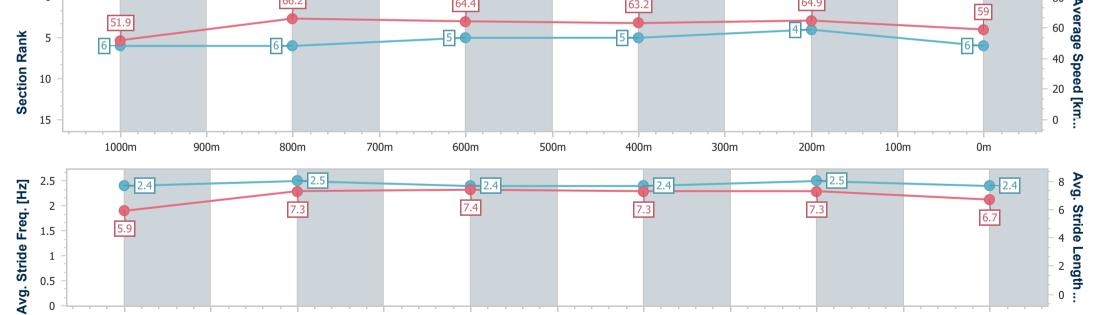
Race 2: BECOME A BRC MEMBER Maiden Handicap - 1110m

10 January 2024 - 14:50

BRISBANE RACING CLUB

Track Rating: Slow 7, Weather: Overcast, Rail Position: +5.5m

Section Times 1:05.59 [6] (0:07.67) 0:57.92 [6] (0:11.07) 0:46.85 [6] (0:11.56) 0:35.29 [5] (0:11.85) 0:23.44 [5] (0:11.19) 0:12.25 [4] (0:12.25) Average Speed [km/h] 51.9 66.2 64.4 63.2 64.9 59.0
Average Speed [km/h] 51.9 66.2 64.4 63.2 64.9 59.0
Top Speed [km/h] 64.8 67.9 68.0 65.0 66.4 62.7
Avg. Dist. to Rail [m] 12.9 8.7 6.9 6.7 6.2 8.3
Avg. Stride Freq. [Hz] 2.4 2.5 2.4 2.5 2.4
Avg. Stride Length [m] 5.9 7.3 7.4 7.3 6.7



500m

400m

300m

200m

Report Created: Wed 10 January 2024 15:16 GMT+10

900m

800m

700m

600m

Ranking at each section and finish []

No data available at this section -0----

1000m

No data available NA

0



0m

Page 8/13



Horse/Jockey Name	Dream Smart
Final Rank	7
Fastest Section Time (Section)	0:07.81 (Overall)
Top Speed [km/h] (Section)	67.1 (1000m)
Paca State	Finished



Race 2: BECOME A BRC MEMBER Maiden Handicap - 1110m



10 January 2024 - 14:50

Track Rating: Slow 7, Weather: Overcast, Rail Position: +5.5m

BRISBANE RACING CLUB

									Littie			
Section	Overall	1000m	800m	600m	400m	200m						
Section Times	1:05.61 [7] (0:07.81)	0:57.80 [8] (0:11.29)	0:46.51 [11] (0:11.83)	0:34.68 [11] (0:11.86)	0:22.82 [11] (0:11.22)	0:11.60 [10] (0:11.60)						
Average Speed [km/h]	50.7	64.8	63.4	63.4	65.3	62.0						
Top Speed [km/h]	60.8	67.1	65.5	64.5	66.6	65.2						
Avg. Dist. to Rail [m]	16.2	9.3	7.6	8.0	7.0	10.0						
vg. Stride Freq. [Hz]	2.2	2.2	2.2	2.2	2.2	2.2						
vg. Stride Length [m]	6.3	8.1	8.1	8.1	8.3	7.7						
5 - 50.7 10 - 15 - 1000m	900m	800		700m	600m	500m	400m	300m	10	100m	7	- 80 - 60 - 40 - 20 - 0
2 - 2.2 1.5 - 6.3 1 - 0.5 - 0			2.2	700111	2.2	300111	2.2	300111	200m	100111	0m 2.2 7.7	100 8 - 6 - 4 - 2 - 0
0 1000m	900m	800	nm	700m	600m	500m	400m	300m	200m	100m	0m	

Report Created: Wed 10 January 2024 15:16 GMT+10

[] Ranking at each section and finish

-:--- No data available at this section

NA No data available





Horse/Jockey Name	Sir Leonidas
Final Rank	8
Fastest Section Time (Section)	0:07.79 (Overall)
Top Speed [km/h] (Section)	68.0 (1000m)
Race State	Finished



Race 2: BECOME A BRC MEMBER Maiden Handicap - 1110m

10 January 2024 - 14:50

Track Rating: Slow 7, Weather: Overcast, Rail Position: +5.5m R

BRISBANE RACING CLUB

_													
	ection	Overall	1000m	800m	600m	400m	200m						
Section	on Times	1:05.72 [8] (0:07.79)	0:57.93 [7] (0:10.96)	0:46.97 [7] (0:11.62)	0:35.35 [6] (0:12.02)	0:23.33 [7] (0:11.42)	0:11.91 [9] (0:11.91)						
Average S	Speed [km/h]	50.9	66.6	64.2	62.3	64.0	60.3						
Top Sp	eed [km/h]	63.1	68.0	66.0	63.2	66.1	62.4						
Avg. Dist	t. to Rail [m]	9.6	7.1	7.0	7.4	6.0	6.0						
Avg. Stric	de Freq. [Hz]	2.1	2.4	2.3	2.2	2.3	2.2						
Avg. Strid	de Length [m]	6.7	7.8	7.8	7.7	7.8	7.6						
Section Rank 10 - 10 - 15 - 15 - 15 - 15 - 15 - 15 -	50.9		7	.6		64.2		7		9		60.3	80 Average Speed [km
	1000m	900m	800)m	700m	600m	500m	400m	300m	200m	100m	0m	
2.5 -	6.7			.8		7.8		2.2		7.8		7.6	Avg. Stride Length
-	1000m	900m	80	0m	700m	600m	500m	400m	300m	200m	100m	0m	

Report Created: Wed 10 January 2024 15:16 GMT+10

[] Ranking at each section and finish

-:--- No data available at this section

NA No data available



Page 10/13



Horse/Jockey Name	Prairie Legend
Final Rank	9
Fastest Section Time (Section)	0:07.89 (Overall)
Top Speed [km/h] (Section)	67.8 (1000m)
Race State	Finished

700m

600m



Doomben QLD Professional

Race 2: BECOME A BRC MEMBER Maiden Handicap - 1110m

10 January 2024 - 14:50

Track Rating: Slow 7, Weather: Overcast, Rail Position: +5.5m Entire

BRISBANE RACING CLUB

Section	Overall	1000m	800m	600m	400m	200m						
Section Times	1:05.78 [9] (0:07.89)	0:57.89 [10] (0:11.02)	0:46.87 [8] (0:11.71)	0:35.16 [8] (0:11.82)	0:23.34 [8] (0:11.32)	0:12.02 [8] (0:12.02)						
verage Speed [km/h]	50.3	66.3	63.5	63.0	64.1	60.0						
Top Speed [km/h]	60.6	67.8	65.7	64.5	66.1	62.3						
Avg. Dist. to Rail [m]	11.3	6.6	6.5	5.7	5.1	5.8						
Avg. Stride Freq. [Hz]	2.3	2.5	2.4	2.4	2.4	2.3						
vg. Stride Length [m]	6.2	7.5	7.5	7.4	7.5	7.3						
50.3		8			8		8		8		9	- 80 - 60 - 40 - - 20 - 0
1000m	900m	800	lm	700m	600m	500m	400m	300m	200m	100m	0m	
2.5 2 1.5 6.2 1 0.5 0		7	2.5		7.5		7.4		7.5		7.3	- 8 - 6 - 4 - 2 - 0

500m

400m

300m

200m

Report Created: Wed 10 January 2024 15:16 GMT+10

900m

800m

[] Ranking at each section and finish

-:--- No data available at this section

1000m

NA No data available



0m

Page 11/13



Horse/Jockey Name	Abracazam
Final Rank	10
Fastest Section Time (Section)	0:07.58 (Overall)
Top Speed [km/h] (Section)	68.7 (1000m)
Race State	Finished



110m

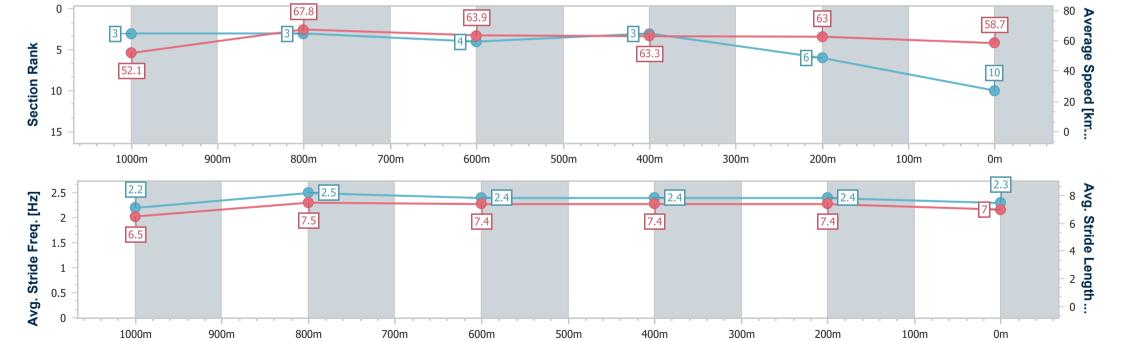
Race 2: BECOME A BRC MEMBER Maiden Handicap - 1110m

10 January 2024 - 14:50

BRISBANE RACING CLUB

Track Rating: Slow 7, Weather: Overcast, Rail Position: +5.5m

Section	Overall	1000m	800m	600m	400m	200m
Section Times	1:05.84 [10] (0:07.58)	0:58.26 [3] (0:10.84)	0:47.42 [3] (0:11.69)	0:35.73 [4] (0:11.87)	0:23.86 [3] (0:11.57)	0:12.29 [6] (0:12.29)
Average Speed [km/h]	52.1	67.8	63.9	63.3	63.0	58.7
Top Speed [km/h]	62.8	68.7	67.4	64.2	64.4	61.6
Avg. Dist. to Rail [m]	12.6	8.7	7.2	7.6	7.1	7.5
Avg. Stride Freq. [Hz]	2.2	2.5	2.4	2.4	2.4	2.3
Avg. Stride Length [m]	6.5	7.5	7.4	7.4	7.4	7.0



Report Created: Wed 10 January 2024 15:16 GMT+10

[] Ranking at each section and finish

-:--- No data available at this section

NA No data available



Page 12/13



Horse/Jockey Name	Enuff Stop It
Final Rank	11
Fastest Section Time (Section)	0:07.83 (Overall)
Top Speed [km/h] (Section)	66.7 (1000m)
Pace State	Finished



Race 2: BECOME A BRC MEMBER Maiden Handicap - 1110m



10 January 2024 - 14:50

Track Rating: Slow 7, Weather: Overcast, Rail Position: +5.5m

BRISBANE RACING CLUB

										20			
Section		Overall	1000m	800m	600m	400m	200m						
Section Time	es	1:06.99 [11] (0:07.83)	0:59.16 [9] (0:11.17)	0:47.99 [9] (0:11.64)	0:36.35 [9] (0:11.85)	0:24.50 [9] (0:11.77)	0:12.73 [11] (0:12.73)			·			
Average Speed	[km/h]	50.8	65.8	64.6	62.8	61.9	56.6						
Top Speed [kr	n/h]	62.9	66.7	65.6	63.5	63.2	61.1						
Avg. Dist. to Ra	il [m]	15.7	11.4	7.4	6.3	7.6	9.6						
Avg. Stride Fred	լ. [Hz]	2.1	2.3	2.2	2.2	2.2	2.1						
Avg. Stride Leng	jth [m]	6.6	7.6	7.9	7.8	7.9	7.5						
5 - 9			9			9		9		61.9		56.6	- 80 - 60 - 40 - 20
	L000m	900m	800)m	700m	600m	500m	400m	300m	200m	100m	0m	
2.5	2.1		7	2.3		7.9		7.8		7.9		2.1 7.5	8
1.5	6.6							7.0				[7.5]	- 6 - 4 - 2
	1000m	900m	80	0m	700m	600m	500m	400m	300m	200m	100m	0m	

Report Created: Wed 10 January 2024 15:16 GMT+10

[] Ranking at each section and finish

-:--- No data available at this section

NA No data available

