

Race 5: DOUBTLAND 1ST YEARLINGS ON OFFER @WIDDEN QTIS Three-Year-Old Maiden Plate - 1350m

10 January 2024 - 16:34



Track Rating: Soft 6, Weather: Overcast, Rail Position: +5.5m Entire

Section Field		;				Overall 1:21.61 (0:11.24)	1200m 1:10.37 (0:11.24)	1000m 0:59.13 (0:11.35)	800m 0:47.78 (0:11.98)	600m 0:35.80 (0:11.97)	400m 0:23.83 (0:11.48)	Last 600m 0:35.80	
Rank	TAE	Horse/Jockey	Barrier	Top Speed [km/h]	Fastest Section								Distance Travelled [m]
1	8	KING TARIK	9	65.8	0:11.11	1:21.61 [1]	1:10.15 [4]	0:59.04 [3]	0:47.52 [2]	0:35.53 [2]	0:23.77 [2]	0:35.53	
		Robbie Dolan		1200m	1200m	(0:11.46)	(0:11.11)	(0:11.52)	(0:11.99)	(0:11.76)	(0:11.42)		
2	6	FLYWHEEL	4	64.4	0:11.30	1:21.72 [2]	1:10.22 [5]	0:58.92 [6]	0:47.23 [5]	0:35.31 [5]	0:23.76 [3]	0:35.31	+4
		Damien Thornton		400m	1200m	(0:11.50)	(0:11.30)	(0:11.69)	(0:11.92)	(0:11.55)	(0:11.37)		
3	11	SHARP DAZZLER	2	64.6	0:11.39	1:21.93 [3]	1:10.41 [7]	0:59.02 [7]	0:47.19 [7]	0:35.09 [7]	0:23.57 [7]	0:35.09	+0
		Angela Jones		1200m	1200m	(0:11.52)	(0:11.39)	(0:11.83)	(0:12.10)	(0:11.52)	(0:11.68)		
4	15	LOST MY NIGHTIE	16	66.4	0:11.11	1:21.94 [4]	1:10.14 [13]	0:58.61 [12]	0:46.88 [11]	0:34.86 [10]	0:23.25 [9]	0:34.86	+5
		Georgina Cartwright		400m	400m	(0:11.80)	(0:11.53)	(0:11.73)	(0:12.02)	(0:11.61)	(0:11.11)		
5	20	EXSIDEE	8	65.0	0:11.27	1:22.08 [5]	1:10.40 [8]	0:59.13 [8]	0:47.43 [6]	0:35.41 [6]	0:24.01 [6]	0:35.41	+4
		Mark Du Plessis		1200m	1200m	(0:11.68)	(0:11.27)	(0:11.70)	(0:12.02)	(0:11.40)	(0:11.49)		
6	10	SCOTTISH LAIRD	23	64.1	0:11.38	1:22.12 [6]	1:10.37 [10]	0:58.85 [11]	0:47.12 [9]	0:35.07 [9]	0:23.48 [8]	0:35.07	+5
		Justin Huxtable		400m	400m	(0:11.75)	(0:11.52)	(0:11.73)	(0:12.05)	(0:11.59)	(0:11.38)		
7	5	DATINKA	5	65.7	0:11.30	1:22.15 [7]	1:10.36 [12]	0:59.06 [9]	0:47.25 [8]	0:35.10 [8]	0:23.20 [10]	0:35.10	+2
		James Orman		400m	1200m	(0:11.79)	(0:11.30)	(0:11.81)	(0:12.15)	(0:11.90)	(0:11.32)		
8	17	OPTIMUS MAXIMUS	6	65.3	0:11.24	1:22.22 [8]	1:10.98 [1]	0:59.57 [5]	0:47.86 [4]	0:35.83 [4]	0:24.22 [4]	0:35.83	+0
		Casey Waddell		1200m	Overall	(0:11.24)	(0:11.41)	(0:11.71)	(0:12.03)	(0:11.61)	(0:11.67)		
9	13	AUTORA	20	65.3	0:11.35	1:22.32 [9]	1:10.56 [11]	0:58.84 [14]	0:47.04 [12]	0:34.96 [12]	0:23.23 [12]	0:34.96	+7
		Michael Rodd		400m	400m	(0:11.76)	(0:11.72)	(0:11.80)	(0:12.08)	(0:11.73)	(0:11.35)		
10	21	SHEKINAH	12	65.1	0:11.24	1:22.40 [10]	1:10.38 [14]	0:58.95 [13]	0:47.06 [13]	0:35.02 [13]	0:23.24 [13]	0:35.02	+1
		Cejay Graham		400m	400m	(0:12.02)	(0:11.43)	(0:11.89)	(0:12.04)	(0:11.78)	(0:11.24)		

Did Not Finish: Zinotar (#12)

Scratched: Sweet Kisses (#23), Tapering (#18), On The Tightrope (#22), Born Fearless (#2), Captain Fenkel (#3), Crusader Razor (#4), Merchant Flyer (#9), Geraldine's Wish (#14), On The Veuve (#16)

Report Created: Wed 10 January 2024 17:02 GMT+ (Note: Timing is based on position data)

[] Ranking at each section and finish .:-..- No data available at this section

NA No data available

SCN Saddle cloth number

DNF Did not finishDNT Did not track



Page 1/19



Race 5: DOUBTLAND 1ST YEARLINGS ON OFFER @WIDDEN QTIS Three-Year-Old Maiden Plate - 1350m

10 January 2024 - 16:34



Track Rating: Soft 6, Weather: Overcast, Rail Position: +5.5m Entire

Section Field		S				Overall 1:21.61 (0:11.24)	1200m 1:10.37 (0:11.24)	1000m 0:59.13 (0:11.35)	800m 0:47.78 (0:11.98)	600m 0:35.80 (0:11.97)	400m 0:23.83 (0:11.48)	Last 600m 0:35.80	
Rank	TAB	Horse/Jockey	Barrier	Top Speed [km/h]	Fastest Section								Distance Travelled [m]
11	7	IRISH ACCOLADE	11	66.3	0:11.10	1:22.62 [11]	1:11.11 [6]	1:00.01 [4]	0:48.43 [3]	0:36.52 [3]	0:24.58 [5]	0:36.52	+2
		Andrew Mallyon		1200m	1200m	(0:11.51)	(0:11.10)	(0:11.58)	(0:11.91)	(0:11.94)	(0:11.80)		
12	1	BLOOD RED	1	64.2	0:11.44	1:23.39 [12]	1:11.66 [9]	1:00.22 [10]	0:48.38 [10]	0:36.28 [11]	0:24.36 [11]	0:36.28	-2
		Justin Stanley		1200m	1200m	(0:11.73)	(0:11.44)	(0:11.84)	(0:12.10)	(0:11.92)	(0:11.59)		
13	19	PARCHEMIN	14	67.8	0:11.04	1:23.74 [13]	1:12.30 [3]	1:01.26 [2]	0:49.91 [1]	0:37.93 [1]	0:25.96 [1]	0:37.93	-1
		Elione Chaves		1200m	1200m	(0:11.44)	(0:11.04)	(0:11.35)	(0:11.98)	(0:11.97)	(0:12.16)		

Did Not Finish: Zinotar (#12)

Scratched: Sweet Kisses (#23), Tapering (#18), On The Tightrope (#22), Born Fearless (#2), Captain Fenkel (#3), Crusader Razor (#4), Merchant Flyer (#9), Geraldine's Wish (#14), On The Veuve (#16)

Report Created: Wed 10 January 2024 17:02 GMT+ (Note: Timing is based on position data)

[] -:--.--NA Ranking at each section and finish No data available at this section

No data available

SCN Saddle cloth number

DNF DNT

Did not finish Did not track





Race 5: DOUBTLAND 1ST YEARLINGS ON OFFER @WIDDEN QTIS Three-Year-Old Maiden Plate - 1350m

10 January 2024 - 16:34



Track Rating: Soft 6, Weather: Overcast, Rail Position: +5.5m Entire

 Section
 200m
 Last 600m

 Field Times
 0:12.35 (0:12.35)
 0:35.80

Rank	TAB	Horse/Jockey	Barrier	Top Speed [km/h]	Fastest Section		Margin		Distance Travelled [m]
1	8	KING TARIK	9	65.8	0:11.11	0:12.35 [1]	1:21.61	0:35.53	
		Robbie Dolan		1200m	1200m	(0:12.35)			
2	6	FLYWHEEL	4	64.4	0:11.30	0:12.39 [2]	0.63L	0:35.31	+4
		Damien Thornton		400m	1200m	(0:12.39)			
3	11	SHARP DAZZLER	2	64.6	0:11.39	0:11.89 [9]	1.88L	0:35.09	+0
		Angela Jones		1200m	1200m	(0:11.89)			
4	15	LOST MY NIGHTIE	16	66.4	0:11.11	0:12.14 [5]	1.96L	0:34.86	+5
		Georgina Cartwright		400m	400m	(0:12.14)			
5	20	EXSIDEE	8	65.0	0:11.27	0:12.52 [3]	2.79L	0:35.41	+4
		Mark Du Plessis		1200m	1200m	(0:12.52)			
6	10	SCOTTISH LAIRD	23	64.1	0:11.38	0:12.10 [8]	2.99L	0:35.07	+5
		Justin Huxtable		400m	400m	(0:12.10)			
7	5	DATINKA	5	65.7	0:11.30	0:11.88 [10]	3.17L	0:35.10	+2
		James Orman		400m	1200m	(0:11.88)			
8	17	OPTIMUS MAXIMUS	6	65.3	0:11.24	0:12.55 [4]	3.57L	0:35.83	+0
		Casey Waddell		1200m	Overall	(0:12.55)			
9	13	AUTORA	20	65.3	0:11.35	0:11.88 [12]	4.18L	0:34.96	+7
		Michael Rodd		400m	400m	(0:11.88)			
10	21	SHEKINAH	12	65.1	0:11.24	0:12.00 [11]	4.63L	0:35.02	+1
		Cejay Graham		400m	400m	(0:12.00)			

Did Not Finish: Zinotar (#12)

Scratched: Sweet Kisses (#23), Tapering (#18), On The Tightrope (#22), Born Fearless (#2), Captain Fenkel (#3), Crusader Razor (#4), Merchant Flyer (#9), Geraldine's Wish (#14), On The Veuve (#16)

Report Created: Wed 10 January 2024 17:02 GMT+ (Note: Timing is based on position data)

[] Ranking at each section and finish

NA No data available at this section

SCN Saddle cloth number
DNF Did not finish
DNT Did not track



Page 3/19



Race 5: DOUBTLAND 1ST YEARLINGS ON OFFER @WIDDEN QTIS Three-Year-Old Maiden Plate - 1350m

10 January 2024 - 16:34



Track Rating: Soft 6, Weather: Overcast, Rail Position: +5.5m Entire

 Section
 200m
 Last 600m

 Field Times
 0:12.35 (0:12.35)
 0:35.80

Rank	TAB	Horse/Jockey	Barrier	Top Speed [km/h]	Fastest Section		Margin		Distance Travelled [m]
11	7	IRISH ACCOLADE	11	66.3	0:11.10	0:12.78 [6]	5.94L	0:36.52	+2
		Andrew Mallyon		1200m	1200m	(0:12.78)			
12	1	BLOOD RED	1	64.2	0:11.44	0:12.77 [13]	10.5L	0:36.28	-2
		Justin Stanley		1200m	1200m	(0:12.77)			
13	19	PARCHEMIN	14	67.8	0:11.04	0:13.80 [7]	12.55L	0:37.93	-1
		Elione Chaves		1200m	1200m	(0:13.80)			

Did Not Finish: Zinotar (#12)

Scratched: Sweet Kisses (#23), Tapering (#18), On The Tightrope (#22), Born Fearless (#2), Captain Fenkel (#3), Crusader Razor (#4), Merchant Flyer (#9), Geraldine's Wish (#14), On The Veuve (#16)

Report Created: Wed 10 January 2024 17:02 GMT+ (Note: Timing is based on position data)

[] Rank -:--- No da

NA

Ranking at each section and finish No data available at this section No data available SCN Saddle cloth number
DNF Did not finish
DNT Did not track





Horse/Jockey Name	King Tarik
Final Rank	1
Fastest Section Time (Section)	0:11.11 (1200m)
Top Speed [km/h] (Section)	65.8 (1200m)
Race State	Finished



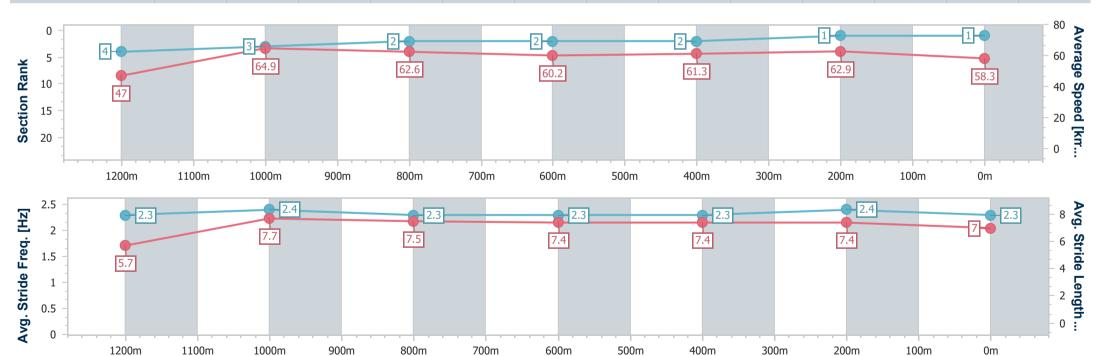
Race 5: DOUBTLAND 1ST YEARLINGS ON OFFER @WIDDEN QTIS Three-Year-Old Maiden Plate - 1350m

BRISBANE

10 January 2024 - 16:34

Track Rating: Soft 6, Weather: Overcast, Rail Position: +5.5m Entire $\frac{\overline{R\ A\ C\ I\ N\ G\ C\ L\ U\ B}}{\overline{R\ A\ C\ I\ N\ G\ C\ L\ U\ B}}$

Section	Overall	1200m	1000m	800m	600m	400m	200m	
Section Times	1:21.61 [1] (0:11.46)	1:10.15 [4] (0:11.11)	0:59.04 [3] (0:11.52)	0:47.52 [2] (0:11.99)	0:35.53 [2] (0:11.76)	0:23.77 [2] (0:11.42)	0:12.35 [1] (0:12.35)	
Average Speed [km/h]	47.0	64.9	62.6	60.2	61.3	62.9	58.3	
Top Speed [km/h]	64.3	65.8	64.2	61.9	62.0	64.5	62.1	
Avg. Dist. to Rail [m]	8.6	3.1	0.4	0.6	0.3	0.3	0.7	
Avg. Stride Freq. [Hz]	2.3	2.4	2.3	2.3	2.3	2.4	2.3	
Avg. Stride Length [m]	5.7	7.7	7.5	7.4	7.4	7.4	7.0	



Report Created: Wed 10 January 2024 17:02 GMT+10

[] Ranking at each section and finish

No data available at this section -0----

NA No data available



Page 5/19



Horse/Jockey Name Flywheel Final Rank 2 Fastest Section Time (Section) 0:11.30 (1200m) Top Speed [km/h] (Section) 64.4 (400m) Race State Finished



Doomben QLD Professional

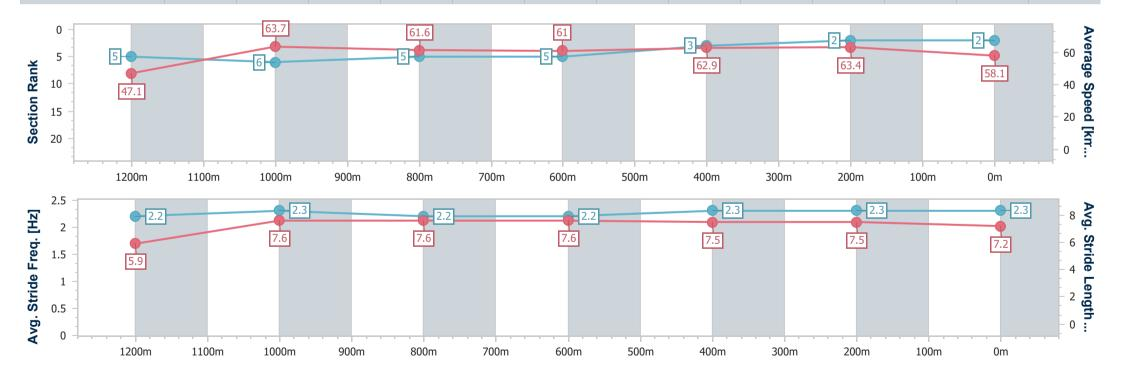
Race 5: DOUBTLAND 1ST YEARLINGS ON OFFER @WIDDEN QTIS Three-Year-Old Maiden Plate - 1350m



10 January 2024 - 16:34

Track Rating: Soft 6, Weather: Overcast, Rail Position: +5.5m Entire $\frac{\overline{R\ A\ C\ I\ N\ G\ C\ L\ U\ B}}{\overline{R\ A\ C\ I\ N\ G\ C\ L\ U\ B}}$

Section	Overall	1200m	1000m	800m	600m	400m	200m		
Section Times	1:21.72 [2] (0:11.50)	1:10.22 [5] (0:11.30)	0:58.92 [6] (0:11.69)	0:47.23 [5] (0:11.92)	0:35.31 [5] (0:11.55)	0:23.76 [3] (0:11.37)	0:12.39 [2] (0:12.39)		
Average Speed [km/h]	47.1	63.7	61.6	61.0	62.9	63.4	58.1		
Top Speed [km/h]	62.9	64.3	64.0	62.6	64.1	64.4	62.3		
Avg. Dist. to Rail [m]	3.3	1.7	1.1	1.2	1.7	1.7	2.9		
Avg. Stride Freq. [Hz]	2.2	2.3	2.2	2.2	2.3	2.3	2.3		
Ava. Stride Lenath [m]	5.9	7.6	7.6	7.6	7.5	7.5	7.2		



Report Created: Wed 10 January 2024 17:02 GMT+10

[] Ranking at each section and finish

-:--- No data available at this section

NA No data available



Page 6/19



Avg. Stride Length [m]

5.8

7.5

Horse/Jockey Name	Sharp Dazzler
Final Rank	3
Fastest Section Time (Section)	0:11.39 (1200m)
Top Speed [km/h] (Section)	64.6 (1200m)
Race State	Finished

7.4

7.2

7.3



7.2

Doomben QLD Professional

Race 5: DOUBTLAND 1ST YEARLINGS ON OFFER @WIDDEN QTIS Three-Year-Old Maiden Plate - 1350m

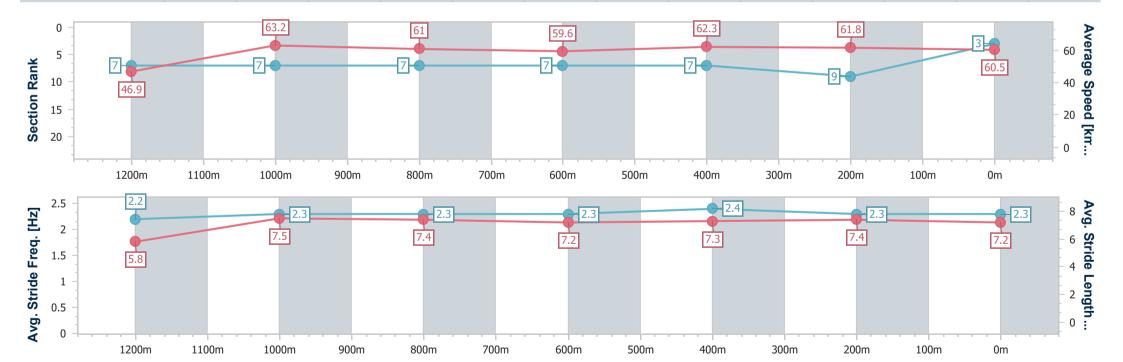


10 January 2024 - 16:34

Track Rating: Soft 6, Weather: Overcast, Rail Position: +5.5m Entire $\frac{\overline{R\ A\ C\ I\ N\ G\ C\ L\ U\ B}}{\overline{R\ A\ C\ I\ N\ G\ C\ L\ U\ B}}$

Section	Overall	1200m	1000m	800m	600m	400m	200m
Section Times	1:21.93 [3] (0:11.52)	1:10.41 [7] (0:11.39)	0:59.02 [7] (0:11.83)	0:47.19 [7] (0:12.10)	0:35.09 [7] (0:11.52)	0:23.57 [7] (0:11.68)	0:11.89 [9] (0:11.89)
Average Speed [km/h]	46.9	63.2	61.0	59.6	62.3	61.8	60.5
Top Speed [km/h]	62.1	64.6	62.2	61.0	63.7	63.5	62.2
Avg. Dist. to Rail [m]	2.6	0.9	0.6	0.2	0.4	0.6	1.4
Avg. Stride Freq. [Hz]	2.2	2.3	2.3	2.3	2.4	2.3	2.3

7.4



Report Created: Wed 10 January 2024 17:02 GMT+10

[] Ranking at each section and finish

-:--- No data available at this section

NA No data available



Page 7/19



Horse/Jockey Name	Lost My Nightie
Final Rank	4
Fastest Section Time (Section)	0:11.11 (400m)
Top Speed [km/h] (Section)	66.4 (400m)
Race State	Finished



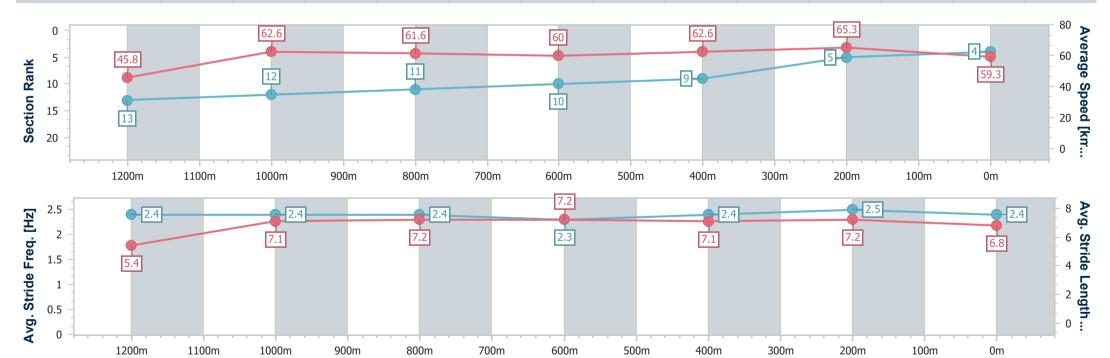
Race 5: DOUBTLAND 1ST YEARLINGS ON OFFER @WIDDEN QTIS Three-Year-Old Maiden Plate - 1350m



10 January 2024 - 16:34

Track Rating: Soft 6, Weather: Overcast, Rail Position: +5.5m Entire $\frac{\overline{R\ A\ C\ I\ N\ G\ C\ L\ U\ B}}{\overline{R\ A\ C\ I\ N\ G\ C\ L\ U\ B}}$

Section	Overall	1200m	1000m	800m	600m	400m	200m		
Section Times	1:21.94 [4] (0:11.80)	1:10.14 [13] (0:11.53)	0:58.61 [12] (0:11.73)	0:46.88 [11] (0:12.02)	0:34.86 [10] (0:11.61)	0:23.25 [9] (0:11.11)	0:12.14 [5] (0:12.14)		
Average Speed [km/h]	45.8	62.6	61.6	60.0	62.6	65.3	59.3		
Top Speed [km/h]	61.8	63.2	63.5	60.9	64.5	66.4	63.4		
Avg. Dist. to Rail [m]	11.0	3.1	1.5	1.0	1.8	3.0	4.7		
Avg. Stride Freq. [Hz]	2.4	2.4	2.4	2.3	2.4	2.5	2.4		
Avg. Stride Length [m]	5.4	7.1	7.2	7.2	7.1	7.2	6.8		



Report Created: Wed 10 January 2024 17:02 GMT+10

[] Ranking at each section and finish

-:--- No data available at this section

NA No data available



Page 8/19



Horse/Jockey Name	Exsidee
Final Rank	5
Fastest Section Time (Section)	0:11.27 (1200m)
Top Speed [km/h] (Section)	65.0 (1200m)
Race State	Finished



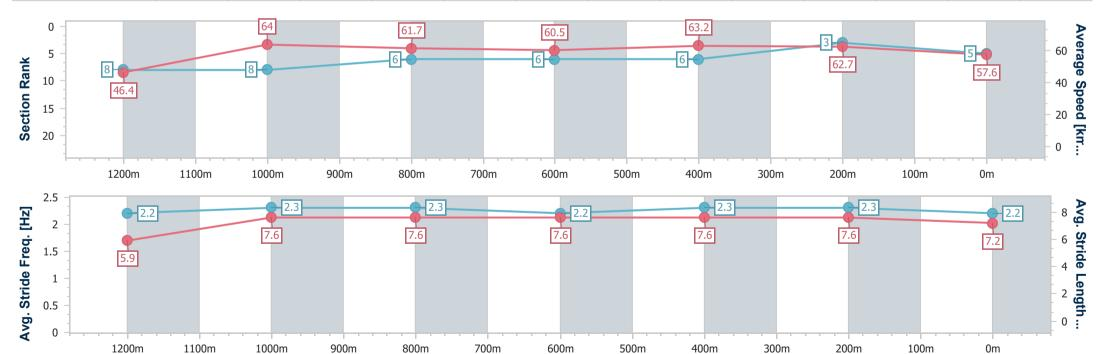
Race 5: DOUBTLAND 1ST YEARLINGS ON OFFER @WIDDEN QTIS Three-Year-Old Maiden Plate - 1350m

10 January 2024 - 16:34



Track Rating: Soft 6, Weather: Overcast, Rail Position: +5.5m Entire $\frac{\overline{R\ A\ C\ I\ N\ G\ C\ L\ U\ B}}{\overline{R\ A\ C\ I\ N\ G\ C\ L\ U\ B}}$

Section	Overall	1200m	1000m	800m	600m	400m	200m			
Section Times	1:22.08 [5] (0:11.68)	1:10.40 [8] (0:11.27)	0:59.13 [8] (0:11.70)	0:47.43 [6] (0:12.02)	0:35.41 [6] (0:11.40)	0:24.01 [6] (0:11.49)	0:12.52 [3] (0:12.52)			
Average Speed [km/h]	46.4	64.0	61.7	60.5	63.2	62.7	57.6			
Top Speed [km/h]	63.9	65.0	62.8	61.9	64.3	64.1	60.8			
Avg. Dist. to Rail [m]	7.2	3.0	2.6	1.5	0.5	1.8	2.8			
Avg. Stride Freq. [Hz]	2.2	2.3	2.3	2.2	2.3	2.3	2.2			
Avg. Stride Length [m]	5.9	7.6	7.6	7.6	7.6	7.6	7.2			



Report Created: Wed 10 January 2024 17:02 GMT+10

[] Ranking at each section and finish

-:--- No data available at this section

NA No data available



Page 9/19



Horse/Jockey Name	Scottish Laird
Final Rank	6
Fastest Section Time (Section)	0:11.38 (400m)
Top Speed [km/h] (Section)	64.1 (400m)
Race State	Finished



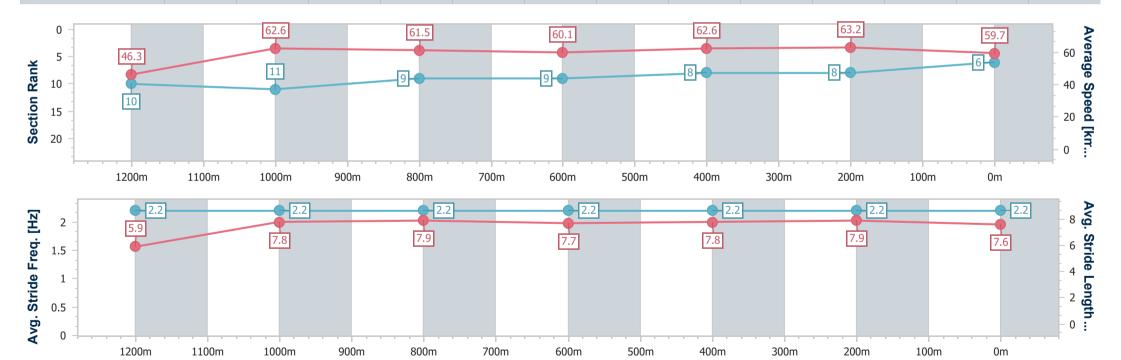
Race 5: DOUBTLAND 1ST YEARLINGS ON OFFER @WIDDEN QTIS Three-Year-Old Maiden Plate - 1350m

024 - 16:34 B R I S B A N E

10 January 2024 - 16:34

Track Rating: Soft 6, Weather: Overcast, Rail Position: +5.5m Entire $\frac{R \ A \ C \ I \ N \ G \ C \ L \ U \ B}{R \ A \ C \ I \ N \ G \ C \ L \ U \ B}$

Section	Overall	1200m	1000m	800m	600m	400m	200m			
Section Times	1:22.12 [6] (0:11.75)	1:10.37 [10] (0:11.52)	0:58.85 [11] (0:11.73)	0:47.12 [9] (0:12.05)	0:35.07 [9] (0:11.59)	0:23.48 [8] (0:11.38)	0:12.10 [8] (0:12.10)			
Average Speed [km/h]	46.3	62.6	61.5	60.1	62.6	63.2	59.7			
Top Speed [km/h]	60.6	63.3	63.0	60.9	63.5	64.1	62.4			
Avg. Dist. to Rail [m]	13.7	4.1	1.6	1.5	1.0	1.6	1.7			
Avg. Stride Freq. [Hz]	2.2	2.2	2.2	2.2	2.2	2.2	2.2			
Avg. Stride Length [m]	5.9	7.8	7.9	7.7	7.8	7.9	7.6			



Report Created: Wed 10 January 2024 17:02 GMT+10

[] Ranking at each section and finish

-:--- No data available at this section

NA No data available



Page 10/19



Horse/Jockey Name	Datinka
Final Rank	7
Fastest Section Time (Section)	0:11.30 (1200m)
Top Speed [km/h] (Section)	65.7 (400m)
Race State	Finished



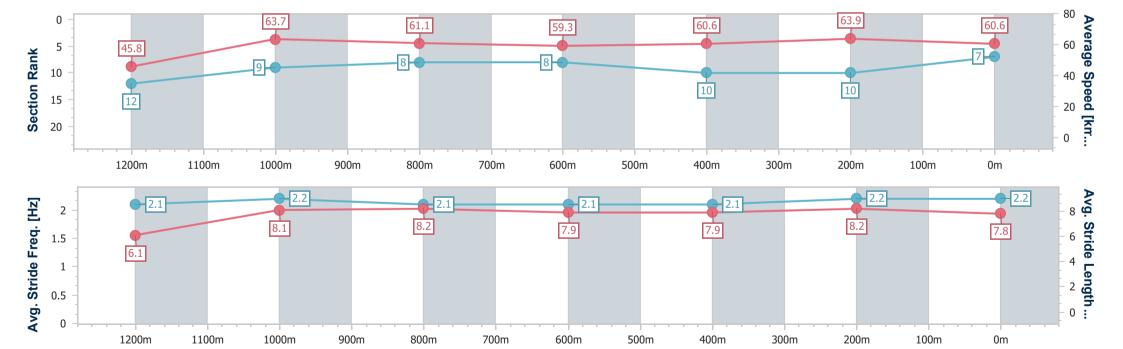
Race 5: DOUBTLAND 1ST YEARLINGS ON OFFER @WIDDEN QTIS Three-Year-Old Maiden Plate - 1350m

2024 - 16:34 B R I S B A N E

10 January 2024 - 16:34

Track Rating: Soft 6, Weather: Overcast, Rail Position: +5.5m Entire

Section	Overall	1200m	1000m	800m	600m	400m	200m			
Section Times	1:22.15 [7] (0:11.79)	1:10.36 [12] (0:11.30)	0:59.06 [9] (0:11.81)	0:47.25 [8] (0:12.15)	0:35.10 [8] (0:11.90)	0:23.20 [10] (0:11.32)	0:11.88 [10] (0:11.88)			
Average Speed [km/h]	45.8	63.7	61.1	59.3	60.6	63.9	60.6			
Top Speed [km/h]	63.1	64.8	62.7	60.2	61.7	65.7	63.9			
Avg. Dist. to Rail [m]	4.3	1.4	1.0	0.8	0.3	2.5	5.1			
Avg. Stride Freq. [Hz]	2.1	2.2	2.1	2.1	2.1	2.2	2.2			
Avg. Stride Length [m]	6.1	8.1	8.2	7.9	7.9	8.2	7.8			



Report Created: Wed 10 January 2024 17:02 GMT+10

[] Ranking at each section and finish

-:--- No data available at this section

NA No data available



Page 11/19



Horse/Jockey Name	Optimus Maximus
Final Rank	8
Fastest Section Time (Section)	0:11.24 (Overall)
Top Speed [km/h] (Section)	65.3 (1200m)
Race State	Finished



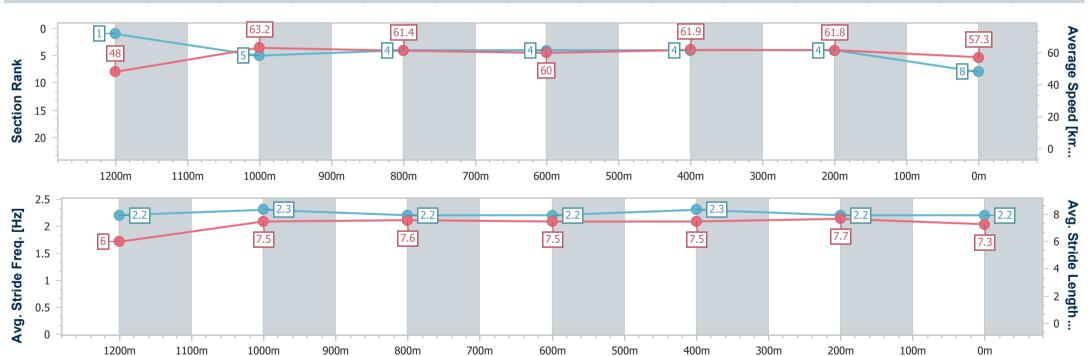
Race 5: DOUBTLAND 1ST YEARLINGS ON OFFER @WIDDEN QTIS Three-Year-Old Maiden Plate - 1350m

BRISBANE

10 January 2024 - 16:34

Track Rating: Soft 6, Weather: Overcast, Rail Position: +5.5m Entire $\frac{\overline{R\ A\ C\ I\ N\ G\ C\ L\ U\ B}}{\overline{R\ A\ C\ I\ N\ G\ C\ L\ U\ B}}$

Section	Overall	1200m	1000m	800m	600m	400m	200m			
Section Times	1:22.22 [8] (0:11.24)	1:10.98 [1] (0:11.41)	0:59.57 [5] (0:11.71)	0:47.86 [4] (0:12.03)	0:35.83 [4] (0:11.61)	0:24.22 [4] (0:11.67)	0:12.55 [4] (0:12.55)			
Average Speed [km/h]	48.0	63.2	61.4	60.0	61.9	61.8	57.3			
Top Speed [km/h]	64.4	65.3	62.6	61.9	62.5	63.0	59.2			
Avg. Dist. to Rail [m]	5.3	1.1	0.5	0.6	0.4	0.7	0.2			
Avg. Stride Freq. [Hz]	2.2	2.3	2.2	2.2	2.3	2.2	2.2			
Avg. Stride Length [m]	6.0	7.5	7.6	7.5	7.5	7.7	7.3			



Report Created: Wed 10 January 2024 17:02 GMT+10

[] Ranking at each section and finish

-:--- No data available at this section

NA No data available



Page 12/19



Horse/Jockey Name	Autora
Final Rank	9
Fastest Section Time (Section)	0:11.35 (400m)
Top Speed [km/h] (Section)	65.3 (400m)
Race State	Finished



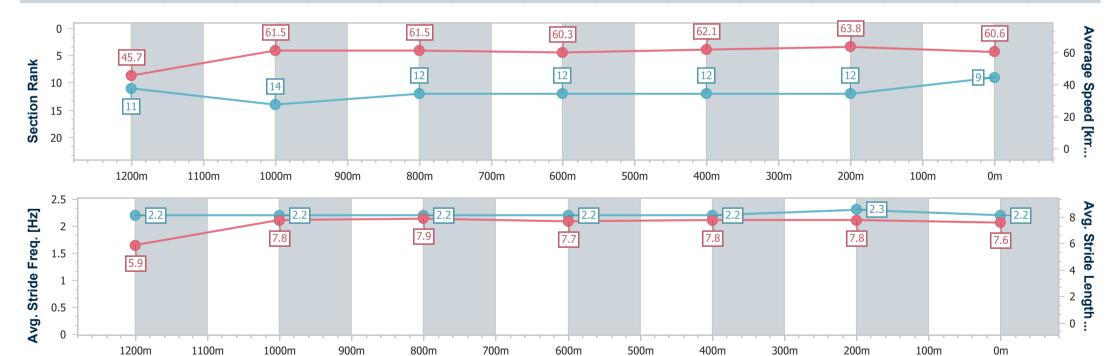
Race 5: DOUBTLAND 1ST YEARLINGS ON OFFER @WIDDEN QTIS Three-Year-Old Maiden Plate - 1350m

BRISBANE

10 January 2024 - 16:34

Track Rating: Soft 6, Weather: Overcast, Rail Position: +5.5m Entire $\frac{\overline{R\ A\ C\ I\ N\ G\ C\ L\ U\ B}}{\overline{R\ A\ C\ I\ N\ G\ C\ L\ U\ B}}$

Section	Overall	1200m	1000m	800m	600m	400m	200m
Section Times	1:22.32 [9] (0:11.76)	1:10.56 [11] (0:11.72)	0:58.84 [14] (0:11.80)	0:47.04 [12] (0:12.08)	0:34.96 [12] (0:11.73)	0:23.23 [12] (0:11.35)	0:11.88 [12] (0:11.88)
Average Speed [km/h]	45.7	61.5	61.5	60.3	62.1	63.8	60.6
Top Speed [km/h]	60.4	62.3	63.0	62.5	63.4	65.3	63.7
Avg. Dist. to Rail [m]	11.5	3.8	1.9	2.2	1.9	3.9	7.2
Avg. Stride Freq. [Hz]	2.2	2.2	2.2	2.2	2.2	2.3	2.2
Avg. Stride Length [m]	5.9	7.8	7.9	7.7	7.8	7.8	7.6



Report Created: Wed 10 January 2024 17:02 GMT+10

[] Ranking at each section and finish

-:--- No data available at this section

NA No data available



Page 13/19



Horse/Jockey Name	Shekinah
Final Rank	10
Fastest Section Time (Section)	0:11.24 (400m)
Top Speed [km/h] (Section)	65.1 (400m)
Race State	Finished



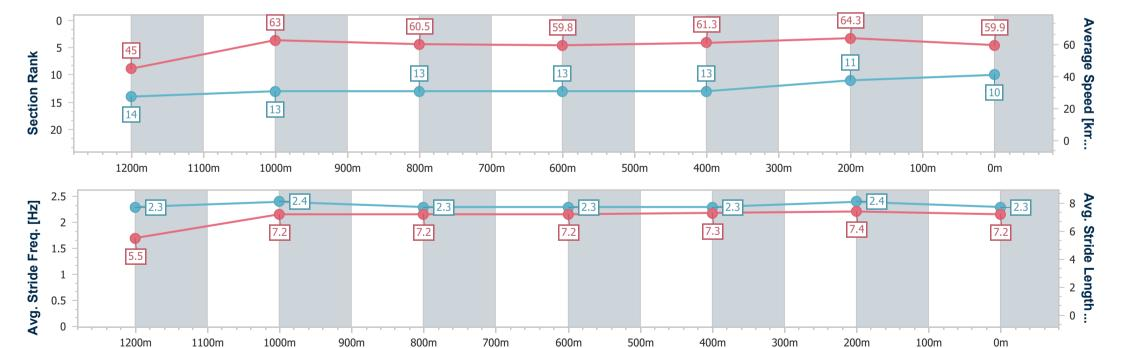
Race 5: DOUBTLAND 1ST YEARLINGS ON OFFER @WIDDEN QTIS Three-Year-Old Maiden Plate - 1350m

BRISBANE

10 January 2024 - 16:34

Track Rating: Soft 6, Weather: Overcast, Rail Position: +5.5m Entire $\frac{\overline{R\ A\ C\ I\ N\ G\ C\ L\ U\ B}}{\overline{R\ A\ C\ I\ N\ G\ C\ L\ U\ B}}$

Section	Overall	1200m	1000m	800m	600m	400m	200m
Section Times	1:22.40 [10] (0:12.02)	1:10.38 [14] (0:11.43)	0:58.95 [13] (0:11.89)	0:47.06 [13] (0:12.04)	0:35.02 [13] (0:11.78)	0:23.24 [13] (0:11.24)	0:12.00 [11] (0:12.00)
Average Speed [km/h]	45.0	63.0	60.5	59.8	61.3	64.3	59.9
Top Speed [km/h]	61.1	64.3	62.2	60.9	63.2	65.1	63.5
Avg. Dist. to Rail [m]	8.5	1.2	0.4	0.2	0.4	0.6	3.0
Avg. Stride Freq. [Hz]	2.3	2.4	2.3	2.3	2.3	2.4	2.3
Avg. Stride Length [m]	5.5	7.2	7.2	7.2	7.3	7.4	7.2



Report Created: Wed 10 January 2024 17:02 GMT+10

[] Ranking at each section and finish

-:--- No data available at this section

NA No data available



Page 14/19



Horse/Jockey Name	Irish Accolade
Final Rank	11
Fastest Section Time (Section)	0:11.10 (1200m)
Top Speed [km/h] (Section)	66.3 (1200m)
Race State	Finished



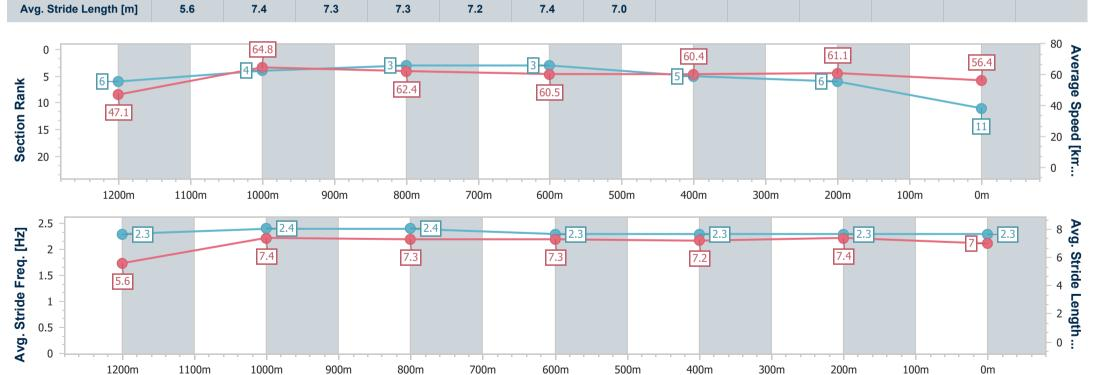
Race 5: DOUBTLAND 1ST YEARLINGS ON OFFER @WIDDEN QTIS Three-Year-Old Maiden Plate - 1350m



10 January 2024 - 16:34

Track Rating: Soft 6, Weather: Overcast, Rail Position: +5.5m Entire $\frac{\overline{R \ A \ C \ I \ N \ G \ C \ L \ U \ B}}{\overline{R \ A \ C \ I \ N \ G \ C \ L \ U \ B}}$

Section	Overall	1200m	1000m	800m	600m	400m	200m		
Section Times	1:22.62 [11] (0:11.51)	1:11.11 [6] (0:11.10)	1:00.01 [4] (0:11.58)	0:48.43 [3] (0:11.91)	0:36.52 [3] (0:11.94)	0:24.58 [5] (0:11.80)	0:12.78 [6] (0:12.78)		
Average Speed [km/h]	47.1	64.8	62.4	60.5	60.4	61.1	56.4		
Top Speed [km/h]	63.1	66.3	64.4	61.8	61.5	62.1	59.9		
Avg. Dist. to Rail [m]	9.9	6.4	1.5	0.8	0.6	0.6	0.4		
Avg. Stride Freq. [Hz]	2.3	2.4	2.4	2.3	2.3	2.3	2.3		
Avg. Stride Length [m]	5.6	7.4	7.3	7.3	7.2	7.4	7.0		



Report Created: Wed 10 January 2024 17:02 GMT+10

[] Ranking at each section and finish

-:--- No data available at this section

NA No data available



Page 15/19



Horse/Jockey Name Final Rank 12 Fastest Section Time (Section) Top Speed [km/h] (Section) Race State Blood Red 0:11.44 (1200m) 64.2 (1200m) Finished



Doomben QLD Professional

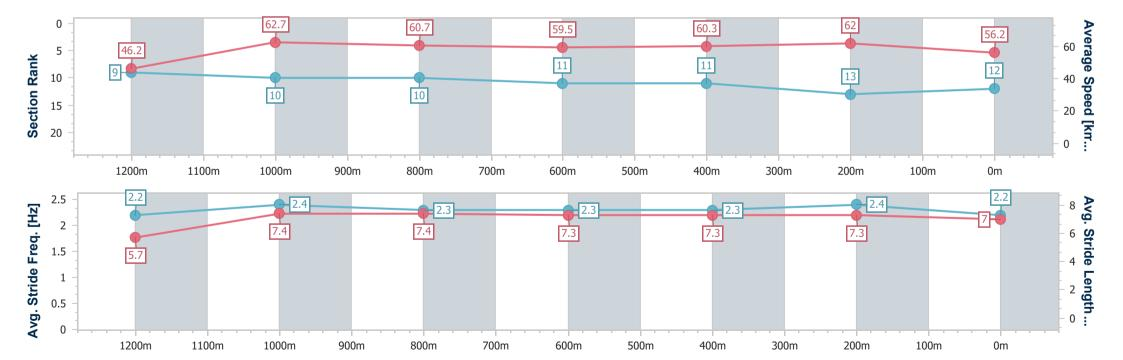
Race 5: DOUBTLAND 1ST YEARLINGS ON OFFER @WIDDEN QTIS Three-Year-Old Maiden Plate - 1350m

BRISBANE

10 January 2024 - 16:34

Track Rating: Soft 6, Weather: Overcast, Rail Position: +5.5m Entire $\frac{\overline{R\ A\ C\ I\ N\ G\ C\ L\ U\ B}}{\overline{R\ A\ C\ I\ N\ G\ C\ L\ U\ B}}$

Section	Overall	1200m	1000m	800m	600m	400m	200m			
Section Times	1:23.39 [12] (0:11.73)	1:11.66 [9] (0:11.44)	1:00.22 [10] (0:11.84)	0:48.38 [10] (0:12.10)	0:36.28 [11] (0:11.92)	0:24.36 [11] (0:11.59)	0:12.77 [13] (0:12.77)			
Average Speed [km/h]	46.2	62.7	60.7	59.5	60.3	62.0	56.2			
Top Speed [km/h]	61.9	64.2	62.2	60.0	61.5	63.1	62.2			
Avg. Dist. to Rail [m]	3.5	0.7	0.4	0.3	0.6	1.1	0.8			
Avg. Stride Freq. [Hz]	2.2	2.4	2.3	2.3	2.3	2.4	2.2			
Avg. Stride Length [m]	5.7	7.4	7.4	7.3	7.3	7.3	7.0			



Report Created: Wed 10 January 2024 17:02 GMT+10

[] Ranking at each section and finish

-:--- No data available at this section

NA No data available



Page 16/19



Horse/Jockey Name Parchemin 13 **Final Rank** 0:11.04 (1200m) Fastest Section Time (Section) Top Speed [km/h] (Section) 67.8 (1200m) Race State Finished



Doomben QLD Professional

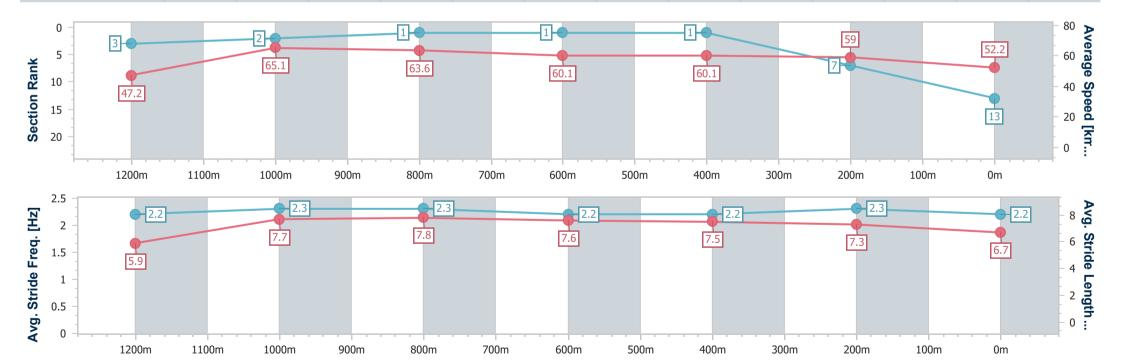
Race 5: DOUBTLAND 1ST YEARLINGS ON OFFER @WIDDEN QTIS Three-Year-Old Maiden Plate - 1350m

BRISBANE

10 January 2024 - 16:34

Track Rating: Soft 6, Weather: Overcast, Rail Position: +5.5m Entire $\frac{\overline{R\ A\ C\ I\ N\ G\ C\ L\ U\ B}}{\overline{R\ A\ C\ I\ N\ G\ C\ L\ U\ B}}$

Section	Overall	1200m	1000m	800m	600m	400m	200m	
Section Times	1:23.74 [13] (0:11.44)	1:12.30 [3] (0:11.04)	1:01.26 [2] (0:11.35)	0:49.91 [1] (0:11.98)	0:37.93 [1] (0:11.97)	0:25.96 [1] (0:12.16)	0:13.80 [7] (0:13.80)	
Average Speed [km/h]	47.2	65.1	63.6	60.1	60.1	59.0	52.2	
Top Speed [km/h]	67.6	67.8	66.3	61.0	60.6	60.2	56.9	
Avg. Dist. to Rail [m]	11.0	6.1	2.8	0.4	0.7	1.1	1.9	
Avg. Stride Freq. [Hz]	2.2	2.3	2.3	2.2	2.2	2.3	2.2	
Avg. Stride Length [m]	5.9	7.7	7.8	7.6	7.5	7.3	6.7	



Report Created: Wed 10 January 2024 17:02 GMT+10

[] Ranking at each section and finish

No data available at this section -:----

NA No data available



Page 17/19



Horse/Jockey Name	Zinotar
Final Rank	2147483647
Fastest Section Time (Section)	0:10.71 (1200m)
Top Speed [km/h] (Section)	69.0 (1200m)
Race State	DidNotFinish



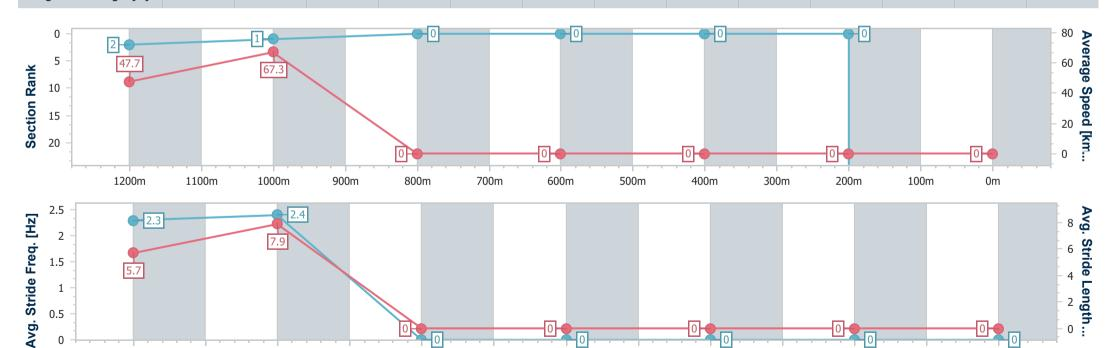
Race 5: DOUBTLAND 1ST YEARLINGS ON OFFER @WIDDEN QTIS Three-Year-Old Maiden Plate - 1350m

BRISBANE

10 January 2024 - 16:34

Track Rating: Soft 6, Weather: Overcast, Rail Position: +5.5m Entire $\frac{\overline{R\ A\ C\ I\ N\ G\ C\ L\ U\ B}}{\overline{R\ A\ C\ I\ N\ G\ C\ L\ U\ B}}$

Section	Overall	1200m	1000m	800m	600m	400m	200m
Section Times	0:00.00 [2147483647] (0:11.31)	0:00.00 [2] (0:10.71)	-:	-;,	-:,	-:	-:
Average Speed [km/h]	47.7	67.3	0.0	0.0	0.0	0.0	0.0
Top Speed [km/h]	67.4	69.0					
Avg. Dist. to Rail [m]	5.9	5.1	0.0	0.0	0.0	0.0	0.0
Avg. Stride Freq. [Hz]	2.3	2.4					
Avg. Stride Length [m]	5.7	7.9			,-	,-	,-



600m

500m

400m

300m

200m

Report Created: Wed 10 January 2024 17:02 GMT+10

1100m

1000m

900m

800m

700m

Page 18/19

[] Ranking at each section and finish
-:--- No data available at this section

1200m

NA No data available



0m

100m

Report Created: Wed 10 January 2024 17:02 GMT+10

Page 19/19

[] Ranking at each section and finish

-:--- No data available at this section

NA No data available

