

Ipswich QLD Professional

Race 7: SIRROMET Class 2 Plate - 1100m

18 January 2024 - 17:31



Track Rating: Soft 5, Weather: Overcast, Rail Position: +8m Entire

| Section Field | | 3 | | | | Overall 1:04.36 (0:08.22) | 1000m 0:56.14 (0:10.79) | 800m 0:45.35 (0:10.83) | 600m 0:34.52 (0:11.18) | 400m 0:23.34 (0:11.45) | 200m 0:11.89 (0:11.89) | | Last 600m 0:34.52 | |
|------------------|-----|---------------------|---------|---------------------|--------------------|---------------------------------|-------------------------------|------------------------------|------------------------------|------------------------------|------------------------------|---------|----------------------|---------------------------|
| Rank | TAE | B Horse/Jockey | Barrier | Top Speed [km/h] | Fastest Section | | | | | | | Margin | | Distance Travelled [m] |
| 1 | 4 | RAINBOW CONNECTION | 2 | 67.6 | 0:08.47 | 1:04.36 [1] | 0:55.89 [5] | 0:45.15 [3] | 0:34.17 [3] | 0:23.11 [3] | 0:11.89 [1] | 1:04.36 | 0:34.17 | |
| | | Brodie Loy | | 1000m | Overall | (0:08.47) | (0:10.74) | (0:10.98) | (0:11.06) | (0:11.22) | (0:11.89) | | | |
| 2 | 12 | SHE'S A ROGUE | 13 | 69.0 | 0:08.22 | 1:04.58 [2] | 0:56.36 [1] | 0:45.57 [1] | 0:34.74 [1] | 0:23.56 [1] | 0:12.02 [2] | 1.3L | 0:34.74 | +0 |
| | | Tahlia Fenlon | | 1000m | Overall | (0:08.22) | (0:10.79) | (0:10.83) | (0:11.18) | (0:11.54) | (0:12.02) | | | |
| 3 | 14 | BALTRAY | 16 | 67.5 | 0:08.67 | 1:04.80 [3] | 0:56.13 [7] | 0:45.16 [7] | 0:34.02 [7] | 0:23.08 [6] | 0:11.69 [3] | 2.6L | 0:34.02 | +4 |
| | | Georgina Cartwright | | 1000m | Overall | (0:08.67) | (0:10.97) | (0:11.14) | (0:10.94) | (0:11.39) | (0:11.69) | | | |
| 4 | 10 | SMILE UPON A STAR | 5 | 66.3 | 0:08.72 | 1:05.35 [4] | 0:56.63 [8] | 0:45.65 [8] | 0:34.52 [8] | 0:23.32 [8] | 0:11.95 [7] | 5.6L | 0:34.52 | +3 |
| | | Elione Chaves | | 1000m | Overall | (0:08.72) | (0:10.98) | (0:11.13) | (0:11.20) | (0:11.37) | (0:11.95) | | | |
| 5 | 6 | BARBARY ROYALE | 7 | 67.5 | 0:08.50 | 1:05.70 [5] | 0:57.20 [6] | 0:46.42 [4] | 0:35.37 [4] | 0:24.17 [4] | 0:12.54 [4] | 7.6L | 0:35.37 | +3 |
| | | Emily Lang | | 1000m | Overall | (0:08.50) | (0:10.78) | (0:11.05) | (0:11.20) | (0:11.63) | (0:12.54) | | | |
| 6 | 3 | HIGH PLATEAU | 6 | 66.6 | 0:08.39 | 1:05.98 [6] | 0:57.59 [4] | 0:46.61 [5] | 0:35.59 [5] | 0:24.41 [5] | 0:12.69 [5] | 9.1L | 0:35.59 | +0 |
| | | Boris Thornton | | 1000m | Overall | (0:08.39) | (0:10.98) | (0:11.02) | (0:11.18) | (0:11.72) | (0:12.69) | | | |
| 7 | 5 | LUCKY BRIZ | 3 | 66.7 | 0:08.32 | 1:06.22 [7] | 0:57.90 [2] | 0:46.77 [6] | 0:35.57 [6] | 0:24.37 [7] | 0:12.62 [8] | 10.4L | 0:35.57 | +3 |
| | | Martin Harley | | 1000m | Overall | (0:08.32) | (0:11.13) | (0:11.20) | (0:11.20) | (0:11.75) | (0:12.62) | | | |
| 8 | 8 | MISS ZERMATT | 9 | 68.9 | 0:08.34 | 1:06.46 [8] | 0:58.12 [3] | 0:47.43 [2] | 0:36.56 [2] | 0:25.26 [2] | 0:13.12 [6] | 11.7L | 0:36.56 | +4 |
| | | Jai Williams | | 1000m | Overall | (0:08.34) | (0:10.69) | (0:10.87) | (0:11.30) | (0:12.14) | (0:13.12) | | | |

Scratched: Clearly George (#16), Mehajir (#7), Eagle Hawk Star (#2), Waterworld (#13), Tecoma Street (#15), Connelly (#1), Six Sides (#9), Screaming Diva (#11)

Report Created: Thu 18 January 2024 18:12 GMT+ (Note: Timing is based on position data)

- [] Ranking at each section and finish
- -:--- No data available at this section

NA No data available

SCN Saddle cloth number

DNF Did not finish

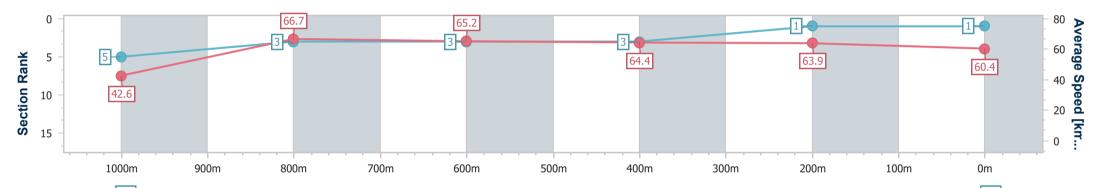
DNT Did not track

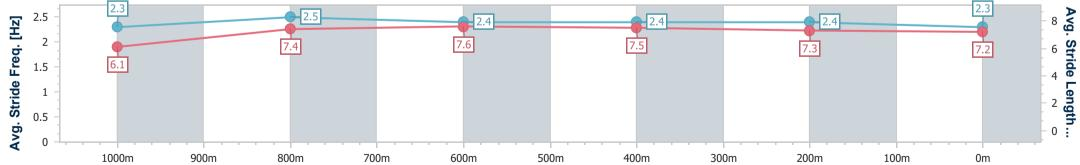


Page 1/9

| Horse/Jockey Name | Rainbow Connection | | | |
|--------------------------------|--------------------|---|--|-----------------|
| Final Rank | 1 | 0 | Ipswich QLD Professional | |
| Fastest Section Time (Section) | 0:08.47 (Overall) | | Race 7: SIRROMET Class 2 Plate - 1100m | Ipswichturfclub |
| Top Speed [km/h] (Section) | 67.6 (1000m) | | 18 January 2024 - 17:31 | ipswichlunclub |
| Race State | Finished | | Track Rating: Soft 5, Weather: Overcast, Rail Position: +8m Entire | |
| | | _ | | |

| Section | Overall | 1000m | 800m | 600m | 400m | 200m | | | | |
|------------------------|--------------------------|--------------------------|--------------------------|--------------------------|--------------------------|--------------------------|--|--|--|--|
| Section Times | 1:04.36 [1] (0:08.47) | 0:55.89 [5] (0:10.74) | 0:45.15 [3] (0:10.98) | 0:34.17 [3] (0:11.06) | 0:23.11 [3] (0:11.22) | 0:11.89 [1] (0:11.89) | | | | |
| Average Speed [km/h] | 42.6 | 66.7 | 65.2 | 64.4 | 63.9 | 60.4 | | | | |
| Top Speed [km/h] | 64.4 | 67.6 | 66.2 | 65.8 | 65.5 | 63.1 | | | | |
| Avg. Dist. to Rail [m] | 1.9 | 0.8 | 1.8 | 2.1 | 1.2 | 0.6 | | | | |
| Avg. Stride Freq. [Hz] | 2.3 | 2.5 | 2.4 | 2.4 | 2.4 | 2.3 | | | | |
| Avg. Stride Length [m] | 6.1 | 7.4 | 7.6 | 7.5 | 7.3 | 7.2 | | | | |





[] Ranking at each section and finish

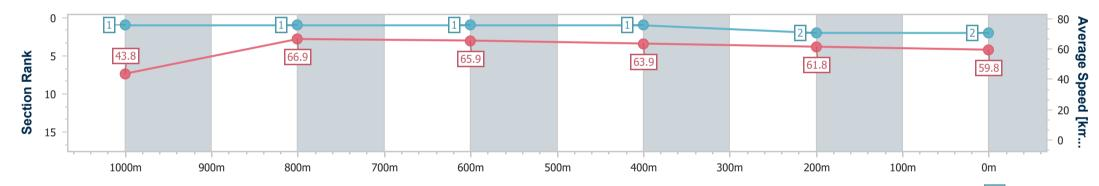
-:--- No data available at this section

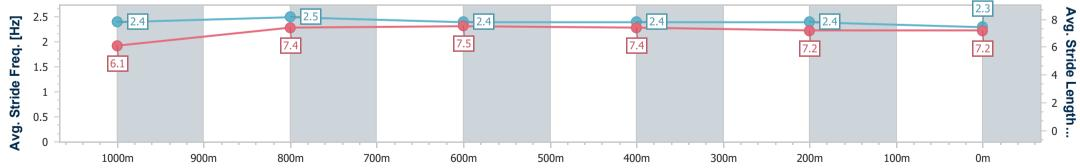
NA No data available



Page 2/9

| Section | Overall | 1000m | 800m | 600m | 400m | 200m | | | |
|------------------------|--------------------------|--------------------------|--------------------------|--------------------------|--------------------------|--------------------------|--|--|--|
| Section Times | 1:04.58 [2] (0:08.22) | 0:56.36 [1] (0:10.79) | 0:45.57 [1] (0:10.83) | 0:34.74 [1] (0:11.18) | 0:23.56 [1] (0:11.54) | 0:12.02 [2] (0:12.02) | | | |
| Average Speed [km/h] | 43.8 | 66.9 | 65.9 | 63.9 | 61.8 | 59.8 | | | |
| Top Speed [km/h] | 65.7 | 69.0 | 67.0 | 65.7 | 62.9 | 62.1 | | | |
| Avg. Dist. to Rail [m] | 9.7 | 2.3 | 1.8 | 2.6 | 2.0 | 1.4 | | | |
| Avg. Stride Freq. [Hz] | 2.4 | 2.5 | 2.4 | 2.4 | 2.4 | 2.3 | | | |
| Avg. Stride Length [m] | 6.1 | 7.4 | 7.5 | 7.4 | 7.2 | 7.2 | | | |





[] Ranking at each section and finish

-:--- No data available at this section

NA No data available



| | Horse/Jockey Name | Baltray | 0 | |
|--|--------------------------------|-------------------|---|---|
| | Final Rank | 3 | | Ipswich QLD Profession |
| | Fastest Section Time (Section) | 0:08.67 (Overall) | | Race 7: SIRROMET Class 2 Plate |
| | Top Speed [km/h] (Section) | 67.5 (1000m) | | 18 January 2024 - 17:31 |
| | Race State | Finished | | Track Rating: Soft 5, Weather: Overcast, Rail P |

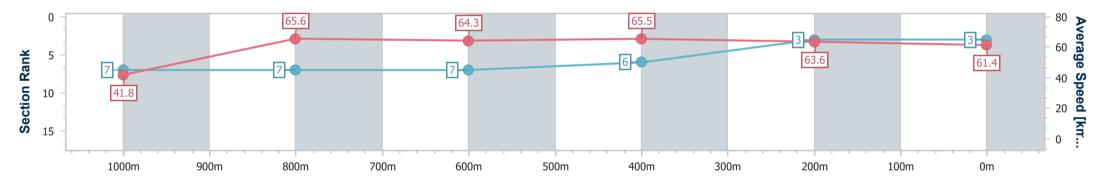


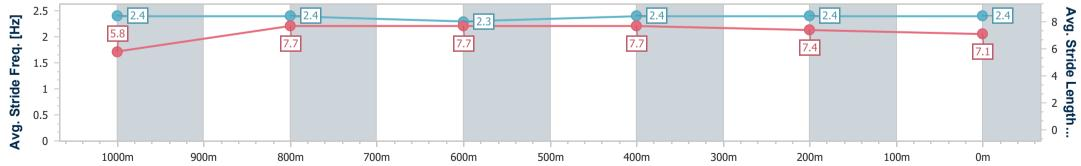
Class 2 Plate - 1100m



Overcast, Rail Position: +8m Entire

| Section | Overall | 1000m | 800m | 600m | 400m | 200m | | | | |
|------------------------|--------------------------|--------------------------|--------------------------|--------------------------|--------------------------|--------------------------|--|--|--|--|
| Section Times | 1:04.80 [3] (0:08.67) | 0:56.13 [7] (0:10.97) | 0:45.16 [7] (0:11.14) | 0:34.02 [7] (0:10.94) | 0:23.08 [6] (0:11.39) | 0:11.69 [3] (0:11.69) | | | | |
| Average Speed [km/h] | 41.8 | 65.6 | 64.3 | 65.5 | 63.6 | 61.4 | | | | |
| Top Speed [km/h] | 62.9 | 67.5 | 64.8 | 66.4 | 65.2 | 63.6 | | | | |
| Avg. Dist. to Rail [m] | 10.1 | 1.6 | 1.4 | 1.6 | 3.0 | 5.7 | | | | |
| Avg. Stride Freq. [Hz] | 2.4 | 2.4 | 2.3 | 2.4 | 2.4 | 2.4 | | | | |
| Avg. Stride Length [m] | 5.8 | 7.7 | 7.7 | 7.7 | 7.4 | 7.1 | | | | |





Report Created: Thu 18 January 2024 18:12 GMT+10

Ranking at each section and finish 11

No data available at this section -0----

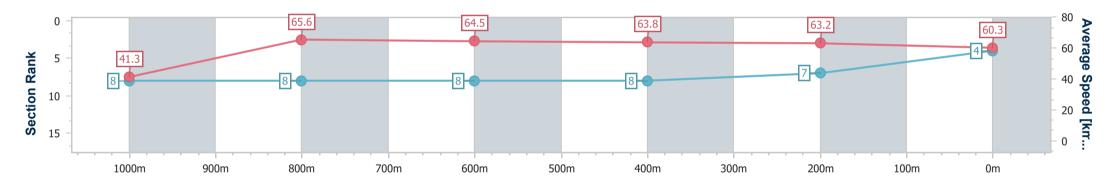
NA No data available

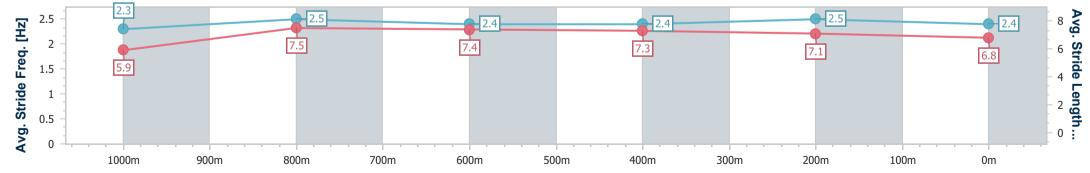


Page 4/9

| Horse/Jockey Name Final Rank Fastest Section Time (Section) Top Speed [km/h] (Section) Race State | Smile Upon A Star 4 0:08.72 (Overall) 66.3 (1000m) Finished | RACING | Ipswich QLD Professional Race 7: SIRROMET Class 2 Plate - 1100m 18 January 2024 - 17:31 Track Rating: Soft 5, Weather: Overcast, Rail Position: +8m Entire | Ipswichturfclub |
|---|---|--------|---|-----------------|
| | | | | |

| Section | Overall | 1000m | 800m | 600m | 400m | 200m | | | | |
|------------------------|--------------------------|--------------------------|--------------------------|--------------------------|--------------------------|--------------------------|--|--|--|--|
| Section Times | 1:05.35 [4] (0:08.72) | 0:56.63 [8] (0:10.98) | 0:45.65 [8] (0:11.13) | 0:34.52 [8] (0:11.20) | 0:23.32 [8] (0:11.37) | 0:11.95 [7] (0:11.95) | | | | |
| Average Speed [km/h] | 41.3 | 65.6 | 64.5 | 63.8 | 63.2 | 60.3 | | | | |
| Top Speed [km/h] | 63.1 | 66.3 | 65.4 | 64.3 | 64.3 | 62.7 | | | | |
| Avg. Dist. to Rail [m] | 5.1 | 0.9 | 0.8 | 1.5 | 1.9 | 6.5 | | | | |
| Avg. Stride Freq. [Hz] | 2.3 | 2.5 | 2.4 | 2.4 | 2.5 | 2.4 | | | | |
| Avg. Stride Length [m] | 5.9 | 7.5 | 7.4 | 7.3 | 7.1 | 6.8 | | | | |





[] Ranking at each section and finish

-:--- No data available at this section

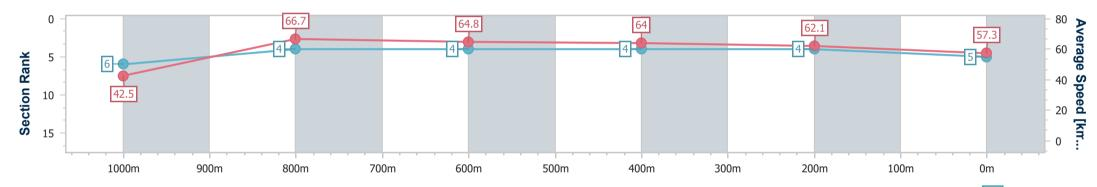
NA No data available

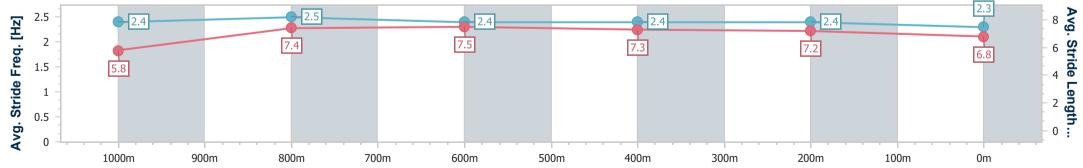


Page 5/9

| Horse/Jockey Name Final Rank Fastest Section Time (Section) | Barbary Royale 5 0:08.50 (Overall) | | Ipswich QLD Professional Race 7: SIRROMET Class 2 Plate - 1100m | Ipswichturfclub |
|---|--|------------|---|-----------------|
| Top Speed [km/h] (Section) Race State | 67.5 (1000m) Finished | QUEENSLAND | 18 January 2024 - 17:31 Track Rating: Soft 5, Weather: Overcast, Rail Position: +8m Entire | |
| | | | Track Rating. Solt 5, Weather. Overcast, Rail Position. For Entire | |

| Section | Overall | 1000m | 800m | 600m | 400m | 200m | | | | |
|------------------------|--------------------------|--------------------------|--------------------------|--------------------------|--------------------------|--------------------------|--|--|--|--|
| Section Times | 1:05.70 [5] (0:08.50) | 0:57.20 [6] (0:10.78) | 0:46.42 [4] (0:11.05) | 0:35.37 [4] (0:11.20) | 0:24.17 [4] (0:11.63) | 0:12.54 [4] (0:12.54) | | | | |
| Average Speed [km/h] | 42.5 | 66.7 | 64.8 | 64.0 | 62.1 | 57.3 | | | | |
| Top Speed [km/h] | 64.6 | 67.5 | 66.5 | 65.5 | 63.3 | 60.1 | | | | |
| Avg. Dist. to Rail [m] | 5.9 | 1.0 | 1.1 | 0.6 | 1.4 | 3.9 | | | | |
| Avg. Stride Freq. [Hz] | 2.4 | 2.5 | 2.4 | 2.4 | 2.4 | 2.3 | | | | |
| Avg. Stride Length [m] | 5.8 | 7.4 | 7.5 | 7.3 | 7.2 | 6.8 | | | | |





[] Ranking at each section and finish

-:--- No data available at this section

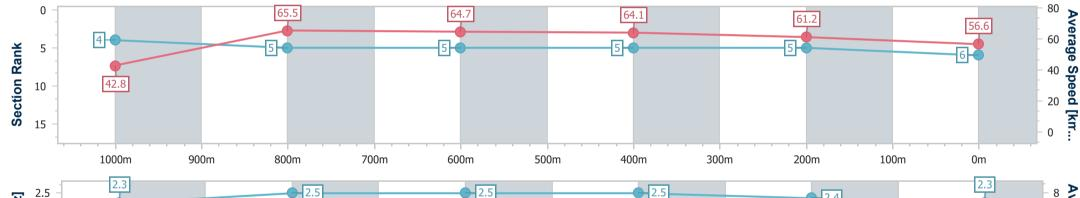
NA No data available

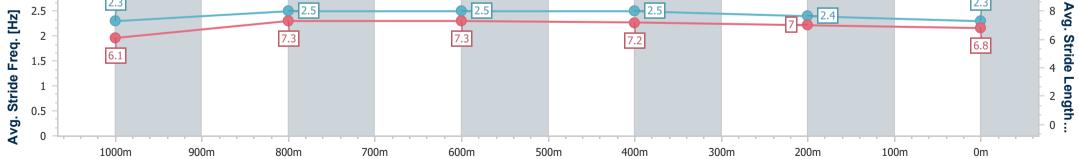


Page 6/9

| Horse/Jockey Name High Plateau Final Rank 6 Fastest Section Time (Section) 0:08.39 (Overall) Top Speed [km/h] (Section) 66.6 (1000m) Race State Finished | Ipswich QLD Professional Race 7: SIRROMET Class 2 Plate - 1100m 18 January 2024 - 17:31 Track Rating: Soft 5, Weather: Overcast, Rail Position: +8m Entire | lub |
|--|---|-----|
|--|---|-----|

| Section | Overall | 1000m | 800m | 600m | 400m | 200m | | | |
|------------------------|--------------------------|--------------------------|--------------------------|--------------------------|--------------------------|--------------------------|--|--|--|
| Section Times | 1:05.98 [6] (0:08.39) | 0:57.59 [4] (0:10.98) | 0:46.61 [5] (0:11.02) | 0:35.59 [5] (0:11.18) | 0:24.41 [5] (0:11.72) | 0:12.69 [5] (0:12.69) | | | |
| Average Speed [km/h] | 42.8 | 65.5 | 64.7 | 64.1 | 61.2 | 56.6 | | | |
| Top Speed [km/h] | 62.0 | 66.6 | 65.2 | 65.4 | 62.5 | 59.9 | | | |
| Avg. Dist. to Rail [m] | 5.1 | 1.0 | 1.7 | 1.6 | 1.3 | 0.7 | | | |
| Avg. Stride Freq. [Hz] | 2.3 | 2.5 | 2.5 | 2.5 | 2.4 | 2.3 | | | |
| Avg. Stride Length [m] | 6.1 | 7.3 | 7.3 | 7.2 | 7.0 | 6.8 | | | |





[] Ranking at each section and finish

-:--- No data available at this section

NA No data available



Page 7/9

| | Horse/Jockey Name | Lucky Briz | | |
|--|--------------------------------|-------------------|---|---|
| | Final Rank | 7 | | Ipswich QLD Profession |
| | Fastest Section Time (Section) | 0:08.32 (Overall) | U | Race 7: SIRROMET Class 2 Plate |
| | Top Speed [km/h] (Section) | 66.7 (1000m) | | 18 January 2024 - 17:31 |
| | Race State | Finished | | Track Rating: Soft 5, Weather: Overcast, Rail P |

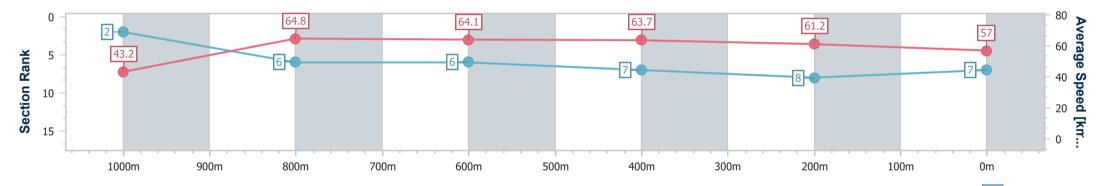
QLD Professional

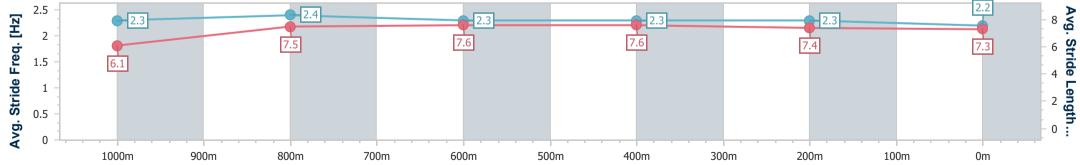
MET Class 2 Plate - 1100m



ther: Overcast, Rail Position: +8m Entire

| Section | Overall | 1000m | 800m | 600m | 400m | 200m | | | | |
|------------------------|--------------------------|--------------------------|--------------------------|--------------------------|--------------------------|--------------------------|--|--|--|--|
| Section Times | 1:06.22 [7] (0:08.32) | 0:57.90 [2] (0:11.13) | 0:46.77 [6] (0:11.20) | 0:35.57 [6] (0:11.20) | 0:24.37 [7] (0:11.75) | 0:12.62 [8] (0:12.62) | | | | |
| Average Speed [km/h] | 43.2 | 64.8 | 64.1 | 63.7 | 61.2 | 57.0 | | | | |
| Top Speed [km/h] | 64.1 | 66.7 | 65.0 | 64.7 | 63.2 | 60.0 | | | | |
| Avg. Dist. to Rail [m] | 3.7 | 0.6 | 1.2 | 1.3 | 0.6 | 1.4 | | | | |
| Avg. Stride Freq. [Hz] | 2.3 | 2.4 | 2.3 | 2.3 | 2.3 | 2.2 | | | | |
| Avg. Stride Length [m] | 6.1 | 7.5 | 7.6 | 7.6 | 7.4 | 7.3 | | | | |





Report Created: Thu 18 January 2024 18:12 GMT+10

Ranking at each section and finish 11

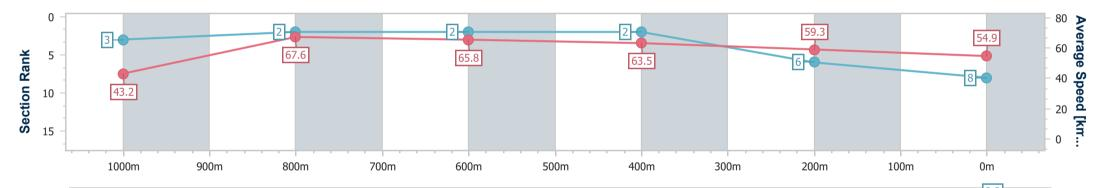
No data available at this section -0----

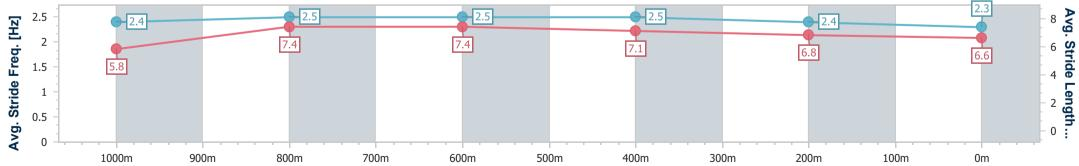
NA No data available



Page 8/9

| Section | Overall | 1000m | 800m | 600m | 400m | 200m | | | | |
|------------------------|--------------------------|--------------------------|--------------------------|--------------------------|--------------------------|--------------------------|--|--|--|--|
| Section Times | 1:06.46 [8] (0:08.34) | 0:58.12 [3] (0:10.69) | 0:47.43 [2] (0:10.87) | 0:36.56 [2] (0:11.30) | 0:25.26 [2] (0:12.14) | 0:13.12 [6] (0:13.12) | | | | |
| Average Speed [km/h] | 43.2 | 67.6 | 65.8 | 63.5 | 59.3 | 54.9 | | | | |
| Top Speed [km/h] | 64.5 | 68.9 | 68.1 | 65.4 | 60.1 | 58.4 | | | | |
| Avg. Dist. to Rail [m] | 7.5 | 2.3 | 0.9 | 1.3 | 0.3 | 1.7 | | | | |
| Avg. Stride Freq. [Hz] | 2.4 | 2.5 | 2.5 | 2.5 | 2.4 | 2.3 | | | | |
| Avg. Stride Length [m] | 5.8 | 7.4 | 7.4 | 7.1 | 6.8 | 6.6 | | | | |





[] Ranking at each section and finish

-:--- No data available at this section

NA No data available



Page 9/9