

# Race 5: COMMERCIAL ASSET MAINTENANCE Colts, Geldings and Entires BENCHMARK 62 Handicap - 1200m

19 January 2024 - 20:10



Track Rating: Heavy 8, Weather: Fine, Rail Position: True

Section Field		6				Overall 1:12.44 (0:13.19)	1000m 0:59.25 (0:11.13)	800m 0:48.12 (0:11.59)	600m 0:36.53 (0:11.69)	400m 0:24.84 (0:11.97)	200m 0:12.87 (0:12.87)		Last 600m 0:36.53	
Rank	TAE	3 Horse/Jockey	Barrier	Top Speed [km/h]	Fastest Section							Margin		Distance Travelled [m]
1	2	BAD EDUCATION	1	66.5	0:11.13	1:12.44 [1]	0:59.04 [2]	0:47.91 [3]	0:36.30 [3]	0:24.67 [2]	0:12.87 [1]	1:12.44	0:36.30	
		Jasper Franklin		1000m	1000m	(0:13.40)	(0:11.13)	(0:11.61)	(0:11.63)	(0:11.80)	(0:12.87)			
2	3	SENESCHAL	5	67.9	0:10.97	1:12.48 [2]	0:58.54 [7]	0:47.57 [5]	0:35.95 [6]	0:24.24 [4]	0:12.58 [3]	0.2L	0:35.95	+4
		James Orman		Overall	1000m	(0:13.94)	(0:10.97)	(0:11.62)	(0:11.71)	(0:11.66)	(0:12.58)			
3	6	SHAJAEA	4	67.5	0:11.13	1:13.31 [3]	1:00.12 [1]	0:48.99 [1]	0:37.40 [1]	0:25.71 [1]	0:13.66 [2]	5L	0:37.40	-5
		Robbie Dolan		Overall	1000m	(0:13.19)	(0:11.13)	(0:11.59)	(0:11.69)	(0:12.05)	(0:13.66)			
4	8	MARCH AS ONE	3	67.0	0:11.02	1:13.44 [4]	0:59.94 [3]	0:48.92 [2]	0:37.34 [2]	0:25.47 [3]	0:13.30 [4]	5.5L	0:37.34	+7
		Morgan Butler		1000m	1000m	(0:13.50)	(0:11.02)	(0:11.58)	(0:11.87)	(0:12.17)	(0:13.30)			
5	1	MR BROSE	9	66.9	0:11.17	1:13.67 [5]	0:59.98 [4]	0:48.81 [4]	0:37.30 [4]	0:25.27 [6]	0:13.19 [6]	6.8L	0:37.30	+3
		Emily Lang		1000m	1000m	(0:13.69)	(0:11.17)	(0:11.51)	(0:12.03)	(0:12.08)	(0:13.19)			
6	4	DUTCH GOLD	8	67.1	0:11.07	1:13.76 [6]	0:59.65 [8]	0:48.58 [8]	0:36.98 [7]	0:25.09 [7]	0:13.10 [7]	7.2L	0:36.98	+1
		Mark Du Plessis		1000m	1000m	(0:14.11)	(0:11.07)	(0:11.60)	(0:11.89)	(0:11.99)	(0:13.10)			
7	10	BIRKIN BLACK	2	67.0	0:11.20	1:13.78 [7]	1:00.05 [5]	0:48.85 [6]	0:37.27 [5]	0:25.53 [5]	0:13.34 [5]	7.3L	0:37.27	-2
		Tiffani Brooker		Overall	1000m	(0:13.73)	(0:11.20)	(0:11.58)	(0:11.74)	(0:12.19)	(0:13.34)			
8	7	TEXAS STORM	7	67.1	0:11.16	1:14.07 [8]	1:00.19 [6]	0:49.03 [7]	0:37.22 [8]	0:24.96 [8]	0:12.95 [8]	8.8L	0:37.22	+8
		Paul Hamblin		1000m	1000m	(0:13.88)	(0:11.16)	(0:11.81)	(0:12.26)	(0:12.01)	(0:12.95)			

Scratched: Baltray (#5), Three Gongs (#9)

Report Created: Fri 19 January 2024 20:43 GMT+1 (Note: Timing is based on position data)

[] Ranking at each section and finish .:-..- No data available at this section

NA

No data available at this section.

No data available

SCN Saddle cloth number
DNF Did not finish
DNT Did not track





Horse/Jockey Name	Bad Education
Final Rank	1
Fastest Section Time (Section)	0:11.13 (1000m)
Top Speed [km/h] (Section)	66.5 (1000m)
Race State	Finished



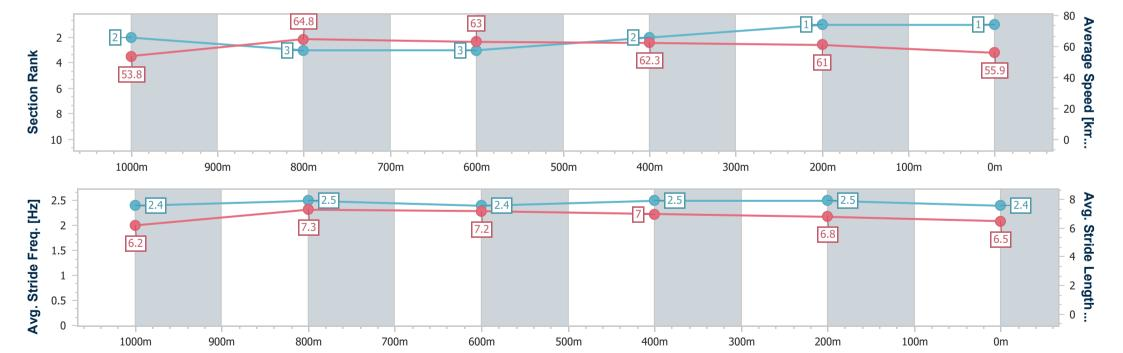
Race 5: COMMERCIAL ASSET MAINTENANCE Colts, Geldings and Entires BENCHMARK 62 Handicap - 1200m



19 January 2024 - 20:10

Track Rating: Heavy 8, Weather: Fine, Rail Position: True

Section	Overall	1000m	800m	600m	400m	200m
Section Times	1:12.44 [1] (0:13.40)	0:59.04 [2] (0:11.13)	0:47.91 [3] (0:11.61)	0:36.30 [3] (0:11.63)	0:24.67 [2] (0:11.80)	0:12.87 [1] (0:12.87)
Average Speed [km/h]	53.8	64.8	63.0	62.3	61.0	55.9
Top Speed [km/h]	66.1	66.5	64.3	63.3	62.0	59.8
Avg. Dist. to Rail [m]	4.8	2.6	2.0	1.5	4.6	8.5
Avg. Stride Freq. [Hz]	2.4	2.5	2.4	2.5	2.5	2.4
Avg. Stride Length [m]	6.2	7.3	7.2	7.0	6.8	6.5



Report Created: Fri 19 January 2024 20:43 GMT+10

[] Ranking at each section and finish

-:--- No data available at this section

NA No data available



Page 2/9



Horse/Jockey Name	Seneschal
Final Rank	2
Fastest Section Time (Section)	0:10.97 (1000m)
Top Speed [km/h] (Section)	67.9 (Overall)
Race State	Finished



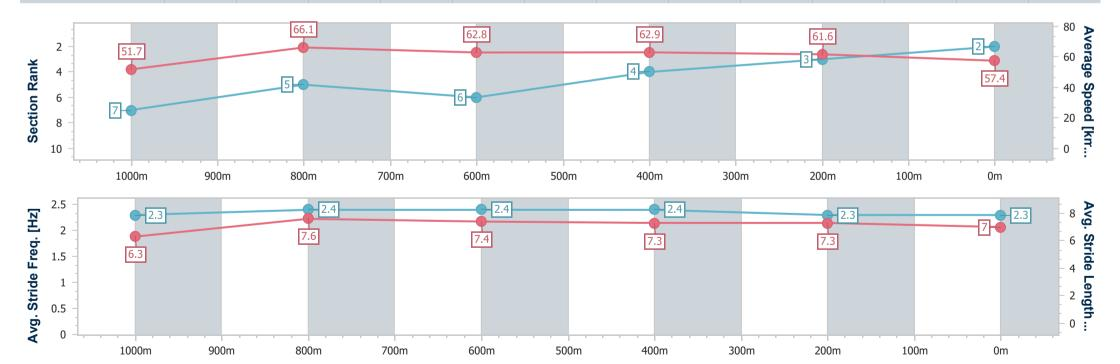
Race 5: COMMERCIAL ASSET MAINTENANCE Colts, Geldings and Entires BENCHMARK 62 Handicap - 1200m



19 January 2024 - 20:10

Track Rating: Heavy 8, Weather: Fine, Rail Position: True

Section	Overall	1000m	800m	600m	400m	200m				
Section Times	1:12.48 [2] (0:13.94)	0:58.54 [7] (0:10.97)	0:47.57 [5] (0:11.62)	0:35.95 [6] (0:11.71)	0:24.24 [4] (0:11.66)	0:12.58 [3] (0:12.58)				
Average Speed [km/h]	51.7	66.1	62.8	62.9	61.6	57.4				
Top Speed [km/h]	67.9	67.9	63.6	63.7	63.2	59.9				
Avg. Dist. to Rail [m]	6.8	2.8	2.9	3.3	5.1	6.7				
Avg. Stride Freq. [Hz]	2.3	2.4	2.4	2.4	2.3	2.3				
Avg. Stride Length [m]	6.3	7.6	7.4	7.3	7.3	7.0				



Report Created: Fri 19 January 2024 20:43 GMT+10

[] Ranking at each section and finish

-:--- No data available at this section

NA No data available



Page 3/9



Horse/Jockey Name	Shajaea
Final Rank	3
Fastest Section Time (Section)	0:11.13 (1000m)
Top Speed [km/h] (Section)	67.5 (Overall)
Race State	Finished



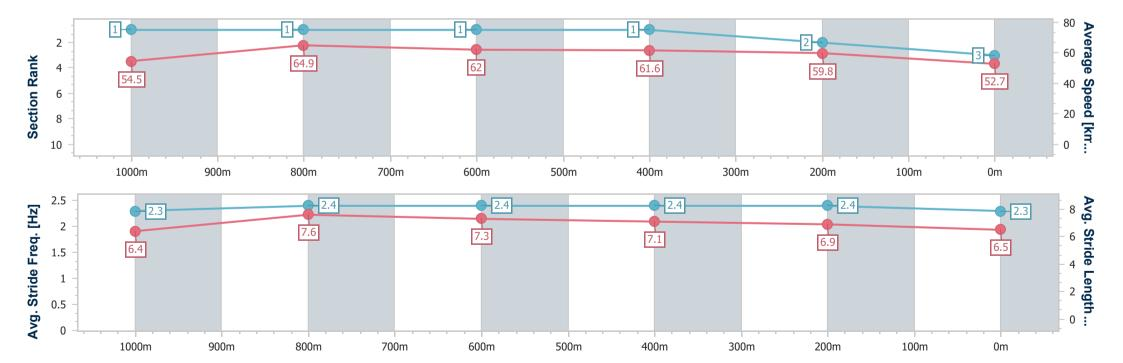
Race 5: COMMERCIAL ASSET MAINTENANCE Colts, Geldings and Entires BENCHMARK 62 Handicap - 1200m



19 January 2024 - 20:10

Track Rating: Heavy 8, Weather: Fine, Rail Position: True

Section	Overall	1000m	800m	600m	400m	200m				
Section Times	1:13.31 [3] (0:13.19)	1:00.12 [1] (0:11.13)	0:48.99 [1] (0:11.59)	0:37.40 [1] (0:11.69)	0:25.71 [1] (0:12.05)	0:13.66 [2] (0:13.66)				
Average Speed [km/h]	54.5	64.9	62.0	61.6	59.8	52.7				
Top Speed [km/h]	67.5	66.0	64.2	62.7	62.1	57.8				
Avg. Dist. to Rail [m]	8.0	1.1	0.4	0.3	2.4	4.3				
Avg. Stride Freq. [Hz]	2.3	2.4	2.4	2.4	2.4	2.3				
Avg. Stride Length [m]	6.4	7.6	7.3	7.1	6.9	6.5				



Report Created: Fri 19 January 2024 20:43 GMT+10

Ranking at each section and finish []

No data available at this section NA No data available

-0----





Horse/Jockey Name	March As One
Final Rank	4
Fastest Section Time (Section)	0:11.02 (1000m)
Top Speed [km/h] (Section)	67.0 (1000m)
Race State	Finished



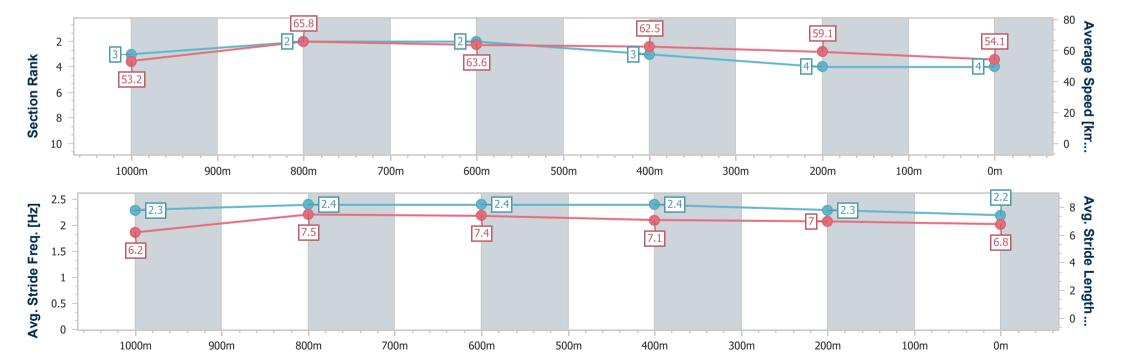
Race 5: COMMERCIAL ASSET MAINTENANCE Colts, Geldings and Entires BENCHMARK 62 Handicap - 1200m



19 January 2024 - 20:10

Track Rating: Heavy 8, Weather: Fine, Rail Position: True

Section	Overall	1000m	800m	600m	400m	200m
Section Times	1:13.44 [4] (0:13.50)	0:59.94 [3] (0:11.02)	0:48.92 [2] (0:11.58)	0:37.34 [2] (0:11.87)	0:25.47 [3] (0:12.17)	0:13.30 [4] (0:13.30)
Average Speed [km/h]	53.2	65.8	63.6	62.5	59.1	54.1
Top Speed [km/h]	65.7	67.0	64.7	63.3	62.0	57.2
Avg. Dist. to Rail [m]	5.9	2.3	3.9	5.1	6.7	5.9
Avg. Stride Freq. [Hz]	2.3	2.4	2.4	2.4	2.3	2.2
Avg. Stride Length [m]	6.2	7.5	7.4	7.1	7.0	6.8



Report Created: Fri 19 January 2024 20:43 GMT+10

[] Ranking at each section and finish

-:--- No data available at this section

NA No data available



Page 5/9



Horse/Jockey Name	Mr Brose
Final Rank	5
Fastest Section Time (Section)	0:11.17 (1000m)
Top Speed [km/h] (Section)	66.9 (1000m)
Race State	Finished

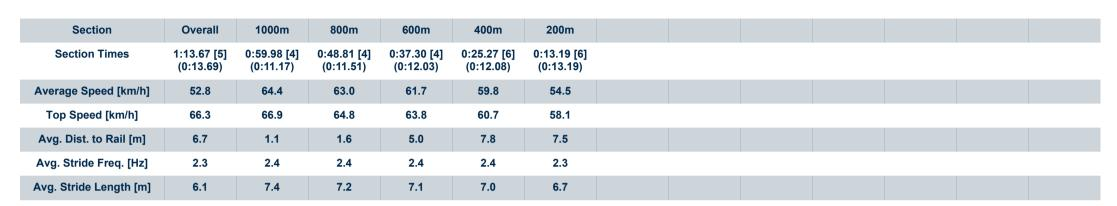


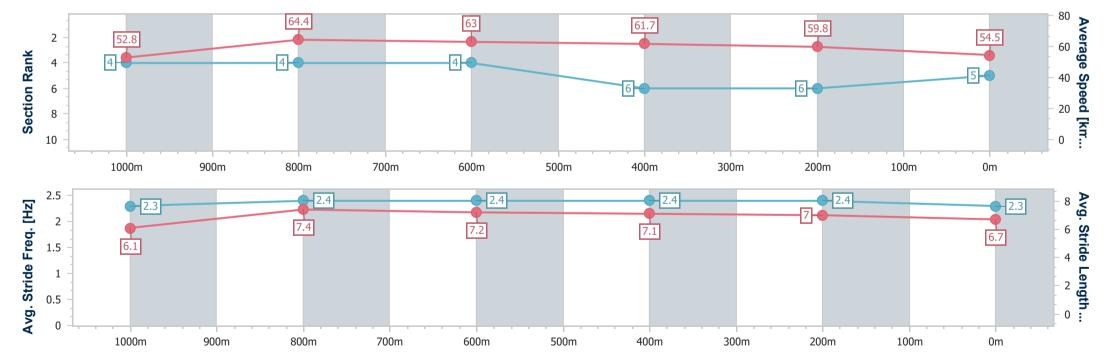
Race 5: COMMERCIAL ASSET MAINTENANCE Colts, Geldings and Entires BENCHMARK 62 Handicap - 1200m and Entires BENCHMARK 62 Handicap - 1200m



19 January 2024 - 20:10

Track Rating: Heavy 8, Weather: Fine, Rail Position: True





Report Created: Fri 19 January 2024 20:43 GMT+10

[] Ranking at each section and finish

No data available at this section

NA No data available



Page 6/9



Horse/Jockey Name	Dutch Gold
Final Rank	6
Fastest Section Time (Section)	0:11.07 (1000m)
Top Speed [km/h] (Section)	67.1 (1000m)
Race State	Finished



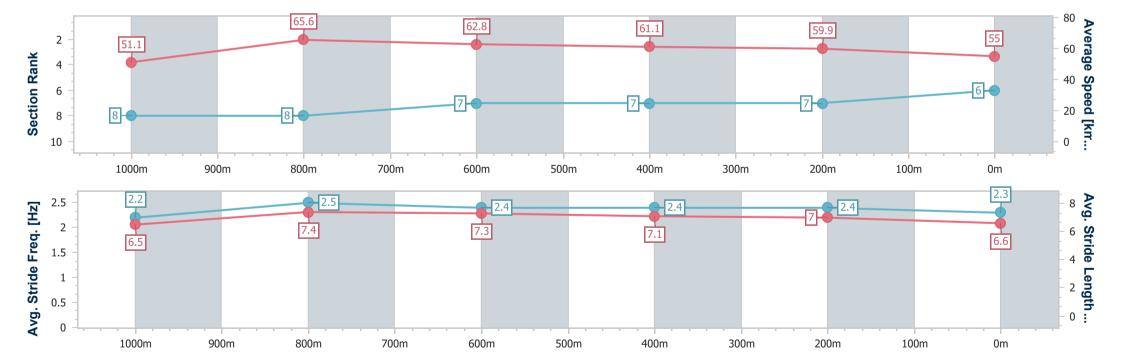
Race 5: COMMERCIAL ASSET MAINTENANCE Colts, Geldings and Entires BENCHMARK 62 Handicap - 1200m



19 January 2024 - 20:10

Track Rating: Heavy 8, Weather: Fine, Rail Position: True

Section	Overall	1000m	800m	600m	400m	200m
Section Times	1:13.76 [6] (0:14.11)	0:59.65 [8] (0:11.07)	0:48.58 [8] (0:11.60)	0:36.98 [7] (0:11.89)	0:25.09 [7] (0:11.99)	0:13.10 [7] (0:13.10)
Average Speed [km/h]	51.1	65.6	62.8	61.1	59.9	55.0
Top Speed [km/h]	65.7	67.1	64.2	62.4	61.9	58.8
Avg. Dist. to Rail [m]	8.2	2.7	2.0	1.5	5.4	6.6
Avg. Stride Freq. [Hz]	2.2	2.5	2.4	2.4	2.4	2.3
Avg. Stride Length [m]	6.5	7.4	7.3	7.1	7.0	6.6



Report Created: Fri 19 January 2024 20:43 GMT+10

Ranking at each section and finish []

No data available at this section -0----

NA No data available



Page 7/9



Horse/Jockey Name	Birkin Black
Final Rank	7
Fastest Section Time (Section)	0:11.20 (1000m)
Top Speed [km/h] (Section)	67.0 (Overall)
Race State	Finished



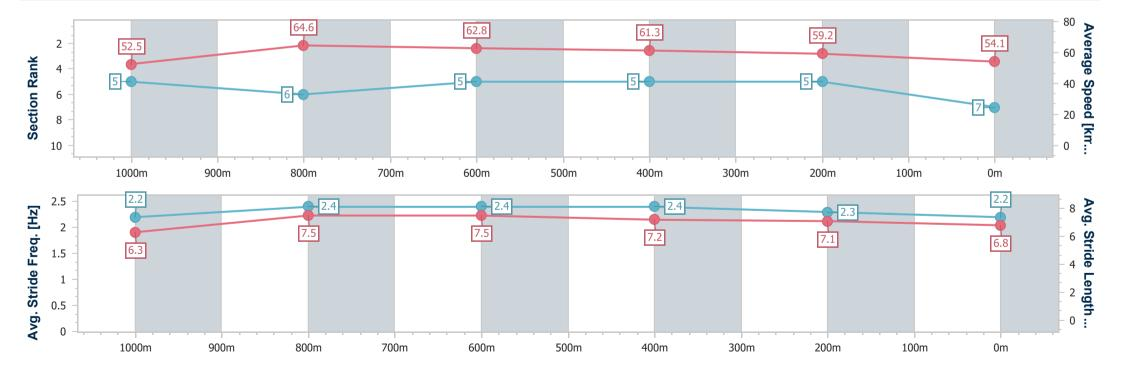
Race 5: COMMERCIAL ASSET MAINTENANCE Colts, Geldings and Entires BENCHMARK 62 Handicap - 1200m



19 January 2024 - 20:10

Track Rating: Heavy 8, Weather: Fine, Rail Position: True

	Section	Overall	1000m	800m	600m	400m	200m			
	Section Times	1:13.78 [7] (0:13.73)	1:00.05 [5] (0:11.20)	0:48.85 [6] (0:11.58)	0:37.27 [5] (0:11.74)	0:25.53 [5] (0:12.19)	0:13.34 [5] (0:13.34)			
A	verage Speed [km/h]	52.5	64.6	62.8	61.3	59.2	54.1			
	Top Speed [km/h]	67.0	65.5	63.1	62.3	60.0	57.4			
	Avg. Dist. to Rail [m]	5.6	2.3	1.3	0.5	3.8	4.9			
-	Avg. Stride Freq. [Hz]	2.2	2.4	2.4	2.4	2.3	2.2			
A	vg. Stride Length [m]	6.3	7.5	7.5	7.2	7.1	6.8			



Report Created: Fri 19 January 2024 20:43 GMT+10

Ranking at each section and finish []

No data available at this section -0----

NA No data available



Page 8/9



Horse/Jockey Name	Texas Storm
Final Rank	8
Fastest Section Time (Section)	0:11.16 (1000m)
Top Speed [km/h] (Section)	67.1 (1000m)
Race State	Finished



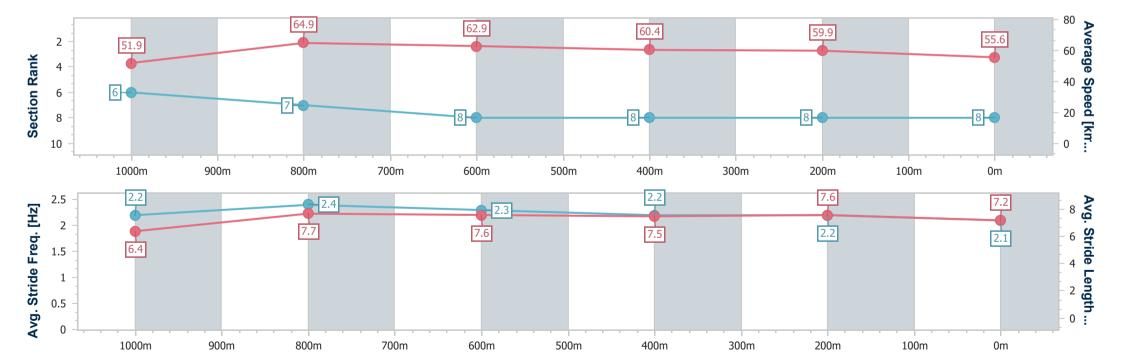
Race 5: COMMERCIAL ASSET MAINTENANCE Colts, Geldings and Entires BENCHMARK 62 Handicap - 1200m



19 January 2024 - 20:10

Track Rating: Heavy 8, Weather: Fine, Rail Position: True

Section	Overall	1000m	800m	600m	400m	200m				
Section Times	1:14.07 [8] (0:13.88)	1:00.19 [6] (0:11.16)	0:49.03 [7] (0:11.81)	0:37.22 [8] (0:12.26)	0:24.96 [8] (0:12.01)	0:12.95 [8] (0:12.95)				
Average Speed [km/h]	51.9	64.9	62.9	60.4	59.9	55.6				
Top Speed [km/h]	66.5	67.1	63.6	61.8	61.3	58.5				
Avg. Dist. to Rail [m]	7.4	2.7	5.0	4.6	5.1	6.2				
Avg. Stride Freq. [Hz]	2.2	2.4	2.3	2.2	2.2	2.1				
Avg. Stride Length [m]	6.4	7.7	7.6	7.5	7.6	7.2				



Report Created: Fri 19 January 2024 20:43 GMT+10

[] Ranking at each section and finish

-:--- No data available at this section

NA No data available



Page 9/9