

### **Ipswich QLD Professional**

### Race 5: TAB Maiden Plate - 1100m

03 February 2024 - 15:29



Track Rating: Good 4, Weather: Fine, Rail Position: +2.5m Entire Course

Section Field		5				Overall 1:04.27 (0:08.11)	1000m 0:56.16 (0:10.70)	800m 0:45.46 (0:10.82)	600m 0:34.64 (0:11.21)	400m 0:23.43 (0:11.44)	200m 0:11.99 (0:11.99)		Last 600m 0:34.64	
Rank	TAB	B Horse/Jockey	Barrier	Top Speed [km/h]	Fastest Section							Margin		Distance Travelled [m]
1	11	HEIRESS	9	68.4	0:08.11	1:04.27 [1]	0:56.16 [1]	0:45.46 [1]	0:34.64 [1]	0:23.43 [1]	0:11.99 [1]	1:04.27	0:34.64	
		Madeleine Wishart		1000m	Overall	(0:08.11)	(0:10.70)	(0:10.82)	(0:11.21)	(0:11.44)	(0:11.99)			
2	5	AZUKI	3	67.8	0:08.32	1:04.69 [2]	0:56.37 [4]	0:45.42 [5]	0:34.73 [4]	0:23.56 [3]	0:12.21 [2]	2.3L	0:34.73	-2
		Les Tilley		800m	Overall	(0:08.32)	(0:10.95)	(0:10.69)	(0:11.17)	(0:11.35)	(0:12.21)			
3	3	PUZZLE DESIGNER	15	68.1	0:08.75	1:04.81 [3]	0:56.06 [7]	0:45.17 [7]	0:34.44 [7]	0:23.34 [6]	0:11.98 [4]	2.8L	0:34.44	+0
		Andrew Mallyon		1000m	Overall	(0:08.75)	(0:10.89)	(0:10.73)	(0:11.10)	(0:11.36)	(0:11.98)			
4	7	WIN AND TONIC	4	68.0	0:08.47	1:05.14 [4]	0:56.67 [6]	0:45.76 [6]	0:34.89 [6]	0:23.49 [7]	0:11.99 [6]	4.6L	0:34.89	+1
		Michael Cahill		1000m	Overall	(0:08.47)	(0:10.91)	(0:10.87)	(0:11.40)	(0:11.50)	(0:11.99)			
5	1	ALL WIN	12	69.3	0:08.25	1:05.20 [5]	0:56.95 [3]	0:46.34 [2]	0:35.42 [2]	0:24.22 [2]	0:12.51 [3]	4.8L	0:35.42	+2
		Emily Lang		1000m	Overall	(0:08.25)	(0:10.61)	(0:10.92)	(0:11.20)	(0:11.71)	(0:12.51)			
6	16	INSPIRED SHADOWS	10	69.2	0:08.24	1:05.21 [6]	0:56.97 [2]	0:46.12 [3]	0:35.22 [5]	0:23.83 [5]	0:12.19 [5]	4.9L	0:35.22	+3
		Nathan Thomas		1000m	Overall	(0:08.24)	(0:10.85)	(0:10.90)	(0:11.39)	(0:11.64)	(0:12.19)			
7	4	SEEYA LATER GATER	5	69.1	0:09.08	1:05.40 [7]	0:56.32 [8]	0:45.38 [8]	0:34.77 [8]	0:23.71 [8]	0:12.16 [8]	5.9L	0:34.77	+4
		Sean Cormack		800m	Overall	(0:09.08)	(0:10.94)	(0:10.61)	(0:11.06)	(0:11.55)	(0:12.16)			
8	8	BASIL'S GIFT	8	69.0	0:08.45	1:06.85 [8]	0:58.40 [5]	0:47.69 [4]	0:36.95 [3]	0:25.60 [4]	0:13.70 [7]	14.4L	0:36.95	+8
		Jai Williams		1000m	Overall	(0:08.45)	(0:10.71)	(0:10.74)	(0:11.35)	(0:11.90)	(0:13.70)			

Scratched: Book Of Exodus (#2), Hydros (#6), Beauty Bound (#9), Lavoni (#12), Stellar Lady (#13), Superonic (#14), Deceptive (#15), Exceed To Ambition (#10)

Report Created: Sat 3 February 2024 15:58 GMT+1 (Note: Timing is based on position data)

[]

No data available

NA

SCN Saddle cloth number DNF Did not finish DNT Did not track





# Horse/Jockey Name Final Rank Fastest Section Time (Section) Top Speed [km/h] (Section) Race State Heiress 1 0:08.11 (Overall) 68.4 (1000m) Finished



### **Ipswich QLD Professional**

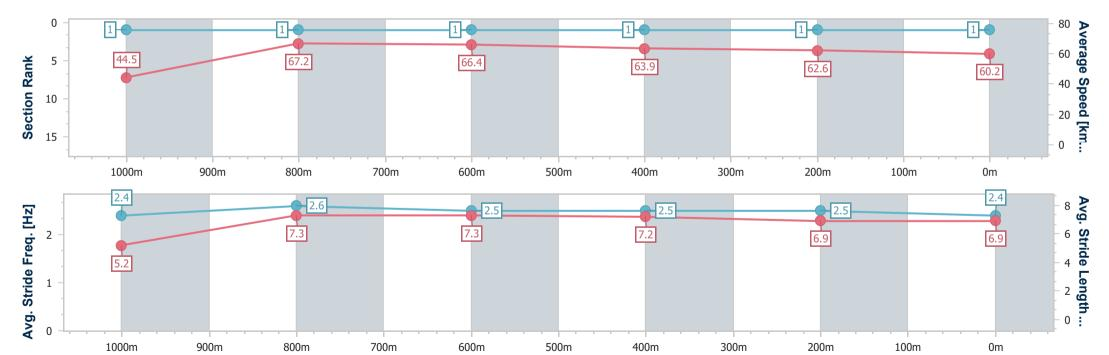
Race 5: TAB Maiden Plate - 1100m



03 February 2024 - 15:29

Track Rating: Good 4, Weather: Fine, Rail Position: +2.5m Entire

Section	Overall	1000m	800m	600m	400m	200m			
Section Times	1:04.27 [1] (0:08.11)	0:56.16 [1] (0:10.70)	0:45.46 [1] (0:10.82)	0:34.64 [1] (0:11.21)	0:23.43 [1] (0:11.44)	0:11.99 [1] (0:11.99)			
Average Speed [km/h]	44.5	67.2	66.4	63.9	62.6	60.2			
Top Speed [km/h]	66.0	68.4	68.2	64.9	63.4	62.7			
Avg. Dist. to Rail [m]	5.7	0.7	0.2	0.9	0.9	0.4			
Avg. Stride Freq. [Hz]	2.4	2.6	2.5	2.5	2.5	2.4			
Avg. Stride Length [m]	5.2	7.3	7.3	7.2	6.9	6.9			



Report Created: Sat 3 February 2024 15:58 GMT+10

[] Ranking at each section and finish

-:--- No data available at this section





### Horse/Jockey Name Azuki Final Rank 2 Fastest Section Time (Section) 0:08.32 (Overall) Top Speed [km/h] (Section) 67.8 (800m) Race State Finished



### **Ipswich QLD Professional**

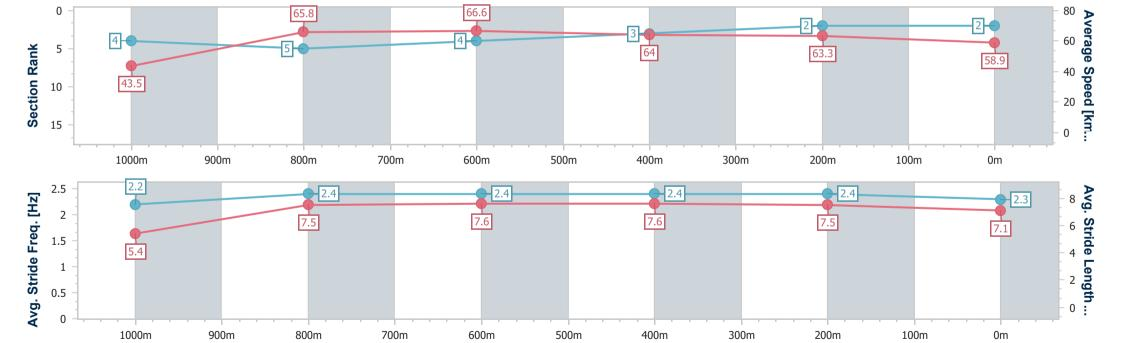
Race 5: TAB Maiden Plate - 1100m



03 February 2024 - 15:29

Track Rating: Good 4, Weather: Fine, Rail Position: +2.5m Entire

Section	Overall	1000m	800m	600m	400m	200m
Section Times	1:04.69 [2] (0:08.32)	0:56.37 [4] (0:10.95)	0:45.42 [5] (0:10.69)	0:34.73 [4] (0:11.17)	0:23.56 [3] (0:11.35)	0:12.21 [2] (0:12.21)
Average Speed [km/h]	43.5	65.8	66.6	64.0	63.3	58.9
Top Speed [km/h]	63.6	67.7	67.8	65.2	64.2	61.0
Avg. Dist. to Rail [m]	2.3	0.3	1.6	1.8	1.2	1.7
Avg. Stride Freq. [Hz]	2.2	2.4	2.4	2.4	2.4	2.3
Avg. Stride Length [m]	5.4	7.5	7.6	7.6	7.5	7.1



Report Created: Sat 3 February 2024 15:58 GMT+10

[] Ranking at each section and finish

-:--- No data available at this section





0

### Horse/Jockey Name Puzzle Designer 3 **Final Rank Fastest Section Time (Section)** 0:08.75 (Overall) Top Speed [km/h] (Section) 68.1 (1000m) Race State Finished



### **Ipswich QLD Professional**

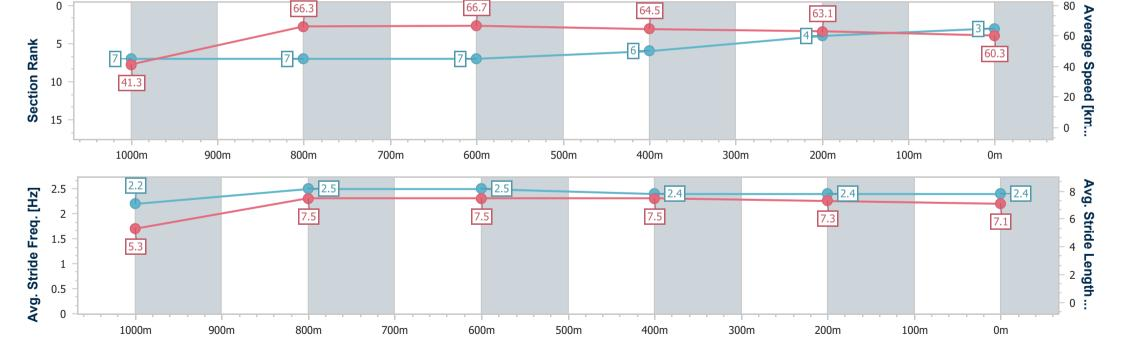
Race 5: TAB Maiden Plate - 1100m



03 February 2024 - 15:29

Track Rating: Good 4, Weather: Fine, Rail Position: +2.5m Entire

Section	Overall	1000m	800m	600m	400m	200m
Section Times	1:04.81 [3] (0:08.75)	0:56.06 [7] (0:10.89)	0:45.17 [7] (0:10.73)	0:34.44 [7] (0:11.10)	0:23.34 [6] (0:11.36)	0:11.98 [4] (0:11.98)
Average Speed [km/h]	41.3	66.3	66.7	64.5	63.1	60.3
Top Speed [km/h]	63.4	68.1	67.9	65.0	64.4	61.6
Avg. Dist. to Rail [m]	8.3	0.4	1.3	1.4	1.6	4.8
Avg. Stride Freq. [Hz]	2.2	2.5	2.5	2.4	2.4	2.4
Avg. Stride Length [m]	5.3	7.5	7.5	7.5	7.3	7.1



Report Created: Sat 3 February 2024 15:58 GMT+10

[] Ranking at each section and finish

No data available at this section -0----

No data available NA





### Horse/Jockey Name Win And Tonic Final Rank 4 Fastest Section Time (Section) Top Speed [km/h] (Section) Race State Win And Tonic 68.0 (1000m) Finished



### **Ipswich QLD Professional**

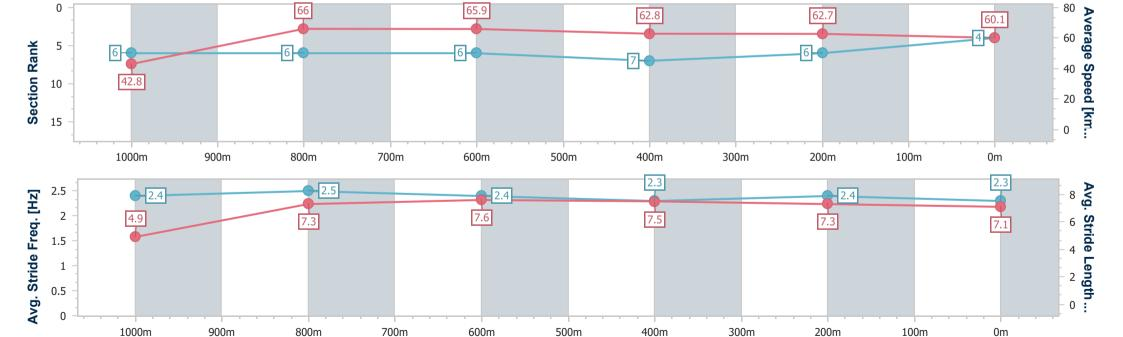
Race 5: TAB Maiden Plate - 1100m



03 February 2024 - 15:29

Track Rating: Good 4, Weather: Fine, Rail Position: +2.5m Entire

Section	Overall	1000m	800m	600m	400m	200m
Section Times	1:05.14 [4] (0:08.47)	0:56.67 [6] (0:10.91)	0:45.76 [6] (0:10.87)	0:34.89 [6] (0:11.40)	0:23.49 [7] (0:11.50)	0:11.99 [6] (0:11.99)
Average Speed [km/h]	42.8	66.0	65.9	62.8	62.7	60.1
Top Speed [km/h]	62.4	68.0	67.5	64.0	63.6	60.8
Avg. Dist. to Rail [m]	2.7	0.6	1.0	0.8	2.3	5.6
Avg. Stride Freq. [Hz]	2.4	2.5	2.4	2.3	2.4	2.3
Avg. Stride Length [m]	4.9	7.3	7.6	7.5	7.3	7.1



Report Created: Sat 3 February 2024 15:58 GMT+10

[] Ranking at each section and finish

-:--- No data available at this section





# Horse/Jockey Name All Win Final Rank 5 Fastest Section Time (Section) Top Speed [km/h] (Section) Race State All Win 5 69.3 (1000m) Finished



### **Ipswich QLD Professional**

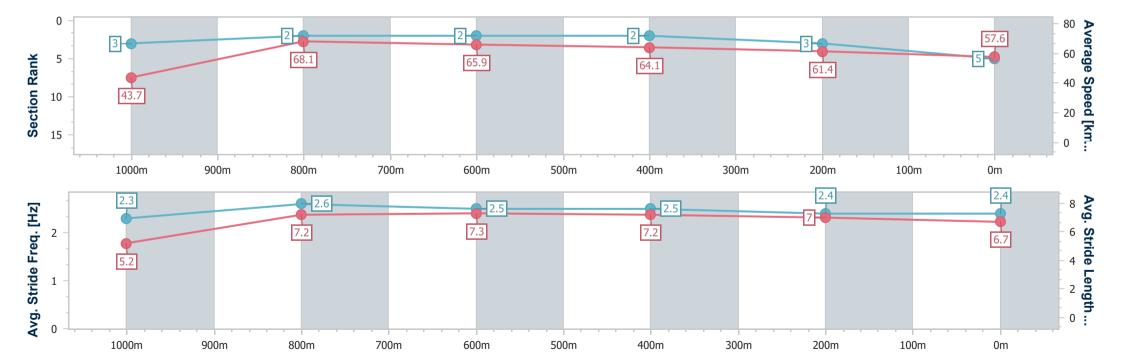
Race 5: TAB Maiden Plate - 1100m



03 February 2024 - 15:29

Track Rating: Good 4, Weather: Fine, Rail Position: +2.5m Entire

Section	Overall	1000m	800m	600m	400m	200m
Section Times	1:05.20 [5] (0:08.25)	0:56.95 [3] (0:10.61)	0:46.34 [2] (0:10.92)	0:35.42 [2] (0:11.20)	0:24.22 [2] (0:11.71)	0:12.51 [3] (0:12.51)
Average Speed [km/h]	43.7	68.1	65.9	64.1	61.4	57.6
Top Speed [km/h]	64.8	69.3	68.2	64.6	63.5	59.9
Avg. Dist. to Rail [m]	8.1	2.5	0.4	0.5	1.0	3.4
Avg. Stride Freq. [Hz]	2.3	2.6	2.5	2.5	2.4	2.4
Avg. Stride Length [m]	5.2	7.2	7.3	7.2	7.0	6.7



Report Created: Sat 3 February 2024 15:58 GMT+10

[] Ranking at each section and finish

-:--- No data available at this section





### Horse/Jockey Name Inspired Shadows Final Rank 6 Fastest Section Time (Section) 0:08.24 (Overall) Top Speed [km/h] (Section) 69.2 (1000m) Race State Finished



### **Ipswich QLD Professional**

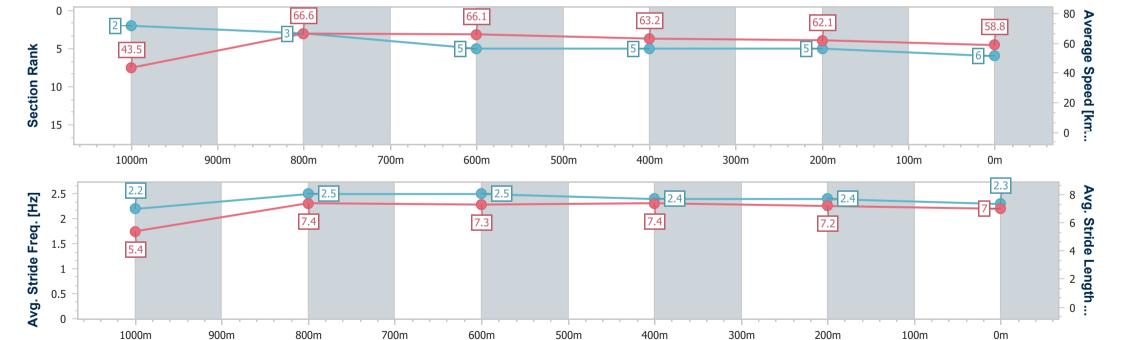
Race 5: TAB Maiden Plate - 1100m



03 February 2024 - 15:29

Track Rating: Good 4, Weather: Fine, Rail Position: +2.5m Entire

Section	Overall	1000m	800m	600m	400m	200m
Section Times	1:05.21 [6] (0:08.24)	0:56.97 [2] (0:10.85)	0:46.12 [3] (0:10.90)	0:35.22 [5] (0:11.39)	0:23.83 [5] (0:11.64)	0:12.19 [5] (0:12.19)
Average Speed [km/h]	43.5	66.6	66.1	63.2	62.1	58.8
Top Speed [km/h]	64.2	69.2	67.3	64.4	63.2	60.2
Avg. Dist. to Rail [m]	7.5	1.9	0.5	0.3	2.0	4.7
Avg. Stride Freq. [Hz]	2.2	2.5	2.5	2.4	2.4	2.3
Avg. Stride Length [m]	5.4	7.4	7.3	7.4	7.2	7.0



Report Created: Sat 3 February 2024 15:58 GMT+10

[] Ranking at each section and finish

-:--- No data available at this section





### Horse/Jockey Name Final Rank 7 Fastest Section Time (Section) Top Speed [km/h] (Section) Race State Seeya Later Gater 7 6:09.08 (Overall) 69.1 (800m) Finished



### **Ipswich QLD Professional**

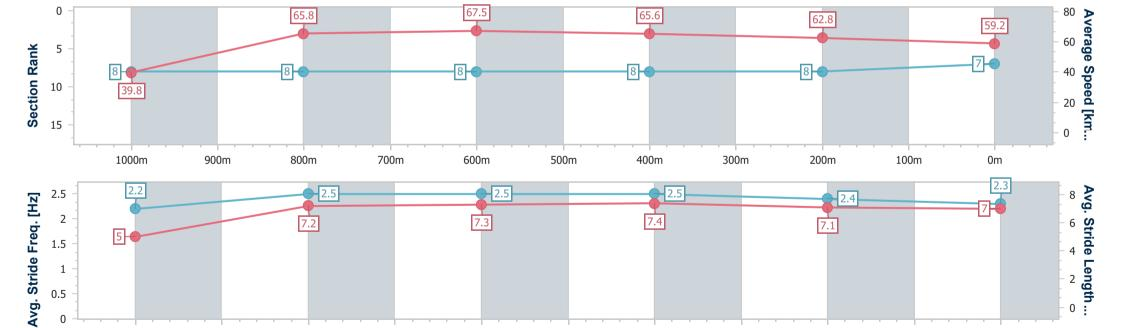
Race 5: TAB Maiden Plate - 1100m



03 February 2024 - 15:29

Track Rating: Good 4, Weather: Fine, Rail Position: +2.5m Entire

Section	Overall	1000m	800m	600m	400m	200m				
Section Times	1:05.40 [7] (0:09.08)	0:56.32 [8] (0:10.94)	0:45.38 [8] (0:10.61)	0:34.77 [8] (0:11.06)	0:23.71 [8] (0:11.55)	0:12.16 [8] (0:12.16)				
Average Speed [km/h]	39.8	65.8	67.5	65.6	62.8	59.2				
Top Speed [km/h]	61.7	67.5	69.1	67.1	64.2	62.1				
Avg. Dist. to Rail [m]	2.4	0.6	1.2	0.9	4.3	6.4				
Avg. Stride Freq. [Hz]	2.2	2.5	2.5	2.5	2.4	2.3				
Avg. Stride Length [m]	5.0	7.2	7.3	7.4	7.1	7.0				



500m

400m

300m

200m

Report Created: Sat 3 February 2024 15:58 GMT+10

900m

800m

700m

600m

[] Ranking at each section and finish

-:--- No data available at this section

1000m

NA No data available



0m

100m



# Horse/Jockey Name Final Rank Fastest Section Time (Section) Top Speed [km/h] (Section) Race State Basil's Gift 8 69.0 (1000m) Finished



### **Ipswich QLD Professional**

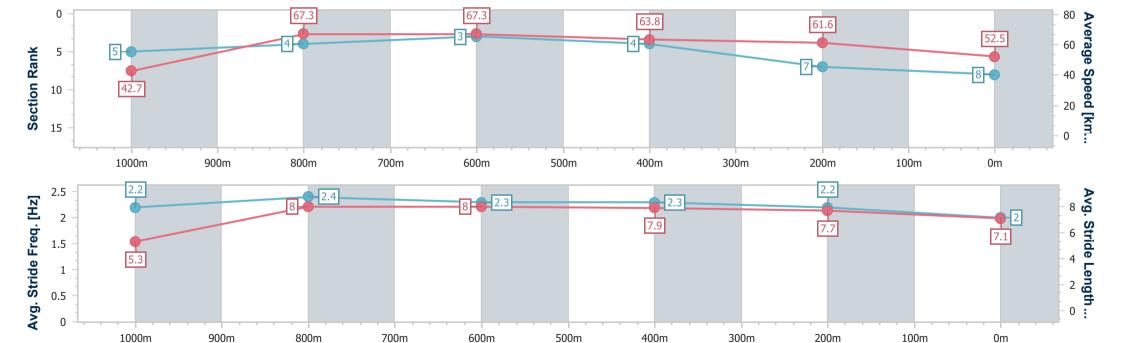
Race 5: TAB Maiden Plate - 1100m



03 February 2024 - 15:29

Track Rating: Good 4, Weather: Fine, Rail Position: +2.5m Entire

Section	Overall	1000m	800m	600m	400m	200m
Section Times	1:06.85 [8] (0:08.45)	0:58.40 [5] (0:10.71)	0:47.69 [4] (0:10.74)	0:36.95 [3] (0:11.35)	0:25.60 [4] (0:11.90)	0:13.70 [7] (0:13.70)
Average Speed [km/h]	42.7	67.3	67.3	63.8	61.6	52.5
Top Speed [km/h]	63.2	69.0	68.0	64.9	64.3	58.9
Avg. Dist. to Rail [m]	4.4	1.2	0.8	1.1	6.3	8.3
Avg. Stride Freq. [Hz]	2.2	2.4	2.3	2.3	2.2	2.0
Avg. Stride Length [m]	5.3	8.0	8.0	7.9	7.7	7.1



Report Created: Sat 3 February 2024 15:58 GMT+10

[] Ranking at each section and finish

-:--- No data available at this section

