

Race 6: GREAT NORTHERN BENCHMARK 60 Handicap - 800m

03 February 2024 - 16:08



## Track Rating: Good 4, Weather: Fine, Rail Position: +2.5m Entire Course

Sectio Field		S				Overall 0:45.39 (0:13.27)	600m 0:32.12 (0:10.21)	400m 0:21.91 (0:10.78)	200m 0:11.13 (0:11.13)		Last 600m 0:32.12	
Rank	TAE	3 Horse/Jockey	Barrier	Top Speed [km/h]	Fastest Section					Margin		Distance Travelled [m]
1	4	ALL STASHED UP	1	70.3	0:10.30	0:45.39 [1]	0:31.98 [5]	0:21.68 [5]	0:11.01 [3]	0:45.39	0:31.98	
		Emily Lang		600m	600m	(0:13.41)	(0:10.30)	(0:10.67)	(0:11.01)			
2	9	HERO'S TRINKET	9	72.4	0:10.27	0:45.57 [2]	0:32.30 [1]	0:22.03 [4]	0:11.21 [2]	1L	0:32.30	+6
		Madeleine Wishart		600m	600m	(0:13.27)	(0:10.27)	(0:10.82)	(0:11.21)			
3	8	BIZ CLASS	2	71.5	0:10.19	0:45.78 [3]	0:32.49 [4]	0:22.30 [1]	0:11.52 [1]	2L	0:32.49	+0
		Jag Guthmann-Chester		600m	600m	(0:13.29)	(0:10.19)	(0:10.78)	(0:11.52)			
4	6	SHE IS ALL MAGIC	10	71.5	0:10.33	0:45.88 [4]	0:32.43 [6]	0:22.10 [7]	0:11.26 [7]	2.5L	0:32.43	+6
		Michael Cahill		600m	600m	(0:13.45)	(0:10.33)	(0:10.84)	(0:11.26)			
5	7	BLAZING LOVE	3	71.0	0:10.27	0:45.97 [5]	0:32.51 [7]	0:22.24 [6]	0:11.43 [6]	3L	0:32.51	+2
		Corey Bayliss		600m	600m	(0:13.46)	(0:10.27)	(0:10.81)	(0:11.43)			
6	1	EMILEE'S EMPIRE	8	71.7	0:10.24	0:46.14 [6]	0:32.87 [2]	0:22.63 [2]	0:11.62 [4]	3.8L	0:32.87	+5
		Sophie Wilcock		600m	600m	(0:13.27)	(0:10.24)	(0:11.01)	(0:11.62)			
7	5	RUNAROUND SUE	4	72.1	0:10.24	0:46.23 [7]	0:32.94 [3]	0:22.70 [3]	0:11.71 [4]	4.3L	0:32.94	+3
		Jai Williams		600m	600m	(0:13.29)	(0:10.24)	(0:10.99)	(0:11.71)			
8	11	LIVELY LASS	11	70.1	0:10.35	0:46.36 [8]	0:32.56 [8]	0:22.21 [8]	0:11.50 [8]	4.8L	0:32.56	+1
		Nathan Thomas		600m	600m	(0:13.80)	(0:10.35)	(0:10.71)	(0:11.50)			
9	3	LUCKY BRIZ	6	66.8	0:11.10	0:53.63 [9]	0:35.11 [9]	0:24.01 [9]	0:12.16 [9]	47.6L	0:35.11	+1
		Andrew Spinks		600m	600m	(0:18.52)	(0:11.10)	(0:11.85)	(0:12.16)			

Scratched: Gypsy Tricks (#2), Song Sung Blue (#10)

Report Created: Sat 3 February 2024 16:37 GMT+1 (Note: Timing is based on position data)

- [] Ranking at each section and finish
- -:--- No data available at this section

NA No data available

- SCN Saddle cloth number DNF Did not finish
  - NF Did not linish
- **DNT** Did not track



Page 1/10

Horse/Jockey Name	All Stashed Up
Final Rank	1
Fastest Section Time (Section)	0:10.30 (600m)
Top Speed [km/h] (Section)	70.3 (600m)
Race State	Finished

Race 6: GREAT NORTHERN BENCHMARK 60 Handicap - 800m

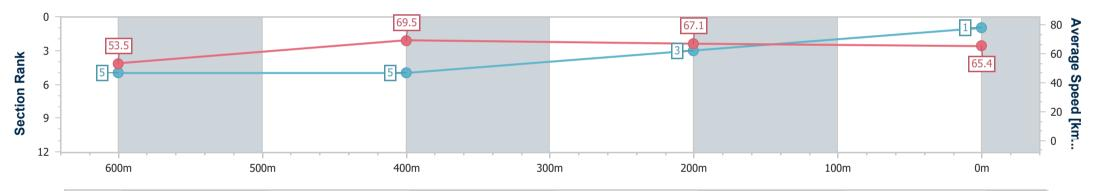


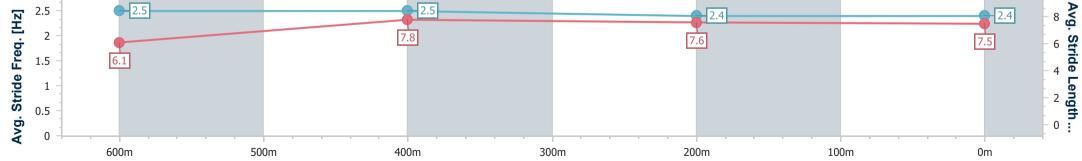
03 February 2024 - 16:08 Track Rating: Good 4, Weather: Fine, Rail Position: +2.5m Entire Course

Section	Overall	600m	400m	200m					
Section Times	0:45.39 [1] (0:13.41)	0:31.98 [5] (0:10.30)	0:21.68 [5] (0:10.67)	0:11.01 [3] (0:11.01)					
Average Speed [km/h]	53.5	69.5	67.1	65.4					
Top Speed [km/h]	70.0	70.3	68.4	66.7					
Avg. Dist. to Rail [m]	1.3	1.1	1.9	1.4					
Avg. Stride Freq. [Hz]	2.5	2.5	2.4	2.4					
Avg. Stride Length [m]	6.1	7.8	7.6	7.5					

0

RACING





## Report Created: Sat 3 February 2024 16:37 GMT+10

[] Ranking at each section and finish

-:--- No data available at this section

NA No data available



Page 2/10

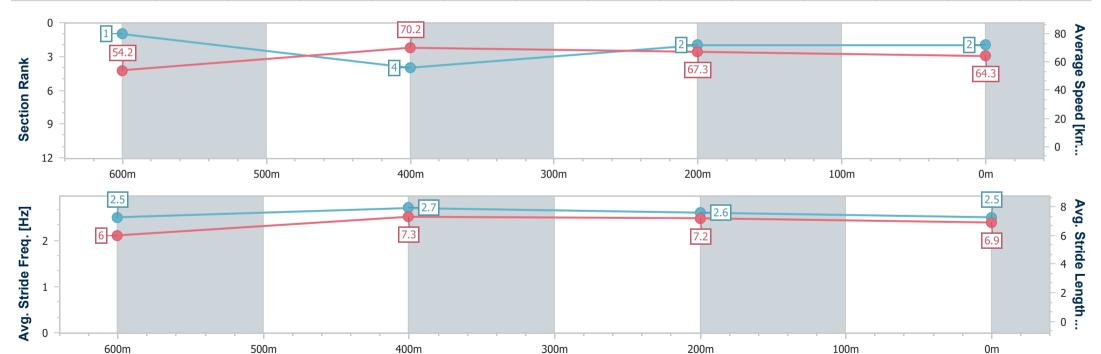
Horse/Jockey Name	Hero's Trinket
Final Rank	2
Fastest Section Time (Section)	0:10.27 (600m)
Top Speed [km/h] (Section)	72.4 (600m)
Race State	Finished

Race 6: GREAT NORTHERN BENCHMARK 60 Handicap - 800m



03 February 2024 - 16:08 Track Rating: Good 4, Weather: Fine, Rail Position: +2.5m Entire Course

Section	Overall	600m	400m	200m					
Section Times	0:45.57 [2] (0:13.27)	0:32.30 [1] (0:10.27)	0:22.03 [4] (0:10.82)	0:11.21 [2] (0:11.21)					
Average Speed [km/h]	54.2	70.2	67.3	64.3					
Top Speed [km/h]	70.0	72.4	70.6	66.6					
Avg. Dist. to Rail [m]	7.3	2.3	2.5	3.1					
Avg. Stride Freq. [Hz]	2.5	2.7	2.6	2.5					
Avg. Stride Length [m]	6.0	7.3	7.2	6.9					



400m

Report Created: Sat 3 February 2024 16:37 GMT+10

Ranking at each section and finish []

No data available at this section -0----

No data available NA



0m

Page 3/10

Horse/Jockey Name	Biz Class
Final Rank	3
Fastest Section Time (Section)	0:10.19 (600m)
Top Speed [km/h] (Section)	71.5 (600m)
Race State	Finished

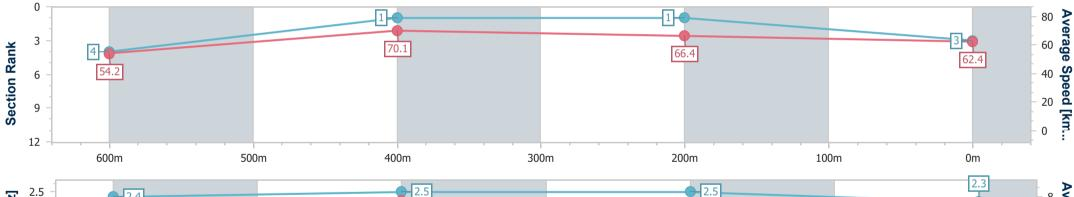
Race 6: GREAT NORTHERN BENCHMARK 60 Handicap - 800m

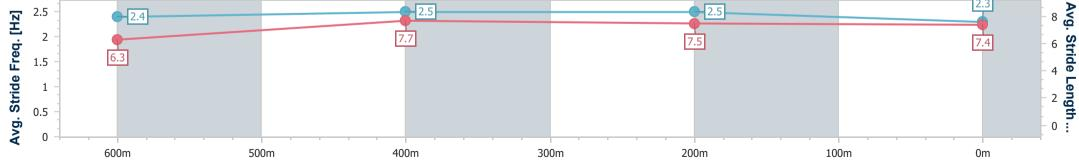


03 February 2024 - 16:08 Track Rating: Good 4, Weather: Fine, Rail Position: +2.5m Entire Course

Section	Overall	600m	400m	200m					
Section Times	0:45.78 [3] (0:13.29)	0:32.49 [4] (0:10.19)	0:22.30 [1] (0:10.78)	0:11.52 [1] (0:11.52)					
Average Speed [km/h]	54.2	70.1	66.4	62.4					
Top Speed [km/h]	69.9	71.5	68.4	64.7					
Avg. Dist. to Rail [m]	2.2	1.5	1.7	0.7					
Avg. Stride Freq. [Hz]	2.4	2.5	2.5	2.3					
Avg. Stride Length [m]	6.3	7.7	7.5	7.4					

RACING





## Report Created: Sat 3 February 2024 16:37 GMT+10

[] Ranking at each section and finish

-:--- No data available at this section

NA No data available



Page 4/10

Horse/Jockey Name	She Is All Magic
Final Rank	Λ
Fastest Section Time (Section)	0:10.33 (600m)
Top Speed [km/h] (Section)	71.5 (600m)
Race State	Finished

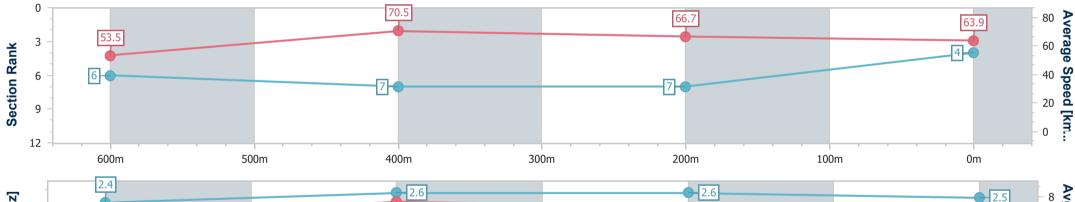
Race 6: GREAT NORTHERN BENCHMARK 60 Handicap - 800m

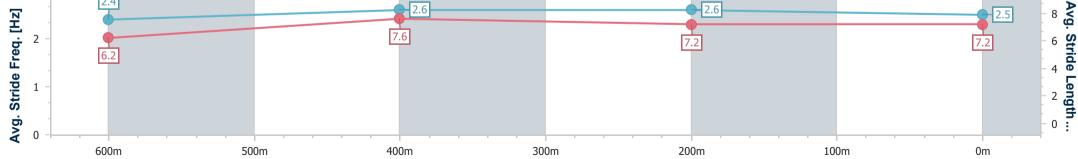


03 February 2024 - 16:08 Track Rating: Good 4, Weather: Fine, Rail Position: +2.5m Entire Course

Section	Overall	600m	400m	200m				
Section Times	0:45.88 [4] (0:13.45)	0:32.43 [6] (0:10.33)	0:22.10 [7] (0:10.84)	0:11.26 [7] (0:11.26)				
Average Speed [km/h]	53.5	70.5	66.7	63.9				
Top Speed [km/h]	71.0	71.5	68.8	66.2				
Avg. Dist. to Rail [m]	7.7	3.1	3.0	4.1				
Avg. Stride Freq. [Hz]	2.4	2.6	2.6	2.5				
Avg. Stride Length [m]	6.2	7.6	7.2	7.2				

RACING QUEENSLAND





Report Created: Sat 3 February 2024 16:37 GMT+10

[] Ranking at each section and finish

-:--- No data available at this section

NA No data available



Page 5/10

Horse/Jockey Name	Blazing Love
Final Rank	5
Fastest Section Time (Section)	0:10.27 (600m)
Top Speed [km/h] (Section)	71.0 (600m)
Race State	Finished

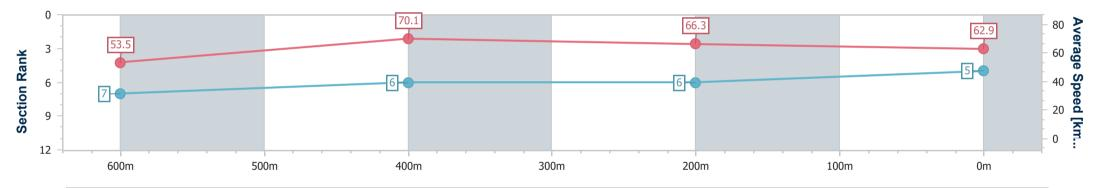
Race 6: GREAT NORTHERN BENCHMARK 60 Handicap - 800m

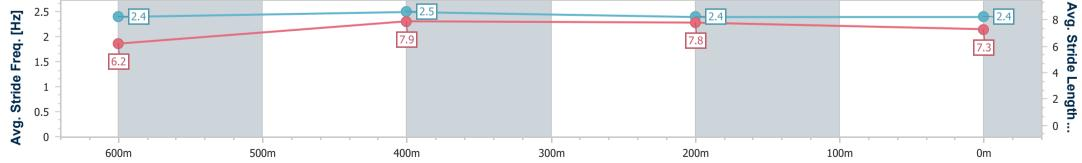


03 February 2024 - 16:08 Track Rating: Good 4, Weather: Fine, Rail Position: +2.5m Entire Course

Section	Overall	600m	400m	200m					
Section Times	0:45.97 [5] (0:13.46)	0:32.51 [7] (0:10.27)	0:22.24 [6] (0:10.81)	0:11.43 [6] (0:11.43)					
Average Speed [km/h]	53.5	70.1	66.3	62.9					
Top Speed [km/h]	69.9	71.0	68.1	65.0					
Avg. Dist. to Rail [m]	3.3	0.9	0.8	0.8					
Avg. Stride Freq. [Hz]	2.4	2.5	2.4	2.4					
Avg. Stride Length [m]	6.2	7.9	7.8	7.3					

RACING QUEENSLAND





## Report Created: Sat 3 February 2024 16:37 GMT+10

[] Ranking at each section and finish

-:--- No data available at this section

NA No data available



Page 6/10

Horse/Jockey Name	Emilee's Empire
Final Rank	6
Fastest Section Time (Section)	0:10.24 (600m)
Top Speed [km/h] (Section)	71.7 (600m)
Race State	Finished

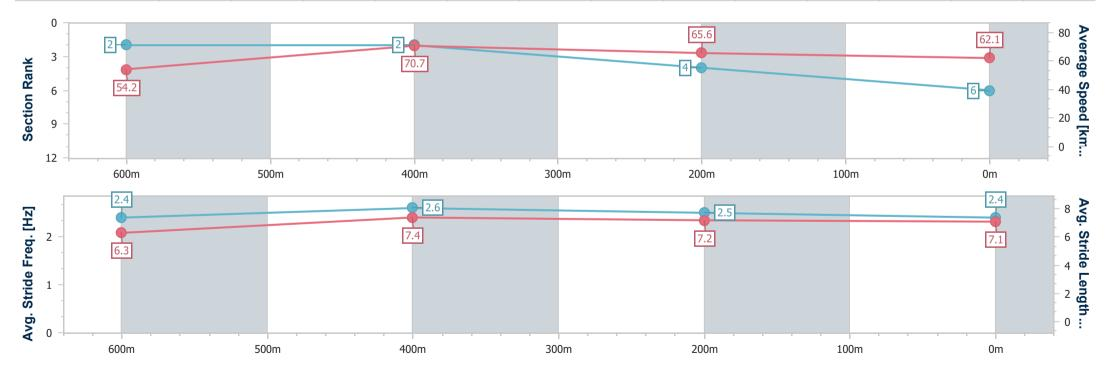
Race 6: GREAT NORTHERN BENCHMARK 60 Handicap - 800m



03 February 2024 - 16:08 Track Rating: Good 4, Weather: Fine, Rail Position: +2.5m Entire Course

Section	Overall	600m	400m	200m					
Section Times	0:46.14 [6] (0:13.27)	0:32.87 [2] (0:10.24)	0:22.63 [2] (0:11.01)	0:11.62 [4] (0:11.62)					
Average Speed [km/h]	54.2	70.7	65.6	62.1					
Top Speed [km/h]	71.1	71.7	67.9	64.2					
Avg. Dist. to Rail [m]	5.7	2.0	2.1	2.5					
Avg. Stride Freq. [Hz]	2.4	2.6	2.5	2.4					
Avg. Stride Length [m]	6.3	7.4	7.2	7.1					

RACING QUEENSLAND



Report Created: Sat 3 February 2024 16:37 GMT+10

[] Ranking at each section and finish

-:--- No data available at this section

NA No data available



Page 7/10

<u> </u>	

Runaround Sue
7
0:10.24 (600m)
72.1 (600m)
Finished

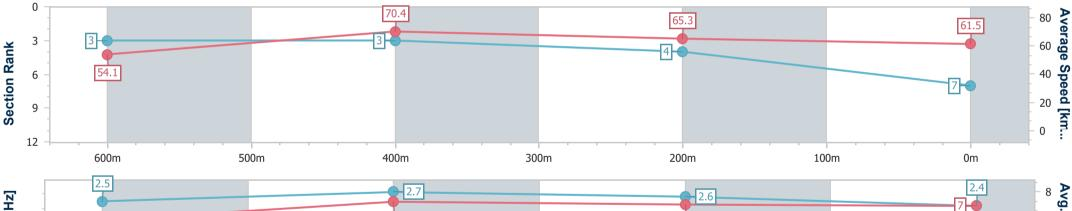
Race 6: GREAT NORTHERN BENCHMARK 60 Handicap - 800m

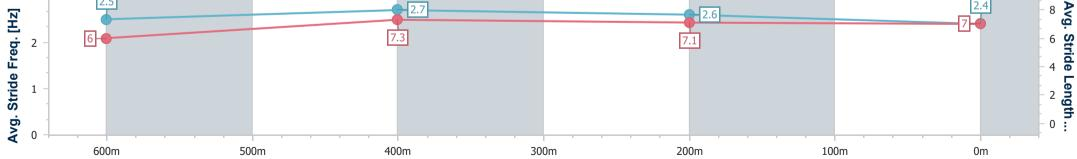


03 February 2024 - 16:08 Track Rating: Good 4, Weather: Fine, Rail Position: +2.5m Entire Course

Section	Overall	600m	400m	200m					
Section Times	0:46.23 [7] (0:13.29)	0:32.94 [3] (0:10.24)	0:22.70 [3] (0:10.99)	0:11.71 [4] (0:11.71)					
Average Speed [km/h]	54.1	70.4	65.3	61.5					
Top Speed [km/h]	71.8	72.1	68.3	64.1					
Avg. Dist. to Rail [m]	5.5	1.4	0.5	1.0					
Avg. Stride Freq. [Hz]	2.5	2.7	2.6	2.4					
Avg. Stride Length [m]	6.0	7.3	7.1	7.0					

RACING QUEENSLAND





Report Created: Sat 3 February 2024 16:37 GMT+10

[] Ranking at each section and finish

-:--- No data available at this section

NA No data available



Page 8/10

Horse/Jockey Name Lively Lass
Final Rank 8
Fastest Section Time (Section) 0:10.35 (600m)
Top Speed [km/h] (Section) 70.1 (600m)
Race State Finished

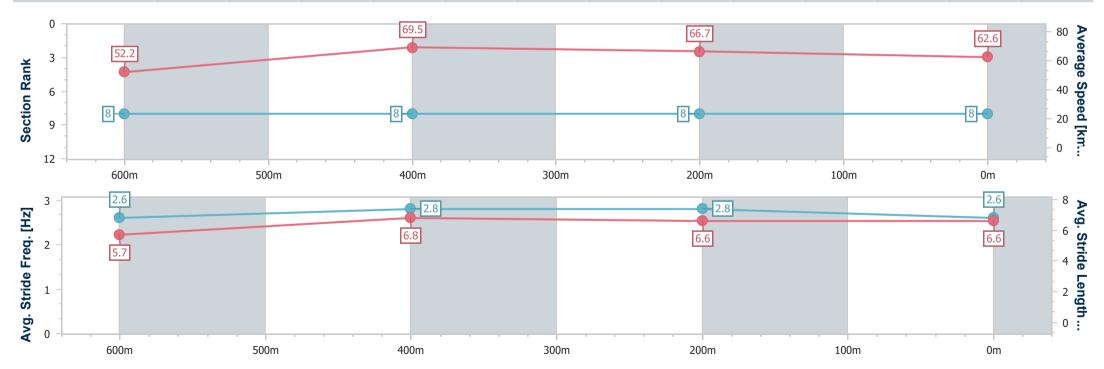
Race 6: GREAT NORTHERN BENCHMARK 60 Handicap - 800m



03 February 2024 - 16:08 Track Rating: Good 4, Weather: Fine, Rail Position: +2.5m Entire Course

Section	Overall	600m	400m	200m					
Section Times	0:46.36 [8] (0:13.80)	0:32.56 [8] (0:10.35)	0:22.21 [8] (0:10.71)	0:11.50 [8] (0:11.50)					
Average Speed [km/h]	52.2	69.5	66.7	62.6					
Top Speed [km/h]	69.1	70.1	68.6	65.3					
Avg. Dist. to Rail [m]	9.1	2.5	1.0	0.4					
Avg. Stride Freq. [Hz]	2.6	2.8	2.8	2.6					
Avg. Stride Length [m]	5.7	6.8	6.6	6.6					

RACING QUEENSLAND



#### Report Created: Sat 3 February 2024 16:37 GMT+10

[] Ranking at each section and finish

-:--- No data available at this section

NA No data available



Page 9/10

Horse/Jockey Name	Lucky Briz
Final Rank	9
Fastest Section Time (Section)	0:11.10 (600m)
Top Speed [km/h] (Section)	66.8 (600m)
Race State	Finished

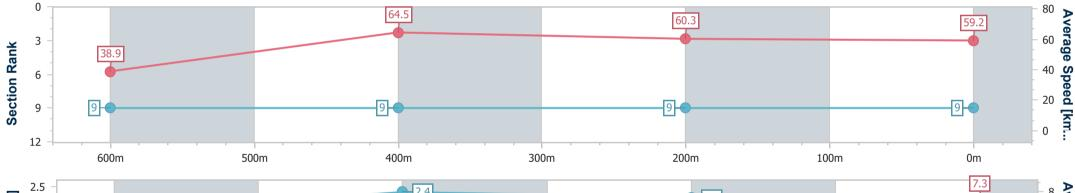
Race 6: GREAT NORTHERN BENCHMARK 60 Handicap - 800m

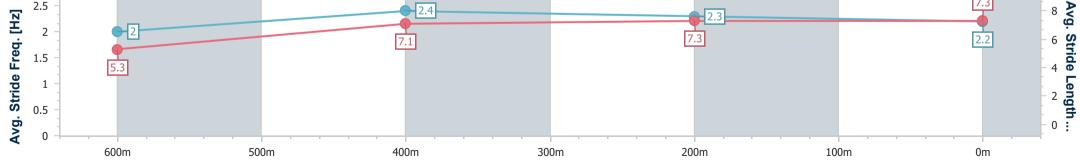


03 February 2024 - 16:08 Track Rating: Good 4, Weather: Fine, Rail Position: +2.5m Entire Course

Section	Overall	600m	400m	200m					
Section Times	0:53.63 [9] (0:18.52)	0:35.11 [9] (0:11.10)	0:24.01 [9] (0:11.85)	0:12.16 [9] (0:12.16)					
Average Speed [km/h]	38.9	64.5	60.3	59.2					
Top Speed [km/h]	65.5	66.8	61.8	61.1					
Avg. Dist. to Rail [m]	5.6	1.3	1.6	1.5					
Avg. Stride Freq. [Hz]	2.0	2.4	2.3	2.2					
Avg. Stride Length [m]	5.3	7.1	7.3	7.3					

RACING QUEENSLAND





## Report Created: Sat 3 February 2024 16:37 GMT+10

[] Ranking at each section and finish

-:--- No data available at this section

NA No data available



Page 10/10