

# Race 5: MAGIC MILLIONS MARCH CATALOGUE OUT NOW BENCHMARK 62 Handicap - 1200m

07 February 2024 - 16:34



Track Rating: Good 4, Weather: Fine, Rail Position: +9.5 Entire

Section Field		5				Overall 1:11.05 (0:13.78)	1000m 0:57.27 (0:11.09)	800m 0:46.18 (0:11.34)	600m 0:34.84 (0:11.38)	400m 0:23.46 (0:11.46)	200m 0:12.00 (0:12.00)		Last 600m 0:34.84	
Rank	TAB	3 Horse/Jockey	Barrier	Top Speed [km/h]	Fastest Section							Margin		Distance Travelled [m]
1	4	FAIRWAY CHOICE	2	67.2	0:11.10	1:11.05 [1]	0:56.80 [5]	0:45.69 [5]	0:34.34 [5]	0:22.94 [5]	0:11.84 [3]	1:11.05	0:34.34	
		Kyle Wilson-Taylor		1000m	400m	(0:14.25)	(0:11.11)	(0:11.35)	(0:11.40)	(0:11.10)	(0:11.84)			
2	1	ENABLER	3	66.2	0:11.19	1:11.39 [2]	0:57.27 [4]	0:46.06 [4]	0:34.87 [4]	0:23.60 [3]	0:12.31 [2]	1.99L	0:34.87	+6
		Jake Molloy		800m	800m	(0:14.12)	(0:11.21)	(0:11.19)	(0:11.27)	(0:11.29)	(0:12.31)			
3	6	MA'S EPIC	9	77.7	0:10.42	1:11.62 [3]	0:57.29 [6]	0:45.53 [7]	0:33.71 [7]	0:21.75 [7]	0:10.42 [7]	3.31L	0:33.71	+4
		Casey Waddell		200m	200m	(0:14.33)	(0:11.76)	(0:11.82)	(0:11.96)	(0:11.33)	(0:10.42)			
4	8	IRISH MAUDIE	1	66.4	0:11.20	1:11.69 [4]	0:57.21 [7]	0:45.93 [6]	0:34.70 [6]	0:23.49 [6]	0:12.29 [6]	3.73L	0:34.70	+0
		Ryan Maloney		1000m	400m	(0:14.48)	(0:11.28)	(0:11.23)	(0:11.21)	(0:11.20)	(0:12.29)			
5	9	SHOT OUT	4	66.4	0:11.03	1:12.00 [5]	0:58.16 [2]	0:47.13 [2]	0:35.79 [1]	0:24.41 [1]	0:12.95 [1]	5.59L	0:35.79	-5
		James Orman		1000m	1000m	(0:13.84)	(0:11.03)	(0:11.34)	(0:11.38)	(0:11.46)	(0:12.95)			
6	10	IN BARCELONA	10	66.6	0:11.09	1:12.05 [6]	0:58.27 [1]	0:47.18 [1]	0:35.74 [2]	0:24.34 [2]	0:12.84 [4]	5.87L	0:35.74	+1
		Cejay Graham		1000m	1000m	(0:13.78)	(0:11.09)	(0:11.44)	(0:11.40)	(0:11.50)	(0:12.84)			
7	7	SHAPIN POWER	6	66.3	0:11.09	1:12.68 [7]	0:58.67 [3]	0:47.58 [3]	0:36.21 [3]	0:24.84 [4]	0:13.30 [5]	9.56L	0:36.21	-2
		Martin Harley		1000m	1000m	(0:14.01)	(0:11.09)	(0:11.37)	(0:11.37)	(0:11.54)	(0:13.30)			

Scratched: Kai Tak (#5), West Cork (#3), Crymenotears (#2)

Report Created: Wed 7 February 2024 16:48 GMT+ (Note: Timing is based on position data)

[] -:--.--NA Ranking at each section and finish No data available at this section

No data available

SCN Saddle cloth number
DNF Did not finish

DNF DNT

Did not track

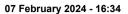




Horse/Jockey Name	Fairway Choice
Final Rank	1
Fastest Section Time (Section)	0:11.10 (400m)
Top Speed [km/h] (Section)	67.2 (1000m)
Race State	Finished



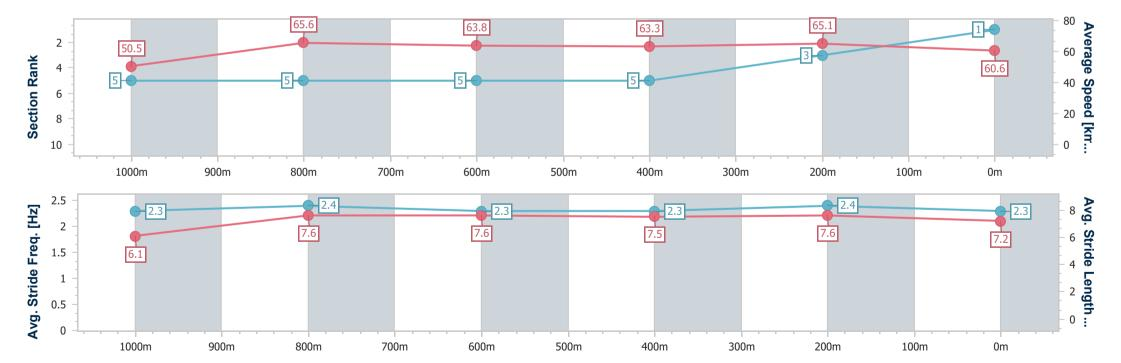
### Race 5: MAGIC MILLIONS MARCH CATALOGUE OUT NOW BENCHMARK 62 Handicap - 1200m



Track Rating: Good 4, Weather: Fine, Rail Position: +9.5 Entire



Section	Overall	1000m	800m	600m	400m	200m
Section Times	1:11.05 [1] (0:14.25)	0:56.80 [5] (0:11.11)	0:45.69 [5] (0:11.35)	0:34.34 [5] (0:11.40)	0:22.94 [5] (0:11.10)	0:11.84 [3] (0:11.84)
Average Speed [km/h]	50.5	65.6	63.8	63.3	65.1	60.6
Top Speed [km/h]	65.3	67.2	65.7	66.0	66.2	63.7
Avg. Dist. to Rail [m]	0.9	1.7	1.3	1.4	3.6	3.1
Avg. Stride Freq. [Hz]	2.3	2.4	2.3	2.3	2.4	2.3
Avg. Stride Length [m]	6.1	7.6	7.6	7.5	7.6	7.2



Report Created: Wed 7 February 2024 16:48 GMT+10

[] Ranking at each section and finish

-:--- No data available at this section

NA No data available



Page 2/8



Horse/Jockey Name	Enabler
Final Rank	2
Fastest Section Time (Section)	0:11.19 (800m)
Top Speed [km/h] (Section)	66.2 (800m)
Race State	Finished



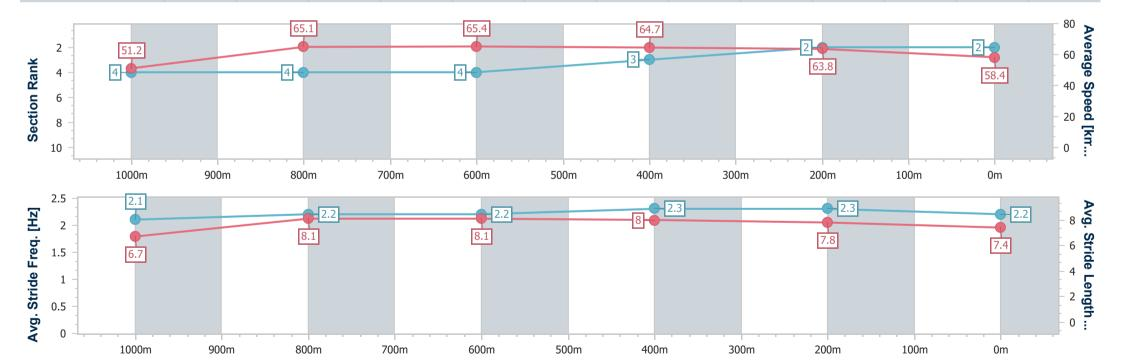
Race 5: MAGIC MILLIONS MARCH CATALOGUE OUT NOW BENCHMARK 62 Handicap - 1200m

BRISBANE RACING CLUB

07 February 2024 - 16:34

Track Rating: Good 4, Weather: Fine, Rail Position: +9.5 Entire

Section	Overall	1000m	800m	600m	400m	200m
Section Times	1:11.39 [2] (0:14.12)	0:57.27 [4] (0:11.21)	0:46.06 [4] (0:11.19)	0:34.87 [4] (0:11.27)	0:23.60 [3] (0:11.29)	0:12.31 [2] (0:12.31)
Average Speed [km/h]	51.2	65.1	65.4	64.7	63.8	58.4
Top Speed [km/h]	66.1	65.7	66.2	65.8	65.0	61.5
Avg. Dist. to Rail [m]	2.7	3.3	3.0	3.2	4.3	3.6
Avg. Stride Freq. [Hz]	2.1	2.2	2.2	2.3	2.3	2.2
Avg. Stride Length [m]	6.7	8.1	8.1	8.0	7.8	7.4



Report Created: Wed 7 February 2024 16:48 GMT+10

[] Ranking at each section and finish

-:--- No data available at this section

NA No data available



Page 3/8



Horse/Jockey Name	Ma's Epic
Final Rank	3
Fastest Section Time (Section)	0:10.42 (200m)
Top Speed [km/h] (Section)	77.7 (200m)
Pace State	Finished



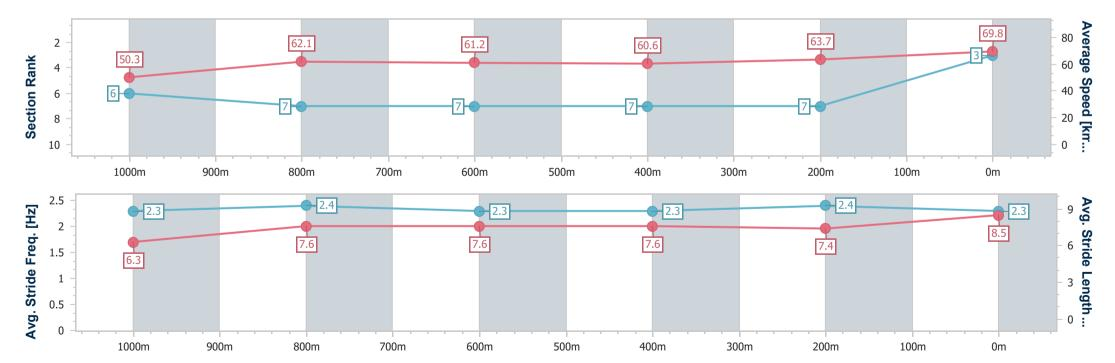
### Race 5: MAGIC MILLIONS MARCH CATALOGUE OUT NOW BENCHMARK 62 Handicap - 1200m

07 February 2024 - 16:34

Track Rating: Good 4, Weather: Fine, Rail Position: +9.5 Entire



	Section	Overall	1000m	800m	600m	400m	200m
S	Section Times	1:11.62 [3] (0:14.33)	0:57.29 [6] (0:11.76)	0:45.53 [7] (0:11.82)	0:33.71 [7] (0:11.96)	0:21.75 [7] (0:11.33)	0:10.42 [7] (0:10.42)
Aver	rage Speed [km/h]	50.3	62.1	61.2	60.6	63.7	69.8
То	p Speed [km/h]	64.3	65.7	65.6	64.4	65.6	77.7
Avg	. Dist. to Rail [m]	3.9	2.2	1.7	1.2	2.8	4.8
Avg.	. Stride Freq. [Hz]	2.3	2.4	2.3	2.3	2.4	2.3
Avg.	Stride Length [m]	6.3	7.6	7.6	7.6	7.4	8.5



Report Created: Wed 7 February 2024 16:48 GMT+10

[] Ranking at each section and finish

-:--- No data available at this section

NA No data available



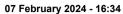
Page 4/8



Horse/Jockey Name	Irish Maudie
Final Rank	4
Fastest Section Time (Section)	0:11.20 (400m)
Top Speed [km/h] (Section)	66.4 (1000m)
Race State	Finished



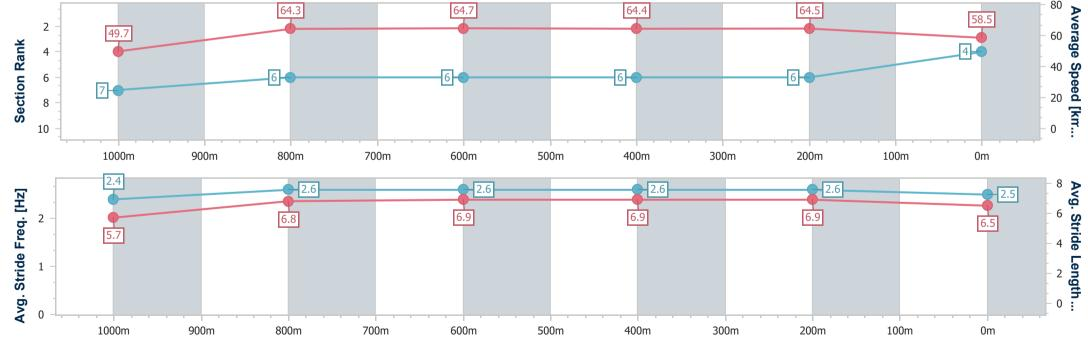
### Race 5: MAGIC MILLIONS MARCH CATALOGUE OUT NOW BENCHMARK 62 Handicap - 1200m



Track Rating: Good 4, Weather: Fine, Rail Position: +9.5 Entire



Section	Overall	1000m	800m	600m	400m	200m			
Section Times	1:11.69 [4] (0:14.48)	0:57.21 [7] (0:11.28)	0:45.93 [6] (0:11.23)	0:34.70 [6] (0:11.21)	0:23.49 [6] (0:11.20)	0:12.29 [6] (0:12.29)			
Average Speed [km/h]	49.7	64.3	64.7	64.4	64.5	58.5			
Top Speed [km/h]	61.5	66.4	66.0	65.0	66.1	62.5			
Avg. Dist. to Rail [m]	1.0	1.6	1.5	1.2	3.6	5.7			
Avg. Stride Freq. [Hz]	2.4	2.6	2.6	2.6	2.6	2.5			
Avg. Stride Length [m]	5.7	6.8	6.9	6.9	6.9	6.5			



Report Created: Wed 7 February 2024 16:48 GMT+10

[] Ranking at each section and finish

-:--- No data available at this section

NA No data available






Horse/Jockey Name	Shot Out
Final Rank	5
Fastest Section Time (Section)	0:11.03 (1000m)
Top Speed [km/h] (Section)	66.4 (1000m)
Race State	Finished



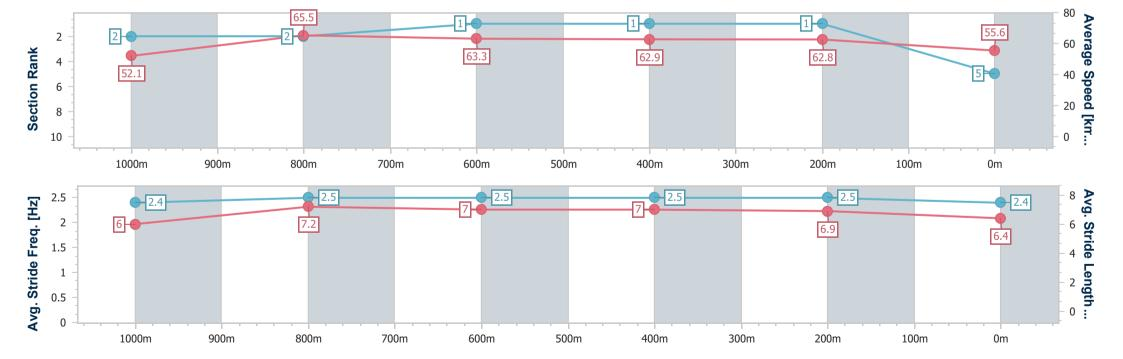
## Race 5: MAGIC MILLIONS MARCH CATALOGUE OUT NOW BENCHMARK 62 Handicap - 1200m



Track Rating: Good 4, Weather: Fine, Rail Position: +9.5 Entire



Section	Overall	1000m	800m	600m	400m	200m				
Section Times	1:12.00 [5] (0:13.84)	0:58.16 [2] (0:11.03)	0:47.13 [2] (0:11.34)	0:35.79 [1] (0:11.38)	0:24.41 [1] (0:11.46)	0:12.95 [1] (0:12.95)				
Average Speed [km/h]	52.1	65.5	63.3	62.9	62.8	55.6				
Top Speed [km/h]	64.8	66.4	64.5	64.0	64.5	59.1				
Avg. Dist. to Rail [m]	2.0	0.7	0.5	1.7	0.7	0.4				
Avg. Stride Freq. [Hz]	2.4	2.5	2.5	2.5	2.5	2.4				
Avg. Stride Length [m]	6.0	7.2	7.0	7.0	6.9	6.4				



Report Created: Wed 7 February 2024 16:48 GMT+10

[] Ranking at each section and finish

-:--- No data available at this section

NA No data available



Page 6/8



Horse/Jockey Name	In Barcelona
Final Rank	6
Fastest Section Time (Section)	0:11.09 (1000m)
Top Speed [km/h] (Section)	66.6 (1000m)
Pace State	Finished



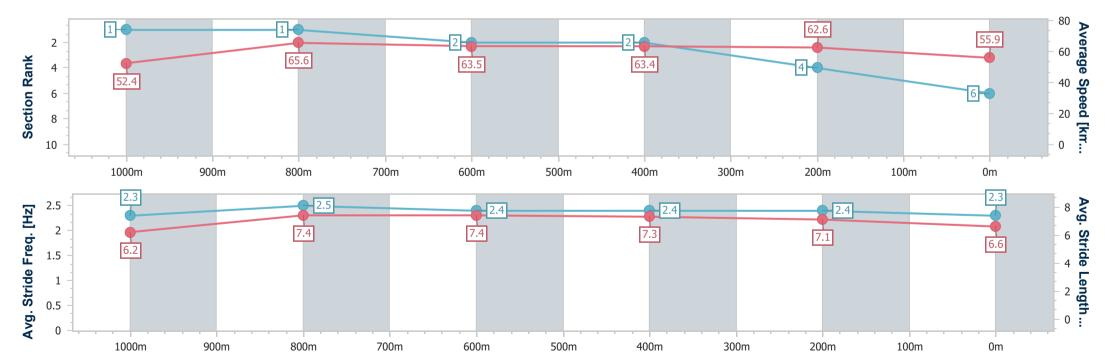
### Race 5: MAGIC MILLIONS MARCH CATALOGUE OUT NOW BENCHMARK 62 Handicap - 1200m

07 February 2024 - 16:34

Track Rating: Good 4, Weather: Fine, Rail Position: +9.5 Entire



Section	Overall	1000m	800m	600m	400m	200m				
Section Times	1:12.05 [6] (0:13.78)	0:58.27 [1] (0:11.09)	0:47.18 [1] (0:11.44)	0:35.74 [2] (0:11.40)	0:24.34 [2] (0:11.50)	0:12.84 [4] (0:12.84)				
Average Speed [km/h]	52.4	65.6	63.5	63.4	62.6	55.9				
Top Speed [km/h]	66.6	66.6	65.4	65.0	65.6	59.7				
Avg. Dist. to Rail [m]	4.6	2.1	1.8	0.9	0.8	0.9				
Avg. Stride Freq. [Hz]	2.3	2.5	2.4	2.4	2.4	2.3				
Avg. Stride Length [m]	6.2	7.4	7.4	7.3	7.1	6.6				



Report Created: Wed 7 February 2024 16:48 GMT+10

[] Ranking at each section and finish

-:--- No data available at this section

NA No data available



Page 7/8



Horse/Jockey Name	Shapin Power
Final Rank	7
Fastest Section Time (Section)	0:11.09 (1000m)
Top Speed [km/h] (Section)	66.3 (1000m)
Race State	Finished



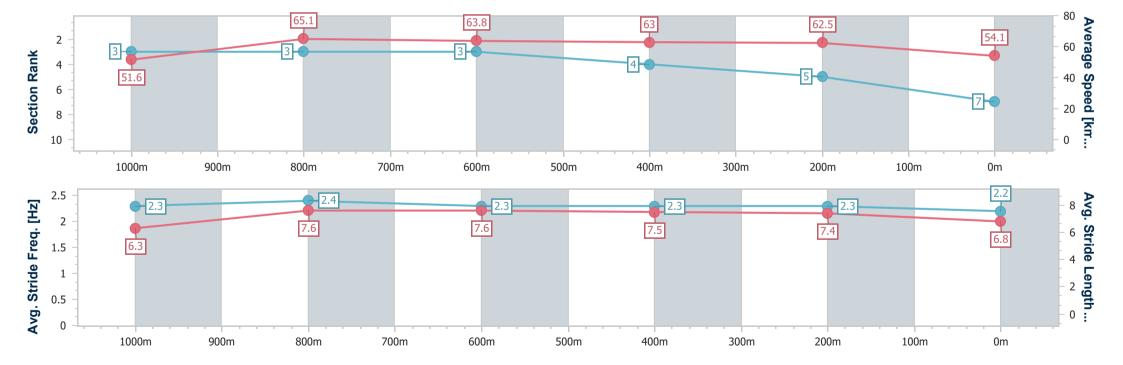
### Race 5: MAGIC MILLIONS MARCH CATALOGUE OUT NOW BENCHMARK 62 Handicap - 1200m

07 February 2024 - 16:34

Track Rating: Good 4, Weather: Fine, Rail Position: +9.5 Entire



Section	Overall	1000m	800m	600m	400m	200m				
Section Times	1:12.68 [7] (0:14.01)	0:58.67 [3] (0:11.09)	0:47.58 [3] (0:11.37)	0:36.21 [3] (0:11.37)	0:24.84 [4] (0:11.54)	0:13.30 [5] (0:13.30)				
Average Speed [km/h]	51.6	65.1	63.8	63.0	62.5	54.1				
Top Speed [km/h]	65.4	66.3	65.5	64.7	64.1	58.8				
Avg. Dist. to Rail [m]	3.1	1.3	0.9	0.5	0.8	1.9				
Avg. Stride Freq. [Hz]	2.3	2.4	2.3	2.3	2.3	2.2				
Avg. Stride Length [m]	6.3	7.6	7.6	7.5	7.4	6.8				I



Report Created: Wed 7 February 2024 16:48 GMT+10

[] Ranking at each section and finish

-:--- No data available at this section

NA No data available



Page 8/8