

Race 1: RITCHIE BROTHERS Class 5 Handicap - 1100m

10 February 2024 - 13:41



Track Rating: Synthetic , Weather: Overcast, Rail Position: True

Section Field		s				Overall 1:03.88 (0:07.67)	1000m 0:56.21 (0:10.47)	800m 0:45.74 (0:10.61)	600m 0:35.13 (0:11.10)	400m 0:24.03 (0:11.61)	200m 0:12.42 (0:12.42)		Last 600m 0:35.13	
Rank	TAE	3 Horse/Jockey	Barrier	Top Speed [km/h]	Fastest Section							Margin		Distance Travelled [m]
1	2	JAMAICAN RUMBA	5	70.2	0:07.67	1:03.88 [1]	0:56.21 [1]	0:45.74 [1]	0:35.13 [1]	0:24.03 [1]	0:12.42 [1]	1:03.88	0:35.13	
		Jasper Franklin		1000m	Overall	(0:07.67)	(0:10.47)	(0:10.61)	(0:11.10)	(0:11.61)	(0:12.42)			
2	1	DATA PATCH	1	69.6	0:07.86	1:04.99 [2]	0:57.13 [2]	0:46.60 [2]	0:36.07 [2]	0:24.99 [2]	0:12.98 [2]	6.5L	0:36.07	+1
		Elione Chaves		1000m	Overall	(0:07.86)	(0:10.53)	(0:10.53)	(0:11.08)	(0:12.01)	(0:12.98)			
3	3	GEE BEE ESS	4	70.6	0:08.20	1:05.02 [3]	0:56.82 [3]	0:46.29 [3]	0:35.81 [3]	0:24.78 [3]	0:12.80 [3]	6.7L	0:35.81	+3
		Sariah Champkin		800m	Overall	(0:08.20)	(0:10.53)	(0:10.48)	(0:11.03)	(0:11.98)	(0:12.80)			
4	5	GALBALAN	6	70.2	0:08.22	1:06.65 [4]	0:58.43 [4]	0:47.91 [4]	0:37.38 [4]	0:26.07 [4]	0:13.71 [4]	16.2L	0:37.38	+4
		Anthony Allen		1000m	Overall	(0:08.22)	(0:10.52)	(0:10.53)	(0:11.31)	(0:12.36)	(0:13.71)			

Scratched: Deep Blast (#4), Facetious (#6)

Report Created: Sat 10 February 2024 13:55 GMT+ (Note: Timing is based on position data)

- [] Ranking at each section and finish
- No data available at this section -0-----

NA No data available SCN Saddle cloth number DNF Did not finish

DNT

Did not track



Page 1/5

Horse/Jockey Name	Jamaican Rumba
Final Rank	1
Fastest Section Time (Section)	0:07.67 (Overall)
Top Speed [km/h] (Section)	70.2 (1000m)
Race State	Finished

Race 1: RITCHIE BROTHERS Class 5 Handicap - 1100m



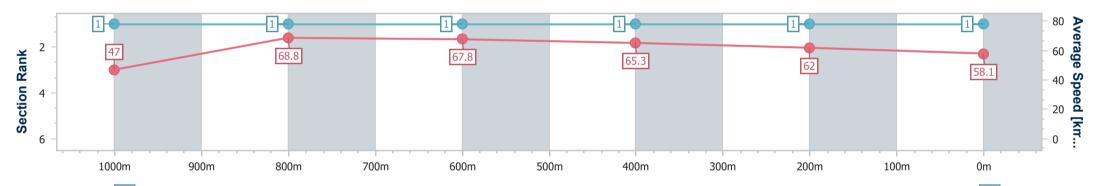
Page 2/5

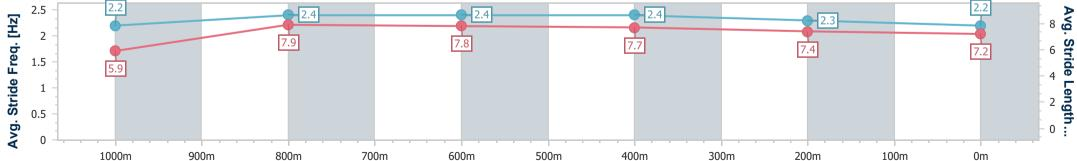
TRIPLESDATA

data processed by

10 February 2024 - 13:41 Track Rating: Synthetic , Weather: Overcast, Rail Position: True

Section	Overall	1000m	800m	600m	400m	200m				
Section Times	1:03.88 [1] (0:07.67)	0:56.21 [1] (0:10.47)	0:45.74 [1] (0:10.61)	0:35.13 [1] (0:11.10)	0:24.03 [1] (0:11.61)	0:12.42 [1] (0:12.42)				
Average Speed [km/h]	47.0	68.8	67.8	65.3	62.0	58.1				
Top Speed [km/h]	67.2	70.2	69.8	67.7	63.1	61.0				
Avg. Dist. to Rail [m]	2.3	0.9	0.5	0.9	0.5	0.2				
Avg. Stride Freq. [Hz]	2.2	2.4	2.4	2.4	2.3	2.2				
Avg. Stride Length [m]	5.9	7.9	7.8	7.7	7.4	7.2				





Report Created: Sat 10 February 2024 13:55 GMT+10

[] Ranking at each section and finish

-:--- No data available at this section

NA No data available

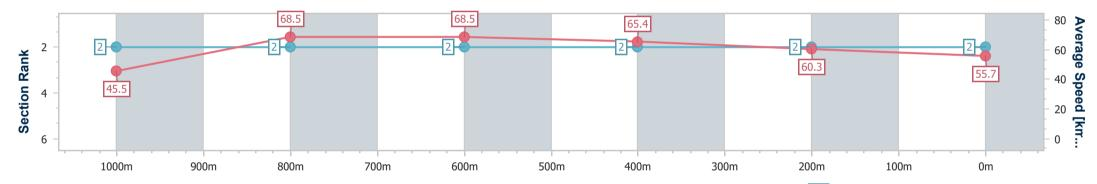
Horse/Jockey Name	Data Patch
Final Rank	2
Fastest Section Time (Section)	0:07.86 (Overall)
Top Speed [km/h] (Section)	69.6 (1000m)
Race State	Finished

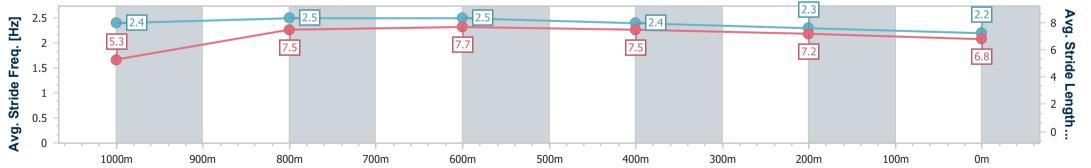
Race 1: RITCHIE BROTHERS Class 5 Handicap - 1100m



10 February 2024 - 13:41 Track Rating: Synthetic , Weather: Overcast, Rail Position: True

Section	Overall	1000m	800m	600m	400m	200m				
Section Times	1:04.99 [2] (0:07.86)	0:57.13 [2] (0:10.53)	0:46.60 [2] (0:10.53)	0:36.07 [2] (0:11.08)	0:24.99 [2] (0:12.01)	0:12.98 [2] (0:12.98)				
Average Speed [km/h]	45.5	68.5	68.5	65.4	60.3	55.7				
Top Speed [km/h]	65.3	69.6	69.4	68.2	61.9	59.6				
Avg. Dist. to Rail [m]	0.5	0.2	0.7	1.3	1.9	2.2				
Avg. Stride Freq. [Hz]	2.4	2.5	2.5	2.4	2.3	2.2				
Avg. Stride Length [m]	5.3	7.5	7.7	7.5	7.2	6.8				





Report Created: Sat 10 February 2024 13:55 GMT+10

[] Ranking at each section and finish

-:--- No data available at this section

NA No data available



Page 3/5

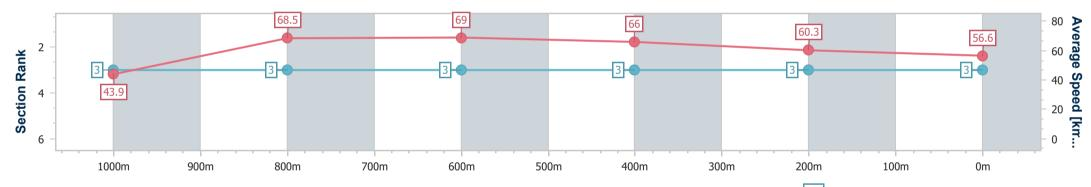
Horse/Jockey Name	Gee Bee Ess
Final Rank	3
Fastest Section Time (Section)	0:08.20 (Overall)
Top Speed [km/h] (Section)	70.6 (800m)
Race State	Finished

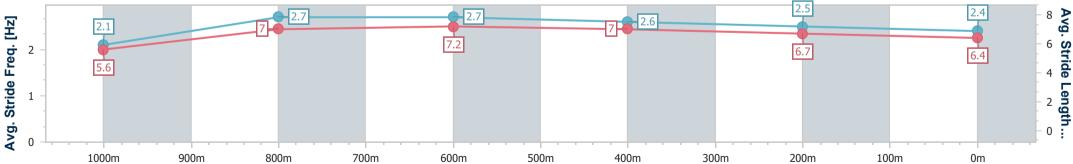
Race 1: RITCHIE BROTHERS Class 5 Handicap - 1100m



10 February 2024 - 13:41 Track Rating: Synthetic , Weather: Overcast, Rail Position: True

Section	Overall	1000m	800m	600m	400m	200m			
Section Times	1:05.02 [3] (0:08.20)	0:56.82 [3] (0:10.53)	0:46.29 [3] (0:10.48)	0:35.81 [3] (0:11.03)	0:24.78 [3] (0:11.98)	0:12.80 [3] (0:12.80)			
Average Speed [km/h]	43.9	68.5	69.0	66.0	60.3	56.6			
Top Speed [km/h]	62.6	70.2	70.6	69.7	62.3	58.9			
Avg. Dist. to Rail [m]	1.7	0.8	1.5	2.2	1.2	2.0			
Avg. Stride Freq. [Hz]	2.1	2.7	2.7	2.6	2.5	2.4			
Avg. Stride Length [m]	5.6	7.0	7.2	7.0	6.7	6.4			





Report Created: Sat 10 February 2024 13:55 GMT+10

[] Ranking at each section and finish

-:--- No data available at this section

NA No data available



Page 4/5

Horse/Jockey Name	Galbalan
Final Rank	4
Fastest Section Time (Section)	0:08.22 (Overall)
Top Speed [km/h] (Section)	70.2 (1000m)
Race State	Finished

Race 1: RITCHIE BROTHERS Class 5 Handicap - 1100m

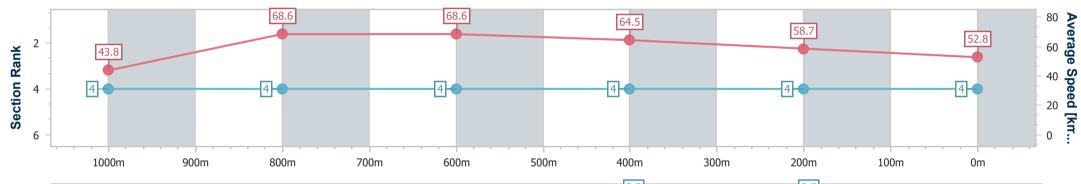


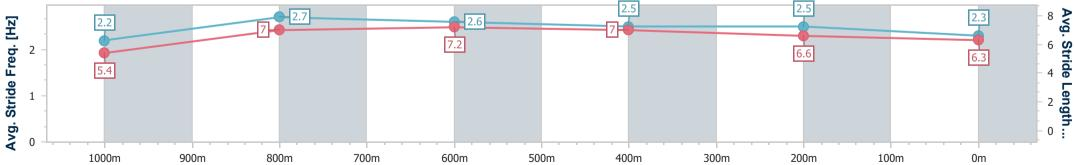
Page 5/5

data processed by

10 February 2024 - 13:41 Track Rating: Synthetic , Weather: Overcast, Rail Position: True

Section	Overall	1000m	800m	600m	400m	200m			
Section Times	1:06.65 [4] (0:08.22)	0:58.43 [4] (0:10.52)	0:47.91 [4] (0:10.53)	0:37.38 [4] (0:11.31)	0:26.07 [4] (0:12.36)	0:13.71 [4] (0:13.71)			
Average Speed [km/h]	43.8	68.6	68.6	64.5	58.7	52.8			
Top Speed [km/h]	63.4	70.2	69.8	68.0	60.6	56.3			
Avg. Dist. to Rail [m]	2.9	1.6	1.4	2.3	4.6	5.3			
Avg. Stride Freq. [Hz]	2.2	2.7	2.6	2.5	2.5	2.3			
Avg. Stride Length [m]	5.4	7.0	7.2	7.0	6.6	6.3			





Report Created: Sat 10 February 2024 13:55 GMT+10

[] Ranking at each section and finish

-:--- No data available at this section

NA No data available