

# **Rockhampton QLD**

# Race 10: PHIL PEEL JEWELLERS BENCHMARK 70 Handicap - 1100m



16 February 2024 - 5:42PM

Track Rating: Soft 7, Weather: Unknown, Rail Position: +3.5m

Section Field Time	es						Overall 1:04.82 (0:07.53)	L1000 0:57.28 (0:11.22)	L800 0:46.06 (0:11.67)	L600 0:34.39 (0:11.02)	L400 0:23.38 (0:11.19)	L200 0:12.18 (0:12.18)		
Position	#	Horse/Jockey	Barrier	Top Speed [km/h]	Fastest Section	First 400m							Margin	Distance Travelled From Winner [m]
1	4	HONKYTONK DIVA	14	68.6	0:08.06	0:25.37	1:04.82	0:56.76 [11]	0:45.10 [12]	0:33.70 [11]	0:23.00 [7]	0:12.10 [3]	1:04.82	
		Justin Stanley		400-200	1000-800		(0:08.06)	(0:11.66)	(0:11.40)	(0:10.70)	(0:10.90)	(0:12.10)		
2	3	I PROMISE YOU	9	67.2	0:07.56	0:24.63	1:04.87	0:57.31 [2]	0:46.02 [3]	0:34.40 [4]	0:23.31 [4]	0:12.13 [4]	0.31L	+6
		Alisha Donald		400-200	1000-800		(0:07.56)	(0:11.28)	(0:11.62)	(0:11.09)	(0:11.18)	(0:12.13)		
3	13	VALTINO	3	67.2	0:07.53	0:24.51	1:05.03	0:57.50 [1]	0:46.24 [2]	0:34.58 [3]	0:23.59 [1]	0:12.40 [1]	1.28L	+1
		Warwick Satherley		400-200	1000-800		(0:07.53)	(0:11.26)	(0:11.66)	(0:10.99)	(0:11.19)	(0:12.40)		
4	5	THISLAND IS MYLAND	4	67.6	0:07.74	0:24.96	1:05.06	0:57.32 [6]	0:45.98 [7]	0:34.34 [6]	0:23.51 [3]	0:12.40 [2]	1.45L	+0
		Les Tilley		400-200	1000-800		(0:07.74)	(0:11.34)	(0:11.64)	(0:10.83)	(0:11.11)	(0:12.40)		
5	7	POET'S GIRL	11	66.2	0:07.76	0:25.07	1:05.18	0:57.42 [7]	0:45.86 [8]	0:34.39 [7]	0:23.10 [11]	0:11.77 [10]	2.17L	+2
		Yvette Lewis		400-200	1000-800		(0:07.76)	(0:11.56)	(0:11.47)	(0:11.28)	(0:11.33)	(0:11.77)		
6	12	SHARWIN	7	67.2	0:07.86	0:25.16	1:05.27	0:57.41 [9]	0:45.88 [9]	0:34.19 [10]	0:23.35 [10]	0:12.18 [6]	2.66L	+3
		Tasha Chambers		400-200	1000-800		(0:07.86)	(0:11.53)	(0:11.69)	(0:10.84)	(0:11.17)	(0:12.18)		
7	6	BETTER RAIN	8	66.5	0:07.71	0:24.72	1:05.65	0:57.94 [5]	0:46.59 [6]	0:35.21 [2]	0:24.04 [5]	0:12.63 [5]	4.92L	+4
		Ashley Butler		600-400	1000-800		(0:07.71)	(0:11.35)	(0:11.38)	(0:11.17)	(0:11.41)	(0:12.63)		
8	10	MAGIC ON ICE	1	66.9	0:07.59	0:24.95	1:05.79	0:58.20 [4]	0:46.75 [5]	0:34.98 [8]	0:23.96 [8]	0:12.58 [8]	5.76L	+2
		Karl Zechner		400-200	1000-800		(0:07.59)	(0:11.45)	(0:11.77)	(0:11.02)	(0:11.38)	(0:12.57)		
9	1	FANAAR	10	67.4	0:07.93	0:25.28	1:05.91	0:57.98 [10]	0:46.43 [10]	0:34.74 [12]	0:23.83 [12]	0:12.44 [11]	6.43L	+7
		Adrian Layt		400-200	1000-800		(0:07.93)	(0:11.55)	(0:11.69)	(0:10.91)	(0:11.39)	(0:12.44)		
10	9	ВЕРРЕ	6	66.6	0:07.79	0:24.74	1:06.09	0:58.30 [8]	0:47.07 [4]	0:35.44 [5]	0:24.34 [6]	0:12.79 [9]	7.52L	+4
		Sophie Wilcock		600-400	1000-800		(0:07.79)	(0:11.23)	(0:11.63)	(0:11.10)	(0:11.55)	(0:12.79)		

Scratched: Captain Fox (#2), Rubunkar (#11), Whoshotthemagician (#15)

Report Created: Fri 16 February 2024 19:27:14 GMT+11 (Note: Timing is based on positional data)

Position in running at each section and finish No data available at this section

Saddle cloth number







# **Rockhampton QLD**

# Race 10: PHIL PEEL JEWELLERS BENCHMARK 70 Handicap - 1100m



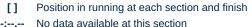
16 February 2024 - 5:42PM

Track Rating: Soft 7, Weather: Unknown, Rail Position: +3.5m

Section Field Time	es						Overall 1:04.82 (0:07.53)	L1000 0:57.28 (0:11.22)	L800 0:46.06 (0:11.67)	L600 0:34.39 (0:11.02)	L400 0:23.38 (0:11.19)	L200 0:12.18 (0:12.18)		
Position	#	Horse/Jockey	Barrier	Top Speed [km/h]	Fastest Section	First 400m							Margin	Distance Travelled From Winner [m]
11	8	ACOUSTIX	5	66.3	0:07.57	0:24.54	1:06.21	0:58.63 [3]	0:47.46 [1]	0:35.79 [1]	0:24.70 [2]	0:13.04 [7]	8.23L	+4
		Adam Sewell		600-400	1000-800		(0:07.57)	(0:11.17)	(0:11.67)	(0:11.09)	(0:11.66)	(0:13.04)		
12	14	NIC ME SOME	12	67.9	0:08.06	0:25.27	1:06.44	0:58.38 [12]	0:46.87 [11]	0:35.48 [9]	0:24.55 [9]	0:12.96 [12]	9.55L	-3
		Colin Lennon		400-200	1000-800		(0:08.06)	(0:11.51)	(0:11.39)	(0:10.93)	(0:11.59)	(0:12.96)		

Scratched: Captain Fox (#2), Rubunkar (#11), Whoshotthemagician (#15)





No data available

# Saddle cloth number

Background shading





#### Horse/Jockey Name **HONKYTONK DIVA Finish Rank** 1 **Fastest Section Time (Section)** 0:08.06 (Overall) Top Speed [km/h] (Section) 68.6 (L600) Race State **Finished**



# **Rockhampton QLD - Professional**

#### Race 10: PHIL PEEL JEWELLERS BENCHMARK 70 Handicap - 1100m

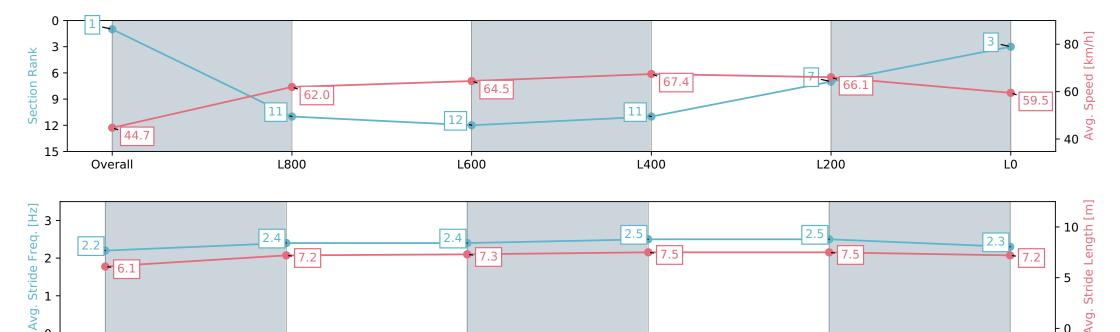


16 February 2024 - 5:42PM

Track Rating: Soft 7, Weather: Unknown, Rail Position: +3.5m

L200

Section	Overall	L1000	L800	L600	L400	L200
Section Times	1:04.82 [1] (0:08.06)	0:56.76 [11] (0:11.66)	0:45.10 [12] (0:11.40)	0:33.70 [11] (0:10.70)	0:23.00 [7] (0:10.90)	0:12.10 [3] (0:12.10)
Average Speed [km/h]	44.7	62.0	64.5	67.4	66.1	59.5
Top Speed [km/h]	59.9	65.4	66.2	68.6	68.3	64.1
Avg. Dist. to Rail [m]	8.2	1.7	2.6	5.2	6.2	6.7
Avg. Stride Freq. [Hz]	2.2	2.4	2.4	2.5	2.5	2.3
Avg. Stride Length [m]	6.1	7.2	7.3	7.5	7.5	7.2



L400

L600

Report Created: Fri 16 February 2024 19:27:16 GMT+11 (Note: Timing is based on positional data)

L800

Ranking at each section and finish

No data available at this section -:--.--

Overall

NA No data available



Avg.

L0

# Horse/Jockey Name I PROMISE YOU Finish Rank 2 Fastest Section Time (Section) 0:07.56 (Overall) Top Speed [km/h] (Section) 67.2 (L600) Race State Finished



# Rockhampton QLD - Professional

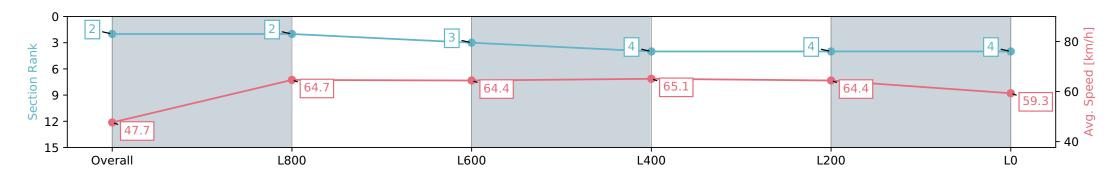
#### Race 10: PHIL PEEL JEWELLERS BENCHMARK 70 Handicap - 1100m

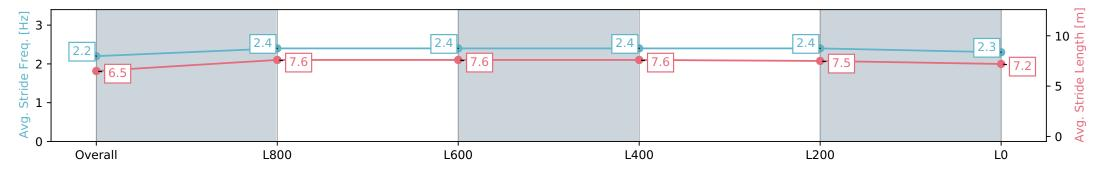


16 February 2024 - 5:42PM

Track Rating: Soft 7, Weather: Unknown, Rail Position: +3.5m

Section	Overall	L1000	L800	L600	L400	L200
Section Times	1:04.87 [2] (0:07.56)	0:57.31 [2] (0:11.28)	0:46.02 [3] (0:11.62)	0:34.40 [4] (0:11.09)	0:23.31 [4] (0:11.18)	0:12.13 [4] (0:12.13)
Average Speed [km/h]	47.7	64.7	64.4	65.1	64.4	59.3
Top Speed [km/h]	62.8	66.0	66.1	67.2	66.3	61.7
Avg. Dist. to Rail [m]	5.4	2.9	4.7	8.0	9.8	10.3
Avg. Stride Freq. [Hz]	2.2	2.4	2.4	2.4	2.4	2.3
Avg. Stride Length [m]	6.5	7.6	7.6	7.6	7.5	7.2





Report Created: Fri 16 February 2024 19:27:19 GMT+11 (Note: Timing is based on positional data)

[] Ranking at each section and finish

:--.- No data available at this section



# Horse/Jockey Name VALTINO Finish Rank 3 Fastest Section Time (Section) 0:07.53 (Overall) Top Speed [km/h] (Section) 67.2 (L600) Race State Finished



# Rockhampton QLD - Professional

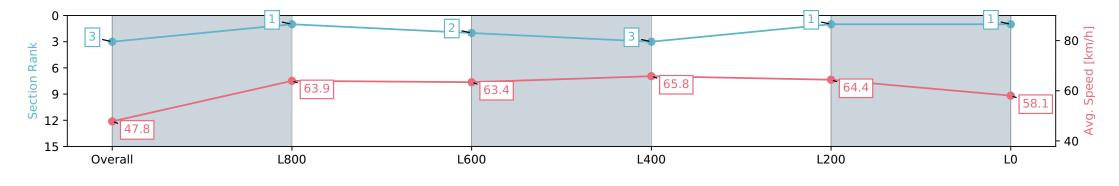
#### Race 10: PHIL PEEL JEWELLERS BENCHMARK 70 Handicap - 1100m

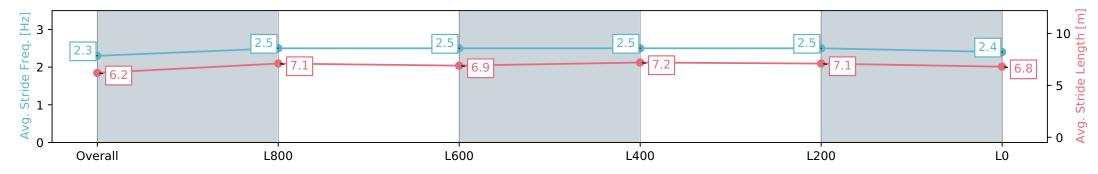


16 February 2024 - 5:42PM

Track Rating: Soft 7, Weather: Unknown, Rail Position: +3.5m

Section	Overall	L1000	L800	L600	L400	L200
Section Times	1:05.03 [3] (0:07.53)	0:57.50 [1] (0:11.26)	0:46.24 [2] (0:11.66)	0:34.58 [3] (0:10.99)	0:23.59 [1] (0:11.19)	0:12.40 [1] (0:12.40)
Average Speed [km/h]	47.8	63.9	63.4	65.8	64.4	58.1
Top Speed [km/h]	64.7	66.2	64.8	67.2	66.3	61.3
Avg. Dist. to Rail [m]	0.2	0.5	3.4	9.7	12.6	11.6
Avg. Stride Freq. [Hz]	2.3	2.5	2.5	2.5	2.5	2.4
Avg. Stride Length [m]	6.2	7.1	6.9	7.2	7.1	6.8





Report Created: Fri 16 February 2024 19:27:21 GMT+11 (Note: Timing is based on positional data)

[] Ranking at each section and finish

:--.- No data available at this section



Horse/Jockey Name	THISLAND IS MYLAND	
Finish Rank	4	
Fastest Section Time (Section)	0:07.74 (Overall)	
Top Speed [km/h] (Section)	67.6 (L600)	
Race State	Finished	



# Rockhampton QLD - Professional

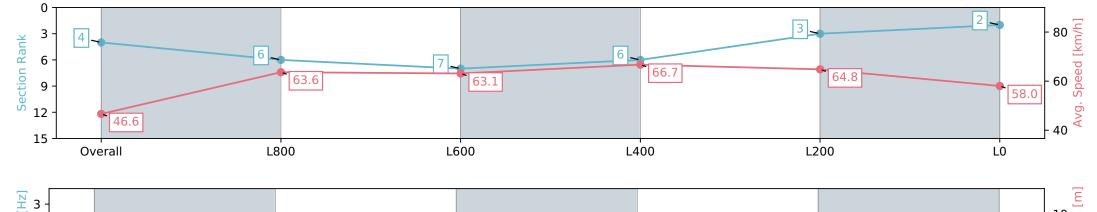
#### Race 10: PHIL PEEL JEWELLERS BENCHMARK 70 Handicap - 1100m

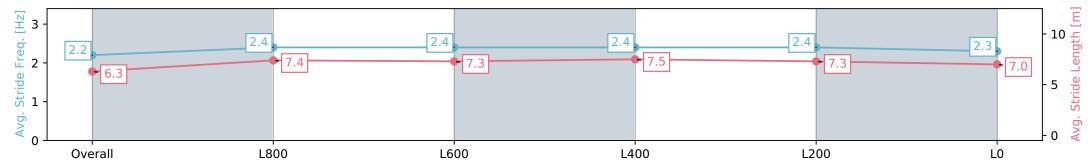


16 February 2024 - 5:42PM

Track Rating: Soft 7, Weather: Unknown, Rail Position: +3.5m

Section	Overall	L1000	L800	L600	L400	L200
Section Times	1:05.06 [4] (0:07.74)	0:57.32 [6] (0:11.34)	0:45.98 [7] (0:11.64)	0:34.34 [6] (0:10.83)	0:23.51 [3] (0:11.11)	0:12.40 [2] (0:12.40)
Average Speed [km/h]	46.6	63.6	63.1	66.7	64.8	58.0
Top Speed [km/h]	60.1	64.9	65.9	67.6	66.9	61.9
Avg. Dist. to Rail [m]	1.9	0.9	2.6	5.9	7.9	9.0
Avg. Stride Freq. [Hz]	2.2	2.4	2.4	2.4	2.4	2.3
Avg. Stride Length [m]	6.3	7.4	7.3	7.5	7.3	7.0





Report Created: Fri 16 February 2024 19:27:24 GMT+11 (Note: Timing is based on positional data)

[] Ranking at each section and finish

:--.- No data available at this section



Horse/Jockey Name **POET'S GIRL Finish Rank** 5 **Fastest Section Time (Section)** 0:07.76 (Overall) Top Speed [km/h] (Section) 66.2 (L600) Race State **Finished** 



# **Rockhampton QLD - Professional**

#### Race 10: PHIL PEEL JEWELLERS BENCHMARK 70 Handicap - 1100m

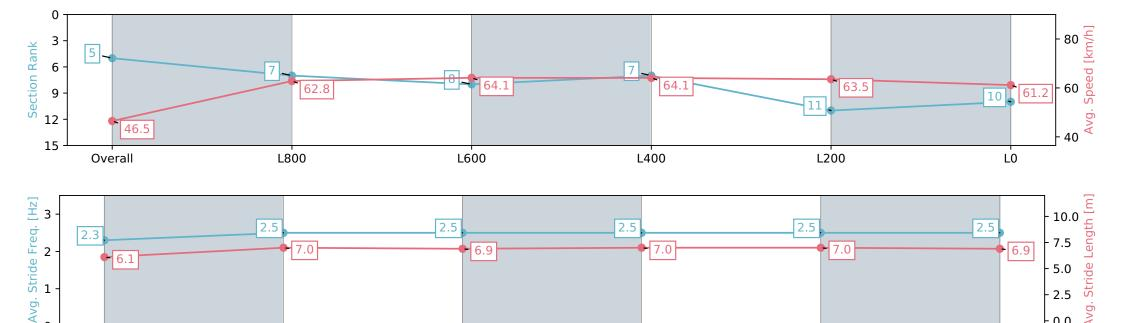


16 February 2024 - 5:42PM

Track Rating: Soft 7, Weather: Unknown, Rail Position: +3.5m

L200

Section	Overall	L1000	L800	L600	L400	L200
Section Times	1:05.18 [5] (0:07.76)	0:57.42 [7] (0:11.56)	0:45.86 [8] (0:11.47)	0:34.39 [7] (0:11.28)	0:23.10 [11] (0:11.33)	0:11.77 [10] (0:11.77)
Average Speed [km/h]	46.5	62.8	64.1	64.1	63.5	61.2
Top Speed [km/h]	60.4	64.5	65.1	66.2	65.9	62.6
Avg. Dist. to Rail [m]	7.3	2.3	2.8	8.7	13.4	13.4
Avg. Stride Freq. [Hz]	2.3	2.5	2.5	2.5	2.5	2.5
Avg. Stride Length [m]	6.1	7.0	6.9	7.0	7.0	6.9



L400

L600

Report Created: Fri 16 February 2024 19:27:27 GMT+11 (Note: Timing is based on positional data)

L800

Ranking at each section and finish

No data available at this section

Overall

NA No data available

0



0.0

L0

Horse/Jockey Name
SHARWIN

Finish Rank
6

Fastest Section Time (Section)
0:07.86 (Overall)

Top Speed [km/h] (Section)
67.2 (L600)

Race State
Finished



# Rockhampton QLD - Professional

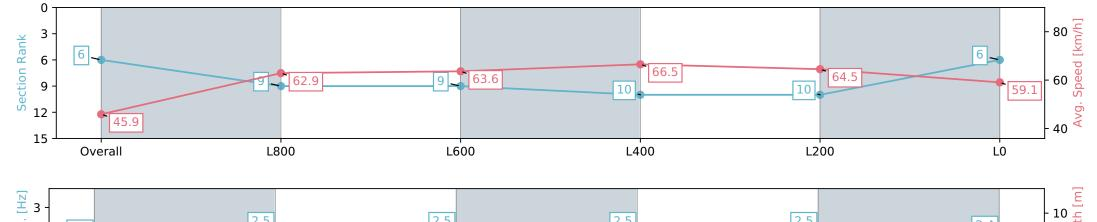
#### Race 10: PHIL PEEL JEWELLERS BENCHMARK 70 Handicap - 1100m

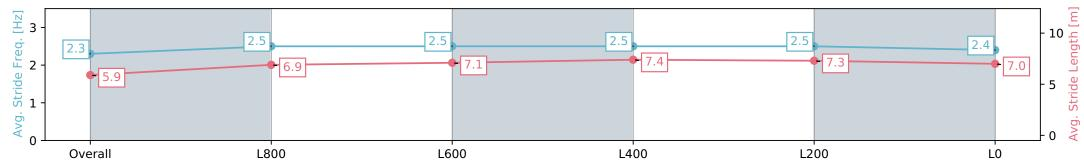


16 February 2024 - 5:42PM

Track Rating: Soft 7, Weather: Unknown, Rail Position: +3.5m

Section	Overall	L1000	L800	L600	L400	L200
Section Times	1:05.27 [6] (0:07.86)	0:57.41 [9] (0:11.53)	0:45.88 [9] (0:11.69)	0:34.19 [10] (0:10.84)	0:23.35 [10] (0:11.17)	0:12.18 [6] (0:12.18)
Average Speed [km/h]	45.9	62.9	63.6	66.5	64.5	59.1
Top Speed [km/h]	61.6	64.5	65.1	67.2	67.0	61.2
Avg. Dist. to Rail [m]	3.0	1.4	3.9	8.1	10.0	9.4
Avg. Stride Freq. [Hz]	2.3	2.5	2.5	2.5	2.5	2.4
Avg. Stride Length [m]	5.9	6.9	7.1	7.4	7.3	7.0





Report Created: Fri 16 February 2024 19:27:29 GMT+11 (Note: Timing is based on positional data)

[] Ranking at each section and finish

-:--- No data available at this section



Horse/Jockey Name

BETTER RAIN

Finish Rank

7

Fastest Section Time (Section)

Top Speed [km/h] (Section)

Race State

BETTER RAIN

66.5 (L800)

Finished



# Rockhampton QLD - Professional

#### Race 10: PHIL PEEL JEWELLERS BENCHMARK 70 Handicap - 1100m

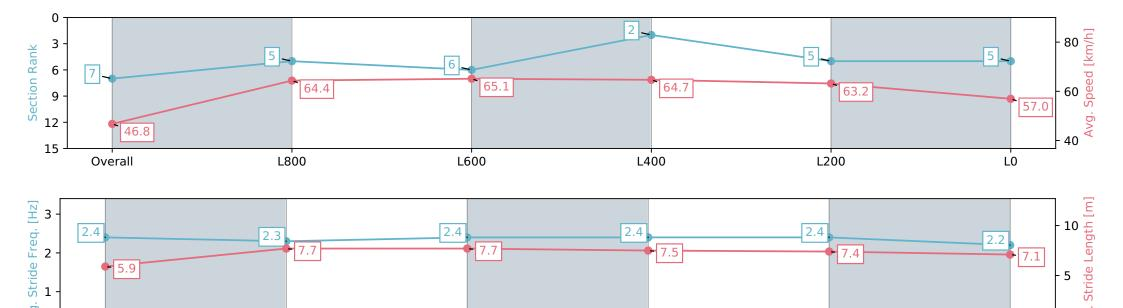


16 February 2024 - 5:42PM

L200

Track Rating: Soft 7, Weather: Unknown, Rail Position: +3.5m

Section	Overall	L1000	L800	L600	L400	L200
Section Times	1:05.65 [7] (0:07.71)	0:57.94 [5] (0:11.35)	0:46.59 [6] (0:11.38)	0:35.21 [2] (0:11.17)	0:24.04 [5] (0:11.41)	0:12.63 [5] (0:12.63)
Average Speed [km/h]	46.8	64.4	65.1	64.7	63.2	57.0
Top Speed [km/h]	61.5	66.4	66.5	66.3	65.8	60.6
Avg. Dist. to Rail [m]	4.6	2.8	3.7	9.2	12.4	12.4
Avg. Stride Freq. [Hz]	2.4	2.3	2.4	2.4	2.4	2.2
Avg. Stride Length [m]	5.9	7.7	7.7	7.5	7.4	7.1



L400

L600

Report Created: Fri 16 February 2024 19:27:32 GMT+11 (Note: Timing is based on positional data)

L800

[] Ranking at each section and finish

-:--- No data available at this section

Overall

NA No data available

Avg.

0



Avg.

L0

Horse/Jockey Name	MAGIC ON ICE
Finish Rank	8
Fastest Section Time (Section)	0:07.59 (Overall)
Top Speed [km/h] (Section)	66.9 (L600)
Race State	Finished



# Rockhampton QLD - Professional

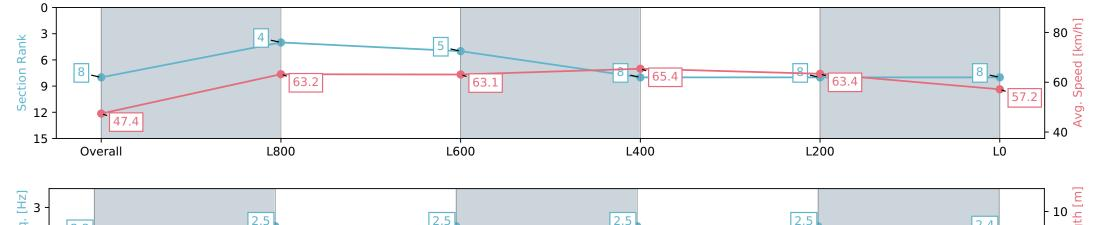
#### Race 10: PHIL PEEL JEWELLERS BENCHMARK 70 Handicap - 1100m

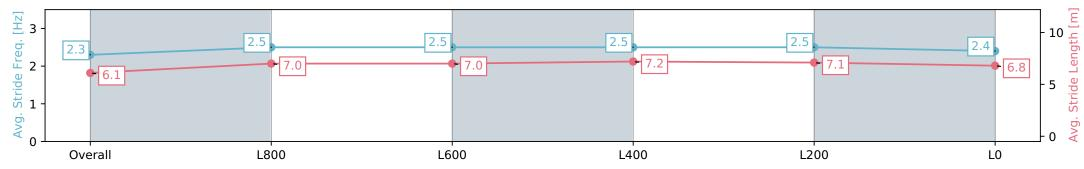


16 February 2024 - 5:42PM

Track Rating: Soft 7, Weather: Unknown, Rail Position: +3.5m

Section	Overall	L1000	L800	L600	L400	L200
Section Times	1:05.79 [8] (0:07.59)	0:58.20 [4] (0:11.45)	0:46.75 [5] (0:11.77)	0:34.98 [8] (0:11.02)	0:23.96 [8] (0:11.38)	0:12.58 [8] (0:12.57)
Average Speed [km/h]	47.4	63.2	63.1	65.4	63.4	57.2
Top Speed [km/h]	62.9	64.1	64.1	66.9	66.4	60.3
Avg. Dist. to Rail [m]	0.3	1.0	3.7	6.9	7.0	7.3
Avg. Stride Freq. [Hz]	2.3	2.5	2.5	2.5	2.5	2.4
Avg. Stride Length [m]	6.1	7.0	7.0	7.2	7.1	6.8





Report Created: Fri 16 February 2024 19:27:34 GMT+11 (Note: Timing is based on positional data)

[] Ranking at each section and finish

:--.- No data available at this section



# Horse/Jockey Name FANAAR Finish Rank 9 Fastest Section Time (Section) 0:07.93 (Overall) Top Speed [km/h] (Section) 67.4 (L600) Race State Finished



# Rockhampton QLD - Professional

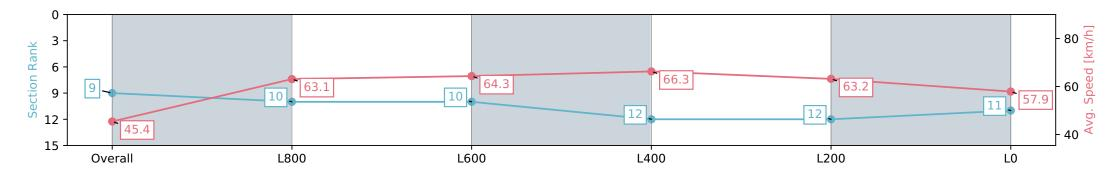
#### Race 10: PHIL PEEL JEWELLERS BENCHMARK 70 Handicap - 1100m

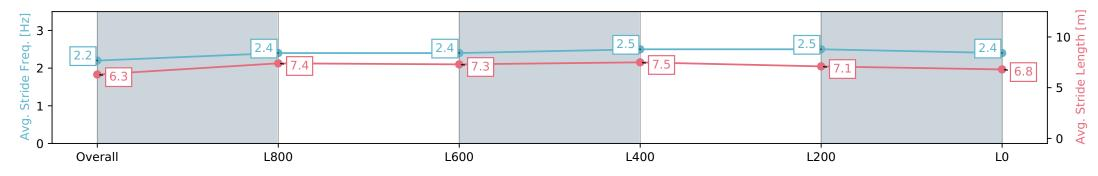


16 February 2024 - 5:42PM

Track Rating: Soft 7, Weather: Unknown, Rail Position: +3.5m

Section	Overall	L1000	L800	L600	L400	L200
Section Times	1:05.91 [9] (0:07.93)	0:57.98 [10] (0:11.55)	0:46.43 [10] (0:11.69)	0:34.74 [12] (0:10.91)	0:23.83 [12] (0:11.39)	0:12.44 [11] (0:12.44)
Average Speed [km/h]	45.4	63.1	64.3	66.3	63.2	57.9
Top Speed [km/h]	60.0	66.3	65.2	67.4	66.3	59.7
Avg. Dist. to Rail [m]	6.1	2.2	5.6	9.2	12.7	12.6
Avg. Stride Freq. [Hz]	2.2	2.4	2.4	2.5	2.5	2.4
Avg. Stride Length [m]	6.3	7.4	7.3	7.5	7.1	6.8





Report Created: Fri 16 February 2024 19:27:37 GMT+11 (Note: Timing is based on positional data)

[] Ranking at each section and finish

-:--- No data available at this section



Horse/Jockey Name

Finish Rank

10

Fastest Section Time (Section)

Top Speed [km/h] (Section)

Race State

BEPPE

66.6 (L800)

Finished



# Rockhampton QLD - Professional

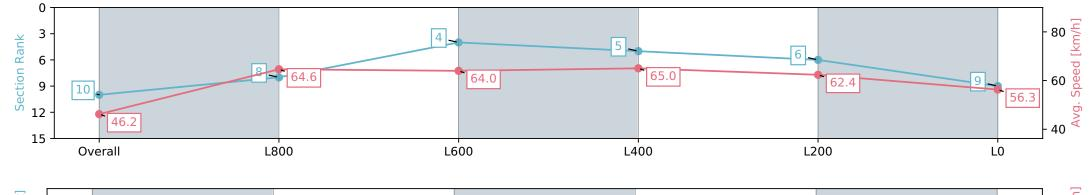
#### Race 10: PHIL PEEL JEWELLERS BENCHMARK 70 Handicap - 1100m

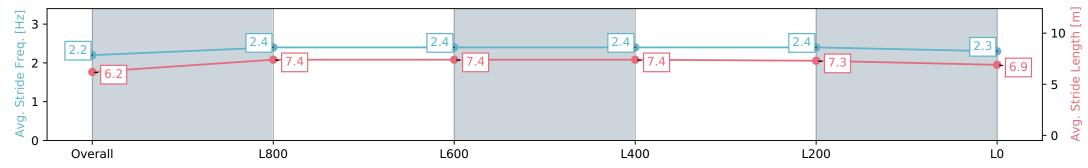


16 February 2024 - 5:42PM

Track Rating: Soft 7, Weather: Unknown, Rail Position: +3.5m

Section	Overall	L1000	L800	L600	L400	L200
Section Times	1:06.09 [10] (0:07.79)	0:58.30 [8] (0:11.23)	0:47.07 [4] (0:11.63)	0:35.44 [5] (0:11.10)	0:24.34 [6] (0:11.55)	0:12.79 [9] (0:12.79)
Average Speed [km/h]	46.2	64.6	64.0	65.0	62.4	56.3
Top Speed [km/h]	62.5	65.9	66.6	66.4	64.5	58.8
Avg. Dist. to Rail [m]	3.0	1.4	4.2	8.9	11.8	11.9
Avg. Stride Freq. [Hz]	2.2	2.4	2.4	2.4	2.4	2.3
Avg. Stride Length [m]	6.2	7.4	7.4	7.4	7.3	6.9





Report Created: Fri 16 February 2024 19:27:39 GMT+11 (Note: Timing is based on positional data)

[] Ranking at each section and finish

:--.- No data available at this section



# Horse/Jockey Name ACOUSTIX Finish Rank 11 Fastest Section Time (Section) 0:07.57 (Overall) Top Speed [km/h] (Section) 66.3 (L800) Race State Finished



# Rockhampton QLD - Professional

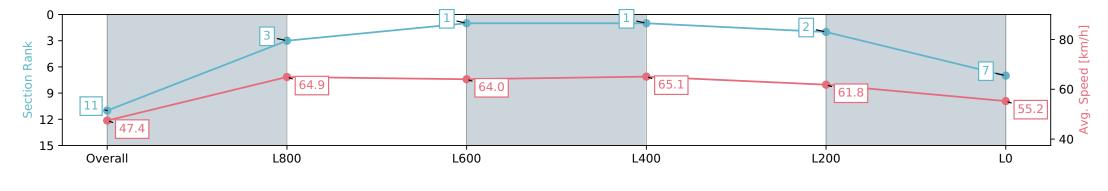
#### Race 10: PHIL PEEL JEWELLERS BENCHMARK 70 Handicap - 1100m

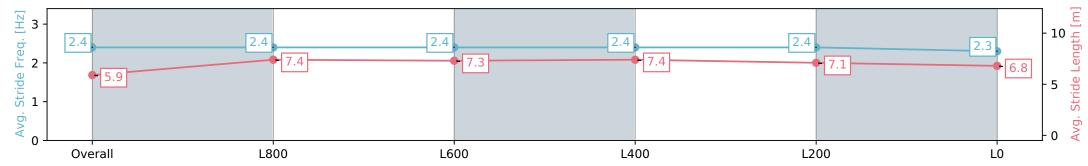


16 February 2024 - 5:42PM

Track Rating: Soft 7, Weather: Unknown, Rail Position: +3.5m

Section	Overall	L1000	L800	L600	L400	L200
Section Times	1:06.21 [11] (0:07.57)	0:58.63 [3] (0:11.17)	0:47.46 [1] (0:11.67)	0:35.79 [1] (0:11.09)	0:24.70 [2] (0:11.66)	0:13.04 [7] (0:13.04)
Average Speed [km/h]	47.4	64.9	64.0	65.1	61.8	55.2
Top Speed [km/h]	64.1	65.7	66.3	65.8	65.8	57.8
Avg. Dist. to Rail [m]	2.6	1.2	4.7	6.9	7.2	6.9
Avg. Stride Freq. [Hz]	2.4	2.4	2.4	2.4	2.4	2.3
Avg. Stride Length [m]	5.9	7.4	7.3	7.4	7.1	6.8





Report Created: Fri 16 February 2024 19:27:42 GMT+11 (Note: Timing is based on positional data)

[] Ranking at each section and finish

:--.- No data available at this section



Horse/Jockey Name

Rinish Rank

12

Fastest Section Time (Section)

Top Speed [km/h] (Section)

Race State

NIC ME SOME

12

67.9 (L600)

Finished



# Rockhampton QLD - Professional

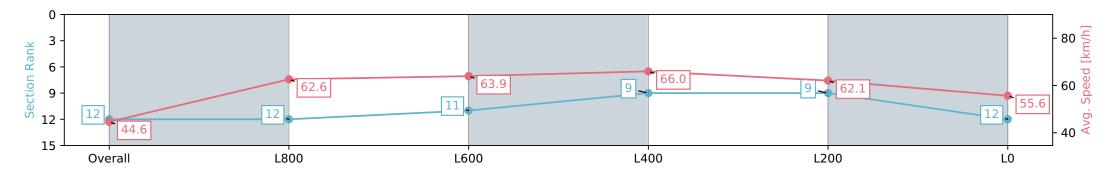
#### Race 10: PHIL PEEL JEWELLERS BENCHMARK 70 Handicap - 1100m

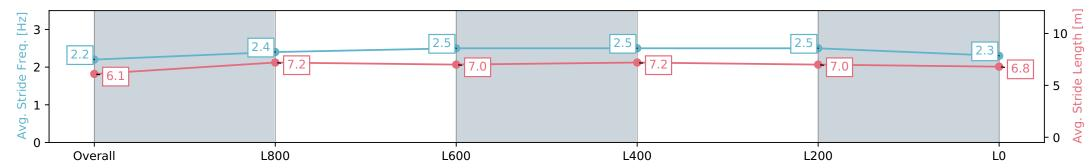


16 February 2024 - 5:42PM

Track Rating: Soft 7, Weather: Unknown, Rail Position: +3.5m

Section	Overall	L1000	L800	L600	L400	L200
Section Times	1:06.44 [12] (0:08.06)	0:58.38 [12] (0:11.51)	0:46.87 [11] (0:11.39)	0:35.48 [9] (0:10.93)	0:24.55 [9] (0:11.59)	0:12.96 [12] (0:12.96)
Average Speed [km/h]	44.6	62.6	63.9	66.0	62.1	55.6
Top Speed [km/h]	58.7	65.3	65.3	67.9	64.7	60.5
Avg. Dist. to Rail [m]	7.4	0.8	1.5	1.9	2.2	4.8
Avg. Stride Freq. [Hz]	2.2	2.4	2.5	2.5	2.5	2.3
Avg. Stride Length [m]	6.1	7.2	7.0	7.2	7.0	6.8





Report Created: Fri 16 February 2024 19:27:44 GMT+11 (Note: Timing is based on positional data)

[] Ranking at each section and finish

-:--- No data available at this section

